Mastering Strategic Management- 1st Canadian Edition

Mastering Strategic Management- 1st Canadian Edition

Mastering Strategic Management 13t Ganadian Edition
Evaluation and Execution
Janice Edwards
Jamee Edwards
Dave Ketchen, Jeremy Short, David Try

Unless otherwise noted, Mastering Strategic Management is (c) 2012 Dave Ketchen, Jeremy Short. The textbook content was produced by Dave Ketchen, Jeremy Short and is licensed under a Creative Commons Attribution-NonCommercial-ShareAlike 3.0 Unported License, except for the following changes and additions, which are (c)2014 Janice Edwards, and are licensed under a Creative Commons Attribution 4.0 International License

Chapter 1:

- Changed Apple case study to Blackberry case study
- Added Canadian specific content and references
- Changed images to reflect Canadian specific content and references
- · Removed copyrighted images

Chapter 2:

- Updated Starbucks case study
- Changed Aggressive in the SMART goals to Achievable
- Added example of Toronto Mayor, Rob Ford
- Added Justin Trudeau example
- · Added Canadian specific content and references
- Changed images to reflect Canadian specific content and references
- · Removed copyrighted images

Chapter 3:

- Updated Subway case study
- Added Canadian specific content and references
- Changed images to reflect Canadian specific content and references
- · Removed copyrighted images

Chapter 4:

- Updated Southwest case study to include West Jet case study information
- Added West Jet examples through the chapter
- Updated Canadian patent information
- Added Canadian specific content and references
- · Changed images to reflect Canadian specific content and references
- · Removed copyrighted images

Chapter 5:

- Added information about the Canadian retail market
- Added Zellers case examples

- Removed American case examples (e.g. Little Debbie cupcakes)
- · Changed American currency examples to Canadian currency examples
- · Added content related to Microsoft in context of IBM
- · Changed American statistics to Canadian statistics
- Added Canadian specific content and references
- Changed images to reflect Canadian specific content and references
- Removed copyrighted images

Chapter 6:

- Added Canadian specific content and references
- Changed images to reflect Canadian specific content and references
- Removed copyrighted images

Chapter 7:

- Added Canadian economic information
- Added Canadian specific content and references
- Changed images to reflect Canadian specific content and references
- Removed copyrighted images

Chapter 8:

- · Changed case study to Bombardier
- Added content and examples related to the company, Kicking Horse Coffee
- Added content and examples related to the company, Staples
- Added content and examples related to the company, Sobeys
- Added Canadian specific content and references
- Changed images to reflect Canadian specific content and references
- Removed copyrighted images

Chapter 9:

- Changed case study to Jim Pattison Group
- Added Canadian specific content and references
- Changed images to reflect Canadian specific content and references
- · Removed copyrighted images

Chapter 10:

- Changed case study to Oliberté Shoes
- · Added content and examples related to the company, Nortel
- Added content related to Bill 198 (Government of Ontario)
- Added Canadian specific content and references
- Changed images to reflect Canadian specific content and references
- · Removed copyrighted images

Appendix 1:

• Created Chapter PowerPoints

Under the terms of the CC-BY license, you are free to copy, redistribute, modify or adapt this book as long as you provide attribution. Additionally, if you redistribute this textbook, in whole or in part, in either a print or digital format, then you must retain on every physical and/or electronic page the following attribution:

Download this book for free at http://open.bccampus.ca

For questions regarding this license, please contact opentext@bccampus.ca. To learn more about BCcampus Open Textbook project, visit http://open.bccampus.ca



Mastering Strategic Management- 1st Canadian Edition by Janice Edwards is licensed under a Creative Commons Attribution-NonCommercial-ShareAlike 4.0 International License, except where otherwise noted

Dedications

Dave Ketchen (Original Author)

To Sharon, my wife and best friend. When the world leaves me flat, you keep me going. You are my harbor in the tempest.

Jeremy Short (Original Author)

To my beautiful wife, Tessa; son, Jack; and daughter, Ella. Thank you for your love and support during this challenging process.

Contents

Chapter 5

Acknowledgments	2
Preface	X
About the Book	xi
Chapter 1	
Mastering Strategy: Art and Science	2
Defining Strategic Management and Strategy	3
Intended, Emergent, and Realized Strategies	11
The History of Strategic Management	17
Understanding the Strategic Management Process	24
Conclusion	27
Chapter 2	
Leading Strategically	30
Vision, Mission, and Goals	32
Assessing Organizational Performance	38
The CEO as Celebrity	44
Entrepreneurial Orientation	50
Conclusion	57
Chapter 3	
Evaluating the External Environment	61
The Relationship between an Organization and Its Environment	63
Evaluating the General Environment	66
Evaluating the Industry	77
Mapping Strategic Groups	91
Conclusion	94
Chapter 4	
Managing Firm Resources	100
Resource-Based Theory	103
Intellectual Property	113
Value Chain	123
Beyond Resource-Based Theory: Other Views on Firm Performance	128
SWOT Analysis	131
Conclusion	134

Selecting Business-Level Strategies	138
Understanding Business-Level Strategy through "Generic Strategies"	141
Cost Leadership	144
Differentiation	149
Focused Cost Leadership and Focused Differentiation	157
Best-Cost Strategy	165
Stuck in the Middle	170
Conclusion	175
Chapter 6	
Supporting the Business-Level Strategy: Competitive and Cooperative Moves	180
Making Competitive Moves	182
Responding to Competitors' Moves	191
Making Cooperative Moves	197
Conclusion	202
Chapter 7	
Competing in International Markets	206
Advantages and Disadvantages of Competing in International Markets	209
Drivers of Success and Failure When Competing in International Markets	223
Types of International Strategies	233
Options for Competing in International Markets	237
Conclusion	244
Chapter 8	
Selecting Corporate-Level Strategies	250
Concentration Strategies	252
Vertical Integration Strategies	259
Diversification Strategies	265
Strategies for Getting Smaller	272
Portfolio Planning and Corporate-Level Strategy	276
Conclusion	279
Chapter 9	
Executing Strategy through Organizational Design	284
The Basic Building Blocks of Organizational Structure	286
Creating an Organizational Structure	291
Creating Organizational Control Systems	304
Legal Forms of Business	316
Conclusion	319

Chapter 10

Leading an Ethical Organization: Corporate Governance, Corporate Ethics, and Social Responsibility	324
Boards of Directors	326
Corporate Ethics and Social Responsibility	333
Understanding Thought Patterns: A Key to Corporate Leadership?	342
Conclusion	350
About the Authors	353
Appendix 1: Mastering Strategic Management Powerpoints	361

Acknowledgments

The adapting author, Janice Edwards, would like to thank:

 David Try (Northwest Community College) and Amanda Coolidge (BCcampus) for their encouragement and advice.

Additional support for the adaptation was provided by:

· West Coast Editorial Association

The original authors would like to thank the following reviewers. Their insightful feedback and suggestions for improving the material helped us make this a better text:

- Sonny Ariss, University of Toledo
- · Keith Brigham, Texas Tech University
- Kalyan Chakravarty, California State University, Northridge
- Brian Connelly, Auburn University
- Carol Decker, Tennessee Wesleyan College
- Dr. Robert Edmonds, Maritime College, State University of New York
- Jeffrey Fahrenwald, Rockford College
- · Barbara Good, Ursuline College
- Samuel Gray, New Mexico State University
- Cynthia Hanevy, Buena Vista University
- Thomas Little, University of Texas at Arlington
- · Franz Lohrke, Samford University
- · Aaron McKenny, University of Oklahoma
- Elouise Mintz, Saint Louis University
- Todd Moss, Oregon State University
- Jason Myrowitz, University of Wyoming
- Erin Nelson, DePaul University
- Don Neubaum, Oregon State University
- · Pankaj Patel, Ball State University
- Paul Tomko, Cuyahoga Community College
- Thomas Towle, University of New Hampshire
- · John Upson, University of West Georgia
- David Vequist, University of the Incarnate Word
- Miles Zachary, Texas Tech University
- Gregory Zerovnik, University of La Verne

Preface

Teaching strategic management classes can be a very difficult challenge for professors. In most business schools, strategic management is a "capstone" course that requires students to draw on insights from various functional courses they have completed (such as marketing, finance, and accounting) to understand how top executives make the strategic decisions that drive whether organizations succeed or fail. Many students have very little experience with major organizational choices. This undermines many students' engagement in the course.

Our book is designed to enhance student engagement. A good product in any industry matches what customers want and need, and the textbook industry is no exception. It is well documented that many of today's students are visual learners. To meet students' wants and needs (and thereby create a much better teaching experience for professors), our book offers the following:

- Several graphic displays in each chapter that summarize key concepts in a visually appealing format. Chapter 1 "Mastering Strategy: Art and Science", for example, offers graphic displays on (1) the "5 Ps" of strategy; (2) intended, emergent, and realized strategies; (3) strategy in ancient times; (4) military strategy; and (5) the evolution of strategic management as a field of study. The idea for the graphic displays was inspired by the visually rich and popular series on business published by DK Publishing.
- Rich, illustrative examples drawn from companies that are relevant to many students. As part of our emphasis on examples, the chapters use several companies as examples to bring various concepts to life. In Chapter 1 "Mastering Strategy: Art and Science", Apple is used as the ongoing example.
- A "strategy at the movies" feature in each chapter that links course concepts with a popular motion picture. In Chapter 1 "Mastering Strategy: Art and Science", for example, we describe how *The Social Network* illustrates intended, emergent, and realized strategies.

Meanwhile, working within the Unnamed Publisher business model gives our book a significant price advantage over other textbooks. Government, educators and students are paying more and more attention over time to the cost of a college education, including the high prices of most textbooks. It is reasonable to expect an ever-increasing number of professors to seek modestly priced textbooks, while still being assured of quality content. Both David Ketchen and Jeremy Short are endowed chairs at Research I universities (a category that the Carnegie Classification of Institutions of Higher Education used to indicate universities in the United States that engage in extensive research activity). The original authors have long track records of publishing our research in premier journals, and they have served in a variety of editorial and review board roles for such journals. Finally, the authors recognize that professors want to minimize their switching costs when adopting a new book. Although every textbook is a little unique, our table of contents offers a structure and topic coverage that parallels what market leading books provide.

About the Book

Mastering Strategic Management was adapted by Janice Edwards from Dave Ketchen's textbook Mastering Strategic Management. For information about what was changed in this adaptation, refer to the Copyright statement at the bottom of the home page. The adaptation is a part of the B.C. Open Textbook project.

In October 2012, the B.C. Ministry of Advanced Education announced its support for the creation of open textbooks for the 40 highest-enrolled first and second year subject areas in the province's public post-secondary system.

Open Textbooks are open educational resources (OER); they are instructional resources created and shared in ways so that more people have access to them. That's a different model than traditionally-copyrighted materials. OER are defined as "teaching, learning, and research resources that reside in the public domain or have been released under an intellectual property license that permits their free use and re-purposing by others" (Hewlett Foundation).

Our open textbooks are openly licensed using a Creative Commons license, and are offered in various e-book formats free of charge, or printed books that are available at cost.

For more information about the project, please contact opentext@bccampus.ca.

Chapter 1

Mastering Strategy: Art and Science

Learning Objectives

After reading this chapter, you should be able to understand and answer the following questions:

- 1. What are strategic management and strategy?
- 2. Why does strategic management matter?
- 3. How do strategic choices affect firm performance?

Strategic Management: A Prickly Problem for Blackberry®

How did the once-dominant smartphone maker BlackBerry get crushed by Apple, Samsung, and other competitors in the mobile marketplace?

Formerly known as Research In Motion, BlackBerry once was the unquestioned leader in smartphones, at a time when email was the Internet's killer app and its devices provided an excellent way to stay on top of it. BlackBerry was fully committed to hard keyboards, while Apple sought to be rid of them. At first glance, it's obvious that BlackBerry was too wedded to its keyboard-based devices, while new designs and technologies cut into its business. Looking deeper, one could pin some blame on the Canadian firm's dual-CEO leadership structure, as well as its inordinate focus on corporate customers. Its bid to recapture market share [in 2013] with the touch-screen Z10 and hard-keyboard Q10 fell far short. BlackBerry investors over the previous five years had seen more than 90 percent of shareholder value evaporate.

People who worked in business loved and demanded the iPhone, and the game changed. From being a byword for innovation, 'BlackBerry' became a staid, boring, functional thing. Once the iPhone rolled into town, followed by Android devices, BlackBerry was struggling to compete, and simply didn't innovate quickly enough to keep its loyal following. The BlackBerry brand already has been pressed to near extinction by competitors, including the Apple iPhone and Google Android OS smartphones, led by Samsung products. Apple's iPhone had about half of BlackBerry's market share in 2008, and Google Android was in its infancy. By the end of 2011, BlackBerry had less than 9 percent market share, Apple had almost 24 percent, and Android OS phones dominated with more than 50 percent. The Z10 was hardly the start of the downfall of the BlackBerry brand, but it may be part of the final chapter (Lazarus, 2013; Martin, 2013).

References

Lazarus, A. (2013, September 24). How Did Blackberry Do Everything Wrong? *Daily Finance*. Retrieved from http://www.dailyfinance.com/on/how-did-blackberry-do-everything-wrong/#!slide=977039

Martin, C. (2013, August 13). Blackberry Up For Sale: 5 Reasons It Went Wrong. *Tech Advisor*. Retrieved from http://www.pcadvisor.co.uk/news/mobile-phone/3463628/blackberry-5-reasons-it-went-wrong/#ixzz30CDvTuOD

Defining Strategic Management and Strategy

Learning Objectives

- 1. Learn what strategic management is.
- 2. Understand the key question addressed by strategic management.
- 3. Understand why it is valuable to consider different definitions of strategy.
- 4. Learn what is meant by each of the 5 Ps of strategy.

What Is Strategic Management?

Boiled down to its simplest, strategy is basically about making choices... For you, which career interests you, who to marry/partner, whether to have children, or car and house ownership, and even whether investing in post-secondary education is to your advantage or not. For corporations, which product/service to sell, the right balance of labour (people) and capital (machines) to use in producing the product/service and where to physically locate among the hundreds if not thousands of strategic choices. Choices.

Studying strategic management is the combination of learning about various models which can assist us on how and why to make these strategic choices, coupled with lots of case studies on the results actual companies and people achieved – case studies.

In our first case study, issues such as those currently faced by BlackBerry and Apple are the focus of strategic management because they help answer the key question —"Why do some firms outperform other firms?" More specifically, strategic management examines how actions and events involving top executives (such as Steve Jobs), firms (Apple), and industries (the wireless market) influence a firm's success or failure. Formal tools exist to help us better understanding these relationships. Many of these tools will be explained and applied in this book. But formal tools are not enough; creativity is just as important to strategic management. Mastering strategy is therefore part art and part science.

This introductory chapter is intended to enable you to understand what strategic management is and why it is important. Because strategy is a complex concept, we begin by explaining five different ways to think about what strategy involves (Figure 1.1 "Defining Strategy: The Five Ps"). Next, we journey across many centuries to examine the evolution of strategy from ancient times until today. We end this chapter by presenting a conceptual model that maps out one way that executives can work toward mastering strategy. The model also provides an overall portrait of this book's contents by organizing the remaining nine chapters into a coherent whole.

Defining Strategy: The Five Ps

Defining strategy is not simple. Strategy is a complex concept that involves many different processes and activities within an organization. To capture this complexity, Professor Henry Mintzberg of McGill University in Montreal, Canada, articulated what he labeled as "the 5 Ps of strategy." According to Mintzberg, understanding how strategy can be viewed as a plan, as a ploy, as a position, as a pattern, and as a perspective is important. Each of these five ways of thinking

about strategy is necessary for understanding what strategy is, but none of them alone is sufficient to master the concept (Mintzberg, 1987).

Understanding different ways of thinking about strategy is the first step toward mastering the art and science of strategic management. The five Ps of strategy developed from the work of Henry Mintzberg help to provide an overview of the most commonly used definitions of strategy.

Plan – a carefully crafted set of steps that a firm intends to follow in order to be successful.	Virtually every firm creates a strategic plan to guide its future. If you are reading this, you probably have a plan that requires a college degree or diploma.	
Ploy – a specific move designed to outwit or trick competitors	An inquiry in Quebec discussed links between the construction industry and organized crime involving payoffs to be assured of getting profitable contracts.	
Pattern – the degree of consistency in a firm's strategic actions	Apple responds to competitive challenges by innovating. Some of these innovations are complete busts, but enough are successful that Apple's overall performance is excellent.	É tv
	Loblaw Companies Ltd. offers Zehr's, a higher-end grocery store, as well as No Frills, Extra Foods and SuperValu, which are positioned at different pricing levels.	zelus
Perspective – how executives interpret the landscape around them	In the mid-1990s, the Internet was mainly a communications tool. Jeff Bezos of Amazon saw it as a sales channel for selling books online. Now Amazon.com – the business he created – is a diversified consumer products store.	amazon.com

Figure 1.1: Defining Strategy: The Five Ps

Strategy as a Plan

Strategic plans are the essence of strategy, according to one classic view of strategy. A strategic plan is a carefully crafted set of steps that a firm intends to follow to be successful. Virtually every organization creates a strategic plan to guide its future.

While Apple had been a very successful computer company in the early days of the micro computer, by 1996, Apple's performance was not strong, and Gilbert F. Amelio was appointed as CEO (chief executive officer) in the hope of reversing the company's fortunes. In a speech focused on strategy, Amelio described a plan that centered on leveraging the Internet (which at the time was in its infancy) and developing multimedia products and services. Apple's subsequent success selling over the Internet via iTunes and with the iPad can be traced back to the plan articulated in 1996 (Markoff, 1996).

A business model should be a central element of a firm's strategic plan. Simply stated, a business model describes the process through which a firm hopes to earn profits. It probably won't surprise you to learn that developing a viable business model requires that a firm sell goods or services for more than it costs the firm to create and distribute those goods. A more subtle but equally important aspect of a business model is providing customers with a good or service more cheaply than they can create it themselves.

Consider, for example, large chains of pizza restaurants such as Boston Pizza and Domino's.

Because these firms buy their ingredients in massive quantities, they pay far less for these items than any family could (an advantage called **economies of scale**¹). Meanwhile, Boston Pizza and Domino's have developed specialized kitchen equipment that allows them to produce better-tasting pizza than can be created using the basic ovens that most families rely on for cooking. Pizza restaurants thus can make better-tasting pizzas for far less cost than a family can make itself. This business model provides healthy margins and has enabled Boston Pizza and Domino's to become massive firms.



Figure 1.2: Franchises such as Boston Pizza provide an example of a popular business model that has been successful worldwide.

Strategic plans are important to individuals too. Indeed, a well-known proverb states that "he who fails to plan, plans to fail." In other words, being successful requires a person to lay out a path for the future and then follow that path. If

^{1.} **Economies of scale:** A cost advantage created when a firm can produce a good or service at a lower per unit price due to producing the good or service in large quantities.

you are reading this, earning a college degree is probably a key step in your strategic plan for your career. Don't be concerned if your plan is not fully developed, however. Life is full of unexpected twists and turns, so maintaining flexibility is wise for individuals planning their career strategies as well as for firms.

For firms, these unexpected twists and turns place limits on the value of strategic planning. Former heavyweight boxing champion Mike Tyson captured the limitations of strategic plans when he noted, "Everyone has a plan until I punch them in the face." From that point forward, strategy is less about a plan and more about adjusting to a shifting situation. For firms, changes in the behavior of competitors, customers, suppliers, regulators, and other external groups can all be sources of a metaphorical punch in the face. As events unfold around a firm, its strategic plan may reflect a competitive reality that no longer exists. Because the landscape of business changes rapidly, other ways of thinking about strategy are needed.

Strategy as a Ploy

A second way to view strategy is in terms of ploys. A **strategic ploy**² is a specific move designed to outwit or trick competitors. Ploys often involve using creativity to enhance success.

Think of Mark Twain's *Tom Sawyer*, where main character Tom is stuck whitewashing a fence instead of playing or going to the swimming hole. His one attempt at bribery didn't work. He managed to convince his friends that he enjoyed painting: "Like it? Well, I don't see why I oughtn't to like it. Does a boy get a chance to whitewash a fence every day?" He maneuvered his friends into gladly paying him for a chance to whitewash Aunt Polly's fence (Twain, 1876).

Ploys can be especially beneficial in the face of much stronger opponents. Military history offers quite a few illustrative examples. Before the American Revolution, land battles were usually fought by two opposing armies, each of which wore brightly colored clothing, marching toward each other across open fields. George Washington and his officers knew that the United States could not possibly defeat better-trained and better-equipped British forces in a traditional battle. To overcome its weaknesses, the American military relied on ambushes, hit-and-run attacks, and other guerilla moves. It even broke an unwritten rule of war by targeting British officers during skirmishes. This was an effort to reduce the opponent's effectiveness by removing its leadership.

Centuries earlier, the Carthaginian general Hannibal concocted perhaps the most famous ploy ever. Carthage was at war with Rome, a scary circumstance for most Carthaginians given their far weaker fighting force. The Alps had never been crossed by an army. In fact, the Alps were considered such a treacherous mountain range that the Romans did not bother monitoring the part of their territory that bordered the Alps. No horse was up to the challenge, but Hannibal cleverly put his soldiers on elephants, and his army was able to make the mountain crossing. The Romans were caught completely unprepared and most of them were frightened by the sight of charging elephants. By using the element of surprise, Hannibal was able to lead his army to victory over a much more powerful enemy.

Ploys continue to be important today. In 2011, a pizzeria owner in Pennsylvania was accused of making a rather unique attempt to outmaneuver two rival pizza shops. According to police, the man tried to sabotage his competitors by placing mice in their pizzerias. If the ploy had not been discovered, the two shops could have suffered bad publicity or even been shut down by authorities because of health concerns. Although most strategic ploys are legal, this one was not, and the perpetrator was arrested (Reuters, 2011).

^{2.} Strategic ploy: A specific move designed to outwit or trick competitors.




Figure 1.3: Hannibal's clever use of elephants to cross the Alps provides an example of a strategic ploy.

Strategy as a Pattern

Strategy as pattern³ is a third way to view strategy. This view focuses on the extent to which a firm's actions over time are consistent. A lack of a strategic pattern helps explain why distillery giant Seagram's deteriorated into massive losses and became the target of a takeover. The company was started in the mid-1850s as a distiller in Montreal. After Prohibition in the United States ended in 1933 (which itself was a boom for Seagram's through sales to bootleggers), Seagram Co. Ltd. was ready for the pent-up demand for alcohol from U.S. consumers. At the firm's peak in the mid-1950s, one out of every three distilled-alcohol drinks consumed by Americans was made by Seagram (Slater, 2013).

Cash-rich, the company began to diversify, first buying other beverage companies — wine, champagne, cognac, and even orange juice with the purchase of Tropicana Products. One of Seagram's most profitable investments was a large minority share in chemical giant DuPont. However, in 1994, Edgar Bronfman Jr. took over at Seagram's, and continued a diversification strategy, pushing into the entertainment business, an area that Seagrams did not know much about. Things went so poorly, in 2000, Seagram sold their profitable DuPont holdings to France's Vivendi SA, a European telecommunications giant. The deal ended up destroying much of the Bronfman family fortune (Slater, 2013).

In contrast, Apple has very consistent in its strategic pattern: it always responds to competitive challenges by innovating. Some of these innovations are complete busts. Perhaps the best known was the Newton, a tablet-like device that

3. Strategy as pattern: The extent to which a firm's actions over time are consistent.

may have been ahead of its time. Another was the Pippin, a video game system introduced in 1996 to near-universal derision. Apple TV, a 2007 offering intended to link televisions with the Internet, also was slow to attract customers. However, in 2014, the \$99 box is selling pretty well: Tim Cook (Apple CEO) just told shareholders that the company generated more than \$1 billion in Apple TV sales in 2013 — which implies sales of more than 10 million units. There are risks to following a pattern too closely. A consistent pattern can make a company predictable, a possibility that Apple must guard against in the years ahead (Kafta, 2014).

Strategy as a Position

Viewing strategy as a plan, a ploy, and a pattern involve only the actions of a single firm. In contrast, the next P—strategy as position ⁴—considers a firm and its competitors. Specifically, strategy as position refers to a firm's place in the industry relative to its competitors. McDonald's, for example, has long been and remains the clear leader among fast-food chains. This position offers both good and bad aspects for McDonald's. One advantage of leading an industry is that many customers are familiar with and loyal to leaders. Being the market leader, however, also makes McDonald's a target for rivals such as Burger King and Wendy's. These firms create their strategies with McDonald's as a primary concern. Old Navy offers another example of strategy as position. Old Navy has been positioned to sell fashionable clothes at competitive prices.



Figure 1.4: Old Navy occupies a unique position as the low-cost strategy within the Gap Inc.'s fleet of brands.

Old Navy is owned by the same corporation (Gap Inc.) as the midlevel brand the Gap and upscale brand Banana Republic. Each of these three brands is positioned at a different pricing level. The firm hopes that as Old Navy's customers grow older and more affluent, they will shop at the Gap and then eventually at Banana Republic. A similar positioning of different brands is pursued by General Motors through its Chevrolet (entry level), Buick (midlevel), and Cadillac (upscale) divisions.

4. Strategy as position: A firm's place in the industry relative to its competitors.

Firms can carve out a position by performing certain activities in a different manner than their rivals. WestJet Airlines Ltd., based in Calgary, Alberta, is able to position itself as a price leader. WestJet offers the lowest price and lowest cost structure, has an excellent service, and delivers a superior experience. WestJet pioneered paper-free ticketing, consumer phone bookings, and the snack and bag lunch. They use Boeing 737 airplanes exclusively, stocking parts and training staff based on one model of plane. WestJet uses an A to B model rather than a web and spokes model, which is common with airlines such as Air Canada. Air Canada accumulates people in hub cities to get them to the spokes, which are smaller centers. There is a higher cost structure to support the 1-2 hours between flights for the hub and spokes model. It should be noted that Air Canada – designated as Canada's national airline – is legislated to provide services to hubs and spokes. WestJet can "cherry-pick," flying only the most profitable routes, which is an obvious major advantage not available to Air Canada (Business in Vancouver, 2003).

In addition, Westjet has equipped many of their airport gates with two airplane bridges (a second one connects to the door at the rear of the plane), enabling them to off-load and re-load passengers twice as fast as Air Canada. This quicker turn-around time directly supports higher profits – an airplane on the tarmac is simply a cost item! The only time airplanes generate income is while they are flying.

When firms position themselves through unique goods and services that customers value, business often thrives. But when firms try to please everyone, they often find themselves without the competitive positioning needed for long-term success. Thus deciding what a firm is not going to do is just as important to strategy as deciding what it is going to do (Porter, 1996). To gain competitive advantage and greater success, firms sometimes change positions. But this can be a risky move. Zellers became a successful department store by targeting moderate-income customers. When the firm abandoned this established position to compete for wealthier customers and higher margins, the results were disastrous. The firm was forced into bankruptcy and closed many stores. Zellers eventually sold many of its locations to Target, a new entrant to the Canadian marketplace. In contrast to firms such as Zellers that changed positions, Apple has long maintained a position as a leading innovator in various industries. This positioning has served Apple well.

Strategy as a Perspective

The fifth and final P shifts the focus to inside the minds of the executives running a firm. **Strategy as perspective**⁵ refers to how executives interpret the competitive landscape around them. Because each person is unique, two different executives could look at the same event—such as a new competitor emerging—and attach different meanings to it. One might just see a new threat to his or her firm's sales; the other might view the newcomer as a potential ally.

An old cliché urges listeners to "make lemons into lemonade."

A good example of applying this idea through strategy as perspective is provided by Newfoundland and Labrador Tourism. Ads played up the charming and old-fashioned place names such as Tickle Cove and Cupids, along with spectacular photography to create a perception of a charming, quiet, and exotic destination – compared to Disneyland. These strategists were willing to take a possibly negative situation and see the potential upside.

Video 1.1 Newfoundland and Labrador Tourism. http://youtu.be/8Gtrn8nLMn8

Executives who adopt unique and positive perspectives can lead firms to find and exploit opportunities that others simply miss. In the mid-1990s, the Internet was mainly a communication tool for academics and government agencies. Jeff Bezos looked beyond these functions and viewed the Internet as a potential sales channel. After examining a number of different markets that he might enter using the Internet, Bezos saw strong profit potential in the bookselling business, and he began selling books online. Today, the company he created—Amazon—has expanded far beyond its original focus on books to become a dominant retailer in countless different markets. The late Steve Jobs at Apple appeared to

^{5.} **Strategy as perspective:** How executives interpret the competitive landscape around them.

take a similar perspective; he saw opportunities where others could not, and his firm has reaped significant benefits as a result.

Key Takeaway

Strategic management focuses on firms and the different strategies that they use to become and
remain successful. Multiple views of strategy exist, and the 5 Ps described by Henry Mintzberg
enhance understanding of the various ways in which firms conceptualize strategy.

Exercises

- 1. Have you developed a strategy to manage your career? Should you make it more detailed? Why or why not?
- 2. Identify an example of each of the 5 Ps of strategy other than the examples offered in this section.
- 3. What business that you visit regularly seems to have the most successful business model? What makes the business model work?

References

Business in Vancouver. (Sept. 23-29, 2003) Issue 726. "WestJet soars on its price-leading strategy".

Kafta, P. (2014). Apples TV Hobby is Now a Billion Dollar Business Web. *Recode*. Retrieved from http://recode.net/2014/02/28/apples-tv-hobby-is-now-a-billion-dollar-business/

Markoff, J. (1996, May 14). Apple unveils strategic plan of small steps. *New York Times*. Retrieved from http://www.nytimes.com/1996/05/14/business/apple-unveils-strategic-plan-of-small-steps.html

Mintzberg, H. (1987). The strategy concept I: Five Ps for strategy. California Management Review, 30(1), 11–24.

Porter, M. E. (1996, November-December). What is strategy? Harvard Business Review, 61-79.

Slater, J. (2013, April 5). Charles Bronfman opens up about Seagram's demise: 'It is a disaster'. *The Globe and Mail.* Retrieved from http://www.theglobeandmail.com/report-on-business/seagrams-bronfman-had-thirst-for-justice/article16086892/#dashboard/follows/

Twain, M. (1876). Tom Sawyer Whitewashing the Fence. In *Tom Sawyer (Chapter 2)*. Retrieved from http://www.pbs.org/marktwain/learnmore/writings_tom.html

Reuters. (2011, March 2). Pizza Maker Charged with Using Mice Against Competition. Retrieved from: http://www.reuters.com/article/2011/03/02/us-crime-pizza-idUSTRE7213UL20110302

Intended, Emergent, and Realized Strategies

Learning Objectives

- 1. Learn what is meant by intended and emergent strategies and the differences between them.
- 2. Understand realized strategies and how they are influenced by intended, deliberate, and emergent strategies.

A few years ago, a consultant posed a question to thousands of executives: "Is your industry facing overcapacity and fierce price competition?" All but one said "yes." The only "no" came from the manager of a unique operation—the Panama Canal! And even there, they are building a second one connecting the Atlantic to Pacific oceans scheduled to open in 2015. This manager was fortunate to be in charge of a venture whose services are desperately needed by shipping companies and that offers the only simple route linking the Atlantic and Pacific Oceans. The canal's current success will be challenged with this second goes into operation. With the current increase in globalization, the additional boat transportation make both canals appear to be guaranteed to have many customers for as long as anyone can see into the future

When an organization's environment is stable and predictable, strategic planning can provide enough of a strategy for the organization to gain and maintain success. The executives leading the organization can simply create a plan and execute it, and they can be confident that their plan will not be undermined by changes over time. But as the consultant's experience shows, only a few executives—such as the manager of the Panama Canal—enjoy a stable and predictable situation. Because change affects the strategies of almost all organizations, understanding the concepts of intended, emergent, and realized strategies is important (Figure 1.5 "Strategic Planning and Learning: Intended, Emergent, and Realized Strategies"). Also relevant are deliberate and nonrealized strategies. The relationships among these five concepts are presented in Figure 1.6 "A Model of Intended, Deliberate, and Realized Strategy" (Mintzberg & Waters, 1985).

Intended and Emergent Strategies

An **intended strategy**¹ is the strategy that an organization hopes to execute. Intended strategies are usually described in detail within an organization's strategic plan. When a strategic plan is created for a new venture, it is called a business plan. As an undergraduate student at Yale in 1965, Frederick Smith had to complete a business plan for a proposed company as a class project. His plan described a delivery system that would gain efficiency by routing packages through a central hub and then pass them to their destinations. A few years later, Smith started Federal Express (FedEx), a company whose strategy closely followed the plan laid out in his class project. Today, Frederick Smith's personal wealth has surpassed \$2 billion, and FedEx ranks eighth among the World's Most Admired Companies according to *Fortune* magazine. Certainly, Smith's intended strategy has worked out far better than even he could have dreamed (Donahoe, 2011).

1. **Intended strategy:** The plan that an organization hopes to execute.

Strategic planning, usually in the form of a business plan, is a key aspect of creating a new venture. Many well-known firms, however, owe their success more to their ability to adapt than to their original plan. Most firms begin by pursuing their plans (also known as intended strategy), but unexpected opportunities that arise over time can lead firms in much different directions than could have ever been anticipated (emergent strategy). Ultimately, the intended and emergent strategies each contribute to a firm's realized strategy. In the cases below, the original intended strategy can barely be detected within today's strategy.

	Intended Strategy	Emergent Strategy	Realized Strategy
	David McConnell aspired to be a writer. When his books weren't selling he decided to give out perfume as a gimmick.	The perfumes McConnell gave out with his books were popular, inspiring the foundation of the California Perfume Company.	The company changed its name to Avon in 1939, and its direct marketing system remained popular for decades. Avon is now available online and in retail outlets worldwide.
	When father and son team Scott and Don Rasmussen were fired from the New England Whalers, they envisioned a cable television network that focused on sports events in the state of Connecticut.	As the network became successful, ESPN branched out beyond the local softball games and demolition derbies that were first broadcasted.	ESPN is now billed as the worldwide leader in sports, owning several ESPN affiliates as well as production of ESPN magazine, ESPN radio, and broadcasting for ABC.
AS SEEN ON	In 1977, a cash-strapped advertiser gave a radio station managed by Lowell Paxson 112 electric can openers to pay off an overdue bill. The can openers were offered over the air for \$9.95 and quickly sold out.	An idea emerged. Soon the radio station featured a regular show called "Suncoast Bargaineers." In 1982, Paxson and a partner launched the Home Shopping Club on local cable television in Florida.	Today the Home Shopping Network has evolved into a retail powerhouse. The company sells tens of thousands of products on television channels in several countries and over the Internet.

Figure 1.5: Strategic Planning and Learning: Intended, Emergent, and Realized Strategies

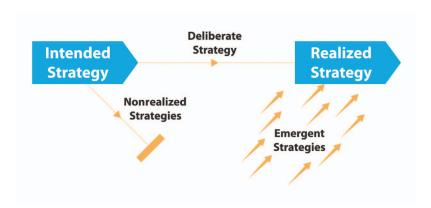


Figure 1.6: A Model of Intended, Deliberate, and Realized Strategy

Emergent strategy has also played a role at Federal Express. An **emergent strategy**² is an unplanned strategy that arises in response to unexpected opportunities and challenges. Sometimes emergent strategies result in disasters. In the

2. Emergent strategy: An unplanned direction that arises in response to unexpected opportunities and challenges.

mid-1980s, FedEx deviated from its intended strategy's focus on package delivery to capitalize on an emerging technology: facsimile (fax) machines. The firm developed a service called ZapMail that involved documents being sent electronically via fax machines between FedEx offices and then being delivered to customers' offices. FedEx executives hoped that ZapMail would be a success because it reduced the delivery time of a document from overnight to just a couple of hours. Unfortunately, however, the ZapMail system had many technical problems that frustrated customers. Even worse, FedEx failed to anticipate that many businesses would simply purchase their own fax machines. ZapMail was shut down before long, and FedEx lost hundreds of millions of dollars following its failed emergent strategy. In retrospect, FedEx had made a costly mistake by venturing outside of the domain that was central to its intended strategy: package delivery (Funding Universe).

Emergent strategies can also lead to tremendous success. Southern Bloomer Manufacturing Company was founded to make underwear for use in prisons and mental hospitals. Many managers of such institutions believe that the underwear made for retail markets by companies such as Calvin Klein and Hanes is simply not suitable for the people under their care. Instead, underwear issued to prisoners needs to be sturdy and durable to withstand the rigors of prison activities and laundering. To meet these needs, Southern Bloomers began selling underwear made of heavy cotton fabric.

An unexpected opportunity led Southern Bloomer to go beyond its intended strategy of serving institutional needs for durable underwear. Just a few years after opening, Southern Bloomer's performance was excellent. It was servicing the needs of about 125 facilities, but unfortunately, this was creating a vast amount of scrap fabric. An attempt to use the scrap as stuffing for pillows had failed, so the scrap was being sent to landfills. This was not only wasteful but also costly.

One day, cofounder Don Sonner visited a gun shop with his son. Sonner had no interest in guns, but he quickly spotted a potential use for his scrap fabric during this visit. The patches that the gun shop sold to clean the inside of gun barrels were of poor quality. According to Sonner, when he "saw one of those flimsy woven patches they sold that unraveled when you touched them, I said, 'Man, that's what I can do" with the scrap fabric. Unlike other gun-cleaning patches, the patches that Southern Bloomer sold did not give off threads or lint, two by-products that hurt guns' accuracy and reliability. The patches quickly became popular with the military, police departments, and individual gun enthusiasts. Before long, Southern Bloomer was selling thousands of pounds of patches per month. A casual trip to a gun store unexpectedly gave rise to a lucrative emergent strategy (Wells, 2002).

Realized Strategy

A **realized strategy** is the strategy that an organization actually follows. Realized strategies are a product of a firm's intended strategy (i.e., what the firm planned to do), the firm's **deliberate strategy** (i.e., the parts of the intended strategy that the firm continues to pursue over time), and its emergent strategy (i.e., what the firm did in reaction to unexpected opportunities and challenges). In the case of FedEx, the intended strategy devised by its founder many years ago—fast package delivery via a centralized hub—remains a primary driver of the firm's realized strategy. For Southern Bloomers Manufacturing Company, realized strategy has been shaped greatly by both its intended and emergent strategies, which center on underwear and gun-cleaning patches.

In other cases, firms' original intended strategies are long forgotten. A **nonrealized strategy**⁵ refers to the abandoned parts of the intended strategy. When aspiring author David McConnell was struggling to sell his books, he decided to offer complimentary perfume as a sales gimmick. McConnell's books never did escape the stench of failure, but his perfumes soon took on the sweet smell of success. The California Perfume Company was formed to market the perfumes; this firm evolved into the personal care products juggernaut known today as Avon. For McConnell, his dream to be a successful writer was a nonrealized strategy, but through Avon, a successful realized strategy was driven almost entirely by opportunistically capitalizing on change through emergent strategy.

- 3. Realized strategy: The plan of action that an organization actually follows.
- 4. Deliberate strategy: Parts of the intended plan that an organization continues to pursue over time.
- 5. Nonrealized strategy: Parts of the intended plan that are abandoned.

Demographics

One often overlooked source of strategic information is demographics, which includes data on population, age, and sex. When we stop and think for a minute, we realize that age has a direct and obvious link to consumption—65-year-old men buy few disposable diapers, and teenage women buy few new cars! Similarly, if you examine the students in your class, the majority are probably between the ages of 18 and 24, the traditional age range when people acquire their post-secondary education. While today, the percentage of older students is low, demographic analysis tells us that this number will grow, if only because there will be fewer traditional-aged students in years to come. How do we know? Because we know the number of people aged 13 to 17 currently in your local high school.

Demographics analysis has a high degree of predictability. Someone who is 23 years old this year will predictably be 24 next year, and 25 the year after. Age data is often combined with a wide variety of economic and lifestyle information as well, dramatically increasing its strategic value to companies.

Canada's baby boomers (born between 1946 and 1965) have had an incredible impact on everything from education and housing to health as they aged. This cohort, the earliest of which are now well into their 60s, are and will be purchasing products and services appropriate for newly retired seniors at record levels. However, those baby boomers are not having babies now (too old). In fact, Canada's low birth rate of 1.61 children per woman in 2011 (Statistics Canada, 2013) will have a profound long-term effects on society; it takes 2.1 children per woman to sustain a nation's population over time. Economists are asking, "What will happen when the population, especially the working-age population starts to fall?" (Statistics Canada, 2013).

This trend is observable in most countries around the world. With the United States reporting birth rates of 1.89 and China 1.58, immigration is unlikely to make up for these missing children. Interestingly, in Canada, Aboriginal people are an exception with a much higher birthrate. In fact, if this trend continues, Saskatchewan would become the first Canadian province with a majority Aboriginal population.

Understanding various demographic aspects of current consumers (from sales data) and analyzing how this might change over the medium-to-long term can be of real strategic importance to firms. Demographic data is readily available, usually free from government (Statistics Canada, U.S. Census Bureau, etc.), and customized data sets can be purchased to delve deeper into details of your relevant consumer population and population trends.

Strategy at the Movies

The Social Network

Did Harvard University student Mark Zuckerberg set out to build a billion-dollar company with more than 600 million active users? Not hardly. As shown in 2010's *The Social Network*, Zuckerberg's original concept in 2003 had a dark nature. After being dumped by his girlfriend, a bitter Zuckerberg created a website called "FaceMash" where the attractiveness of young women could be voted on. This evolved first into an online social network called Thefacebook that was for Harvard students only. When the network became surprisingly popular, it then morphed into Facebook, a website open to everyone. Facebook is so pervasive today that it has changed the way we speak, such as the word *friend* being used as a verb. Ironically, Facebook's emphasis on connecting with existing and new friends is about as different as it could be from Zuckerberg's original mean-spirited concept. Certainly, Zuckerberg's emergent and realized strategies turned out to be far nobler than the intended strategy that began his adventure in entrepreneurship.



Figure 1.7: The Social Network demonstrates how founder Mark Zuckerberg's intended strategy gave way to an emergent strategy via the creation of Facebook

Key Takeaway

Most organizations create intended strategies that they hope to follow to be successful. Over time, however, changes in an organization's situation give rise to new opportunities and challenges.
 Organizations respond to these changes using emergent strategies. Realized strategies are a product of both intended and realized strategies.

Exercises

- 1. What is the difference between an intended and an emergent strategy?
- 2. Can you think of a company that seems to have abandoned its intended strategy? Why do you suspect it was abandoned?
- 3. Would you describe your career strategy in college to be more deliberate or emergent? Why?

References

Donahoe, J. A. (2011, March 10). Forbes: Fred Smith's fortune grows to \$.21B. Memphis Business Journal. Retrieved from http://www.bizjournals.com/memphis/news/2011/03/10/forbes-fred-smiths-fortune-grows-to.html

Mintzberg, H., & Waters, J. A. (1985). Of strategies, deliberate and emergent. *Strategic Management Journal*, *6*, 257–272. Statistics Canada. (2013, March 19). *Births and total fertility rate, by province and territory*. Retrieved from http://www.statcan.gc.ca/tables-tableaux/sum-som/l01/cst01/hlth85b-eng.htm

Wells, K. (2002). Floating off the page: The best stories from the Wall Street Journal's middle column. New York: Simon & Shuster. Quote from page 97.

The History of Strategic Management

Learning Objectives

- 1. Consider how strategy in ancient times and military strategy can provide insights to businesses.
- 2. Describe how strategic management has evolved into a field of study.

Those who cannot remember the past are condemned to repeat it.

- George Santayana, The Life of Reason

Santayana's quote has strong implications for strategic management. The history of strategic management can be traced back several thousand years. Great wisdom about strategy can be acquired by understanding the past, but ignoring the lessons of history can lead to costly strategic mistakes that could have been avoided. Certainly, the present offers very important lessons; businesses can gain knowledge about what strategies do and do not work by studying the current actions of other businesses. But this section discusses two less obvious sources of wisdom: (1) strategy in ancient times and (2) military strategy. This section also briefly traces the development of strategic management as a field of study.

Strategy in Ancient Times

One of the earliest-known discussion of strategy is offered in the Old Testament of the Bible (Bracker, 1980). Approximately 3,500 years ago, Moses faced quite a challenge after leading his fellow Hebrews out of enslavement in Egypt. Moses was overwhelmed as the lone strategist at the helm of a nation that may have exceeded one million people. Based on advice from his father-in-law, Moses began delegating authority to other leaders, each of whom oversaw a group of people. This hierarchical delegation of authority created a command structure that freed Moses to concentrate on the biggest decisions and helped him implement his strategies (Figure 1.8 "Strategy in Ancient Times"). Similarly, the demands of strategic management today are simply too much for a chief executive officer (the top leader of a company) to handle alone. Many important tasks are thus entrusted to vice presidents and other executives.

In ancient China, strategist and philosopher Sun Tzu offered thoughts on strategy that continue to be studied carefully by business and military leaders today. Sun Tzu's best-known work is *The Art of War*. As this title implies, Sun Tzu emphasized the creative and deceptive aspects of strategy.

One of Sun Tzu's ideas that has numerous business applications is that winning a battle without fighting is the best way to win. Apple's behavior in the personal computer business offers a good example of this idea in action. Many computer makers such as Toshiba, Acer, and Lenovo compete with one another based primarily on price. This leads to price wars that undermine the computer makers' profits. In contrast, Apple prefers to develop unique features for its computers, features that have created a fiercely loyal set of customers. Apple boldly charges far more for its computers than its rivals charge for theirs. Apple does not even worry much about whether its computers' software is compatible with the software used by most other computers. Rather than fighting a battle with other firms, Apple wins within the computer

Strategic management borrows many ideas from ancient uses of strategy over time. The following anecdotes provide a few notable examples of historical actions that remain relevant for the study of modern strategy. Indeed, the Greek verb strategos means "army leader" and the idea of stratego (from which we get the word strategy) refers to the idea of destroying one's enemies through the effective use of resources.



1491 BC: Moses uses hierarchical delegation of authority during the exodus from Egypt. Dividing a large set of people into smaller groups creates a command structure that enables strategies to be implemented.

500 BC: Sun Tzu's *The Art of War* provides a classic handbook on military strategy with numerous business applications, such as the idea "to win without fighting is best." This type of approach was used by businesses, such as Gap Inc. when their odd to create their own stores rather than competing for shelf space for their clothing within traditional department stores.





70 BC: Roman poet Virgil tells the story of the Trojan horse, a classic strategic ploy where the Greek forces hid a select number of soldiers in a large wooden horse that the Trojan army took into their heavily guarded city gates. Once inside the city, Greek soldiers were able to open the gates and allow in reinforcements which eventually led to the end of the war.

c. 530: King Arthur rules Britain. Legend says he made his famed round table so that no one, including him, would be seen as above the others. His mission to find the Holy Grail serves as an exemplar for the importance of the central mission to guide organizational actions.



Figure 1.8 Strategy in Ancient Times

business by creating its own unique market and by attracting a set of loyal customers. Sun Tzu would probably admire Apple's approach.

Perhaps the most famous example of strategy in ancient times revolves around the Trojan horse. According to legend, Greek soldiers wanted to find a way to enter the gates of Troy and attack the city from the inside. They devised a ploy that involved creating a giant wooden horse, hiding soldiers inside the horse, and offering the horse to the Trojans as a gift. The Trojans were fooled and brought the horse inside their city. When night arrived, the hidden Greek soldiers opened the gates for their army, leading to a Greek victory. In modern times, the term *Trojan horse* refers to gestures that appear on the surface to be beneficial to the recipient but that mask a sinister intent. Computer viruses also are sometimes referred to as Trojan horses.

A far more noble approach to strategy than the Greeks' is attributed to King Arthur of Britain. Unlike the hierarchical approach to organizing Moses used, Arthur allegedly considered himself and each of his knights to have an equal say in plotting the group's strategy. Indeed, the group is thought to have held its meetings at a round table so that no voice, including Arthur's, would be seen as more important than the others. The choice of furniture in modern executive suites is perhaps revealing. Most feature rectangular meeting tables, perhaps signaling that one person—the chief executive officer—is in charge.

Another implication for strategic management offered by King Arthur and his Knights of the Round Table involves the concept of mission. Their vigorous search to find the Holy Grail (the legendary cup used by Jesus and his disciples at the Last Supper) serves as an exemplar for the importance of a central mission to guide organizational strategy and actions.

Lessons Offered by Military Strategy

Key military conflicts and events have shaped the understanding of strategic management (Figure 1.9 "Classic Military Strategy"). Indeed, the word *strategy* has its roots in warfare. The Greek verb *strategos* means "army leader" and the idea of *stratego* (from which we get the word *strategy*) refers to defeating an enemy by effectively using resources (Bracker, 1980).

A book written nearly 500 years ago is still regarded by many as an insightful guide for conquering and ruling territories. Niccolò Machiavelli's 1532 book *The Prince* offers clever recipes for success to government leaders. Some of the book's suggestions are quite devious, and the word *Machiavellian* is used today to refer to acts of deceit and manipulation.

Two wars fought on American soil provide important lessons about strategic management. In the late 1700s, the American Revolution pitted the American colonies against mighty Great Britain. The Americans relied on nontraditional tactics, such as guerilla warfare and the strategic targeting of British officers. Although these tactics were considered by Great Britain to be barbaric, they later became widely used approaches to warfare. The Americans owed their success in part to help from the French navy, illustrating the potential value of strategic alliances.

Nearly a century later, Americans turned on one another during the Civil War. After four years of hostilities, the Confederate states were forced to surrender. Historians consider the Confederacy to have had better generals, but the Union possessed greater resources, such as factories and railroad lines. As many modern companies have discovered, sometimes good strategies simply cannot overcome a stronger adversary.

Two wars fought on Russian soil also offer insights. In the 1800s, a powerful French invasion force was defeated in part by the brutal nature of Russian winters. In the 1940s, a similar fate befell German forces during World War II. Against the advice of some of his leading generals, Adolf Hitler ordered his army to conquer Russia. Like the French before them, the Germans were able to penetrate deep into Russian territory. As George Santayana had warned, however, the forgotten past was about to repeat itself. Horrific cold coupled with excessively long (and vunerable) supply lines eventually stopped the German advance. Russian forces eventually took control of the combat, and in 1945 Hitler committed suicide as both Russians and Allied forces approached the German capital, Berlin.

Five years earlier, Germany ironically had benefited from an opponent ignoring the strategic management lessons of the past. In ancient times, the Romans had assumed that no army could cross a mountain range known as the Alps. An enemy general named Hannibal put his men on elephants, crossed the mountains, and caught Roman forces unprepared. French commanders made a similar bad assumption in 1940. When Germany invaded Belgium (and then France) in 1940, its strategy caught French forces by surprise.

The top French commanders assumed that German tanks simply could not make it through a thickly wooded region known as the Ardennes Forest. As a result, French forces did not bother preparing a strong defense in that area. Most of the French army and their British allies instead protected against a small, diversionary force that the Germans had sent as a deception to the north of the forest. German forces made it through the forest, encircled the allied forces, and started driving them toward the ocean. Many thousands of French and British soldiers were killed or captured. In retrospect, the French generals had ignored an important lesson of history: Do not make assumptions about what your adversary can and cannot do. Executives who make similar assumptions about their competitors put their organizations' performance in jeopardy.

Strategic Management as a Field of Study

Universities contain many different fields of study, including physics, literature, chemistry, computer science, and engineering. Some fields of study date back many centuries (e.g., literature), while others (such as computer science) have emerged only in recent years. Strategic management has been important throughout history, but the evolution of strate-

Strategic management often borrows lessons as well as metaphors from classic military strategy. For example, major business decisions are often categorized as "strategic" while more minor decisions (such as small changes in price or the opening of a new location) are referred to as "tactical" decisions. Here are a few select examples of classic military strategies that hold insights for strategic decisions today.

1532: Machiavelli's book *The Prince* offers clever recipes for success to government leaders. Some of the book's suggestions are quite devious, and the word *Machiavellian* comes to refer to acts of deceit and manipulation.





1775: The American Revolutionary War between the United States and Great Britain begins. Weaker American forces win the war in part by relying on nontraditional tactics such as guerilla warfare and the strategic targeting of British officers. They also depend on help from the French navy, illustrating the potential value of strategic alliances.

1815: Napolean's defeat at Waterloo demonstrates how spreading resources too thin can result in defeat of even one of the most famed militaries of all time.





1865: The American Civil War ends. Historians consider the Confederacy to have had better generals, but the Union possessed greater resources. Sometimes good strategies simply cannot overcome a stronger adversary.

1944: Following a series of deceptions designed to confuse and fool German forces, the Allies launch the D-Day invasion in an effort to liberate Europe from Nazi control.



Figure 1.9 Classic Military Strategy

gic management into a field of study has mostly taken place over the past century. A few of the key business and academic events that have helped the field develop are discussed next (Figure 1.10 "The Modern History of Strategic Management").

The ancient Chinese strategist Sun Tzu made it clear that strategic management is part art. But it is also part science. Major steps toward developing the scientific aspect of strategic management were taken in the early twentieth century by Frederick W. Taylor. In 1911, Taylor published *The Principles of Scientific Management*. The book was a response to Taylor's observation that most tasks within organizations were organized haphazardly. Taylor believed that businesses would be much more efficient if management principles were derived through scientific investigation. In *The Principles of Scientific Management*, Taylor stressed how organizations could become more efficient through identifying the "one best way" of performing important tasks. Implementing Taylor's principles was thought to have saved railroad companies hundreds of millions of dollars. Although many later works disputed the merits of trying to find the "one best way," Taylor's emphasis on maximizing organizational performance became the core concern of strategic management as the field developed.

Also in the early 20th century, automobile maker Henry Ford emerged as one of the pioneers of strategic management among industrial leaders. At the time, cars seemed to be a luxury item for wealthy people. Ford adopted a unique strategic perspective, however, and boldly offered the vision that he would make cars the average family could afford. Building on ideas about efficiency from Taylor and others, Ford organized assembly lines for creating automobiles that lowered costs dramatically. Despite his wisdom, Ford also made mistakes. Regarding his company's flagship product, the Model

T, Ford famously stated, "Any customer can have a car painted any color that he wants so long as it is black." When rival automakers provided customers with a variety of color choices, Ford had no choice but to do the same.

In 1912, Harvard University became the first higher-education institution to offer a course focused on how business executives could lead their organizations to greater success. The approach to maximizing performance within this "business policy" course was consistent with Taylor's ideas. Specifically, the goal of the business policy course was to identify the one best response to any given problem that an organization confronted. By finding and pursuing this ideal solution, the organization would have the best chance of enjoying success.

In the 1920s, A&W Root Beer became the first franchised restaurant chain. **Franchising**¹ involves an organization (called a franchisor) granting the right to use its brand name, products, and processes to other organizations (known as franchisees) in exchange for an up-front payment (a franchise fee) and a percentage of franchisees' revenues (a royalty fee). This simple yet powerful business model allows franchisors to grow their brands rapidly and provides franchisees with the safety of a proven business format. Within a few decades, the franchising business model would fuel incredible successes for many franchisors and franchisees across a variety of industries. Today, for example, both Subway and McDonald's have more than 30,000 restaurants carrying their brand names.

The acceptance of strategic management as a necessary element of business school programs took a major step forward in 1959. A widely circulated report created by the Ford Foundation recommended that all business schools offer a "capstone" course. The goal of this course would be to integrate knowledge across different business fields such as marketing, finance, and accounting to help students devise better ideas for addressing complex business problems. Rather than seeking a "one best way" solution, as advocated by Taylor and Harvard's business policy course, this capstone course would emphasize students' critical thinking skills in general and the notion that multiple ways of addressing a problem could be equally successful in particular. The Ford Foundation report was a key motivator that led U.S. universities to create strategic management courses in their undergraduate and master of business administration programs.

In 1962, business and academic events occurred that seemed minor at the time but that would later give rise to huge changes. Building on the business savvy that he had gained as a franchisee, Sam Walton opened the first Walmart in Rogers, Arkansas. Relying on a strategy that emphasized low prices and high levels of customer service, Walmart grew to 882 stores with a combined \$8.4 billion dollars in annual sales by 1985. A decade later, sales reached \$93.6 billion across nearly 3,000 stores. In 2010, Walmart was the largest company in the world. In recent years, Walmart has arguably downplayed customer service in favor of cutting costs. Time will tell whether deviating from Sam Walton's original strategic positioning will hurt the company.

Also in 1962, Harvard professor Alfred Chandler published *Strategy and Structure: Chapters in the History of the Industrial Enterprise*. This book describes how strategy and organizational structure need to be consistent with each other to ensure strong firm performance, a lesson that Moses seems to have mastered during the Hebrews' exodus from Egypt. Many people working in the field of strategic management consider Chandler's book to be the first work of strategic management research.

Two pivotal events that firmly established strategic management as a field of study took place in 1980. One was the creation of the *Strategic Management Journal*. The introduction of the journal offered a forum for researchers interested in building knowledge about strategic management. Much like important new medical findings appear in the *Journal of the American Medical Association* and the *New England Journal of Medicine*, the *Strategic Management Journal* publishes pathbreaking insights about strategic management.

The second pivotal event in 1980 was the publication of *Competitive Strategy: Techniques for Analyzing Industries and Competitors* by Harvard professor Michael Porter. This book offers concepts such as five forces analysis and generic strategies that continue to strongly influence how executives choose strategies more than thirty years after the book's publication. Given the importance of these concepts, both five forces analysis and generic strategies are discussed in detail in Chapter 3 "Evaluating the External Environment" and Chapter 5 "Selecting Business-Level Strategies," respectively.

^{1.} **Franchising:** An organization (called a franchisor) grants the right to use its brand name, products, and processes to other organizations (known as franchisees) in exchange for an up-front payment (a franchise fee) and a percentage of franchisees' revenues (a royalty fee).

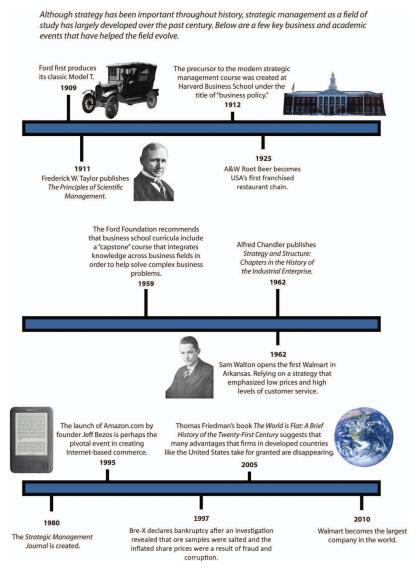


Figure 1.10 The Modern History of Strategic Management

Many consumers today take web-based shopping for granted, but this channel for commerce was created less than two decades ago. The 1995 launch of Amazon by founder Jeff Bezos was perhaps the pivotal event in creating Internet-based commerce. In pursuit of its vision "to be earth's most customer-centric company," Amazon has diversified far beyond its original focus on selling books and has evolved into a dominant retailer. Powerful giants have stumbled badly in Amazon's wake. Sears had sold great varieties of goods (even including entire houses) through catalogs for many decades, as had Eaton's. Neither firm created a strong online sales presence to keep pace with Amazon, and both eventually dropped their catalog businesses. As often happens with old and large firms, Sears and Eaton's were outmaneuvered by a creative and versatile upstart. Eaton's went bankrupt in 1999, and in 2014 Sears is under bankruptcy protection in the United States.

Ethics have long been an important issue within the strategic management field. Attention to the need for executives to act ethically when creating strategies increased dramatically in the early 2000s when a series of companies such as Bre-X and Enron Corporation were found to have grossly exaggerated the strength of their performance. After a series

of revelations about fraud and corruption, investors in these firms and others lost billions of dollars, tens of thousands of jobs were lost, and some executives were sent to prison.

Like ethics, the implications of international competition are of central interest to strategic management. Provocative new thoughts on the nature of the international arena were offered in 2005 by Thomas L. Friedman. In his book *The World Is Flat: A Brief History of the Twenty-First Century*, Friedman argues that many of the advantages that firms in developed countries such as the United States, Japan, and Great Britain take for granted are disappearing. One implication is that these firms will need to improve their strategies if they are to remain successful.

Looking to the future, it appears likely that strategic management will prove to be more important than ever. In response, researchers who are interested in strategic management will work to build additional knowledge about how organizations can maximize their performance. Executives will need to keep track of the latest scientific findings. Meanwhile, they also must leverage the insights that history offers on how to be successful while trying to avoid history's mistakes.

Key Takeaway

Although strategic management as a field of study has developed mostly over the last century, the
concept of strategy is much older. Understanding strategic management can benefit greatly by
learning the lessons that ancient history and military strategy provide.

Exercises

- 1. What do you think was the most important event related to strategy in ancient times?
- 2. In what ways are the strategic management of business and military strategy alike? In what ways are they different?
- 3. Do you think executives are more ethical today as a result of the scandals in the early 2000s? Why or why not?

References

Bracker, J. (1980). The historical development of the strategic management concept. *Academy of Management Review*, *5*(2), 219–224.

Understanding the Strategic Management Process

Learning Objectives

- 1. Learn the strategic management process.
- 2. Understand the four steps in the strategic management process.

Modeling the Strategy Process

Strategic management is a process that involves building a careful understanding of how the world is changing, as well as a knowledge of how those changes might affect a particular firm. CEOs, such as late Apple-founder Steve Jobs, must be able to carefully manage the possible actions that their firms might take to deal with changes that occur in their environment. We present a model of the strategic management process in Figure 1.11 "Overall Model of the Strategic Management Process." This model also guides our presentation of the chapters contained in this book.



Figure 1.11 Overall Model of the Strategic Management Process

The strategic management process begins with an understanding of strategy and performance. As we have noted in this introductory chapter, strategic management is both an art and a science, and it involves multiple conceptualizations of the notion of strategy drawn from recent and ancient history. In Chapter 2 "Leading Strategically," we focus on how leading strategically is needed if the firm is to achieve the long-term strong performance companies such as Apple have attained. Consequently, how managers understand and interpret the performance of their firms is often central to understanding strategy.

Environmental and internal scanning is the next stage in the process. Managers must constantly scan the external environment for trends and events that affect the overall economy, and they must monitor changes in the particular industry in which the firm operates. For example, Apple's decision to create the iPhone demonstrates its ability to interpret that traditional industry boundaries that distinguished the cellular phone industry and the computer industry were beginning to blur. At the same time, firms must evaluate their own resources to understand how they might react to changes in the environment. For example, intellectual property is a vital resource for Apple. Between 2008 and 2010, Apple filed more than 350 cases with the U.S. Patent and Trademark Office to protect its use of such terms as *apple*, *pod*, and *safari* (Wikipedia, 2014).

A classic management tool that incorporates the idea of scanning elements both external and internal to the firm is SWOT (strengths, weaknesses, opportunities, and threats) analysis. Strengths and weaknesses are assessed by examining the firm's resources, while opportunities and threats refer to external events and trends. The value of SWOT analysis parallels ideas from classic military strategists such as Sun Tzu, who noted the value of knowing yourself as well as your opponent. Chapter 3 "Evaluating the External Environment" examines the topic of evaluating the external environment in detail, and Chapter 4 "Managing Firm Resources" presents concepts and tools for managing firm resources.



Figure 1.12: The importance of knowing yourself and your opponent is applicable to the knowledge of strategic management for business, military strategy, and classic strategy games such as chess.

Strategy formulation is the next step in the strategic management process. This involves developing specific strategies and actions. Certainly, part of Apple's success is due to the unique products it offers the market, as well as how these products complement one another. A customer can buy an iPod that plays music from iTunes—all of which can be stored in Apple's Mac computer. In Chapter 5 "Selecting Business-Level Strategies," we discuss how selecting business-level strategies helps to provide firms with a recipe that can be followed that will increase the likelihood that their strategies will be successful. In Chapter 6 "Supporting the Business-Level Strategy: Competitive and Cooperative Moves," we present insights on how firms can support the business-level strategy through competitive and cooperative moves. Chapter 7 "Competing in International Markets" presents possibilities for firms competing in international markets, and Chapter 8 "Selecting Corporate-Level Strategies" focuses on selecting corporate-level strategies.

Strategy implementation is the final stage of the process. One important element of strategy implementation entails crafting an effective organizational structure and corporate culture. For example, part of Apple's success is due to its consistent focus on innovation and creativity that Steve Jobs described as similar to that of a start-up. Chapter 9 "Executing Strategy through Organizational Design" offers ideas on how to manage these elements of implementation. The final chapter explores how to lead an ethical organization through corporate governance, social responsibility, and sustainability.

Key Takeaway

• Strategic management is a process that requires the ability to manage change. Consequently, executives must be careful to monitor and to interpret the events in their environment, to take appropriate actions when change is needed, and to monitor their performance to ensure that their firms are able to survive and, it is hoped, thrive over time.

Exercises

- 1. Who makes the strategic decisions for most organizations?
- 2. Why is it important to view strategic management as a process?
- 3. What are the four steps of the strategic management process?
- 4. How is chess relevant to the study of strategic management? What other games might help teach strategic thinking?

References

Wikipedia Organization. (2014). *Apple Inc. litigation*. Retrieved from http://en.wikipedia.org/wiki/Apple_Inc._litigation

Conclusion

This chapter provides an overview of strategic management and strategy. Ideas about strategy span many centuries, and modern understanding of strategy borrows from ancient strategies as well as classic military strategies. You should now understand that there are numerous ways to conceptualize the idea of strategy, and that effective strategic management is needed to ensure the long-term success of firms. The study of strategic management provides tools to effectively manage organizations, but it also involves the art of knowing how and when to apply creative thinking. Knowledge of both the art and the science of strategic management is needed to help guide organizations as their strategies emerge and evolve over time. Such tools will also help you effectively chart a course for your career as well as to understand the effective strategic management of the organizations for which you will work.

Exercises

- 1. Think about the best and worst companies you know. What is extraordinary (or extraordinarily bad) about these firms? Are their strategies clear and focused or difficult to define?
- 2. If you were to write a "key takeaway" section for this chapter, what would you include as the material you found most interesting?

Attributions

Figure 1.1:

Smith College Hood by Clara S. (http://en.wikipedia.org/wiki/File:Smith_College_Hood.jpg) used under CC-BY license (http://creativecommons.org/licenses/by/3.0/deed.en) (first); A Fool and His Money by David Goehring (https://www.flickr.com/photos/carbonnyc/5747629074/sizes/n/) used under CC-BY license (https://creativecommons.org/licenses/by/2.0/) (second); Apple TV2nd Generation by (http://commons.wikimedia.org/wiki/File:Apple_TV_2nd_Generation.jpg) is in the Public Domain (third); Zehr's Markets by JYolkowski (http://commons.wikimedia.org/wiki/File:Zehrsmarkets.jpg) used under CC-BY-SA license (http://creativecommons.org/licenses/by-sa/3.0/deed.en) (fourth); Books from Amazon by Aurelijus Valeiša (https://www.flickr.com/photos/aurelijus/2279398155/sizes/n/) used under CC-BY license (https://creativecommons.org/licenses/by/2.0/) (fifth)

Figure 1.2:

BostonPizzaLondon by Raysonho @ Open Grid Scheduler / Grid Engine (http://commons.wikimedia.org/wiki/File:BostonPizzaLondon.JPG) used under CC-0 License (http://creativecommons.org/publicdomain/zero/1.0/deed.en) Figure 1.3:

Hannibal's Famous Crossing of the Alps from Wikipedia (http://en.wikipedia.org/wiki/File:Hannibal3.jpg) is in the Public Domain

Figure 1.4:

Clearance by Lindsey Turner (http://www.flickr.com/photos/theogeo/2148416495) used under CC-BY license (https://creativecommons.org/licenses/by/2.0/)

Figure 1.5:

Woman applying make-up by Mark J Sebastian (http://upload.wikimedia.org/wikipedia/commons/5/59/Woman_applying_make-up.jpg) used under CC-BY-SA license (https://creativecommons.org/licenses/by-sa/2.0/) (first); Andre Ellington 2011 by Daniel Lin (http://upload.wikimedia.org/wikipedia/commons/3/30/Andre_Ellington_2011.jpg) used under CC-BY-SA license (https://creativecommons.org/licenses/by-sa/2.0/) (second); As seen on TV by Radiant chains (http://upload.wikimedia.org/wikipedia/commons/f/f6/As_seen_on_TV.svg) is in the Public Domain (third)

Figure 1.7:

Facebook Press Conference by Robert Scoble (http://www.flickr.com/photos/scobleizer/5179377698) used under CC-BY license (https://creativecommons.org/licenses/by/2.0/)

Figure 1.8:

Ramese II Statue in Luxor Temple by Clarence (https://www.flickr.com/photos/bracketing_life/4541358613/) used under CC-BY license (https://creativecommons.org/licenses/by/2.0/) (first); Samurai with sword by Britannica (http://upload.wikimedia.org/wikipedia/commons/7/7c/Samurai_with_sword.jpg) is in the Public Domain (second); Trojan horse Çanakkale by Ross Burgess (http://upload.wikimedia.org/wikipedia/commons/0/07/Trojan_horse_%C3%87anakkale.jpg) used under CC-BY-SA license (https://creativecommons.org/licenses/by-sa/2.0/) (third); Tewkesbury Medieval Festival 2008 – Hail Sir Knight by Andy Dolman (http://upload.wikimedia.org/wikipedia/commons/b/bd/Tewkesbury_Medieval_Festival_2008_-_Hail_Sir_Knight.jpg) used under CC-BY-SA license (https://creativecommons.org/licenses/by-sa/2.0/) (fourth)

Figure 1.9:

Macchiavelli from Wikipedia (http://upload.wikimedia.org/wikipedia/commons/e/ee/Macchiavelli01.jpg) is in the Public Domain (first); George Washington by Gilbert Stuart (http://upload.wikimedia.org/wikipedia/commons/7/71/George_Washington_by_Gilbert_Stuart%2C_1795-96.png) is in the Public Domain (second); Portrait of Napoleon in his study at the Tuileries by Jacques-Louis David (http://upload.wikimedia.org/wikipedia/commons/1/11/Napoleon_Bonaparte.jpg) is in the Public Domain (third); Major General George H. Thomas by dbking (http://upload.wikimedia.org/wikipedia/commons/d/d3/

Major_General_George_H._Thomas_%2814132585%29.jpg) used under CC-BY license (https://creativecommons.org/licenses/by/2.0/) (fourth); Mk XIX Supermarine Spitfire by David Merrett (https://www.flickr.com/photos/davehamster/6322785164/) used under CC-BY license (https://creativecommons.org/licenses/by/2.0/), IS-2 tank Monument at WWII Memorial in Shatki by Bestalex (http://upload.wikimedia.org/wikipedia/commons/e/e8/IS-2_tank_Monument_at_WWII_Memorial_in_Shatki.JPG) used under CC-BY-SA license (https://creativecommons.org/licenses/by-sa/2.0/) (fifth)

Figure 1.10:

Ford Model T at the White House by Don O'Brien (http://www.flickr.com/photos/dok1/4547024596/) used under CC-BY license (https://creativecommons.org/licenses/by/2.0/) (top left); Harvard by PDru2014 (http://www.flickr.com/photos/patriciadrury/3236680739/) used under CC-BY license (https://creativecommons.org/licenses/by/2.0/) (top right); Frederick Winslow Taylor crop from Wikipedia (http://upload.wikimedia.org/wikipedia/commons/9/90/Frederick_Winslow_Taylor_crop.jpg) is in the Public Domain (top middle); Sam Walton 1936 by Grey Wanderer (http://upload.wikimedia.org/wikipedia/commons/b/b6/SamWalton-1936.jpg) is in the Public Domain (bottom middle); Amazon Kindle 3 by NotFromUtrecht (http://en.wikipedia.org/wiki/File:Amazon_Kindle_3.JPG) used under CC-BY-SA license (https://creativecommons.org/licenses/by-sa/2.0/) (bottom left); The Blue Marble by NASA (http://upload.wikimedia.org/wikipedia/commons/7/78/The_Blue_Marble.jpg) is in the Public Domain (bottom right)

Figure 1.12:

Chess in Dupont by dbking (http://upload.wikimedia.org/wikipedia/commons/4/46/Chess_in_Dupont.jpg) used under CC-BY license (https://creativecommons.org/licenses/by/2.0/)

Chapter 2

Leading Strategically

Learning Objectives

After reading this chapter, you should be able to understand and answer the following questions:

- 1. What are vision, mission, and goals, and why are they important to organizations?
- 2. How should executives analyze the performance of their organizations?
- 3. In what ways can having a celebrity CEO and a strong entrepreneurial orientation help or harm an organization?

Questions Are Brewing at Starbucks

March 30, 2011, marked the fortieth anniversary of Starbucks first store opening for business in Seattle, Washington. From its humble beginnings, Starbucks grew to become the largest coffeehouse company in the world while stressing the importance of both financial and social goals. As it created thousands of stores across dozens of countries, the company navigated many interesting periods. The last few years were a particularly fascinating era.



Figure 2.1 Starbucks's global empire includes this store in Seoul, South Korea.

In early 2007, Starbucks appeared to be very successful, and its stock was worth more than \$35 per share. By 2008, however, the economy was slowing, competition in the coffee business was heating up, and Starbucks's performance had become disappointing. In a stunning reversal of fortune, the firm's stock was worth less than \$10 per share by the

end of the year. Anxious stockholders wondered whether Starbucks's decline would continue or whether the once high-flying company would return to its winning ways.

Riding to the rescue was Howard Schultz, the charismatic and visionary founder of Starbucks who had stepped down as chief executive officer eight years earlier. Schultz again took the helm and worked to turn the company around by emphasizing its mission statement: "to inspire and nurture the human spirit—one person, one cup and one neighborhood at a time." About a thousand underperforming stores were shut down permanently. Thousands of other stores closed for a few hours so that baristas could be retrained to make inspiring drinks. Food offerings were revamped to ensure that coffee—not breakfast sandwiches—were the primary aroma that tantalized customers within Starbucks's outlets.

By the time Starbucks's fortieth anniversary arrived, Schultz had led his company to regain excellence, and its stock price was back above \$35 per share. In March 2011, Schultz summarized the situation by noting that "over the last three years, we've completely transformed the company, and the health of Starbucks is quite good. But I don't think this is a time to celebrate or run some victory lap. We've got a lot of work to do." Indeed, important questions loomed. Could performance improve further? How long would Schultz remain with the company? Could Schultz's eventual successor maintain Schultz's entrepreneurial approach as well as keep Starbucks focused on its mission?

References

NPR Books. (2011, March 28). *Starbucks CEO: Can you "get big and stay small?* Retrieved from http://www.npr.org/2011/03/28/134738487/starbucks-ceo-can-you-get-big-and-stay-small.

Starbucks Corporation. (2014). *Our Starbucks Mission Statement*. Retrieved from http://www.starbucks.com/about-us/company-information/mission-statement. Accessed March 31, 2011.

Vision, Mission, and Goals

Learning Objectives

- 1. Define vision and mission and distinguish between them.
- 2. Know what the acronym SMART represents.
- 3. Be able to write a SMART goal.

The Importance of Vision

Good business leaders create a vision, articulate the vision, passionately own the vision, and relentlessly drive it to completion. -Jack Welch, former CEO of General Electric

Many skills and abilities separate effective strategic leaders like Howard Schultz from poor strategic leaders. One of them is the ability to inspire employees to work hard to improve their organization's performance. Effective strategic leaders are able to convince employees to embrace lofty ambitions and move the organization forward. In contrast, poor strategic leaders struggle to rally their people and channel their collective energy in a positive, focused direction.

As the quote from Jack Welch suggests, a **vision**¹ is one key tool available to executives to inspire the people in an organization (Figure 2.2 "The Big Picture: Organizational Vision"). An organization's vision describes what the organization hopes to become in the future. Well-constructed visions clearly articulate an organization's aspirations. Google's mission is to organize the world's information and make it universally accessible and useful (Edwards, 2012). Google expands on its mission by listing "Ten things we know," including "Focus on the user and all else will follow," "It's best to do one thing really, really well," and "Fast is better than slow" (Google Inc., 2014).

This brief but powerful statement emphasizes several aims that are important to Google, including excellence in customer service, and setting high standards for employees and Google's products. McDonald's brand mission is "to be our customers' favorite place and way to eat. Our worldwide operations are aligned around a global strategy called the Plan to Win, which center on an exceptional customer experience – People, Products, Place, Price and Promotion. We are committed to continuously improving our operations and enhancing our customers' experience." To be effective, this mission statement must filter down to all employees and inspire them to adopt that mission. (Edwards, 2012).

One limitation of such all-encompassing goals is that front line and operational employees will not relate or connect with the goals, and will disengage from the process – flavour of the month.... The CEO/management team who can effectively translate the high-level objectives to on-the-ground activities will have good success in engaging staff! Of course, a strong element of walk-the-talk is required by management as well.

The results of a survey of 1,500 executives illustrate how the need to create an inspiring vision creates a tremendous challenge for executives. When asked to identify the most important characteristics of effective strategic leaders, 98 per-

1. Vision: What the organization hopes to become in the future.



Figure 2.2 The Big Picture: Organizational Vision

cent of the executives listed "a strong sense of vision" first. Meanwhile, 90 percent of the executives expressed serious doubts about their own ability to create a vision. Not surprisingly, many organizations do not have formal visions. Many organizations that do have visions find that employees do not embrace and pursue the visions. Having a well-formulated vision that employees embrace can therefore give an organization an edge over its rivals.

Mission Statements

At WestJet, Clive Beddoe and his team developed its mission statement: "To enrich the lives of everyone in WestJet's world by providing safe, friendly and affordable air travel." A mission such as WestJet's states the reasons for an organization's existence. Well-written mission statements effectively capture an organization's identity and provide answers to the fundamental question "Who are we?" While a vision looks to the future, a mission captures the key elements of the organization's past and present.

Organizations need support from their key stakeholders, such as employees, owners, suppliers, and customers, if they are to prosper. A mission statement which engages stakeholders will help develop an understanding of why they should support the organization and make clear what important role or purpose the organization plays in society – also called a "social license to operate." Google's mission, for example, is "to organize the world's information and make it universally accessible and useful." Google pursued this mission in its early days by developing a very popular Internet search engine. The firm continues to serve its mission through various strategic actions, including offering its Internet browser



Figure 2.3: Missions

Google Chrome to the online community, providing free email via its Gmail service, and making books available online for browsing.

In ancient times, Aesop said, "United we stand, divided we fall." This provides a helpful way of thinking about the relationship between vision and mission. Executives ask for trouble if their organization's vision and mission are divided by emphasizing different domains. Some universities have fallen into this trap. Many large public universities were established in the late 1800s with missions that centered on educating citizens. As the 20th century unfolded, however, creating scientific knowledge through research became increasingly important to these universities. Many university presidents responded by creating visions centered on building the scientific prestige of their schools. This created a dilemma for professors: Should they devote most of their time and energy to teaching students (as the mission required) or on their research studies (as ambitious presidents demanded via their visions)? Some universities continue to struggle with this trade-off today and remain houses divided against themselves. In sum, an organization is more effective to the extent that its vision and its mission target employees' effort in the same direction.

Pursuing the Vision and Mission through SMART Goals

An organization's vision and mission combined offer a broad, overall sense of the organization's direction. To work toward achieving these overall aspirations, organizations also need to create **goals**²—narrower aims that should provide clear and tangible guidance to employees as they perform their work on a daily basis. The most effective goals are those that are

Specific,

Measurable,

Achievable.

Realistic, and

Time-bound.

An easy way to remember these dimensions is to combine the first letter of each into one word: **SMART** (Figure 2.4 "Creating SMART Goals"). Employees are in a much better position to succeed to the extent that an organization's goals are SMART.A goal is **specific** if it is explicit rather than vague. WestJet's vision is that "By 2016, WestJet will be one of the five most successful international airlines in the world providing our guests with a friendly caring experience that will change air travel forever."

A goal is **measurable** to the extent that whether the goal is achieved can be quantified. WestJet's goal of being one of the five most successful international airlines in the world by 2016 offers very simple and clear measurability: Either WestJet will be in the top five by 2016 or they will not.

A goal is **aggressive** if achieving it presents a significant (as opposed to easy) challenge to the organization. A series of research studies have demonstrated that performance is strongest when goals are challenging but attainable. Such goals force people to test and extend the limits of their abilities. This can result in reaching surprising heights.

WestJet committed to growing responsibly and ensuring that it is an environmentally sustainable airline, and supports the IATA goal of carbon neutral growth in its industry beyond 2020. WestJet already operates one of the most modern and fuel-efficient fleets in North America.

Achieving carbon neutral growth will be a challenge for WestJet requiring the combined efforts of the airline and its supplier partners such as aircraft manufacturers, airports and government. In 2012, WestJet reported that "Our significant investments in fleet and technology have greatly improved our aircraft fuel efficiency and ability to operate our business more cost effectively. Between 2000 and 2012, we improved our fuel efficiency by 44.8 per cent per revenue tonne kilometre. The resulting fuel savings are equivalent to the amount of fuel that would have been used to fly a Boeing Next-Generation 737 from Calgary to Toronto and back approximately 44,135 times (based on our 2012 fuel usage)." (Quigley, 1994)

It is useful to know that easily **achievable** goals are not only easy, but they tend to undermine overall motivation and effort by employees, Michelangelo said, "The greater danger for most of us lies not in setting our aim too high and falling short, but in setting our aim too low, and achieving our mark." Consider a situation in which you have done so well in a course that you only need a score of 60 percent on the final exam to earn an A for the course. Understandably, few students would study hard enough to score 90 percent or 100 percent on the final exam under these circumstances Similarly, setting organizational goals that are easy to reach encourages employees to work just hard enough to reach the goals.

It is tempting to extend this logic and thinking to conclude that setting nearly impossible goals will encourage even stronger effort and performance from staff. However, people act rationally and tend to become discouraged and give up when faced with goals that realistically have little chance of being reached. If, for example, Starbucks had set a time frame of one year to regain a share price of \$35, it would have attracted scorn. The company simply could not be turned

^{2.} Goals: Narrower aims that organizations pursue to serve their visions and missions.

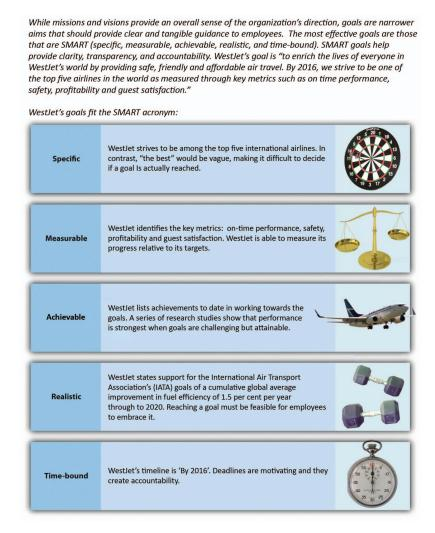


Figure 2.4 Creating SMART Goals

around that quickly. Similarly, if WestJet's fuel efficiency goal was 100 percent improvement, WestJet's employees would probably not embrace it. Thus goals must also be realistic, meaning that their achievement is feasible.

Most of us have found that deadlines are motivating and that they help you structure your work time. The same is true for organizations, leading to the conclusion that goals should be **time-bound** through the creation of deadlines. WestJet has set a goal to achieve a cumulative 45 per cent improvement in fuel efficiency for our 737 fleet by 2020, as compared to the 2000 base year. (WestJet, 2012)

The period after an important goal is reached is often overlooked but is critical. Will an organization rest on its laurels or will it take on new challenges? Starbucks provides an illustrative example. In 2011, after a revamp of the company's stores and services, the stock price was around \$35. In early 2014, the price was in the \$70 range.

Key Takeaway

• Strategic leaders need to ensure that their organizations have three types of aims. A vision states what the organization aspires to become in the future. A mission reflects the organization's past and present by stating why the organization exists and what role it plays in society. Goals are the more specific aims that organizations pursue to reach their visions and missions. The best goals are **SMART:** specific, measurable, achievable, realistic, and time-bound.

Exercises

- 1. Take a look at the website of your college or university. What is the organization's vision and mission? Were they easy or hard to find?
- 2. As a member of the student body, do you find the vision and mission of your college or university to be motivating and inspirational? Why or why not?
- 3. What is an important goal that you have established for your career? Could this goal be improved by applying the SMART goal concept?

References

Edwards, A. (2012). *Mission Statements–World's Top 10 Brands*. Retrieved from http://communicatingasiapacific.com/2012/06/15/mission-statements-worlds-top-10-brands/

Google Inc. (2014). Ten things we know to be true. Retrieved from https://www.google.com.sg/about/company/philosophy/

Quigley, J. V. (1994). Vision: How leaders develop it, share it, and sustain it. Business Horizons, 37(5), 37–41.

WestJet Airlines Ltd. (2012). WestJet 2012 Global Reporting Initiative report. Retrieved from https://www.westjet.com/pdf/global-reporting.pdf

Assessing Organizational Performance

Learning Objectives

- 1. Understand the complexities associated with assessing organizational performance.
- 2. Learn each of the dimensions of the balanced scorecard framework.
- 3. Learn what is meant by a "triple bottom line."

Organizational Performance: A Complex Concept

Have you ever been to an archery range and shot arrows at the target? If you have, you already understand the basics of organizational performance! You aim at the center of the target – bulls-eye. But the most important part of each shot is the assessment of whether you are high, low, too far left or too far right – feedback on your performance. For businesses, organizational performance refers to how well an organization is doing in reaching its vision, mission, and goals. Assessing organizational performance is a vital aspect of strategic management. Executives must know how well their organizations are performing to figure out what strategic changes, if any, to make. Performance is a very complex concept, however, and a lot of attention needs to be paid to how it is assessed.

Two important considerations are:

- (1) performance measures and
- (2) performance referent.

(Figure 2.5 "How Organizations and Individuals Can Use Financial Performance Measures and Referents")

Performance measures are a metrics along which organizations can be gauged. Most executives, investor and stake-holders watch and examine measures such as profits, stock price, and sales in an attempt to better understand how well their organizations are competing in the market, as well as future predicted results. But these measures provide just a glimpse of organizational performance.

Performance referents are also needed to assess whether an organization is doing well. A performance referent is a benchmark or standard used to make sense of an organization's standing along a performance measure Suppose, for example, that a firm has a profit margin of 20 percent in 2011. This might sound great on the surface. But suppose that the firm's profit margin the year before, in 2010, was 35 percent and that the average profit margin across all firms in the industry for 2011 was 40 percent. Viewed relative to these two referents, the firm's 2011 performance is cause for concern.

Using a variety of performance measures and referents is valuable because different measures and referents provide different information about an organization's functioning. As well, many commonly used measures, including accounting ratios, are highly past-focused. These indicators show stakeholders the end-results of past decisions, but do little to predict future firm performance. Strongly managed organizations must develop a deep understanding of what events or actions support strong(er) performance (i.e., increased product training for sales force leads to increased sales the following quarter), and then ensure these measure these as well.

The parable of the blind men and the elephant—popularized in Western cultures through a poem by John Godfrey Saxe in the 19th century—is useful for understanding the complexity associated with measuring organizational performance. As the story goes, six blind men set out to "see" what an elephant was like. The first man touched the elephant's

side and believed the beast to be like a great wall. The second felt the tusks and thought elephants must be like spears. Feeling the trunk, the third man thought it was a type of snake. Feeling a limb, the fourth man thought it was like a tree trunk. The fifth, examining an ear, thought it was like a fan. The sixth, touching the tail, thought it was like a rope. If the men failed to communicate their different impressions they would have all been partially right, but wrong about what ultimately mattered.

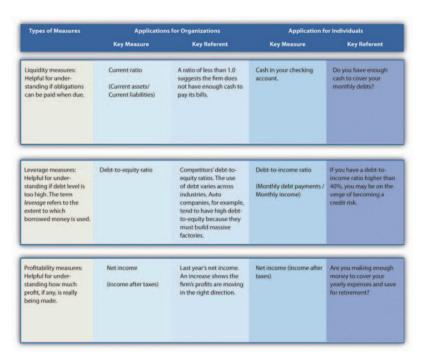


Figure 2.5 How Organizations and Individuals Can Use Financial Performance Measures and Referents

This story parallels the challenge involved in understanding the multidimensional nature of organization performance because different measures and referents may tell a different part of the overall story about the organization's performance. For example, the Fortune 500 list names the largest U.S. firms in terms of sales. These firms are generally not the strongest performers in terms of growth in stock price, however, in part because they are so big that making major improvements is difficult. During the late 1990s, a number of Internet-centered businesses enjoyed exceptional growth in sales and stock price but reported losses rather than profits. Many investors in these firms who simply fixated on a single performance measure—sales growth—absorbed heavy losses when the stock market's attention turned to profits and the stock prices of these firms plummeted.

The number of performance measures and referents that are relevant for understanding an organization's performance can be overwhelming, however. For example, a study of what performance metrics were used within restaurant organizations' annual reports found that 788 different combinations of measures and referents were used within this one industry in a single year. Thus executives need to choose a rich yet limited set of performance measures and referents to focus on.



Figure 2.6 The story of the blind men and the elephant provides a metaphor for understanding the complexities of measuring organizational performance.

The Balanced Scorecard

To develop a more predictive set of organization performance measures, Professor Robert Kaplan and Professor David Norton of Harvard University developed a tool called the "balanced scorecard." Using the scorecard helps managers resist the temptation to fixate on financial measures and instead monitor a diverse set of important measures (Figure 2.7 "Beyond Profits: Measuring Performance Using the Balanced Scorecard"). Indeed, the idea behind the framework is to provide a "balance" between financial measures and other measures that are important for understanding organizational activities that lead to sustained, long-term performance. The balanced scorecard recommends that managers gain an overview of the organization's performance by tracking a small number of key measures that collectively reflect four dimensions:

- (1) financial focus,
- (2) customer focus,
- (3) internal business process focus, and
- (4) learning and growth focus.

Financial Measures

Financial measures of performance relate to organizational effectiveness and profits. Examples include financial ratios such as return on assets, return on equity, and return on investment. Other common financial measures include profits and stock price. Such measures help answer the key question "How do we look to shareholders?" Such measures have long been of interest to senior management and investors.

Financial performance measures are commonly articulated and emphasized within an organization's annual report to shareholders. To provide context, such measures should be objective and be coupled with meaningful referents, such

organizational performance is like flying a plane pilots must be on track in terms of altitude, air speed, and oil pressure and make sure they have enough gas to finish their flight plan. For tracking organizational performance, assessing how the organization is doing financially is just a starting point. The "balanced scorecard" encourages managers to also monitor how well the organization is serving customers, managing internal activities, and setting the stage for future improvements. This provides a fast but comprehensive view of the organization. As shown below, monitoring these four dimensions also can help individuals assess themselves. Financial measures such as *number of new or repeat customers* and *percentage of repeat customers* - relate to customer attraction and satisfaction such as return on assets and stock price -You could ask yourself: How can I improve my per wealth? Measures might How strong is my social network? The number of include cash, savings new contacts you make over time might reflect this dimension. Internal business process measures such as speed at serving a customer and time it such as the average number of new skills learned takes to create a new product and get it to market relate to organizational efficiency. by each employee every year - relate to the future and emphasize that employee learning is often more important than formal training. Am I getting better at my current job? Tracking improvements in personal efficiency such as the time You could ask yourself:
What skills should I develop
now for the future? Although the needed to complete a task acquisition of new skills is hard to measure, the attainment of specialized can be helpful. licenses or earning of a graduate degree are tangible benchmarks.

Because the concept of organizational performance is multidimensional, wise managers realize that understanding

Figure 2.7 Beyond Profits: Measuring Performance Using the Balanced Scorecard

as the firm's past performance. For example, Starbucks's 2009 annual report highlights the firm's performance in terms of net revenue, operating income, and cash flow over a five-year period.

Customer Measures

Customer measures of performance relate to customer attraction, satisfaction, and retention. These measures provide insight to the key question "How do customers see us?" Examples might include the number of new customers and the percentage of repeat customers.

Starbucks realizes the importance of repeat customers and has taken a number of steps to satisfy and to attract regular visitors to their stores. For example, Starbucks rewards regular customers with free drinks and offers all customers free Wi-Fi access. Starbucks also encourages repeat visits by providing cards with codes for free iTunes downloads. The featured songs change regularly, encouraging frequent repeat visits.

Internal Business Process Measures

Internal business process measures of performance relate to organizational efficiency. These measures help answer the key question "What must we excel at?" Examples include the time it takes to manufacture the organization's good or

deliver a service. The time it takes to create a new product and bring it to market is another example of this type of

Organizations such as Starbucks realize the importance of such efficiency measures for the long-term success of its organization, and Starbucks carefully examines its processes with the goal of decreasing order fulfillment time. In one recent example, Starbucks efficiency experts challenged their employees to assemble a Mr. Potato Head to understand how work could be done more quickly. The aim of this exercise was to help Starbucks employees in general match the speed of the firm's high performers, who boast an average time per order of twenty-five seconds.

One key aspect for organizations producing physical goods (as compared to services) are supply-chain management indicators. Both Walmart and GM are examples of the increased profits that can result from effective management of the supply chain through initiatives such as "just-in-time" supply-chain management. Of course, to reduce supply inventory, data must be both timely and accurate (or else you run out of key parts and the production line stops...). In the 1990s (pre-Internet) Walmart acquired their own satellite system that allowed them to collect sales by item and ordered replacement to restock their shelves every eight hours, while GM kept only enough tires for four hours of car assembly at any one time!

Learning and Growth Measures

Learning and growth measures of performance relate to the future. Such measures provide insight to tell the organization, "Can we continue to improve and create value?" Learning and growth measures focus on innovation and proceed with an understanding that strategies change over time. Consequently, developing new ways to add value will be needed as the organization continues to adapt to an evolving environment. An example of a learning and growth measure is the number of new skills learned by employees every year.

One way Starbucks encourages its employees to learn skills that may benefit both the firm and individuals in the future is through its tuition reimbursement program. Employees who have worked with Starbucks for more than a year are eligible. Starbucks hopes that the knowledge acquired while earning a college degree might provide employees with the skills needed to develop innovations that will benefit the company in the future. Another benefit of this program is that it helps Starbucks reward and retain high-achieving employees.

Measuring Performance Using the Triple Bottom Line

Ralph Waldo Emerson once noted, "Doing well is the result of doing good. That's what capitalism is all about." While the balanced scorecard provides a popular framework to help executives understand an organization's performance, other frameworks highlight areas such as social responsibility. One such framework, the **triple bottom line**, emphasizes the three Ps of *people* (making sure that the actions of the organization are socially responsible), the *planet* (making sure organizations act in a way that promotes environmental sustainability), and traditional organization *profits*. This notion was introduced in the early 1980s but did not attract much attention until the late 1990s.

In the case of Starbucks, the firm has made clear the importance it attaches to the planet by creating an environmental mission statement ("Starbucks is committed to a role of environmental leadership in all facets of our business") in addition to its overall mission. In terms of the "people" dimension of the triple bottom line, Starbucks strives to purchase coffee beans harvested by farmers who work under humane conditions and are paid reasonable wages. The firm works to be profitable as well, of course.

^{1.} **Triple bottom line:** An approach to assessing performance that emphasizes the concerns of people (social responsibility) and the planet (environmental sustainability) in addition to profit.

Key Takeaway

Organizational performance is a multidimensional concept, and wise managers rely on multiple
measures of performance when gauging the success or failure of their organizations. The balanced
scorecard provides a tool to help executives gain a general understanding of their organization's
current level of achievement across a set of four important dimensions. The triple bottom line
provides another tool to help executives focus on performance targets beyond profits alone; this
approach stresses the importance of social and environmental outcomes.

Exercises

- 1. How might you apply the balanced scorecard framework to measure performance of your college or university?
- 2. Identify a measurable example of each of the balanced scorecard dimensions other than the examples offered in this section.
- 3. Identify a mission statement from an organization that emphasizes each of the elements of the triple bottom line.

References

Jargon, J. (2009, August 4). Latest Starbucks buzzword: "Lean" Japanese techniques. Wall Street Journal, p. A1.

Miller, C. (2010, June 15). Aiming at rivals, Starbucks will offer free Wi-Fi. New York Times. Section B, p. 1.

Short, J. C., & Palmer, T. B. (2003). Organizational performance referents: An empirical examination of their content and influences. *Organizational Behavior and Human Decision Processes*, *90*, 209–224.

Starbucks Corporation. (2014). Our Starbucks mission statement. Retrieved from http://www.starbucks.com/about-us/company-information/mission-statement

The CEO as Celebrity

Learning Objectives

- 1. Understand the benefits and costs of CEO celebrity status.
- 2. List and define the four types of CEOs based on differences in fame and reputation.
- 3. Be able to offer an example of each of the four types of CEOs

Benefits and Costs of CEO Celebrity

"Fame is other people's perception of who you are," said Oprah Winfrey. "In order to remain true to who you are, you have to be aware of it, but you can't buy into it."

The word *celebrity* quickly brings to mind actors, sports stars, and musicians. Some CEOs, such as Bill Gates, Oprah Winfrey, Martha Stewart, and Donald Trump, also achieve celebrity status. Celebrity CEOs are not a new phenomenon. In the early 20th century, industrial barons such as Henry Ford, John D. Rockefeller, and Cornelius Vanderbilt were household names. However, in the current era of mass and instant media, celebrity CEOs have become more prevalent and visible. Ryerson University and McGill University were named after benefactors who established those schools which now serve as their legacies.

http://en.wikipedia.org/wiki/Egerton_Ryerson http://en.wikipedia.org/wiki/James_McGill

Both benefits and costs are associated with CEO celebrity. CEO celebrity can serve as an intangible asset for the CEO's firm and may increase opportunities available to the firm. Hiring or developing a celebrity CEO may increase stock price, enhance a firm's image, and improve the morale of employees and other stakeholders. However, employing a celebrity CEO also entails risks for an organization. Increased attention to the firm via the celebrity CEO means any gaps between actual and expected firm performance are magnified. Further, if a celebrity CEO acts in an unethical, inappropriate or illegal manner, chances are that the CEO's firm will receive much more media attention than will other firms with similar problems.

There are also personal benefits and risks associated with celebrity for the CEO. Celebrity CEOs tend to receive higher compensation and job perks than their colleagues. Celebrity CEOs are likely to enjoy increased prestige power, which facilitates invitations to serve on the boards of directors of other firms and creates opportunities to network with other "managerial elites." Celebrity also can provide CEOs with a "benefit of the doubt" effect that protects against quick sanctions for downturns in firm performance and stock price. However, celebrity also creates potential costs for individuals. Celebrity CEOs face larger and more lasting reputation erosion if their job performance and behavior is inconsistent with their celebrity image. Celebrity CEOs face increased personal media scrutiny, and their friends and family must often endure increased attention into their personal and public lives. Accordingly, wise CEOs will attempt to understand and manage their celebrity status.

^{1.} This section of the chapter is adapted from D. Ketchen, G. Adams, and C. Shook. 2008. Understanding and managing CEO celebrity. Business Horizons, 51(6), 529–534.

Types of CEOs

Icons² are CEOs possessing both fame and strong reputations. The icon CEO combines style and substance in the execution of his or her job responsibilities. Mary Kay Ash, Richard Branson, Bill Gates, and Warren Buffett are good examples of icons. The late Mary Kay Ash founded Mary Kay Cosmetics Corporation. The firm's great success and Ash's unconventional motivational methods, such as rewarding sales representatives with pink Cadillacs, made her famous. Partly because she emphasized helping other women succeed and ethical business practices, Mary Kay Ash also had a very positive reputation.

Similarly, Richard Branson has created an empire with more than 400 companies, including Virgin Atlantic Airways and Virgin Records. Branson's celebrity status led him to star in his own reality-based show. He has also appeared on television series such as *Baywatch* and *Friends*, in addition to several cameo appearances in major motion pictures. Bill Gates, founder and former CEO of Microsoft, also has fame and a largely positive reputation. Gates is a proverbial "household name" in the tradition of Ford, Rockefeller, and Vanderbilt. He also is routinely listed among *Time* magazine's "100 Most Influential People" and has received "rock star" receptions in India and Vietnam in recent years.



Figure 2.8: Former Microsoft CEO Bill Gates exemplifies a CEO who has reached icon status.

Warren Buffett is perhaps the best-known executive in the United States. As CEO of Berkshire Hathaway, he has accumulated wealth estimated at \$62 billion and was the richest person in the world as of March 2008. Buffett's business

2. Icons: CEOs who possess both fame and strong reputations.

insights command a level of respect that is perhaps unrivaled. Many in the investment and policymaking communities pay careful attention to his investment choices and his commentary on economic conditions. Despite Buffett's immense wealth and success, his reputation centers on humility and generosity. Buffett avoids the glitz of Wall Street and has lived for fifty years in a house he bought in Omaha, Nebraska, for \$31,000. Meanwhile, his 2006 donation of approximately \$30 billion to the Bill and Melinda Gates Foundation was the largest charitable gift in history.

Galen Weston is perhaps the best-known executive in Canada. As Executive Chairman of George Weston Limited, a leading food processing and distribution company. W. Galen Weston and family, with an estimated net worth of US\$8.9 billion, are listed as the second wealthiest in Canada and 147th in the world by *Forbes* magazine (Forbes, 2014). Galen Weston, Jr. the current executive chairman of the Loblaw Companies Limited has been featured in a series of television and radio ads for Loblaw's, which focus on the company's recent push toward the use of environmentally friendly products and packaging (Celebrity Net Worth, 2104).

Scoundrels

CEOs who display high levels of relative fame but low levels of reputation are in the group called **scoundrels**. These CEOs are well known but vilified. The late Leona Helmsley was a prototypical scoundrel. Leona Helmsley's life was a classic rags-to-riches story. Born to immigrant parents, Helmsley became a billionaire through her work as the head of an extensive hotel and real estate empire. While certainly famous, her reputation was anything but positive, as reflected by her nickname: the Queen of Mean. During Helmsley's trial for tax fraud, her housekeeper quoted her as proclaiming, "We don't pay taxes. Only the little people pay taxes." Following twenty-one months in jail, Helmsley was required to perform 750 hours of community service. One hundred fifty hours were added to this sentence after it was discovered that employees had performed some of her service hours. Helmsley's apparent arrogance, combined with her cruelty to employees and her reputation as the ultimate workplace bully, cemented her position as a scoundrel.

The corporate governance scandals of the early 2000s revealed several CEOs as scoundrels. Perhaps the best known were Kenneth Lay and Dennis Kozlowski. Both men rose to prominence as their firms' success and stock prices soared but were undone by dubious activities. Lay was once revered as the son of a poor minister who founded Enron and built it into a giant in the energy business. In 2001, however, he became the face of corporate abuses in the United States after Enron's collapse led to scenes, captured on television, of employees left jobless and with retirement accounts full of worthless Enron stock. Lay was convicted of fraud in 2006 but died before sentencing. Helmsley died in 2007 and turned her back on relatives to bequeath the bulk of her estate, \$12 million, to her dog. (James, 2011)

Bre-X was a group of companies in Canada that came to fame in the 1990s. A major part of the group, Bre-X Minerals Ltd. based in Calgary, was involved in a major gold mining scandal when it reported it was sitting on an enormous gold deposit at Busang, Indonesia (on Borneo). Bre-X bought the Busang site in March 1993 and in October 1995 announced significant amounts of gold had been discovered, sending its stock price soaring. Originally a penny stock, its stock price reached a peak at C\$286.50 (split adjusted) in May 1996 on the Toronto Stock Exchange (TSE), with a total capitalization of over C\$6 billion. Bre-X Minerals collapsed in 1997 after the gold samples were found to be a fraud (Wikipedia, 2014).

Hidden Gems

Hidden gems⁴ are CEOs who lack fame but possess positive reputations. These CEOs toil in relative obscurity while leading their firms to success. Their skill as executives is known mainly by those in their own firm and by their competitors. In many cases, the firm has some renown due to its success, but the CEO stays unknown. For example, consider the case of Anne Mulcahy, Mulcahy, CEO of Xerox, started her career at Xerox as a copier salesperson. Despite building an

- 3. Scoundrels: CEOs who display high levels of relative fame but low levels of reputation.
- 4. Hidden gems: CEOs who lack fame but possess positive reputations.

excellent reputation by rescuing Xerox from near bankruptcy, Mulcahy eschews fame and publicity. While being known for successfully leading Xerox by example and being willing to fly anywhere to meet a customer, she avoids stock analysts and reporters.

Silent Killers

Silent killers⁵ are the fourth and final group of CEOs. These CEOs are overlooked and ignored sources of harm to their firms. While scoundrels are closely monitored and scrutinized by the media, it may be too late before the poor ethics or incompetence of the silent killers is detected. In this sense, silent killers are sometimes worse than scoundrels. One example of silent killers is illustrated by the Nortel scandal of the late 2000s. The global telecom giant Nortel Networks Corp. was once Canada's most valuable company, with 90,000 employees, and stock that was trading —at its peak — at more than \$124.50 a share. The firm was worth nearly \$300 billion at its height, and it accounted for as much as one-third of the value of the S&P/TSX composite index at its peak.

Former chief executive Frank Dunn, former CFO Douglas Beatty, and former controller Michael Gollogly were accused of defrauding the company and its investors. The company eventually collapsed under the weight of the accounting scandal and the bursting of the technology bubble.

In 2009, Nortel began bankruptcy proceedings. In the ensuing years, the company's assets have been sold off piecemeal, raising almost \$8 billion to pay back creditors.

The judge said the Crown did not meet the burden of proof required to find the three men guilty, and they were acquitted in 2013 (CBC, 2013). Shareholders and Nortel pensioners lost billions in the process.

Strategy at the Movies

Iron Man

Has Tony Stark gone crazy? This was the question that many stakeholders of Stark Industries were asking themselves in the 2008 blockbuster *Iron Man*. Tony Stark, CEO of Stark Industries, stunned his shareholders, employees, and the world when he announced that he was changing Stark Industries' mission from being one of the world's leading weapons manufacturers to being a socially responsible, clean energy producer.

Following his announcement, Stark faced fierce opposition from his board of directors, employees, the media, and clients such as the U.S. military. The changes at Stark Industries attracted tremendous attention in part because of the glamorous Stark's status as a celebrity CEO. Initially, Stark is seen by the public as a scoundrel that pays little attention to the social impact his company makes. After shifting the direction of Stark Industries, however, Stark is viewed as an icon that is just as attentive to the social performance of the company as he is to its financial performance. *Iron Man* illustrates that while changing elements such as firm mission and CEO status is difficult, it is not impossible.

Celebrity Rehabilitation

For celebrity CEOs, anything they say or do can and often will show up on the front page of a national daily newspaper or nightly news. Thus, they need to be much more conscious about the implications of everything that they say or do in all situations.

Achieving the level of success that brings about celebrity status is seldom a completely smooth process. Even well-regarded celebrity CEOs seldom have totally untarnished reputations. Bill Gates has been on U.S. national TV, speaking out and defending himself against some of Steve Jobs' most biting digs, including that Gates wasn't creative or innovative. Among the quotes in the biography *Steve Jobs*, author Walter Isaacson quotes Jobs saying of Gates: "Bill is basically unimaginative and has never invented anything, which is why I think he's more comfortable now in philanthropy than

5. Silent killers: CEOs who are overlooked and ignored sources of harm to their firms.

technology. He just shamelessly ripped off other people's ideas." Gates tactfully rebutted the scathing comments (Kerns, 2011).

Similarly, the public and personal life of Rob Ford, Mayor of Toronto, has been splashed across national and international media.

What should a CEO do when his or her reputation takes a hit? As the old saying goes, honesty is the best policy. Stephen Harper stood in the House of Commons in 2008 to say sorry to former students of native residential schools — in the first formal apology from a Canadian prime minister over the federally financed program.

"Mr. Speaker, I stand before you today to offer an apology to former students of Indian residential schools," Harper said in Ottawa, surrounded by a small group of Aboriginal leaders and former students, some of whom wept as he spoke.

"The treatment of children in Indian residential schools is a sad chapter in our history.

"Today, we recognize that this policy of assimilation was wrong, has caused great harm, and has no place in our country," he said to applause.

"The government now recognizes that the consequences of the Indian residential schools policy were profoundly negative and that this policy has had a lasting and damaging impact on Aboriginal culture, heritage and language," Harper said

The government formalized a \$1.9-billion compensation plan for victims. The government has also established a truth and reconciliation commission to examine the legacy of the residential schools.

Former Liberal Prime Minister Jean Chrétien offered a statement of reconciliation on behalf of the government in 1998, although it was largely rejected by members of the Aboriginal community as lip service (CBC, 2008).

Key Takeaway

The media exposure common to modern CEOs provides the opportunity for such top executives to
reach celebrity status. While this status can provide positive benefits to their firms such as increased
performance, CEOs should be aware of and manage the potential for increased scrutiny associated
with this status.

Exercises

- 1. Can you identify another example of a celebrity CEO, such as Cornelius Vanderbilt, that existed prior to the 1900s?
- 2. Identify examples of icons, scoundrels, hidden gems, and silent killers other than the examples offered in this section.
- 3. Would you enjoy the media attention associated with CEO celebrity, or would you prefer to hide from the limelight? Does your answer have implications for your future career choices?

References

CBC News. (2011, June 8). *PM cites 'sad chapter' in apology for residential schools*. Retrieved from http://www.cbc.ca/news/canada/pm-cites-sad-chapter-in-apology-for-residential-schools-1.699389

CBC News. (2013, January 14). *3 former Nortel executives acquitted in fraud trial*. Retrieved from http://www.cbc.ca/news/business/3-former-nortel-executives-acquitted-in-fraud-trial-1.829361

Celebrity Net Worth. (2014). *Galen Weston Jr. Net Worth*. Retrieved from Celebrity Net Worth website http://www.celebritynetworth.com/richest-businessmen/ceos/galen-weston-jr-net-worth/

James, S. D. (2011, June 10). Leona Helmsley's Little Rich Dog Trouble Dies in Luxury. *ABC News*. Retrieved from http://abcnews.go.com/US/leona-helmsleys-dog-trouble-richest-world-dies-12/story?id=13810168

Forbes Magazine. (2014). *The World's Billionaires*. Retrieved from http://www.forbes.com/billionaires/list/#tab:overall[

Kerns, J. (2011, November 1). Bill Gates defends himself against Steve Jobs insults. *Bonneville International*. Retrieved from http://mynorthwest.com/108/570532/Bill-Gates-defends-himself-against-Steve-Jobs-insults

Ketchen, D., Adams, G., & Shook, C. 2008. Understanding and managing CEO celebrity. *Business Horizons*, 51(6), 529-534.

Pace, R. (2013, August 11). *Oprah on Dealing with Fame.* Retrieved from Etonline website http://www.etonline.com/news/137107_Oprah_on_Dealing_with_Fame/

Wikipedia Foundation. (2014). Bre-X. Retrieved from http://en.wikipedia.org/wiki/Bre-X

Entrepreneurial Orientation

Learning Objectives

- 1. Understand how thinking and acting entrepreneurially can help organizations and individuals.
- 2. List and define the five dimensions of an entrepreneurial orientation.

The Value of Thinking and Acting Entrepreneurially

When asked to think of an entrepreneur, people typically offer examples such as John Molson, brothers Harrison and Wallace McCain, and J. A. Bombardier—individuals who have started their own successful businesses from the bottom up that generated a lasting impact on society. But entrepreneurial thinking and doing are not limited to those who begin in their garage with a new idea, financed by family members or personal savings. Some people in large organizations are filled with passion for a new idea, spend their time championing a new product or service, work with key players in the organization to build a constituency, and then find ways to acquire the needed resources to bring the idea to fruition.

Thinking and behaving entrepreneurially can help a person's career too. Some enterprising individuals successfully navigate through the environments of their respective organizations and maximize their own career prospects by identifying and seizing new opportunities (Figure 2.9 "Understanding Entrepreneurial Orientation") (Doetsch and Lindberg, 2013).

Almost three centuries ago, in the 1730s, Richard Cantillon used the French term *entrepreneur*, or literally "undertaker," to refer to those who undertake self-employment while also accepting an uncertain return. In subsequent years, entrepreneurs have also been referred to as innovators of new ideas (Alexander Graham Bell), individuals who find and promote new combinations of factors of production (Bill Gates's bundling of Microsoft's products), and those who exploit opportunistic ideas to expand small enterprises (Jim Lazaridis at BlackBerry). The common elements of these conceptions of entrepreneurs are that they do something new and that some individuals can make something out of opportunities that others cannot.

Because the world is changing so rapidly, non-entrepreneurial organizations are at significant risk of being left behind. And companies left behind are often gone in fairly short order. Even a cursory self-examination of the products and service we use daily, reveal than many of these were not even invented five to ten years ago. Smart phones are just one example.

Entrepreneurial orientation (EO)² is a key concept when executives are crafting strategies in the hopes of doing something new and exploiting opportunities that other organizations cannot exploit. EO refers to the processes, prac-

^{1.} This section is adapted from Certo, S. T., Moss, T. W., & Short, J. C. 2009. Entrepreneurial orientation: An applied perspective. Business Horizons, 52, 319–324

^{2.} Entrepreneurial orientation (EO): The processes, practices, and decision-making styles of organizations that act entrepreneurially.

Understanding Entrepreneurial Orientation A famous Nike slogan encourages people to "just do it!" For people and organizations that have developed an entrepreneurial orientation, "just do it!" is a way of life. While often associated with starting new ventures, ar entrepreneurial orientation can be very valuable to established organizations too. Below we describe each of the five characteristics associated with an entrepreneurial orientation: autonomy, competitive aggressiveness, innovativeness, proactiveness, and risk-taking. Autonomy – The Microsoft's values statement notes, "We take on big tendency to bring challenges, and pride ourselves on seeing them forth ideas and see through." For example, Microsoft embraced a huge them through to challenge when developing and launching its Xbox completion. gaming system to compete with market leaders Nintendo and Sony. Competitive One of Nike's past mission statements—"To Aggressiveness experience the emotion of competition, winning, The tendency to and crushing competitors"—highlights its intensely and directly aggressiveness. challenge rivals rather than trying to avoid competition. Innovativeness -3M has built its business around its mission The tendency to statement: to solve unsolved problems innovatively. pursue novel ideas, 3M employs over 7,000 researchers and it was creative processes, awarded nearly 600 patents in 2010. 3M's and experimentation. innovativeness has led it to develop thousands of products (such as Post-it notes and Scotch tape) that are sold in almost 200 countries. Proactiveness - The Proactive Communications Inc. lives up to its name tendency to anticipate by focusing on emerging and unusual opportunities. and act on future The firm embraces contracts in war zones and natural opportunities rather disaster areas that are often avoided by other than rely solely on telecommunications firms. existing products and services Risk Taking - The Richard Branson's launching of Virgin Galactic—a tendency to take bold company that plans to offer suborbital spaceflights actions rather than to commercial passengers—reflects his love of being cautious. high-risk, high-reward ventures.

Figure 2.9 Understanding Entrepreneurial Orientation

tices, and decision-making styles of organizations that act entrepreneurially. Any organization's level of EO can be understood by examining how it stacks up relative to five dimensions:

- (1) autonomy,
- (2) competitive aggressiveness,
- (3) innovativeness,
- (4) proactiveness, and
- (5) risk taking.

These dimensions are also relevant to individuals.



Figure 2.10: As a college student, Michael Dell demonstrated an entrepreneurial orientation by starting a computer-upgrading business in his dorm room. He later founded Dell Inc.

Autonomy

Autonomy³ refers to whether an individual or team of individuals within an organization has the freedom to develop an entrepreneurial idea and then see it through to completion. In an organization that offers high autonomy, people are offered the independence required to bring a new idea to fruition, unfettered by the shackles of corporate bureaucracy. When individuals and teams are unhindered by organizational traditions and norms, they are able to more effectively investigate and champion new ideas.

Some large organizations promote autonomy by empowering a division to make its own decisions, set its own objectives, and manage its own budgets, One example is the \$110 million Canadarm development program, largely carried out by Canadian industry under the direction of the National Research Council of Canada. The industrial team, led by Spar Aerospace Ltd., included CAE Electronics Ltd. and DSMA Atcon Ltd. The Canadarm was signed over to NASA in February 1981, at Spar's Toronto plant. (Canadian Encyclopedia) Another, Skunk Works, is an official alias for Lockheed Martin's Advanced Development Programs (ADP), formerly called Lockheed Advanced Development Projects. Skunk Works is responsible for a number of famous aircraft designs, including the U-2, the SR-71 Blackbird, the F-117 Nighthawk, and the F-22 Raptor (Wikipedia, 2014).

3. **Autonomy:** Whether an individual or team of individuals within an organization has the freedom to develop an entrepreneurial idea and then see it through to completion.

Competitive Aggressiveness

Competitive aggressiveness is the tendency to intensely and directly challenge competitors rather than trying to avoid them. Aggressive moves can include price-cutting and increasing spending on marketing, quality, and production capacity. An example of competitive aggressiveness can be found in any number of "attack ads" in the political arena. When Justin Trudeau became the leader of the Liberal Party in Canada, he was subject to ads targeting his judgment and, specifically, recent comments on the economy, terrorism, and the legalization of marijuana (Maloney, 2014).

Sometimes aggressive moves can backfire. During the 1993 Canadian federal election, the Progressive Conservative Party produced a televised attack ad against Jean Chrétien, the Liberal leader. The ad (sometimes referred to as the "face ad") was perceived by many as a focus on Chrétien's facial deformity, caused by Bell's palsy. The resulting outcry is considered to be an example of voter backlash from negative campaigning (Wikipedia, 2014).

Too much aggressiveness can undermine an organization's success. A small firm that attacks larger rivals, for example, may find itself on the losing end of a price war. Establishing a reputation for competitive aggressiveness can damage a firm's chances of being invited to join collaborative efforts such as joint ventures and alliances. In some industries, such as the biotech industry, collaboration is vital because no single firm has the knowledge and resources needed to develop and deliver new products. Executives thus must be wary of taking competitive actions that destroy opportunities for future collaborating.

Innovativeness

Innovativeness⁴ is the tendency to pursue creativity and experimentation. Some innovations build on existing skills to create incremental improvements, while more radical innovations require brand-new skills and may make existing skills obsolete. Either way, innovativeness is aimed at developing new products, services, and processes. Those organizations that are successful in their innovation efforts tend to enjoy stronger performance than those that do not.

Known for efficient service, FedEx has introduced its Smart Package, which allows both shippers and recipients to monitor package location, temperature, and humidity. This type of innovation is a welcome addition to FedEx's lineup for those in the business of shipping delicate goods, such as human organs. How do firms generate these types of new ideas that meet customers' complex needs? Perennial innovators 3M and Google have found a few possible answers. 3M sends 9,000 of its technical personnel in thirty-four countries into customers' workplaces to experience firsthand the kinds of problems customers encounter each day. Google's two most popular features of its Gmail, thread sorting and unlimited email archiving, were first suggested by an engineer who was fed up with his own email woes. Both firms allow employees to use a portion of their work time on projects of their own choosing with the goal of creating new innovations for the company. This latter example illustrates how multiple EO dimensions—in this case, autonomy and innovativeness—can reinforce one another.

Proactiveness

Proactiveness⁵ is the tendency to anticipate and act on future needs rather than reacting to events after they unfold. A proactive organization is one that adopts an opportunity-seeking perspective. Such organizations act in advance of shifting market demand and are often either the first to enter new markets or "fast followers" that improve on the initial efforts of first movers.

- 4. **Innovativeness:** The tendency to pursue creativity and experimentation.
- 5. **Proactiveness:** The tendency to anticipate and act on future needs.



Figure 2.11: Ben & Jerry's displays innovativeness by developing a series of offbeat and creative flavors over time.

Consider Proactive Communications, an aptly named small firm in Killeen, Texas. From its beginnings in 2001, this firm has provided communications in hostile environments, such as Iraq and areas impacted by Hurricane Katrina. Being proactive in this case means being willing to don a military helmet or sleep outdoors—activities often avoided by other telecommunications firms. By embracing opportunities that others fear, Proactive's executives have carved out a lucrative niche in a world that is technologically, environmentally, and politically turbulent.

Risk Taking

Risk taking⁶ refers to the tendency to engage in bold rather than cautious actions. Starbucks, for example, made a risky move in 2009 when it introduced a new instant coffee called VIA Ready Brew. Instant coffee has long been viewed by many coffee drinkers as a bland drink, but Starbucks decided that the opportunity to distribute its product in different "make-at-home" format was worth the risk of associating its brand name with instant coffee.

Although a common belief about entrepreneurs is that they are chronic risk takers, research suggests that entrepreneurs do not perceive their actions as risky, and most take action only after using planning and forecasting to reduce uncertainty. But uncertainty seldom can be fully eliminated. A few years ago, Jeroen van der Veer, CEO of Royal Dutch Shell PLC, entered a risky energy deal in Russia's far east. At the time, van der Veer conceded that it was too early to

6. Risk taking: The tendency to engage in bold rather than cautious actions.

know whether the move would be successful. Just six months later, however, customers in Japan, Korea, and the United States had purchased all the natural gas expected to be produced there for the next twenty years. If political instabilities in Russia and challenges in pipeline construction do not dampen returns, Shell stands to post a hefty profit from its 27.5 percent stake in the venture.

Building an Entrepreneurial Orientation

Steps can be taken by executives to develop a stronger entrepreneurial orientation throughout an organization and by individuals to become more entrepreneurial themselves. For executives, it is important to design organizational systems and policies to reflect the five dimensions of EO. As an example, how an organization's compensation systems encourage or discourage these dimensions should be considered. Is taking sensible risks rewarded through raises and bonuses, regardless of whether the risks pay off, for example, or does the compensation system penalize risk taking? Other organizational characteristics such as corporate debt level may influence EO. Do corporate debt levels help or impede innovativeness? Is debt structured in such a way as to encourage risk taking? These are key questions for executives to consider.

Examination of some performance measures can assist executives in assessing EO within their organizations. To understand how the organization develops and reinforces autonomy, for example, top executives can administer employee satisfaction surveys and monitor employee turnover rates. Organizations that effectively develop autonomy should foster a work environment with high levels of employee satisfaction and low levels of turnover. Innovativeness can be gauged by considering how many new products or services the organization has developed in the last year and how many patents the firm has obtained.

Similarly, individuals should consider whether their attitudes and behaviors are consistent with the five dimensions of EO. Is an employee making decisions that focus on competitors? Does the employee provide executives with new ideas for products or processes that might create value for the organization?

Is the employee making proactive as opposed to reactive decisions? Each of these questions will aid employees in understanding how they can help to support EO within their organizations.

Key Takeaway

• Building an entrepreneurial orientation can be valuable to organizations and individuals alike in identifying and seizing new opportunities. Entrepreneurial orientation consists of five dimensions: (1) autonomy, (2) competitive aggressiveness, (3) innovativeness, (4) proactiveness, and (5) risk taking.

Exercises

- 1. Can you name three firms that have suffered because of lack of an entrepreneurial orientation?
- 2. Identify examples of each dimension of entrepreneurial orientation other than the examples offered in this section.
- 3. How does developing an entrepreneurial orientation have implications for your future career choices?
- 4. How could you apply the dimensions of entrepreneurial orientation to a job search?

References

Certo, S. T., Connelly, B., & Tihanyi, L. (2008). Managers and their not-so-rational decisions. *Business Horizons*, 51(2), 113–119.

Certo, S. T., Moss, T. W., & Short, J. C. 2009. Entrepreneurial orientation: An applied perspective. *Business Horizons*, 52, 319–324.

Doetsch, K. and Lindberg, G. (2013, June 16). *Canadarm*. Retrieved from Historica Canada website http://www.thecanadianencyclopedia.ca/en/article/canadarm/

Lumpkin, G. T., & Dess, G. (1996). Clarifying the entrepreneurial orientation construct and linking it to performance. *Academy of Management Review*, *21*, 135–172.

Maloney, R. (2014 March 14). *The Trudeau Attack Ads Tories Don't Want You To See...* Retrieved from The Huffington Post http://www.huffingtonpost.ca/2014/03/14/trudeau-attack-ads-2014-online_n_4965474.html

Simon, M., Houghton, S. M., & Aquino, K. 2000. Cognitive biases, risk perception, and venture formation: How individuals decide to start companies. *Journal of Business Venturing*, *14*, 113–134.

Wikipedia Org. (2014, May 20). 1993 Chrétien attack ad. Retrieved from http://en.wikipedia.org/wiki/1993_Chrétien_attack_ad

Wikipedia Org. (2014, May 26). Skunk Works. Retrieved from http://en.wikipedia.org/wiki/Skunk_Works

Conclusion

This chapter explains several challenges that executives face in attempting to lead their organizations strategically. Executives must ensure that their organizations have visions, missions, and goals in place that help move these organizations forward. Measures and referents for assessing performance must be thoughtfully chosen. Some executives become celebrities, thereby creating certain advantages and disadvantages for themselves and for their firms. Finally, executives must monitor the degree of entrepreneurial orientation present within their organizations and make adjustments when necessary. When executives succeed at leading strategically, an organization has an excellent chance of success.

Exercises

- 1. Divide your class into four or eight groups, depending on the size of the class. Assign each group to develop arguments that one of the key issues discussed in this chapter (vision, mission, goals; assessing organizational performance; CEO celebrity; entrepreneurial orientation) is the most important within organizations. Have each group present their case, and then have the class vote individually for the winner. Which issue won and why?
- 2. This chapter discussed Howard Schultz and Starbucks on several occasions. Based on your reading of the chapter, how well has Schultz done in dealing with setting a vision, mission, and goals, assessing organizational performance, CEO celebrity, and entrepreneurial orientation?
- 3. Write a vision and mission for an organization or firm that you are currently associated with. How could you use the balanced scorecard to assess how well that organization is fulfilling the mission you wrote?

Attributions

Figure 2.1:

Starbucks Seoul by Fusebok (http://commons.wikimedia.org/wiki/File:Starbucks-seoul.JPG) is in the Public Domain **Figure 2.2:**

Alcoa by Nick Foust (https://www.flickr.com/photos/nickfoust/3763914026/sizes/l) used under CC-BY license (https://creativecommons.org/licenses/by/2.0/) (first); Reading by Petras Gagilas (https://www.flickr.com/photos/gagilas/8232806409/) used under CC-BY-SA license (https://creativecommons.org/licenses/by-sa/2.0/) (second); Canadian Chevron by David Herrera (http://www.flickr.com/photos/dph1110/2672793430/) used under CC-BY license (https://creativecommons.org/licenses/by/2.0/) (third); Google China Office by bfishadow (http://www.flickr.com/photos/bfishadow/3458254707/) used under CC-BY license (https://creativecommons.org/licenses/by/2.0/) (fourth); Kraft Macaroni & Cheese Dinner Deluxe Sharp Cheddar & Jalapeno by theimpulsivebuy (https://www.flickr.com/photos/theimpulsivebuy/13463355894/sizes/o/) used under CC-BY-SA license (https://creativecommons.org/licenses/license

es/by-sa/2.0/) (fifth); Crest Toothpaste by Scott Ehardt (http://en.wikipedia.org/wiki/File:Crest_toothpaste.jpg) is in the Public Domain (sixth)

Figure 2.3:

Evb-my hog by Evb-wiki (http://en.wikipedia.org/wiki/File:Evb-my_hog.jpg) is in the Public Domain (first); Westjet Boeing 737 C-GWCM by abdallahh (https://www.flickr.com/photos/husseinabdallah/4193394093/) used under CC-BY license (https://creativecommons.org/licenses/by/2.0/) (second); Starbucks in Shanghai by Jeff Wilcox (http://www.flickr.com/photos/jeffwilcox/1882938710/) used under CC-BY license (https://creativecommons.org/licenses/by/2.0/) (third); MECVan by Mike (http://commons.wikimedia.org/wiki/File:MECVan.jpg) used under CC-BY license (https://creativecommons.org/licenses/by/2.0/) (fourth); 1966 Fender Telecaster (tonemapped) by ArtBrom (https://www.flickr.com/photos/art-sarah/3881769793/sizes/l) used under CC-BY-SA license (https://creativecommons.org/licenses/by-sa/2.0/) (fifth)

Figure 2.4:

Darrboard by Ananta Bhadra Lamichhane (https://www.flickr.com/photos/anantablamichhane/1502289625/sizes/l) used under CC-BY license (https://creativecommons.org/licenses/by/2.0/) (first); 3D Scales of Justice by StockMonkeys.com (https://www.flickr.com/photos/86530412@N02/7953227784/sizes/l) used under (https://creativecommons.org/licenses/by/2.0/) (second); WestJet-Boeing-737-YVR by Makaristos (http://commons.wikimedia.org/wiki/File:WestJet-Boeing-737-YVR.jpg) is in the Public Domain (third); They all a bunch of dumbells! by Joe Robb (https://www.flickr.com/photos/joerobb/9265042712/sizes/o/) used under CC-BY license (https://creativecommons.org/licenses/by/2.0/) (fourth); Stopwatch by Wouterhagens (http://commons.wikimedia.org/wiki/File:Stopwatch_A.jpg) under CC-BY-SA license used (https://creativecommons.org/licenses/by-sa/2.0/) (fifth)

Figure 2.6:

Blind Monks Examining an Elephant by Hanabusa Itcho (http://en.wikipedia.org/wiki/File:Blind_monks_examining_an_elephant.jpg) is in the Public Domain

Figure 2.7:

Airbus A380 cockpit by Naddsy (http://commons.wikimedia.org/wiki/File:Airbus_A380_cockpit.jpg) used under CC-BY license (http://creativecommons.org/licenses/by/2.0/deed.en) (first); Pile of Cash by 401(K) (https://www.flickr.com/photos/68751915@N05/6757860435/) used under CC-BY-SA license (https://creativecommons.org/licenses/by-sa/2.0/) (second); Customer service by Alan Cleaver (https://www.flickr.com/photos/alancleaver/4297836062/) used under CC-BY license (http://creativecommons.org/ licenses/by/2.0/) (third); tissot swiss watches 2012 by foeoc kannilc (https://www.flickr.com/photos/foeock/ 7892676006/) used under CC-BY license (http://creativecommons.org/licenses/by/2.0/) (fourth); Megan's Graduation 3 by Will Folsom (https://www.flickr.com/photos/willfolsom/5667593412/) used under CC-BY license (http://creativecommons.org/licenses/by/2.0/) (fifth)

Figure 2.8:

Bill Gates in WEF 2007 by World Economic Forum (http://en.wikipedia.org/wiki/File:Bill_Gates_in_WEF_,2007.jpg) used under CC-BY-SA license (http://creativecommons.org/licenses/by-sa/2.0/deed.en)

Figure 2.9:

Xbox Console by Evan-Amos (http://en.wikipedia.org/wiki/File:Xbox_console.png) is in the Public Domain (first); BXP135604 by tableatny (https://www.flickr.com/photos/53370644@N06/4975889269/) used under CC-BY license (https://creativecommons.org/licenses/by/2.0/) (second); Sticky Notes by Ramesh NG (https://www.flickr.com/photos/rameshng/5723481678/) used under CC-BY-SA license (https://creativecommons.org/licenses/by-sa/2.0/) (third); A Norwegian soldier relays information over the radio during a military adviser team (MAT) and police adviser team (PAT) training exercise at the Hohenfels Training Area a part of the Joint Multinational by SPC Tyler Kingsbury (http://commons.wikimedia.org/wiki/

File:A_Norwegian_soldier_relays_information_over_the_radio_during_a_military_adviser_team_(MAT)_and_police_adviser_team_(PAT)_

Figure 2.10:

Michael Dell at Oracle OpenWorld by Ilan Costica (http://en.wikipedia.org/wiki/File:Michael_Dell_at_Oracle_OpenWorld.JPG) used under CC-BY-SA license (http://creativecommons.org/licenses/by-sa/3.0/deed.en)

Figure 2.11:

Ben & Jerry's Red Velvet Cake by theimpulsivebuy (http://www.flickr.com/photos/theimpulsivebuy/5613901887/sizes/m/in/photostream) used under CC-BY-SA license (https://creativecommons.org/licenses/by-sa/2.0/)

Chapter 3

Evaluating the External Environment

Learning Objectives

After reading this chapter, you should be able to understand and answer the following questions:

- 1. What is the general environment and why is it important to organizations?
- 2. What are the features of Porter's five forces industry analysis?
- 3. What are strategic groups and how are they useful to evaluating the environment?

Subway Is on a Roll



Figure 3.1: As shown in the highlighted countries, Subway is well on its way to building a worldwide sandwich empire.

Many observers were stunned in March 2011 when news broke that Subway had surpassed McDonald's as the biggest restaurant chain in the world. At the time of the announcement, Subway had 33,749 units under its banner while McDonald's had 32,737 (Kingsley, 2011). Despite its meteoric growth, many opportunities remained. In China, for example, Subway had fewer than 200 stores. In contrast, China hosts more than 3,200 Kentucky Fried Chicken stores. Overall, Subway was on a roll, and this success seemed likely to continue.

How had Subway surpassed a global icon like McDonald's? One key factor was Subway's efforts to provide and promote healthy eating options. This emphasis took hold in the late 1990s when the American public became captivated by college student Jared Fogle. As a freshman at Indiana University in 1998, the 425-pound Fogle decided to try to lose weight by walking regularly and eating a diet consisting of Subway subs. Amazingly, Fogle dropped 245 pounds by February of 1999.

Subway executives knew that a great story had fallen into their laps. They decided to feature Fogle in Subway's advertising and soon he was a well-known celebrity. In 2007, Fogle met with President Bush about nutrition and testified before the U.S. Congress about the need for healthier snack options in schools. Today, Fogle is the face of Subway and one of the few celebrities who are instantly recognizable based on his first name alone. Much like Beyoncé and Oprah,

you can mention "Jared" to almost anyone in America and that person will know exactly of whom you are speaking. Subway's line of Fresh Fit sandwiches is targeted at prospective Jareds who want to improve their diets.

Because American diets contain too much salt, which can cause high blood pressure, salt levels in restaurant food are attracting increased scrutiny. Subway responded to this issue in April 2011 when its outlets in the United States reduced the amount of salt in all its sandwiches by at least 15 percent without any alteration in taste (Riley, 2011). The Fresh Fit line of sandwiches received a more dramatic 28 percent reduction in salt. These changes were enacted after customers of Subway's outlets in New Zealand and Australia embraced similar adjustments. Although the new sandwich recipes cost slightly more than the old ones, Subway plans to absorb these costs rather than raising their prices. This may be a wise strategy for retaining customers, who have become very price sensitive because of the ongoing uncertainty surrounding the American economy and the high unemployment.

References

Kingsley, P. (2011, March 9). How a sandwich franchise ousted McDonald's. *The Guardian*. Retrieved from http://www.guardian.co.uk/lifeandstyle/2011/mar/09/subway-biggest-fast-food-chain

Riley, C. (2011, April). Subway lowers salt in its sandwiches. *CNNMoney*. Retrieved from http://money.cnn.com/2011/04/18/news/companies/subway_salt/index.htm

The Relationship between an Organization and Its Environment

Learning Objectives

- 1. Define the environment in the context of business.
- 2. Understand how an organization and its environment affect each other.
- 3. Learn the difference between the general environment and the industry.

What Is the Environment?

For any organization, the **environment**¹ consists of the set of external conditions and forces that have the potential to influence the organization. In the case of Subway, for example, the environment contains its customers, its rivals such as McDonald's and Kentucky Fried Chicken, social trends such as the shift in society toward healthier eating, political entities such as the U.S. Congress, and many additional conditions and forces.

It is useful to break the concept of the environment down into two components. The **general environment** (or **macroenvironment**)² includes overall trends and events in society such as social trends, technological trends, demographics, and economic conditions. The **industry** (or **competitive environment**)³ consists of multiple organizations that collectively compete with one another by providing similar goods, services, or both.

Every action that an organization takes, such as raising its prices or launching an advertising campaign, creates some degree of changes in the world around it. Most organizations are limited to influencing their industry. Subway's move to cut salt in its sandwiches, for example, may lead other fast-food firms to revisit the amount of salt contained in their products. A few organizations wield such power and influence that they can shape some elements of the general environment. While most organizations simply react to major technological trends, for example, the actions of firms such as Intel, Microsoft, and Apple help create these trends. Some aspects of the general environment, such as demographics, simply must be taken as a given by all organizations. Overall, the environment has a far greater influence on most organizations than most organizations have on the environment.

Why Does the Environment Matter?

Understanding the environment that surrounds an organization is important to the executives in charge of the organizations. There are several reasons for this. First, the environment provides resources that an organization needs in order to create goods and services. In the 17th century, British poet John Donne famously noted that "no man is an island." Similarly, it is accurate to say that no organization is self-sufficient. As the human body must consume oxygen, food, and water, an organization needs to take in resources such as labor, money, and raw materials from outside its boundaries.

- 1. **Environment:** The set of external conditions and forces that have the potential to influence the organization.
- 2. General environment (macroenvironment): Overall trends and events in society such as social trends, technological trends, demographics, and economic conditions.
- 3. Industry (competitive environment): Multiple organizations that collectively compete with one another by providing similar goods, services, or both.

Subway, for example, simply would cease to exist without the contributions of the franchisees that operate its stores, the suppliers that provide food and other necessary inputs, and the customers who provide Subway with money through purchasing its products. An organization cannot survive without the support of its environment.

Second, the environment is a source of opportunities and threats for an organization. **Opportunities**⁴ are events and trends that create chances to improve an organization's performance level. In the late 1990s, for example, Jared Fogle's growing fame created an opportunity for Subway to position itself as a healthy alternative to traditional fast-food restaurants. **Threats**⁵ are events and trends that may undermine an organization's performance. Subway faces a threat from some upstart restaurant chains. Saladworks, for example, offers a variety of salads that contain fewer than 500 calories. Noodles and Company offers a variety of sandwiches, pasta dishes, and salads that contain fewer than 400 calories. These two firms are much smaller than Subway, but they could grow to become substantial threats to Subway's positioning as a healthy eatery.

Executives must also realize that virtually any environmental trend or event is likely to create opportunities for some organizations and threats for others. This is true even in extreme cases. In addition to horrible human death and suffering, the March 2011 earthquake and tsunami in Japan devastated many organizations, ranging from small businesses that were simply wiped out to corporate giants such as Toyota whose manufacturing capabilities were undermined. As odd as it may seem, however, these tragic events also opened up significant opportunities for other organizations. The rebuilding of infrastructure and dwellings requires concrete, steel, and other materials. Japanese concrete manufacturers, steelmakers, and construction companies are likely to be very busy in the years ahead.



Figure 3.2 Natural disasters devastate many organizations.

Third, the environment shapes the various strategic decisions that executives make as they attempt to lead their organizations to success. The environment often places important constraints on an organization's goals, for example. A firm that sets a goal of increasing annual sales by 50 percent might struggle to achieve this goal during an economic recession or if several new competitors enter its business. Environmental conditions also need to be taken into account when examining whether to start doing business in a new country, whether to acquire another company, and whether to launch an innovative product, to name just a few.

- 4. Opportunities: Events and trends that create chances to improve an organization's performance level.
- 5. **Threats:** Events and trends that may undermine an organization's performance.

Key Takeaway

• An organization's environment is a major consideration. The environment is the source of resources that the organizations needs. It provides opportunities and threats, and it influences the various strategic decisions that executives must make.

Exercises

- 1. What are the three reasons that the environment matters?
- 2. Which of these three reasons is most important? Why?
- 3. Can you identify an environmental trend that no organizations can influence?

Evaluating the General Environment

Learning Objectives

- 1. Explain how PESTEL analysis is useful to organizations.
- 2. Be able to offer an example of each of the elements of the general environment.

The Elements of the General Environment: PESTEL Analysis

An organization's environment includes factors that it can readily affect as well as factors that largely lay beyond its influence. The latter set of factors are said to exist within the general environment. Because the general environment often has a substantial influence on an organization's level of success, executives must track trends and events as they evolve and try to anticipate the implications of these trends and events.

PESTEL analysis¹ is one important tool that executives can rely on to organize factors within the general environment and to identify how these factors influence industries and the firms within them. PESTEL is an anagram, meaning it is a word that created by using parts of other words. In particular, PESTEL reflects the names of the six segments of the general environment: (1) political, (2) economic, (3) social, (4) technological, (5) environmental, and (6) legal. Wise executives carefully examine each of these six segments to identify major opportunities and threats and then adjust their firms' strategies accordingly (Figure 3.3 "PESTEL").

P Is for "Political"

The **political segment**² centers on the role of governments in shaping business. This segment includes elements such as tax policies, changes in trade restrictions and tariffs, and the stability of governments (Figure 3.4 "Political Factors"). Immigration policy is an aspect of the political segment of the general environment that offers important implications for many different organizations. What approach to take to illegal immigration into the United States from Mexico has been a hotly debated dilemma. Some hospital executives have noted that illegal immigrants put a strain on the health care system because immigrants seldom can pay for medical services and hospitals cannot by law turn them away from emergency rooms.

Proposals to provide support to businesses are often featured within political campaigns.

- 1. **PESTEL analysis:** The examination of political, economic, social, technological, environmental, and legal factors and their implications for an organization.
 - 2. Political segment: The portion of the general environment that involves governments.

Examining the general environment involves gaining an understanding of key factors and trends in broader society. PESTEL analysis is a popular framework for organizing these factors and trends and isolating how they influence industries and the firms within them. Below we describe each of the six dimensions associated with PESTEL analysis: political, economic, social, technological, environmental, and legal.




Figure 3.3: PESTEL

Meanwhile, farmers argue that a tightening of immigration policy would be harmful because farmers rely heavily on cheap labor provided by illegal immigrants. In particular, if farmers were forced to employ only legal workers, this would substantially increase the cost of vegetables. Restaurant chains such as Subway would then pay higher prices for lettuce, tomatoes, and other perishables. Subway would then have to decide whether to absorb these costs or pass them along to customers by charging more for subs. Overall, any changes in immigration policy will have implications for hospitals, farmers, restaurants, and many other organizations.




Figure 3.4 Political Factors

E Is for "Economic"

The **economic segment**³ centers on the economic conditions within which organizations operate. It includes elements such as interest rates, inflation rates, gross domestic product, unemployment rates, levels of disposable income, and the general growth or decline of the economy (Figure 3.5 "Economic Factors"). The economic crisis of the late 2000s has had a tremendous negative effect on a vast array of organizations. Rising unemployment discouraged consumers from purchasing expensive, nonessential goods such as automobiles and television sets. Bank failures during the economic crisis led to a dramatic tightening of credit markets. This dealt a huge blow to home builders, for example, who saw demand for new houses plummet because mortgages were extremely difficult to obtain.

Some businesses, however, actually prospered during the crisis. Retailers that offer deep discounts, such as Dollarama and Walmart, enjoyed an increase in their customer base as consumers sought to find ways to economize. Similarly, restaurants such as Subway that charge relatively low prices gained customers, while high-end restaurants such as The Keg worked hard to retain their clientele.

^{3.} **Economic segment:** The portion of the general environment that involves economic and financial conditions.



Figure 3.5 Economic Factors

S Is for "Social"

A generation ago, ketchup was an essential element of every American pantry and salsa was a relatively unknown product. Today, however, food manufacturers sell more salsa than ketchup in the United States. This change reflects the **social segment**⁴ of the general environment. Social factors include trends in demographics such as population size, age, and ethnic mix, as well as cultural trends such as attitudes toward obesity and consumer activism (Figure 3.6 "Social Factors"). The exploding popularity of salsa reflects the increasing number of Latinos in the United States over time, as well as the growing acceptance of Latino food by other ethnic groups.

Sometimes changes in the social segment arise from unexpected sources. Before World War II, the American work-force was overwhelmingly male. When millions of men were sent to Europe and Asia to fight in the war, however, organizations had no choice but to rely heavily on female employees. At the time, the attitudes of many executives toward women were appalling. Consider, for example, some of the advice provided to male supervisors of female workers in the July 1943 issue of *Transportation Magazine*:

^{4.} **Social segment:** The portion of the general environment that involves demographics and cultural trends.



Figure 3.6 Social Factors

- Older women who have never contacted the public have a hard time adapting themselves and are inclined to
 be cantankerous and fussy. It's always well to impress upon older women the importance of friendliness and
 courtesy.
- General experience indicates that "husky" girls—those who are just a little on the heavy side—are more even tempered and efficient than their underweight sisters.
- Give every girl an adequate number of rest periods during the day. You have to make some allowances for
 feminine psychology. A girl has more confidence and is more efficient if she can keep her hair tidied, apply
 fresh lipstick, and wash her hands several times a day.

The tremendous contributions of female workers during the war contradicted these awful stereotypes. The main role of women who assembled airplanes, ships, and other war materials was to support the military, of course, but their efforts also changed a lot of male executives' minds about what females could accomplish within organizations if provided with opportunities. Inequities in the workplace still exist today, but modern attitudes among men toward women in the workplace are much more enlightened than they were in 1943.



Figure 3.7 Women's immense contributions to the war effort during World War II helped create positive social changes in the ensuing decades.

Beyond being a positive social change, the widespread acceptance of women into the workforce has created important opportunities for certain organizations. Retailers such as Talbot's and Dillard's sell business attire to women. Subway and other restaurants benefit when the scarceness of time lead dual-income families to purchase take-out meals rather than cook at home.

T Is for "Technological"

The **technological segment**⁵ centers on improvements in products and services that are provided by science. Relevant factors include, for example, changes in the rate of new product development, increases in automation, and advancements in service industry delivery (Figure 3.8 "Technological Factors"). One key feature of the modern era is the ever-

 $5. \textbf{ Technological segment:} \ The \ portion \ of \ the \ general \ environment \ that \ involves \ scientific \ advances.$

increasing pace of technological innovation. In 1965, Intel cofounder Gordon E. Moore offered an idea that has come to be known as Moore's law. Moore's law suggests that the performance of microcircuit technology roughly doubles every two years. This law has been very accurate in the decades since it was offered.



Figure 3.8: Technological Factors

One implication of Moore's law is that over time electronic devices can become smaller but also more powerful. This creates important opportunities and threats in a variety of settings. Consider, for example, photography. Just a decade ago, digital cameras were relatively large and they produced mediocre images. With each passing year, however, digital cameras have become smaller, lighter, and better. Today, digital cameras are, in essence, minicomputers, and electronics firms such as Panasonic have been able to establish strong positions in the market. Meanwhile, film photography icon Kodak has been forced to abandon products that had been successful for decades. In 2005, the firm announced that it would stop producing black-and-white photographic paper. Four years later, Kodachrome color film was phased out.

Successful technologies are also being embraced at a much faster rate than in earlier generations. The Internet reached fifty million users in only four years. In contrast, television reached the same number of users in thirteen years while it took radio thirty-eight years. This trend creates great opportunities for organizations that depend on emerging technologies. Writers of applications for Apple's iPad and other tablet devices, for example, are able to target a fast-growing population of users. At the same time, organizations that depend on technologies that are being displaced must be aware that consumers could abandon them at a very rapid pace. As more and more Internet users rely on Wi-Fi service, for example, demand for cable modems may plummet.



Figure 3.9: Moore's law explains how today's iPhone can be one hundred times faster, one hundred times lighter, and ten times less expensive than a "portable" computer built in the 1980s.

Although the influence of the technological segment on technology-based companies such as Panasonic and Apple is readily apparent, technological trends and events help to shape low-tech businesses too. In 2009, Subway started a service called Subway Now. This service allows customers to place their orders in advance using text messages and avoid standing in line at the store. By offering customers this service, Subway is also responding to a trend in the general environment's social segment: the need to save time in today's fast-paced society.

E Is for "Environmental"

The **environmental segment**⁶ involves the physical conditions within which organizations operate. It includes factors such as natural disasters, pollution levels, and weather patterns (Figure 3.10 "Environmental Factors"). The threat of pollution, for example, has forced municipalities to treat water supplies with chemicals. These chemicals increase the safety of the water but detract from its taste. This has created opportunities for businesses that provide better-tasting water. Rather than consume cheap but bad-tasting tap water, many consumers purchase bottled water. Indeed, according to the Agriculture and Agri-Foods Canada, bottled water amounts to 10.9 percent of the market share of Canadian non-alcoholic beverage market.

As is the case for many companies, bottled water producers not only have benefited from the general environment but also have been threatened by it. Some estimates are that 80 percent of plastic bottles end up in landfills. This has led some socially conscious consumers to become hostile to bottled water. Meanwhile, water filtration systems offered by Brita and other companies are a cheaper way to obtain clean and tasty water. Such systems also hold considerable appeal for individuals who feel the need to cut personal expenses due to economic conditions. In sum, bottled water producers have been provided opportunities by the environmental segment of the general environment (specifically, the spread of poor-tasting water to combat pollution) but are faced with threats from the social segment (the social conscience of some consumers) and the economic segment (the financial concerns of other consumers).

 $6. \textbf{ Environmental segment:} \ The \ portion \ of \ the \ general \ environment \ that \ involves \ the \ natural \ environment.$



Figure 3.10 Environmental Factors

L Is for "Legal"

The **legal segment** centers on how the courts influence business activity. Examples of important legal factors include employment laws, health and safety regulations, discrimination laws, and antitrust laws (Figure 3.11 "Legal Factors").

Intellectual property rights are a particularly daunting aspect of the legal segment for many organizations. When a studio such as Pixar produces a movie, a software firm such as Adobe revises a program, or a video game company such as Activision devises a new game, these firms are creating intellectual property. Such firms attempt to make profits by selling copies of their movies, programs, and games to individuals. Piracy of intellectual property—a process wherein illegal copies are made and sold by others—poses a serious threat to such profits. Law enforcement agencies and courts in many countries, including the United States, provide organizations with the necessary legal mechanisms to protect their intellectual property from piracy.

In other countries, such as China, piracy of intellectual property is quite common. Three other general environment segments play a role in making piracy a major concern. First, in terms of the social segment, China is the most populous country in the world. Second, in terms of the economic segment, China's affluence is growing rapidly. Third, in terms of the technological segment, rapid advances in computers and communication have made piracy easier over time. Taken

- 7. Legal segment: The portion of the general environment that involves the law and courts.
- 8. Intellectual property rights: The ability of an organization to protect intangible goods such as movies, software, and video games from piracy.




Figure 3.11 Legal Factors

together, these various general environment trends lead piracy to be a major source of angst for firms that rely on intellectual property to deliver profits.

Key Takeaway

• To transform an avocado into guacamole, a chef may choose to use a mortar and pestle. A mortar is a mashing device that is shaped liked a baseball bat, while a pestle is a sturdy bowl within which the mashing takes place. Similarly, PESTEL reflects the general environment factors—political, economic, social, technological, environmental, and legal—that can crush an organization. In many cases, executives can prevent such outcomes by performing a PESTEL analysis to diagnose where in the general environment important opportunities and threats arise.



Figure 3.12: Just as a mortar and pestle are used to crush food, PESTEL can crush an organization.

Exercises

- 1. What does each letter of PESTEL mean?
- 2. Using a recent news article, identify a trend that has a positive and negative implication for a particular industry.
- 3. Can you identify a general environment trend that has positive implications for nursing homes but negative implications for diaper makers?
- 4. Are all six elements of PESTEL important to every organization? Why or why not?
- 5. What is a key trend for each letter of PESTEL and one industry or firm that would be affected by that trend?

References

1943 Guide To Hiring Women. (2007, September–October). Savvy & Sage, p. 16.

Agriculture and Agri-Food Canada. (2012). *The Canadian Bottled Water Industry, Appendix B*. Retrieved from http://www.agr.gc.ca/eng/industry-markets-and-trade/statistics-and-market-information/by-product-sector/processed-food-and-beverages/the-canadian-bottled-water-industry/?id=1171644581795

Evaluating the Industry

Learning Objectives

- 1. Explain how five forces analysis is useful to organizations.
- 2. Be able to offer an example of each of the five forces.



Figure 3.13: Industry Analysis

The Purpose of Five Forces Analysis

Visit the executive suite of any company and the chances are very high that the chief executive officer and the vice presidents are relying on **five forces analysis**¹ to understand their industry. Introduced more than thirty years ago by Professor Michael Porter of the Harvard Business School, five forces analysis has long been and remains perhaps the most popular analytical tool in the business world (Figure 3.13 "Industry Analysis").



Figure 3.14: Porter's Five Forces.

The purpose of five forces analysis is to identify how much profit potential exists in an industry. To do so, five forces analysis considers the interactions among the competitors in an industry, potential new entrants to the industry, substitutes for the industry's offerings, suppliers to the industry, and the industry's buyers (Porter, 1979). If none of these five forces works to undermine profits in the industry, then the profit potential is very strong. If all the forces work to undermine profits, then the profit potential is very weak. Most industries lie somewhere in between these extremes. This could involve, for example, all five forces providing firms with modest help or two forces encouraging profits while the other three undermine profits. Once executives determine how much profit potential exists in an industry, they can then decide what strategic moves to make to be successful. If the situation looks bleak, for example, one possible move is to exit the industry.

The Rivalry among Competitors in an Industry

The **competitors**² in an industry are firms that produce similar products or services. Competitors use a variety of moves such as advertising, new offerings, and price cuts to try to outmaneuver one another to retain existing buyers and to attract new ones. Because competitors seek to serve the same general set of buyers, rivalry can become intense (Figure 3.15 "Rivalry"). Subway faces fierce competition within the restaurant business, for example. This is illustrated by a quote from the man who built McDonald's into a worldwide icon. Former CEO Ray Kroc allegedly once claimed that "if any of my competitors were drowning, I'd stick a hose in their mouth." While this sentiment was (hopefully) just a figure of speech, the announcement in March 2011 that Subway had surpassed McDonald's in terms of numbers of stores might have increased McDonald's hostility toward its rival.

- 1. **Five forces analysis:** A technique for understanding an industry by examining the interactions among competitors, potential new entrants, substitutes for the industry's offerings, suppliers to the industry, and the industry's buyers.
 - 2. **Competitors:** The set of firms that produces goods or services within an industry.

High levels of rivalry tend to reduce the profit potential of an industry, A number of characteristics that affect the intensity of the rivalry among competitors are illustrated below. Rivalry among existing competitors tends to be high to the extent that... Competitors are numerous or are No one firm rules the industry, roughly equal in size and power. and cutthroat moves are likely as firms jockey for position. The growth rate of the industry is A shortage of new customers slow. leads firms to steal each other's customers. Competitors are not differentiated This forces firms to compete from each other. based on price rather than based on the uniqueness of their offerings. Fixed costs in the industry are These costs must be covered, high. even if it means slashing prices in order to do so. Exit barriers are high. Firms must stay and fight rather than leaving the industry gracefully. Excess capacity exists in the When too much of a product is industry. available, firms must work hard to earn sales. Capacity must be expanded in The high costs of adding these large increments to be efficient. increments needs to be covered. The product is perishable. Firms need to sell their wares before they spoil and become worthless.

Figure 3.15 Rivalry

Understanding the intensity of rivalry among an industry's competitors is important because the degree of intensity helps shape the industry's profit potential. Of particular concern is whether firms in an industry compete based on price. When competition is bitter and cutthroat, the prices competitors charge—and their profit margins—tend to go down. If, on the other hand, competitors avoid bitter rivalry, then price wars can be avoided and profit potential increases.

Every industry is unique to some degree, but there are some general characteristics that help to predict the likelihood that fierce rivalry will erupt. Rivalry tends to be fierce, for example, to the extent that the growth rate of demand for the industry's offerings is low (because a lack of new customers forces firms to compete more for existing customers), fixed costs in the industry are high (because firms will fight to have enough customers to cover these costs), competitors are not differentiated from one another (because this forces firms to compete based on price rather than based on the uniqueness of their offerings), and **exit barriers** in the industry are high (because firms do not have the option of leaving the industry gracefully). Exit barriers can include emotional barriers, such as the bad publicity associated with massive layoffs, or more objective reasons to stay in an industry, such as a desire to recoup considerable costs that might have been previously spent to enter and compete.

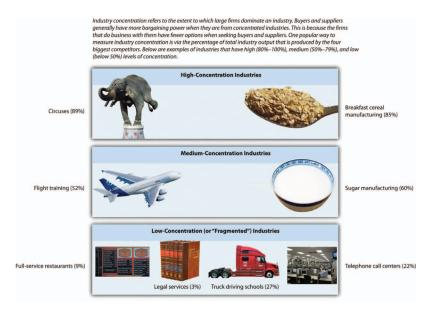


Figure 3.16: Industry Concentration

Industry concentration is an important aspect of competition in many industries. Industry concentration is the extent to which a small number of firms dominate an industry (Figure 3.16: "Industry Concentration"). Among circuses, for example, the four largest companies collectively own 89 percent of the market. Meanwhile, these companies tend to keep their competition rather polite. Their advertising does not lampoon one another, and they do not put on shows in the same city at the same time. This does not guarantee that the circus industry will be profitable; there are four other forces to consider as well as the quality of each firm's strategy. But low levels of rivalry certainly help build the profit potential of the industry.

In contrast, the restaurant industry is fragmented, meaning that the largest rivals control just a small fraction of the business and a large number of firms are important participants. Rivalry in fragmented industries tends to become bitter and fierce. Quiznos, a chain of sub shops that is roughly 15 percent the size of Subway, has aimed some of its advertising campaigns directly at Subway, including one depicting a fictional sub shop called "Wrong Way" that bore a strong resemblance to Subway.

Within fragmented industries, it is almost inevitable that over time some firms will try to steal customers from other firms, such as by lowering prices, and that any competitive move by one firm will be matched by others. In the wake of Subway's success in offering foot-long subs for \$5, for example, Quiznos has matched Subway's price. Such price jockeying is delightful to customers, of course, but it tends to reduce prices (and profit margins) within an industry. Indeed,

^{3.} Exit barriers: Factors that make it difficult for a firm to stop competing in an industry.

Quiznos later escalated its attempt to attract budget-minded consumers by introducing a flatbread sandwich that cost only \$2. Overall, when choosing strategic moves, Subway's presence in a fragmented industry forces the firm to try to anticipate not only how fellow restaurant giants such as McDonald's and Burger King will react but also how smaller sub shop chains like Quiznos and various regional and local players will respond.

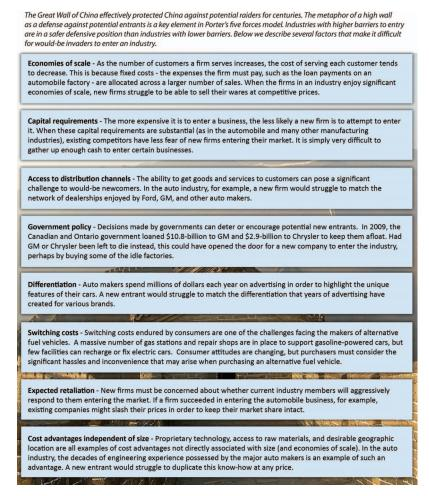


Figure 3.17 New Entrants

The Threat of Potential New Entrants to an Industry

Competing within a highly profitable industry is desirable, but it can also attract unwanted attention from outside the industry. **Potential new entrants** ⁴ are firms that do not currently compete in an industry but might join the industry in the future. (Figure 3.17 "New Entrants"). New entrants tend to reduce the profit potential of an industry by increasing its competitiveness. If, for example, two new firms enter an industry consisting of five firms, this means that seven rather than five firms are now trying to attract the same general pool of customers. Thus executives need to analyze how likely it is that one or more new entrants will enter their industry as part of their effort to understand the profit potential that their industry offers.

4. Potential new entrants: Firms that do not currently compete in an industry but might join the industry in the future.

New entrants can join the fray within an industry in several different ways. New entrants can be start-up companies created by entrepreneurs, foreign firms that decide to enter a new geographic area, supplier firms that choose to enter their customers' business, or buyer firms that choose to enter their suppliers' business. The likelihood of these four paths being taken varies across industries. Restaurant firms such as Subway, for example, do not need to worry about their buyers entering the industry because they sell directly to individuals, not to firms. It is also unlikely that Subway's suppliers, such as farmers, will make a big splash in the restaurant industry.



Figure 3.18: The entry of bakery-cafe restaurant Panera Bread into Canada might hurt Subway and other sandwich makers more than it hurts hamburger restaurants.

On the other hand, entrepreneurs launch new restaurant concepts every year, and one or more of these concepts may evolve into a fearsome competitor. Also, competitors based overseas sometimes enter Subway's core markets. In 2008, U.S.-based Panera Bread opened its first Canadian stores in Ontario. Panera Bread operates more than 1,500 restaurants in the United States and over a dozen in Canada. Time will tell whether this new entrant has a significant effect on Subway and other restaurant firms. Because a smokehouse turkey panini closely resembles a hamburger, McDonald's and Burger King may have more to fear from Panera than Subway does.

Every industry is unique to some degree, but some general characteristics help to predict the likelihood that new entrants will join an industry. New entry is less likely, for example, to the extent that existing competitors enjoy economies of scale (because new entrants struggle to match incumbents' prices), capital requirements to enter the industry are high (because new entrants struggle to gather enough cash to get started), access to distribution channels is limited (because new entrants struggle to get their offerings to customers), governmental policy discourages new entry, differentiation among existing competitors is high (because each incumbent has a group of loyal customers that enjoy its unique features), switching costs are high (because this discourages customers from buying a new entrant's offerings), expected retaliation from existing competitors is high, and cost advantages independent of size exist.

almost as good as the "real" teacher while others are woefully inadequate. In business, the competitors in an industry not only must watch each other, they must keep an eye on firms in other industries whose products or services can serve as effective substitutes for their offerings. In some cases, substitutes are so effective that they are said to "disrupt" the industry, meaning they kill most or all industry demand. Below we note a number of effective substitutes for particular industries. Cooking at home can be an effective substitute for eating at restaurants, especially in challenging economic times. Emails and faxes are less expensive substitutes for some of Canada Post's offerings. Meanwhile, text messages can serve as substitutes for many e-mails. Typewriting classes were once common in schools. But once personal computers and printers became widely accepted, the typewriter industry declined dramatically. Railroads once held almost a monopoly position on freight transportation. However, the rise of the trucking industry reduced demand for the railroad industry's services. Bell TV's commercials compare the firm's offerings not only to what its fellow satellite television providers, Shaw Direct and Telus TV provide, but also to those of a close substitute-cable television companies.

A substitute teacher is a person who fills in for a teacher. Some substitute teachers are

Figure 3.19: Substitutes

The Threat of Substitutes for an Industry's Offerings

Executives need to take stock not only of their direct competition but also of players in other industries that can steal their customers. **Substitutes**⁵ are offerings that differ from the goods and services provided by the competitors in an industry but that fill similar needs to what competitors offer (Figure 3.19 "Substitutes"). How strong a threat substitutes are depends on how effective substitutes are in serving an industry's customers.

At first glance, it could appear that the satellite television business is a tranquil one because there are only two significant U.S. competitors—DIRECTV and DISH Network. These two industry giants, however, face a daunting challenge from substitutes. The closest substitute for satellite television is provided by cable television firms, such as Comcast and Charter Communications. DIRECTV and DISH Network also need to be wary of streaming video services, such as Netflix, and video rental services, such as Redbox. The availability of viable substitutes places stringent limits on what DIRECTV and DISH Network can charge for their services. If the satellite television firms raise their prices, customers will be tempted to obtain video programs from alternative sources. This limits the profit potential of the satellite television business.

In other settings, viable substitutes are not available, and this helps an industry's competitors enjoy profits. Like light-bulbs, candles can provide lighting within a home. Few consumers, however, would be willing to use candles instead of lightbulbs. Candles simply do not provide as much light as lightbulbs. Also, the risk of starting a fire when using candles

^{5.} **Substitutes:** Offerings from other industries that fulfill the same need or a very similar need as an industry's products or services.

is far greater than the fire risk when using lightbulbs. Because candles are a poor substitute, lightbulb makers such as General Electric and Siemens do not need to fear candle makers stealing their customers and undermining their profits.



Figure 3.20 Few consumers would be willing to substitute candles for lightbulbs.

The dividing line between which firms are competitors and which firms offer substitutes is a challenging issue for executives. Most observers would agree that, from Subway's perspective, sandwich-maker Quiznos should be considered a competitor and that grocery stores such as Safeway offer a substitute for Subway's offerings. But what about full-service restaurants, such as The Keg, and "fast casual" outlets, such as Panera Bread? Whether firms such as these are considered competitors or substitutes depends on how the industry is defined. Under a broad definition—Subway competes in the restaurant business—The Keg and Panera should be considered competitors. Under a narrower definition—Subway competes in the sandwich business—Panera is a competitor and The Keg is a substitute. Under a very narrow definition—Subway competes in the sub sandwich business—both The Keg and Panera provide substitute offerings. Thus clearly defining a firm's industry is an important step for executives who are performing a five forces analysis.

The Power of Suppliers to an Industry

Suppliers ⁶ provide inputs that the firms in an industry need to create the goods and services that they in turn sell to their buyers. A variety of supplies are important to companies, including raw materials, financial resources, and labor (Figure 3.21 "Suppliers"). For restaurant firms such as Subway, key suppliers include such firms as Sysco that bring various foods to their doors, restaurant supply stores that sell kitchen equipment, and employees that provide labor.

The relative bargaining power between an industry's competitors and its suppliers helps shape the profit potential of the industry. If suppliers have greater leverage over the competitors than the competitors have over the suppliers, then suppliers can increase their prices over time. This cuts into competitors' profit margins and makes them less likely to be prosperous. On the other hand, if suppliers have less leverage over the competitors than the competitors have over the suppliers, then suppliers may be forced to lower their prices over time. This strengthens competitors' profit margins and

6. Suppliers: Providers of inputs that the competitors in an industry need to create goods or services.

A number of characteristics that impact the power of suppliers to a given industry are illustrated below. A supplier group is The DeBeers Company of South Africa owns the powerful if it is dominated by a few vast majority of diamond mines in the world. This gives the firm great leverage when negotiating companies or is more with various jewelry producers. concentrated than the industry that it supplies. A supplier group is Although artificial diamonds are fine for powerful if there is no industrial applications, real diamonds are substitute for what the necessary for jewelry. Any groom who thinks supplier group provides. otherwise is playing a risky game indeed. A supplier group is Computer, cellular phone, and digital appliance powerful if industry manufacturers all rely heavily on suppliers in the microchip manufacturing industry. members rely heavily on suppliers to be A supplier group is Most computers installed in university classrooms powerful if industry are PCs. A university that wants to switch to using members face high costs Apple computers would endure enormous costs when changing in money and labor. This strengthens the position suppliers. of PC makers a bit when they deal with universities. A supplier group is Dolby Laboratories offers top-quality audio systems that are backed by a superb reputation. products are Firms that make home theater equipment and car differentiated. stereos have little choice but to buy from Dolby because many consumers simply expect to enjoy Dolby's technology. A supplier group is Before a rental car company drives too hard of a powerful if it can bargain when buying cars from an auto maker, it credibly threaten to should remember that Ford used to own Hertz. compete (integrate forward) in the industry if motivated.

Figure 3.21: Suppliers

makes them more likely to be prosperous. Thus when analyzing the profit potential of their industry, executives must carefully consider whether suppliers have the ability to demand higher prices.

Every industry is unique to some degree, but some general characteristics help to predict the likelihood that suppliers will be powerful relative to the firms to which they sell their goods and services. Suppliers tend to be powerful, for example, to the extent that the suppliers' industry is dominated by a few companies, it is more concentrated than the industry that it supplies and/or there is no effective substitute for what the supplier group provides. These circumstances restrict industry competitors' ability to shop around for better prices and put suppliers in a position of strength.

Supplier power is also stronger to the extent that industry members rely heavily on suppliers to be profitable, industry members face high costs when changing suppliers, and suppliers' products are differentiated. Finally, suppliers possess power to the extent that they have the ability to become a new entrant to the industry if they wish. This is a strategy called **forward vertical integration a strategy**, a strategy that involves a supplier entering the industry to which it supplies product. Ford, for example, used a forward vertical integration strategy when it purchased rental car company (and Ford customer) Hertz. A difficult financial situation forced Ford to sell Hertz for \$5.6 billion in 2005. But before rental car companies such as Avis and Thrifty drive too hard a bargain when buying cars from an automaker, their exec-

^{7.} Forward vertical integration a strategy: Involves a supplier entering the industry to which it supplies product.

utives should remember that automakers are much bigger firms than rental car companies are. The executives running the automaker might simply decide that they want to enjoy the rental car company's profits themselves and acquire the firm.

Strategy at the Movies

Flash of Genius

When dealing with a large company, a small supplier can get squashed like a bug on a windshield. That is what college professor and inventor Dr. Robert Kearns found out when he invented intermittent windshield wipers in the 1960s and attempted to supply them to Ford Motor Company. As depicted in the 2008 movie *Flash of Genius*, Kearns dreamed of manufacturing the wipers and selling them to Detroit automakers. Rather than buy the wipers from Kearns, Ford replicated the design. An angry Kearns then spent many years trying to hold the firm accountable for infringing on his patent. Kearns eventually won in court, but he paid a terrible personal price along the way, including a nervous breakdown and estrangement from his family. Kearns's lengthy battle with Ford illustrates the concept of bargaining power that is central to Porter's five forces model. Even though Kearns created an exceptional new product, he had little leverage when dealing with a massive, well-financed automobile manufacturer.



Figure 3.22: Rain on a Windshield

The Power of an Industry's Buyers

Buyers ⁸ purchase the goods and services that the firms in an industry produce (Figure 3.23 "Buyers"). For Subway and other restaurants, buyers are individual people. In contrast, the buyers for some firms are other firms rather than end users. For Procter & Gamble, for example, buyers are retailers such as Walmart and Target who stock Procter & Gamble's pharmaceuticals, hair care products, pet supplies, cleaning products, and other household goods on their shelves.

8. Buyers: Purchasers of the goods or services that the competitors in an industry create.

A number of characteristics that impact the power of buyers to a given industry are illustrated below. A buyer group is powerful Buyers that purchase a large percentage of the seller's when there are relatively few goods and services are more powerful, as Walmart has buyers compared to the demonstrated by aggressively negotiating with suppliers number of firms supplying the industry. A buyer group is powerful Subway can drive a hard bargain when purchasing when the industry's goods or services are standardized or commodities such as wheat and yeast because one vendor's wheat and yeast is typically identical to another undifferentiated. vendor's. A buyer group is powerful Circuses can find elephants, clowns, and trapeze artists from any source possible. This allows circus managers to when they face little or no switching costs in changing shop around for the best prices. vendors A buyer group is powerful when Most consumers pay little attention to prices when the good or service purchased buying toothpaste, but many spend hours exhaustively by the buyers represents a high searching the Internet for information on automobile percentage of the buyer's costs, encouraging ongoing searches for lower-priced suppliers. A buyer group is powerful if it Ford and General Motors are well known for threatening can credibly threaten to to self-manufacture auto parts if suppliers do not provide compete (integrate backward) goods and services at acceptable prices. in the industry if motivated. A buyer group is powerful While stereo systems and tires are components that car when the good or service buyers may be sensitive to when making a purchase purchased by buyer groups is decision, auto manufacturers can purchase glass and of limited importance to the spark plugs from any vendor as long as they meet quality quality or price of the buyer's standards. This gives automakers leverage when offerings. negotiating with glass and spark plugs companies.

Figure 3.23 Buyers

The relative bargaining power between an industry's competitors and its buyers helps shape the profit potential of the industry. If buyers have greater leverage over the competitors than the competitors have over the buyers, then the competitors may be forced to lower their prices over time. This weakens competitors' profit margins and makes them less likely to be prosperous. Walmart is a good example. The mammoth retailer is notorious among manufacturers of goods for demanding lower and lower prices over time (Bianco & Zellner, 2003). Walmart also launched an aggressive push to have marketers divert their consumer media and marketing budgets into the giant retailer's growing ad budget and in-store marketing programs, using a simultaneous push to clear underperforming brands off its shelves as extra leverage. Walmart has the power to insist on price concessions because its sales volume is huge (Neff, 2009). One product from one brand makes up a small portion of Walmart's overall sales, so a product exiting the market would not hurt Walmart. From the perspective of the supplier, however, Walmart is their biggest buyer. If the supplier were to refuse to do business with Walmart, they would miss out on access to a large portion of consumers.

On the other hand, if buyers have less leverage over the competitors than the competitors have over the buyers, then competitors can raise their prices and enjoy greater profits. This description fits the textbook industry quite well. Uni-

versity and college students are often dismayed to learn that an assigned textbook costs \$150 or more. Historically, textbook publishers have been able to charge high prices because buyers had no leverage. A student enrolled in a class must purchase the specific book that the professor has selected. Used copies are sometimes a lower-cost option, but textbook publishers have cleverly worked to undermine the used textbook market by releasing new editions after very short periods of time.

Of course, the presence of a very high profit industry is attractive to potential new entrants. Some publishers have entered the textbook market with lower-priced offerings. As well as open educational resources and open textbooks are additional low-cost alternatives to the textbook market. Time will tell whether such offerings bring down textbook prices. Like any new entrant, upstarts in the textbook business must prove that they can execute their strategies before they can gain widespread acceptance. Overall, when analyzing the profit potential of their industry, executives must carefully consider whether buyers have the ability to demand lower prices. In the textbook market at the moment, most buyers do not.



Figure 3.24: College students' lack of buyer power in the textbook industry has kept prices high for decades and created frustration for students.

Every industry is unique to some degree, but some general characteristics help to predict the likelihood that buyers will be powerful relative to the firms from which they purchase goods and services. Buyers tend to be powerful, for example, to the extent that there are relatively few buyers compared with the number of firms that supply the industry, the industry's goods or services are standardized or undifferentiated, buyers face little or no switching costs in changing vendors, the good or service purchased by the buyers represents a high percentage of the buyer's costs, and the good or service is of limited importance to the quality or price of the buyer's offerings.

Finally, buyers possess power to the extent that they have the ability to become a new entrant to the industry if they wish. This strategy is called **backward vertical integration**⁹, a strategy that involves a buyer entering the industry that it purchases goods or services from. TiVo was the pioneer of digital video recorders. This situation changed, however,

when media providers grew weary of their relationship with TiVo. The media companies then used a backward vertical integration strategy and started offering their own branded digital video recorders, often bundled with a range of services. Profits that used to be enjoyed by TiVo were transferred at that point to the media companies.

The Limitations of Five Forces Analysis

Five forces analysis is useful, but it has some limitations too. The description of five forces analysis provided by its creator, Michael Porter, seems to assume that competition is a zero-sum game, meaning that the amount of profit potential in an industry is fixed. One implication is that if a firm is to make more profit, it must take that profit from a rival, a supplier, or a buyer. In some settings, however, collaboration can create a larger pool of profit that benefits everyone involved in the collaboration. In general, collaboration is a possibility that five forces analysis tends to downplay. The relationships among the rivals in an industry, for example, are depicted as adversarial. In reality, these relationships are sometimes adversarial and sometimes collaborative. General Motors and Toyota compete fiercely all around the world, for example, but they also have worked together in joint ventures. Similarly, five forces analysis tends to portray a firm's relationships with its suppliers and buyers as adversarial, but many firms find ways to collaborate with these parties for mutual benefit. Indeed, concepts such as just-in-time inventory systems depend heavily on a firm working as a partner with its suppliers and buyers.

Key Takeaway

• "How much profit potential exists in our industry?" is a key question for executives. Five forces analysis provides an answer to this question. It does this by considering the interactions among the competitors in an industry, potential new entrants to the industry, substitutes for the industry's offerings, suppliers to the industry, and the industry's buyers.

Exercises

- 1. What are the five forces?
- 2. Is there an aspect of industry activity that five forces analysis seems to leave out?
- 3. Imagine you are the president of your college or university. Which of the five forces would be most important to you? Why?

References

Bianco, B., & Zellner, W. (2003, October 6). Is Wal-Mart too powerful? *Bloomberg Businessweek*. Retrieved from http://www.businessweek.com/magazine/content/03_40/b3852001_mz001.htm

9. Backward vertical integration: a strategy that involves a buyer entering the industry that it purchases goods or services from

Neff, J. (2009). Walmart Threatens Suppliers to Gain Their Promotion Dollars. *Advertising Age*. Retrieved from http://reclaimdemocracy.org/walmart_threatens_suppliers_for_marketing_dollars/

Porter, M. E. (1979, March-April). How competitive forces shape strategy. *Harvard Business Review*, 137–156.

Mapping Strategic Groups

Learning Objectives

- 1. Understand what strategic groups are.
- 2. Learn three ways that analyzing strategic groups is useful to organizations.

The analysis of the **strategic groups**¹ in an industry can offer important insights to executives. Strategic groups are sets of firms that follow similar strategies (Hunt, 1972; Short et al., 2007). More specifically, a strategic group consists of a set of industry competitors that have similar characteristics to one another but differ in important ways from the members of other groups (Figure 3.25 "Strategic Groups").

Understanding the nature of strategic groups within an industry is important for at least three reasons. First, emphasizing the members of a firm's group is helpful because these firms are usually its closest rivals. When assessing their firms' performance and considering strategic moves, the other members of a group are often the best referents for executives to consider. In some cases, one or more strategic groups in the industry are irrelevant. Subway, for example, does not need to worry about competing for customers with the likes of The Keg and Earls. This is partly because firms confront **mobility barriers:** factors that make it unlikely or illogical for a firm to change strategic groups over time. Because Subway is unlikely to offer a gourmet steak as well as the experience offered by fine-dining outlets, they can largely ignore the actions taken by firms in that restaurant industry strategic group.

Second, the strategies pursued by firms within other strategic groups highlight alternative paths to success. A firm may be able to borrow an idea from another strategic group and use this idea to improve its situation. During the recession of the late 2000s, mid-quality restaurant chains such as Mr. Mikes and Swiss Chalet used a variety of promotions such as coupons and meal combinations to try to attract budget-conscious consumers. Firms such as Subway and Quiznos that already offered low-priced meals still had an inherent price advantage over Mr. Mike's and Swiss Chalet; however, there is no tipping expected at the former restaurants, but there is at the latter. It must have been tempting to executives at Mr. Mike's and Swiss Chalet to try to expand their appeal to budget-conscious consumers by experimenting with operating formats that do not involve tipping.

Third, the analysis of strategic groups can reveal gaps in the industry that represent untapped opportunities. Within the restaurant business, for example, it appears that no national chain offers both very high-quality meals and a very diverse menu. Perhaps the firm that comes the closest to filling this niche is the Cheesecake Factory, a chain of approximately 150 outlets in the United States and one location in Canada (Toronto), whose menu includes more than 200 lunch, dinner, and dessert items. The Keg already offers very high quality food; its executives could consider moving the firm toward offering a very diverse menu as well. This would involve considerable risk, however. Perhaps no national chain offers both very high quality meals and a very diverse menu because doing so is extremely difficult. Nevertheless, examining the strategic groups in an industry with an eye toward untapped opportunities offers executives a chance to consider novel ideas.

- 1. Strategic groups: Sets of firms that follow similar strategies.
- 2. Mobility Barriers: Factors that make it unlikely or illogical for a firm to change strategic groups over time.

of strategic groups within an industry is important in part because the members of a firm's group are usually that firm's closest rivals. Below we illustrate several strategic groups in the restaurant industry. High Perceived Quality Montana's Cookhouse Swiss Chalet Tim Hortons Mr. Mikes East Side Mario's Burger King White Spot New York Fries Beaver Tails McDonald's Low **Breadth of Menu** Low High

Strategic groups are sets of firms that follow similar strategies. Understanding the nature

Figure 3.25 Strategic Groups

Key Takeaway

• Examination of the strategic groups in an industry provides a firm's executives with a better understanding of their closest rivals, reveals alternative paths to success, and highlights untapped opportunities.

Exercises

- 1. What other colleges and universities are probably in your school's strategic group?
- 2. From what other groups of colleges and universities could your school learn? What specific ideas could be borrowed from these groups?

References

Hunt, M. S. (1972). Competition in the major home appliance industry 1960–1970. (Unpublished doctoral dissertation). Harvard University, Cambridge, MA

Short, J. C., Ketchen, D. J., Palmer, T., & Hult, G. T. (2007). Firm, strategic group, and industry influences on performance. *Strategic Management Journal*, *28*, 147–167.

Conclusion

This chapter explains several considerations for examining the external environment that executives must monitor to lead their organizations strategically. Executives must be aware of trends and changes in the general environment, as well as the condition of their specific industry, as elements of both have the potential to change considerably over time. While PESTEL analysis provides a useful framework to understand the general environment, Porter's five forces analysis is helpful to make sense of an industry's profit potential. Strategic groups are valuable for understanding close competitors that affect a firm more than other industry members. When executives carefully monitor their organization's environment using these tools, they greatly increase the chances of their organization being successful.

Exercises

- 1. In groups of four or five, use the PESTEL framework to identify elements from each factor of the general environment that could have a large effect on your future career.
- 2. Use Porter's five forces analysis to analyze an industry in which you might like to work in the future. Discuss the implications your results may have on the salary potential of jobs in that industry and how that could impact your career plans.

Attributions

Figure 3.1:

Subway world map1edit by Nomi887 (http://en.wikipedia.org/wiki/File:Subway_world_map1edit.png) used under CC-BY-SA license (http://creativecommons.org/licenses/by-sa/3.0/deed.en)

Figure 3.2:

Tangshan earthquake by The National Oceanic and Atmospheric Administration (http://commons.wikimedia.org/wiki/File:Tangshan_earthquake.jpg) is in the Public Domain

Figure 3.3:

Money by Ervins Strauhmanis (https://www.flickr.com/photos/86530412@N02/8213432552/sizes/l) used under CC-BY license (https://creativecommons.org/licenses/by/2.0/) (first); Stock market quotes in newspaper by Andreas Polke (https://www.flickr.com/photos/andreas_poike/9761565422/) used under CC-BY license (https://creativecommons.org/licenses/by/2.0/) (second); Children reading on the couch by San José Library (https://www.flickr.com/photos/sanjoselibrary/2839834669/sizes/l) used under CC-BY-SA license (https://creativecommons.org/licenses/by-sa/2.0/) Sony Tablet by Caesar Wong (http://commons.wikimedia.org/wiki/File:Sony_Tablet_S.jpg) under CC-BY-SA used license 26715 (https://creativecommons.org/licenses/by-sa/2.0/) (fourth); Snohomish River by Walter Siegmund (http://commons.wikimedia.org/wiki/File:Snohomish_River_26715.JPG) used under CC-BY-SA license (https://creativecommons.org/licenses/by-sa/2.0/) (fifth); 3D Judges Gavel by StockMonkeys (https://www.flickr.com/

photos/86530412@N02/8213432552/) used under CC-BY license (https://creativecommons.org/licenses/by/2.0/) (sixth)

Figure 3.4:

Greenpark wind turbine arp by Blast (http://commons.wikimedia.org/wiki/File:Greenpark_wind_turbine_arp.jpg) is in the Public Domain (first); Abolish child slavery by Bain News Service photograph (http://en.wikipedia.org/wiki/ File: Abolish_child_slavery.jpg) is in the Public Domain (second); Flag of Canada by E Pluribus Anthony (http://commons.wikimedia.org/wiki/File:Flag_of_Canada.svg) is in the Public Domain (third); Centre Block of the 2005 (http://commons.wikimedia.org/wiki/ Parliament August by Michael Barera File:Centre_Block_of_the_Canadian_Parliament_August_2005.jpg) under CC-BY-SA used license (http://creativecommons.org/licenses/by-sa/3.0/deed.en) (fourth); pocketchange by Cheryl DeWolfe (https://www.flickr.com/photos/triviaqueen/4925033319/) used under CC-BY license (https://creativecommons.org/ licenses/by/2.0/) (fifth)

Figure 3.5:

housing by Ben Salter (https://www.flickr.com/photos/ben_salter/2374508372/) used under CC-BY license (https://creativecommons.org/licenses/by/2.0/) (first); Lange-MigrantMother02 by Dorothea Lange (http://commons.wikimedia.org/wiki/File:Lange-MigrantMother02.jpg) is in the Public Domain (second); GDP by LendingMemo.com (https://www.flickr.com/photos/lendingmemo/11698567436/) used under CC-BY license (https://creativecommons.org/licenses/by/2.0/) (third); a Loonie by S. Rae (https://www.flickr.com/photos/35142635@N05/9277734556/) used under CC-BY license (https://creativecommons.org/licenses/by/2.0/) (fourth); Boutique de la rue des Frances Bourgeois 2010 by Francisco Gonzalez (http://commons.wikimedia.org/wiki/File:Boutique_de_la_rue_des_Francs_Bourgeois_2010.jpg) used under CC-BY license (http://creativecommons.org/licenses/by/2.0/deed.en) (fifth)

Figure 3.6:

Cupcakes by Joel Olives (https://www.flickr.com/photos/jolives/5026805728/) used under CC-BY license (https://creativecommons.org/licenses/by/2.0/) Hunter (first); hunter's rifle by Cano58 (http://commons.wikimedia.org/wiki/File:Hunter_and_hunter%27s_rifle.JPG) used CC-BY-SA license (http://creativecommons.org/licenses/by-sa/3.0/deed.en) (second); Family Photo James Thompson CC-BY (https://www.flickr.com/photos/jwthompson2/5072025908/) under license used (https://creativecommons.org/licenses/by/2.0/) (third); Bathroom scale by Magnus D (https://www.flickr.com/photos/ magnus_d/4850859370/) used under CC-BY license (https://creativecommons.org/licenses/by/2.0/) (fourth); Hemline chart 1805-2005 by H. Churchyard (http://commons.wikimedia.org/wiki/ overview File:Hemline_(skirt_height)_overview_chart_1805-2005.svg) is in the Public Domain (fifth); ray and my stuff, storage locker, dufferin by Anthony Easton (https://www.flickr.com/photos/pinkmoose/2924835017/) used under CC-BY license (https://creativecommons.org/licenses/by/2.0/) (sixth)

Figure 3.7:

We Can Do It! by J. Howard Miller (http://en.wikipedia.org/wiki/File:We_Can_Do_It!.jpg) is in the Public Domain **Figure 3.8:**

Popcorn by Alan Cleaver (https://www.flickr.com/photos/alancleaver/3618369967/) used under CC-BY license (https://creativecommons.org/licenses/by/2.0/) (first); Television by Wikiwoohoo (http://commons.wikimedia.org/wiki/File:Television.png) used under CC-BY-SA license (http://creativecommons.org/licenses/by-sa/3.0/deed.en) (second); Atari 2600 Wood 4Sw Set by Evan-Amos (http://commons.wikimedia.org/wiki/File:Atari-2600-Wood-4Sw-Set.jpg) is in the Public Domain (third); MSI 865PE Neo2-P Motherboard by ProjectManhattan (http://commons.wikimedia.org/wiki/File:MSI_865PE_Neo2-P_motherboard.jpg) used under CC-BY-SA license (http://creativecommons.org/licenses/by-sa/3.0/deed.en) (fourth); 3PAR SAN in the server room by Alexis Lê-Quôc (http://commons.wikimedia.org/wiki/File:3PAR_SAN_in_the_server_room.jpg) used under CC-BY-SA license (http://creativecommons.org/licenses/by-sa/3.0/deed.en) (fifth)

Figure 3.9:

Evolution (34 365) by Evolution (http://en.wikipedia.org/wiki/File:Osborne_Executive_with_iPhone_in_2009.jpg) used under CC-BY license (http://creativecommons.org/licenses/by/2.0/deed.en)

Figure 3.10:

Landfill face by Ashley Felton (http://commons.wikimedia.org/wiki/File:Landfill_face.JPG) is in the Public Domain (first); MD Climate Change Summit by Maryland GovPics (https://www.flickr.com/photos/mdgovpics/9368364513/) used under CC-BY license (https://creativecommons.org/licenses/by/2.0/) (second); recycling by John Lambert Pearson (https://www.flickr.com/photos/orphanjones/427193721/) used under CC-BY license (https://creativecommons.org/licenses/by/2.0/) (third); City cut out by Cowboydave 1 (http://commons.wikimedia.org/wiki/File:City_cut_out.jpg) is in the Public Domain (fourth); Organic Produce by Alanthebox (http://commons.wikimedia.org/wiki/File:Organic_Produce.jpg) is used under CC-0 license (http://creativecommons.org/publicdomain/zero/1.0/deed.en) (fifth)

Figure 3.11:

Re-computer by Jakub Jankiewicz (http://commons.wikimedia.org/wiki/File:Re-computer.png) used under CC-0 license (http://creativecommons.org/publicdomain/zero/1.0/deed.en) (first); Competition and Antitrust Law by LexisNexis Canada (http://store.lexisnexis.ca/store/images/bstore/ca/product/165x165_MU_Facey_CompAntiTrust4eStu.jpg) used under CC-BY license (http://creativecommons.org/licenses/by/2.0/deed.en) (second); Not Wheelchair Accessible by Carlos Martinez (https://www.flickr.com/photos/kumanday/276903089/) used under CC-BY license (https://creativecommons.org/licenses/by/2.0/) (third); Hard hat 20111111 by Batholith (http://commons.wikimedia.org/wiki/File:Hard_hat_20111111.jpg) is in the Public Domain (fourth); Nutrition facts for the Mega Kat (https://www.flickr.com/photos/doctabu/133321459/) used under CC-BY-SA license (https://creativecommons.org/licenses/by-sa/2.0/) (fifth)

Figure 3.12:

Pestle and Mortar by Gisela Francisco (https://www.flickr.com/photos/gifrancis/1406171063/) used under CC-BY license (https://creativecommons.org/licenses/by/2.0/)

Figure 3.13:

Electric car charging Amsterdam by Ludovic Hirlimann (http://commons.wikimedia.org/wiki/ File:Electric_car_charging_Amsterdam.jpg) used under CC-BY-SA license (http://creativecommons.org/licenses/bysa/2.0/deed.en) (top); Mazda Mazda3 2014 by Karlis Dambrans (https://www.flickr.com/photos/janitors/ 14249083093/) used under CC-BY license (https://creativecommons.org/licenses/by/2.0/) (left); 2011 Ford F-150 crew cab — NHTSA 2 by US National Highway Traffic Safety Administration (http://commons.wikimedia.org/wiki/ File:2011_Ford_F-150_crew_cab_-_NHTSA_2.jpg) is in the Public Domain (middle); Car dealership in Rockville Marvland Jeep Christopher Ziemnowicz (http://commons.wikimedia.org/wiki/ File:Car_dealership_in_Rockville_Maryland_Jeep.jpg) is in the Public Domain (right); Airbus A380 blue sky by Axwel (http://commons.wikimedia.org/wiki/File:Airbus_A380_blue_sky.jpg) used under CC-BY license (http://creativecommons.org/licenses/by/2.0/deed.en) (bottom)

Figure 3.14:

Porters five forces by Grahams Child (http://commons.wikimedia.org/wiki/File:Porters_five_forces.PNG) used under CC-BY-SA license (http://creativecommons.org/licenses/by-sa/3.0/deed.en)

Figure 3.16:

Shrine 93rd circus 2014 by Paula Lively (https://www.flickr.com/photos/29621494@N02/12896632343/) used under (https://creativecommons.org/licenses/by/2.0/) (first); Rolled Hankwang (http://commons.wikimedia.org/wiki/File:Rolled_oats.jpg) is in the Public Domain (second); Airbus A380 blue sky by Axwel (http://commons.wikimedia.org/wiki/File:Airbus_A380_blue_sky.jpg) used under CC-BY license (http://creativecommons.org/licenses/by/2.0/deed.en) (third); Sugar White by Donovan Govan (http://commons.wikimedia.org/wiki/File:Sugar_White.jpg) CC-BY-SA used under license (http://creativecommons.org/licenses/by-sa/3.0/deed.en) (fourth); Harry the K's Restaurant Menu Board, Citizens Bank Park by Go Phightins! (http://commons.wikimedia.org/wiki/

File:Harry_the_K%27s_Restaurant_Menu_Board,_Citizens_Bank_Park.jpg) under CC-BY-SA license (http://creativecommons.org/licenses/by-sa/3.0/deed.en) (fifth); Encyclopedia Beliana Pepo13 1 by (http://commons.wikimedia.org/wiki/File:Encyclopaedia_Beliana_1.JPG) under license used CC-BY-SA (http://creativecommons.org/licenses/by-sa/3.0/deed.en) (sixth); Volvo bobtail semi-truck (LandSpan) by Fourthords (http://commons.wikimedia.org/wiki/File:Volvo_bobtail_semi-truck_(LandSpan).jpg) used under CC-BY-SA license (http://creativecommons.org/licenses/by-sa/3.0/deed.en) Callcentre Petiatil (seventh): bv (http://commons.wikimedia.org/wiki/File:Callcentre.jpg) is in the Public Domain (eighth)

Figure 3.17:

Noel 2005 Pékin 031 muraille de chine Mutianyu by Ofol (http://commons.wikimedia.org/wiki/File:Noel_2005_P%C3%A9kin_031_muraille_de_chine_Mutianyu.jpg) used under CC-BY-SA license (http://creativecommons.org/licenses/by-sa/3.0/deed.en)

Figure 3.18:

Chicago panera bread by Kmf164 (http://commons.wikimedia.org/wiki/File:Chicago_panera_bread.jpg) used under CC-BY-SA license (http://creativecommons.org/licenses/by-sa/3.0/deed.en)

Figure 3.19:

Bacon Hegenburger by pointnshoot (http://commons.wikimedia.org/wiki/File:Bacon_Hegenburger.jpg) used under CC-BY license (http://creativecommons.org/licenses/by/2.0/deed.en) (first); A surfeit, nay panoply, of meat by rjp (https://www.flickr.com/photos/zimpenfish/44279441/) under CC-BY-SA used (https://creativecommons.org/licenses/by-sa/2.0/) (second); Turkey Mailman by Eric (http://commons.wikimedia.org/ wiki/File:Turkey_Mailman.jpg) used under CC-BY license (http://creativecommons.org/licenses/by/2.0/deed.en) (third): Smith Premier **Typewriter** Sullivan (http://commons.wikimedia.org/wiki/ by Jon File:Smith_Premier_Typewriter.jpg) is in the Public Domain (fourth); Alumínium házas Apple MacBook by Shelf (http://commons.wikimedia.org/wiki/File:Alum%C3%ADnium_h%C3%A1zas_Apple_MacBook,JPG) is in the Public Domain (fifth); CN Class M-3-d No 2141 (6840561316) by Peter Broster (http://commons.wikimedia.org/wiki/ File:CN_Class_M-3-d_No_2141_(6840561316).jpg) used under CC-BY license (http://creativecommons.org/licenses/ by/2.0/deed.en) (sixth); Europa flyer truck by Jonnie Nord (http://commons.wikimedia.org/wiki/ File:Europa_flyer_truck.JPG) used under CC-BY-SA license (https://creativecommons.org/licenses/by-sa/2.0/) (seventh); Satellite-dish cropped by ZeiP (http://commons.wikimedia.org/wiki/File:Satellite-dish_cropped.jpg) used under CC-BY-SA license (https://creativecommons.org/licenses/by-sa/2.0/) (eighth); Harmony 659 by Henrychan2000 (http://commons.wikimedia.org/wiki/File:Harmony_659.jpg) is in the Public Domain (tenth)

Figure 3.20:

21st century version of votive candles by Marcus Winter (https://www.flickr.com/photos/ghazzog/2849359788/) used under CC-BY-SA license (https://creativecommons.org/licenses/by-sa/2.0/)

Figure 3.21:

South Africa-Money-Old01 by NJR ZA (http://commons.wikimedia.org/wiki/File:South_Africa-Money-Old01.jpg) used under CC-BY-SA license (http://creativecommons.org/licenses/by-sa/3.0/deed.en) (first); Diamond ring by Koshyk by Koshy Koshy (http://commons.wikimedia.org/wiki/File:Diamond_ring_by_Koshyk.jpg) used under CC-(http://creativecommons.org/licenses/by/2.0/deed.en) (second): Microchips Zephyris under (http://commons.wikimedia.org/wiki/File:Microchips.jpg) CC-BY-SA license (http://creativecommons.org/licenses/by-sa/3.0/deed.en) (third); Acer Aspire 8920 Gemstone (almost) by Georgy by Georgy90 (http://commons.wikimedia.org/wiki/File:Acer_Aspire_8920_Gemstone_(almost)_by_Georgy.JPG) used under CC-BY-SA license (http://creativecommons.org/licenses/by-sa/3.0/deed.en) (fourth); Big Box by Huhu (http://commons.wikimedia.org/wiki/File:Big_Box.jpg) is in the Public Domain (fifth); Hertz car rental office Livonia Michigan Dwight Burdette (http://commons.wikimedia.org/wiki/ File:Hertz_car_rental_office_Livonia_Michigan.JPG) used under CC-BY license (http://creativecommons.org/licenses/by/2.0/deed.en) (sixth)

Figure 3.22:

W.Va. TURNPIKE - THE ROAD HOME (7-05-06)=DURING THE RAIN AND FOG by TEABERRYEAGLE

(http://commons.wikimedia.org/wiki/File:W.Va._TURNPIKE_-_THE_ROAD_HOME_(7-05-06)%3DDURING_THE_RAIN_AND_FOG.jpg) used under CC-BY-SA license (http://creativecommons.org/licenses/by-sa/3.0/deed.en)

Figure 3.24:

Frustrated man at a desk (cropped) by LaurMG (http://commons.wikimedia.org/wiki/File:Frustrated_man_at_a_desk_(cropped).jpg) used under CC-BY-SA license (http://creativecommons.org/licenses/by-sa/3.0/deed.en)

Figure 3.25:

Chef Geovanis by Chef Giovanis (http://commons.wikimedia.org/wiki/File:Chef_Geovanis.jpg) used under CC-BY-SA license (http://creativecommons.org/licenses/by-sa/3.0/deed.en) (top); Arby's turkey bacon sub by ChildofMidnight (http://commons.wikimedia.org/wiki/File:Arby%27s_turkey_bacon_sub.jpg) used under CC-BY license (http://creativecommons.org/licenses/by/3.0/deed.en) (middle left); Swiss Chalet quarter chicken by Tabercil (http://commons.wikimedia.org/wiki/File:Swiss_Chalet_quarter_chicken.jpg) used under CC-BY-SA license (http://creativecommons.org/licenses/by-sa/3.0/deed.en) (middle right); CFC fried chicken Bandung by Midori (http://commons.wikimedia.org/wiki/File:CFC_fried_chicken_Bandung.JPG) used under CC-BY (http://creativecommons.org/licenses/by/3.0/deed.en) (bottom left); Burger King Whopper Combo by Newsflash (http://commons.wikimedia.org/wiki/File:Burger_King_Whopper_Combo.jpg) is in the Public Domain (bottom centre); Crispy Waffle's Crispy Waffle - Arnold Gatilao by Arnold Gatilao (http://commons.wikimedia.org/wiki/ File:Crispy_Waffle%27s_Crispy_Waffle_-_Arnold_Gatilao..jpg) used under CC-BY license (http://creativecommons.org/licenses/by/3.0/deed.en) (bottom right)

Chapter 4

Managing Firm Resources

Learning Objectives

After reading this chapter, you should be able to understand and answer the following questions:

- 1. What is resource-based theory, and why is it important to organizations?
- 2. In what ways can intellectual property serve as a value-added resource for organizations?
- 3. How should executives use the value chain to maximize the performance of their organizations?
- 4. What is SWOT analysis and how can it help an organization?

Southwest Airlines: Let Your LUV Flow

In 1971, an upstart firm named Southwest Airlines opened for business by offering flights between Houston, San Antonio, and its headquarters at Love Field in Dallas. From its initial fleet of three airplanes and three destinations, Southwest has grown to operate hundreds of airplanes in scores of cities. Despite competing in an industry that is infamous for bankruptcies and massive financial losses, Southwest marked its forty-first profitable year in a row in 2014.

Why has Southwest succeeded while many other airlines have failed? Historically, the firm has differed from its competitors in a variety of important ways. Most large airlines use a "hub and spoke" system. This type of system routes travelers through a large hub airport on their way from one city to another. Many Delta passengers, for example, end a flight in Atlanta and then take a connecting flight to their actual destination. The inability to travel directly between most pairs of cities adds hours to a traveler's itinerary and increases the chances of luggage being lost and missed flights. In contrast, Southwest does not have a hub airport; preferring instead to connect cities directly. This helps make flying on Southwest attractive to many travelers.

Southwest has also been more efficient than its rivals. While most airlines use a variety of different airplanes, Southwest operates only one type of jet: the Boeing 737. This means that Southwest can service its fleet much more efficiently than can other airlines. Southwest mechanics need only the know-how to fix one type of airplane, for example, while their counterparts with other firms need a working knowledge of multiple planes. Similarly, Southwest only needs to train its pilots to fly one type of plane. Southwest also gains efficiency by not offering seat assignments in advance, unlike its competitors. This makes the boarding process move more quickly, meaning that Southwest's jets spend more time in the air transporting customers and goods (and making money) and less time at the gate relative to its rivals' planes (Schlangenstein & Hughes, 2010).

Organizational culture is the dimension along which Southwest perhaps has differed most from its rivals. The airline industry as a whole suffers from a reputation for mediocre (or worse) service and indifferent (sometimes even surly) employees. In contrast, Southwest enjoys strong loyalty and a sense of teamwork among its employees.

One tangible indicator of this culture is Southwest's stock ticker symbol. Most companies choose stock ticker symbols that evoke their names. Ford's ticker symbol is F, for example, and Walmart's symbol is WMT. When Southwest became a publicly traded company in 1977, executives chose LUV as its ticker symbol. LUV pays a bit of homage to the firm's humble beginnings at Love Field. More important, however, LUV represents the love that executives have created among employees, between employees and the company, and between customers and the company. This "LUV affair"




Figure 4.1: Southwest Airlines' acquisition of AirTran in 2011 may lead the firm into stormy skies.

has long been and remains a huge success. As recently as March 2011, for example, Southwest was ranked fourth on *Fortune* magazine's World's Most Admired Company list.

WestJet Airlines Ltd. of Calgary may have learned a thing or two from Southwest's template for resource management. In 1996, WestJet started with three aircraft and five destinations (WestJet, 2012). Using only Boeing 737s, WestJet employees are also known for a culture of caring and fun on their flights. The airline was the first in Canada to introduce paperless ticketing, direct ticket purchase, and buy-on-board meal service, which other airlines have since adopted. WestJet has recently reconfigured the aircraft interiors with narrower aisles and lighter weight seating to increase capacity while decreasing aircraft weight. They have also adopted a second, smaller airplane, and have been moving into smaller, northern communities, where they have been well received.

WestJet uses the hub and spoke model, partly due to the configuration of its service area, such as destinations in northern Canada. Air Canada, the national air carrier, is mandated to serve all operating airports in Canada, including the smaller and remote communities. In contrast, WestJet can "cherry pick" its routes, a major contribution to its operational and financial efficiency.

References

Schlangenstein, M., & Hughes, J. (2010, September 28). Southwest risks keep-it-simple focus to spur growth. Retrieved from http://www.washingtonpost.com/wp-dyn/content/article/2010/09/28/AR2010092801578.html WestJet. (2012). About WestJet. Retrieved from https://www.westjet.com/guest/en/about/

Resource-Based Theory

Learning Objectives

- 1. Define the four characteristics of resources that lead to sustained competitive advantage as articulated by the resource-based theory of the firm.
- 2. Understand the difference between resources and capabilities.
- 3. Be able to explain the difference between tangible and intangible resources.
- 4. Know the elements of the marketing mix.

Four Characteristics of Strategic Resources

Southwest Airlines provides an illustration of resource-based theory in action. **Resource-based theory**¹ contends that the possession of strategic resources provides an organization with a golden opportunity to develop competitive advantages over its rivals (Figure 4.2 "Resource-Based Theory: The Basics") (Barney, 1991). These competitive advantages in turn can help the organization enjoy strong profits, especially over time.

Resource-based theory can be confusing because the term resources is used in many different ways within everyday common language. It is important to distinguish strategic resources from other resources. To most individuals, cash is an important resource. Tangible goods such as one's car and home are also vital resources. When analyzing organizations, however, common resources such as cash and vehicles are not considered to be strategic resources. Resources such as cash and vehicles are valuable, of course, but an organization's competitors can readily acquire them. Thus an organization cannot hope to create an enduring competitive advantage around common resources.

A strategic resource is an asset that is *valuable*, *rare*, *difficult to imitate*, and *nonsubstitutable*. Apple has many strategic resources, including their proprietary software and hardware platforms, which have evolved from numerous innovations and improvements over literally decades; the Apple store; many aspects of the overall buying experience including price; and a culture of innovation. It didn't hurt to have Steve Jobs, a charismatic, innovative thinker, as their CEO for many years. Many computer companies have struggled to make money with razor-thin profit margins. Apple, using a different business model focused on their strategic resources, has succeeded with years of record profits. At one time, based on stocks, Apple was the most valuable company in the world.

Strategic resources that are *valuable* or *rare* are valuable simply due to the relatively high cost of acquiring them (e.g., an airplane) or scarcity (e.g., diamonds).

^{1.} **Resource-based theory:** A theory that contends that the possession of strategic resources can provide an organization with competitive advantages over its rivals.



Figure 4.2 Resource-Based Theory: The Basics

Competitors have a hard time replicating resources that are **difficult to imitate.** Certain resources can be and are protected by various legal means, including trademarks, patents, and copyrights, which ensures they are difficult for the competition to imitate. Other resources are hard to copy because they evolve over time and reflect unique aspects of the firm. Southwest's culture arose from its very humble beginnings. The airline had so little money that at times, it had to temporarily "borrow" luggage carts from other airlines and put magnets with the Southwest logo on top of the rivals' logo. While in theory, other airlines could replicate Southwest's culture, Southwest's "rags to riches" story evolved across several decades. Unless the airline is brand new and with no existing culture, it takes a lot of time and continuous effort to create a Southwest or WestJet culture.

A resource is **nonsubstitutable**³ when competitors cannot find alternative ways to gain the benefits that a resource provides. A key benefit of Southwest's culture is that it leads employees to treat customers well, which in turn creates loyalty to Southwest among passengers. Executives at other airlines would love to attract the customer loyalty that Southwest enjoys, but they have yet to find ways to inspire the kind of customer service that the Southwest culture encourages.

^{2.} **Difficult to imitate:** Resources that cannot be easily duplicated by competitors and are often protected by various legal means, including trademarks, patents, and copyrights.

^{3.} Nonsubstitutable: Resources that exist when competitors cannot find alternative ways to gain the benefits that a resource provides.



Figure 4.3: Westjet 737

Ideally, a firm will have a culture, like Southwest's or WestJet's cultures, that embrace the four qualities shown in Figure 4.2 "Resource-Based Theory: The Basics." If so, these resources can provide not only a competitive advantage but also a **sustained competitive advantage** ⁴—one that will endure over time and help the firm stay successful far into the future. Resources that do not have all four qualities can still be very useful, but they are unlikely to provide long-term advantages. A resource that is valuable and rare but that can be imitated, for example, might provide an edge in the short term, but competitors can overcome such an advantage eventually.

Resource-based theory also stresses the merit of an old saying: The whole is greater than the sum of its parts. Specifically, it is also important to recognize that overall strategic resources are often created by taking several strategies and resources that each could be copied and bundling them together in a way that is difficult to duplicate. For example, WestJet's culture is complemented by approaches that individually could be copied—the airline's reliance on one type of plane and its unique system for passenger boarding (in bigger centers, WestJet loads passengers through both front and rear airplane doors, reducing turnaround time)—to create a unique business model whose performance is without peer in the Canadian industry.

On occasion, events in the environment can turn a common resource into a strategic resource. Consider, for example, a very generic commodity: water. Humans simply cannot live without water, so water has inherent value. Also, water cannot be imitated (at least not on a large scale), and no other substance can substitute for the life-sustaining properties of water. Despite having three of the four properties of strategic resources, water in North America has remained cheap. Yet this may be changing. Major cities in hot climates are confronted by dramatically shrinking water supplies. As water becomes more and more rare, landowners in water-rich areas stand to benefit. Twenty percent of the world's freshwater lies in the Great Lakes. It is not hard to imagine a day when companies make profits by sending giant trucks filled with water south and west or even by building water pipelines to service arid regions.

From Resources to Capabilities

The *tangibility* of a firm's resources is an important consideration within resource-based theory. **Tangible resources** are resources that can be readily seen, touched, and quantified, such as physical assets, property, plant, equipment, and cash. In contrast, **intangible resources** are resources that are difficult to see, touch, or quantify, such as the knowledge

- 4. Sustained competitive advantage: A competitive advantage that will endure over time.
- 5. Tangible resources: Resources that can be readily seen, touched, and quantified, such as physical assets, property, plant, equipment, and cash.
- 6. **Intangible resources:** Resources that are difficult to see, touch, or quantify, such as the knowledge and skills of employees, a firm's reputation, and a firm's culture.

Resources and capabilities are the basic building blocks that organizations use to create strategies. These two building blocks are tightly linked—capabilities tend to arise from using resources over time. Resources can be divided into two main types: Tangible resources are resources than can be readily seen, touched, and quantified. Physical assets such as a firm's property, plant, and equipment are considered to be tangible resources, as is cash. Intangible resources are quite difficult to see, touch, or quantify. Intangible resources include, for example, the knowledge and skills of employees, a firm's reputation, and a firm's culture. WestJet was inducted into the corporate culture hall of fame after being named one of Canada's Most Admired Corporate Cultures. While resources refer to what an organization owns, capabilities refer to what the organization can do. More specifically, capabilities refer to the firm's ability to bundle, manage, or otherwise exploit resources in a manner that provides value added and, hopefully, advantage over competitors. A dynamic capability exists when a firm is skilled at continually updating its array of capabilities to keep pace with changes in its environment. Scotiabank bought a majority stake in a Chilean retailer's credit card business to round out its portfolio. Fortis Inc. announced the purchase of Texas-based UNS Energy Corp. These moves help the companies evolve in chosen directions.

Figure 4.4 Resources and Capabilities

and skills of employees, a firm's reputation, and a firm's culture. In comparing the two types of resources, intangible resources are more likely to meet the criteria for strategic resources (i.e., valuable, rare, difficult to imitate, and nonsubstitutable) than are tangible resources. Executives who wish to achieve long-term competitive advantages should therefore place a premium on trying to nurture and develop their firms' intangible resources.

Capabilities are what the organization can do based on the resources it possesses, another key concept within resource-based theory. A good and easy-to-remember way to distinguish resources and capabilities is this: resources refer to what an organization *owns*, capabilities refer to what the organization can *do* (Figure 4.4 "Resources and Capabilities"). Capabilities tend to arise or expand over time as a firm takes actions that build on its strategic resources. Southwest Airlines and WestJet, for example, have developed the capability of providing excellent customer service by building on their strong organizational cultures. Capabilities are important in part because they are how organizations capture the potential value that resources offer. Customers do not simply send money to an organization because it owns strategic resources. Instead, capabilities are needed to bundle, manage, and otherwise exploit resources in a manner that provides value added to customers and creates advantages over competitors.

Some firms develop a **dynamic capability**, the unique ability to improve, update, or create new capabilities, especially in reaction to changes in its environment. Said differently, a firm that enjoys a dynamic capability is skilled at continually adjusting its array of capabilities to keep pace with changes in its environment. Google, for example, buys and sells firms to maintain its market leadership over time, and is highly ranked as the most attractive place to work. Apple has an uncanny knack for building new brands and products as the personal technology market evolves. Not surprisingly, both of these firms ranked among the top thirteen among the World's Most Admired Companies for 2013.

Strategy at the Movies

Pirates of the Caribbean Series

Pirates of the Caribbean is a popular franchise produced by the Walt Disney Company, with four movies on the market and a fifth to be made. Johnny Depp plays the swashbuckling hero who imaginatively gets himself in and out of trouble during the course of the ninety-minute sagas.

Pirates of the Caribbean was actually based on a ride at Disney's theme parks. Before its release, the movie was advertised on Disney-owned media companies, such as ABC. Johnny Depp, the lead actor, was interviewed on ABC news and *The View*, an ABC daily daytime talk show (Lee, 2013).

Synergy is an aspect that many companies use to promote their products, often without the public knowing it. Synergy occurs when a conglomerates' subsidiaries promote a product owned by the company itself. Disney is one of the first to incorporate synergy. Disney's major theme parks are all used as large-scale advertising tools. The park uses the characters from the movies to promote the parks, and uses the parks to promote the movies.

Disney has been buying other companies, particularly media companies, which has opened the doors to new synergistic opportunities. The popular *Pirates of the Caribbean* movies have generated spinoff products to become an enormous moneymaker. Licensed products from the movie franchise include collectibles, toys, clothes and accessories, movies, and games. By 2011, the *Pirates of the Caribbean* franchise had brought in \$1.6 billion in global merchandise retail sales (Szalai, 2011).

Disney owns several media subsidiaries, including Pixar, so that synergy enables Disney to dominate the box office. Pixar's teaming with Disney is a very successful pairing, with over fifteen full feature animated films. The following list shows the top ten grossing movies worldwide as a result of Disney and Pixar's collaboration (Box Office Mojo, 2014):

Movie	Worldwide Revenue Release	Date
10 WALL-E	\$223,808,164	2008
9 Brave	\$237,283,207	2012
8 Cars	\$244,082,982	2006
7 Toy Story 2	\$245,852,179	1999
6 Monsters, Inc.	\$255,873,250	2001
5 The Incredibles	\$261,441,092	2004

^{7.} **Dynamic Capability:** The unique ability to improve, update, or create new capabilities, especially in reaction to changes in its environment.

4 Monsters University	\$268,492,764	2013
3 Up	\$293,004,164	2009
2 Finding Nemo	\$339,714,978	2003
1 Toy Story 3	\$415,004,880	2010

Is Resource-Based Theory Old News?

Resource-based theory has evolved in more recent years to better explain how strategic resources and capabilities allow firms to enjoy excellent performance over time. But more than one wry observer has wondered aloud, "Is resource-based theory just old wine in a new bottle?" This is a question worth considering because the role of resources in shaping success and failure has been discussed for centuries.

Aesop was a Greek storyteller who lived approximately 2,500 years ago. Aesop is known in particular for having created a series of fables—stories that appear on the surface to be simply children's tales but offer deep lessons for everyone. One of Aesop's fables focuses on an ass (donkey) and some grasshoppers. When the ass tries to duplicate the sweet singing of the grasshoppers by copying their diet, he soon dies of starvation. Attempting to replicate the grasshoppers' unique singing capability proved to be a fatal mistake. The fable illustrates a central point of resource-based theory: it is the right combination of resources and capabilities that fuels enduring success, not any one resource alone.

In a far more recent example, sociologist Philip Selznick developed the concept of **distinctive competence**° through a series of books in the 1940s and 1950s (Selznick, 1957). A distinctive competence is a set of activities that an organization performs especially well. WestJet and Southwest Airlines, for example, appear to have distinctive competencies in operations, as evidenced by how quickly they move flights in and out of airports. Further, Selznick suggested that possessing a distinctive competency creates a competitive advantage for a firm. Certainly, there is plenty of overlap between the concept of distinctive competency, on the one hand, and capabilities, on the other.

So is resource-based theory in fact old wine in a new bottle? Not really. Resource-based theory builds on past ideas about resources, but it represents a big improvement on past ideas in at least two ways. First, resource-based theory offers a more complete framework for analyzing organizations, not just snippets of valuable wisdom like Aesop and Selznick provided. Second, the ideas offered by resource-based theory have been tested and refined through scores of research studies involving thousands of organizations. In other words, there is solid evidence backing it up.

The Marketing Mix

Leveraging resources and capabilities to create desirable products and services is important, but customers must still be convinced to purchase these goods and services. The **marketing mix**⁹—also known as the four Ps of marketing—provides important insights into how to make this happen.

One early master of the marketing mix was circus impresario P. T. Barnum, who is famous in part for his claim that "there's a sucker born every minute." The real purpose of the marketing mix is not to trick customers but rather to pro-

^{8.} Distinctive competence: A set of activities that an organization performs especially well.


^{9.} Marketing mix: The four Ps (product, price, place, and promotion) that firms use to offer customers a coherent and persuasive message.

Much like a baker mixes together ingredients to create a delicious cake, executives need to blend together various ways to appeal to customers. As one of the most famous business "recipes," the marketing mix suggests four factors that need to work together in order for a firm to achieve superior performance. The four Ps of the marketing mix are illustrated below using Duff Goldman's custom cake shop, Charm City Cakes.



A firm's *product* is what it sells to customers. The unique cakes offered by Duff have included replicas of Radio City Music Hall and the Hubble space telescope.

The *price* of a good or service should provide a good match with the value offered. While a grocery store's cake might sell for \$30 or less, the uniqueness of Duff's cakes allows him to charge upwards of \$1,000 per cake.





Place can refer to a physical purchase point as well as a distribution channel. The location of Charm City Cakes is itself unique—a converted church. This adds to the hip image Duff tries to project.

Promotion consists of the communications used to market a product, including advertising, public relations, and other forms of direct and indirect selling. Duff's popular show on The Food Network, Ace of Cakes, spread Duff's fame and extended the reach of his cake shop dramatically.



Figure 4.6 The Marketing Mix

vide a strong alignment among the four Ps (product, price, place, and promotion) to offer customers a coherent and persuasive message (Figure 4.6 "The Marketing Mix").

A firm's **product**¹⁰ is what it sells to customers. WestJet sells, of course, airplane flights. The airline tries to set its flights apart from those of other airlines by making flying fun. This can include, for example, flight attendants offering preflight instructions in rap or humorously, as seen on YouTube videos. The **price**¹¹ of a good or service should provide a good match with the value offered. Throughout its history, WestJet has usually charged lower airfares than its rivals,

- 10. Product: Goods and services a firm sells to customers.
- 11. **Price:** The amount firms charge for their goods or services.

typically forcing other competitors to match WestJet's price. **Place** ¹² can refer to a physical purchase point as well as a distribution channel. Southwest has generally operated in cities that are not served by many airlines, and WestJet often uses secondary airports in major cities. This has allowed the firm to get favorable lease rates at airports and has helped it create customer loyalty among passengers who are thankful to have increased competition in air travel.

Finally, **promotion**¹³ consists of the communications used to market a product, including advertising, public relations, and other forms of direct and indirect selling. Southwest is known for its clever advertising. In a television advertising campaign, for example, Southwest lampooned the baggage fees charged by most other airlines while highlighting its more customer-friendly approach to checked luggage. Given the consistent theme of providing a good value plus an element of fun to passengers that is developed across the elements of the marketing mix, it is no surprise that Southwest and WestJet have been so successful within a very challenging industry.

Key Takeaway

Resource-based theory suggests that resources that are valuable, rare, difficult to imitate, and
nonsubstitutable best position a firm for long-term success. These strategic resources can provide the
foundation to develop firm capabilities that can lead to superior performance over time. Capabilities
are needed to bundle, manage, and otherwise exploit resources in a manner that provides value added
to customers and creates advantages over competitors.

Exercises

- 1. Does your favorite restaurant have the four qualities of resources that lead to success as articulated by resource-based theory?
- 2. If you were hired by your college or university to market your athletic department, what element of the marketing mix would you focus on first and why?
- 3. What other classic stories or fables could be applied to discuss the importance of firm resources and superior performance?

References

Barney, J. B. (1991). Firm resources and sustained competitive advantage. Journal of Management, 17, 99-120.

Box Office Mojo. (2014). *Pixar Total Grosses*. Retrieved from http://www.boxofficemojo.com/franchises/chart/?view=main&id=pixar.htm&sort=gross&order=ASC&p=.htm

Chi, T. (1994). Trading in strategic resources: Necessary conditions, transaction cost problems, and choice of exchange structure. *Strategic Management Journal*, 15(4), 271–290.

- 12. Place: A physical purchase point as well as a distribution channel.
- 13. Promotion: The communications used to market a product, including advertising, public relations, and other forms of direct and indirect selling.



Figure~4.7: Few~executives~in~history~have~had~the~marketing~savvy~of~P.~T.~Barnum.

Lee, A. (2013). *Disney and Pixar – Synergy Strategies*. Retrieved from http://alexyllee.wordpress.com/2013/02/21/disney-and-pixar-synergy-strategies/

Selznick, P. (1949). TVA and the grass roots. Berkeley, CA: University of California Press.

Selznick, P. (1952). The organizational weapon. New York, NY: McGraw-Hill.

Selznick, P. (1957). Leadership in administration. New York: Harper

Shaughnessy, H. (2013). *Apple Remains World's Most Admired Company, Followed by Google and Amazon*. Retrieved from http://www.forbes.com/sites/haydnshaughnessy/2013/02/28/apple-remains-worlds-most-admired-followed-by-google-and-amazon/

Szalai, G. (2011). *Disney: 'Pirates of the Caribbean' Merchandise Has Made \$1.6B in Sales*. Retrieved from http://www.hollywoodreporter.com/news/disney-pirates-caribbean-merchandise-16b-95393

Intellectual Property

Learning Objectives

- 1. Define the four major types of intellectual property.
- 2. Be able to provide examples of each intellectual property type.
- 3. Understand how intellectual property can be a valuable resource for firms.

Defining Intellectual Property

The inability of competitors to imitate a strategic resource is a key to leveraging the resource to achieve long–term competitive advantages. Companies are clever, and effective imitation is often very possible. But resources that involve intellectual property reduce or even eliminate this risk. As a result, developing intellectual property is important to many organizations.

Intellectual property¹ is the legal rights that result from intellectual activity in the industrial, scientific, literary, and artistic fields (Canadian Intellectual Property Office, 2014).

The four main types of intellectual property are patents, trademarks, copyrights, and trade secrets (Figure 4.8 "Types of Intellectual Property"). If a piece of intellectual property is valuable, rare, and nonsubstitutable, it can also constitute a strategic resource. Even if a piece of intellectual property does not meet all four criteria as a strategic resource, it can be bundled with other resources and activities to create a strategic-level resource.

A variety of formal and informal methods are available to protect a firm's intellectual property from imitation by rivals. Some forms of intellectual property are best protected by legal means, while defending others depends on surrounding them in secrecy. For example, KFC's secret blend of eleven herbs and spices is famous for being a trade secret. This can be contrasted with WestJet Airlines' well-known culture, which rivals are free to attempt to copy if they wish. WestJet's culture thus is not intellectual property, although some of its complements such as WestJet's logo and unique color schemes are.

Patents

Patents² are legal decrees that protect inventions from direct imitation for a limited period of time (Figure 4.9 "Patents"). In Canada, a patent is a right, granted by government, to exclude others from making, using, or selling your invention for twenty years after the patent application is filed. Obtaining a patent involves navigating a challenging process. To earn a patent from the Canadian Intellectual Property Office, there are three basic criteria for patentability:

- 1. **Intellectual property:** The legal rights that result from intellectual activity in the industrial, scientific, literary, and artistic fields (Canadian Intellectual Property Office, 2014).
 - 2. Patent: Legal decree that protects inventions from direct imitation for a limited period of time.

The term **intellectual property** refers to creations of the mind, such as inventions, artistic products, and symbols. Some forms of intellectual property are protected by law while others can best be defended by surrounding them in secrecy.



Patents protect inventions from direct imitation for a limited period of time. Within the pharmaceutical industry, patents protect the new drugs created by firms such as Merck and Pfizer for up to twenty years. If a new drug gains acceptance in the market, its patent creates a window of opportunity for the patent holder to enjoy excellent profits.

Trademarks are phrases, pictures, names, or symbols used to identify a particular organization. McDonald's golden arches, the phrase "Intel Inside," and the brand name Old Navy are examples of trademarks.





Copyrights provide exclusive rights to the creators of original artistic works such as books, movies, songs, and screenplays. Sometimes copyrights are sold and licensed. The late pop star Michael Jackson bought the rights to The Beatles' music catalog and later licensed songs to Target and other companies for use in television advertisements.

Trade secrets refer to formulas, practices, and designs that are central to a firm's business and that remain unknown to competitors. One famous example is the blend of eleven herbs and spices used in KFC's original recipe chicken. KFC protects this secret by having multiple suppliers each produce a portion of the herb and spice blend; no one supplier knows the full recipe.



Figure 4.8 Types of Intellectual Property

- 1. The invention must show *novelty* (be the first in the world).
- 2. It must show *utility* (be functional and operative).
- 3. It must show inventive *ingenuity* and not be obvious to someone skilled in that area.




Figure 4.9 Patents

A patent is granted only for the physical embodiment of an idea (for example, the description of a door lock) or for a process that produces something tangible or can be sold. You cannot patent a scientific principle, an abstract theorem, an idea, some methods of doing business, or a computer program per se. Once an invention is patented in Canada, exclusive rights are granted to the patent holder as defined in the Patent Act (Government of Canada, 1985). Any interference with the patent holder's "full enjoyment of the monopoly granted by the patent" is considered a patent infringement (CanLII, 2004).

You may obtain a patent for an improvement to an existing invention, but keep in mind that the original patent may still be in force. If this is the case, manufacturing or marketing the product with your improvement would probably be an infringement. This situation is often resolved by agreement between the patentees to grant licences to each other.

In 1986, Windsurfing International Inc. v. Trilantic Corp. dealt with a manufacturer selling the unassembled components of a patented sailboard (1986). In the court's decision, it was stated:

Without assembly there can be no purpose in a purchaser buying the unassembled parts since, unassembled, they cannot be used for the purpose for which they are purchased, that is, to sail. To suggest that a patent infringement suit can be successfully avoided by selling parts as components of a kit in contradistinction to their sale assembled is, in my view, errant nonsense.

-Windsurfing International Inc. v. Trilantic Corp. (1986), 8 C.P.R. (3d) 241

One alternative is to maintain the innovation as a trade secret. This can be very cost-effective protection and, unlike a patent, can last indefinitely. However, once the secret is out, the protection is completely lost. As well, trade-secret protection gives you no rights against third parties who independently discover the same invention and patent it.

Patenting an invention is important because patents can protect and generate enormous profits. Imagine, for example, the potential for lost profits if the Slinky had not been patented. Shipyard engineer Richard James came up with the idea

for the Slinky by accident in 1943 while he was trying to create springs for use in ship instruments. When James accidentally tipped over one of his springs, he noticed that it moved downhill in a captivating way. James spent his free time perfecting the Slinky and then applied for a patent in 1946. As noted above, in 1966 the patent expired, and anyone can now use this invention. To date, more than 300 million Slinkys have been sold by the company that Richard James and his wife Betty created.



Figure 4.10: Patenting inventions such as the Slinky helps ensure that the invention is protected from imitation.

Trademarks

Trademarks³ are a word (or words), a design, or a combination of these used to identify the goods or services of one person or organization (Figure 4.11 "Trademarks"). Trademarks are important because they help an organization stand out and build an identity in the marketplace. Some trademarks are so iconic that almost all consumers recognize them, including McDonald's golden arches, the Nike swoosh, and Apple's outline of an apple.

Other trademarks help rising companies carve out a unique niche for themselves. For example, French shoe designer Christian Louboutin has trademarked the signature red sole of his designer shoes. Because these shoes sell for many hundreds of dollars at upscale retailers, competitors would love to copy that look. Thus, legally protecting the distinctive red sole from imitation helps preserve Louboutin's profits. It should be noted that although the average consumer might not be able to identify the specific shade of red that was granted a trademark, a similar, but different, red color used in shoe soles was deemed not to be a trademark infringement.

^{3.} Trademark: A word (or words), a design, or a combination of these used to identify the goods or services of one person or organization.




Figure 4.11: Trademarks

Trademarks are important to colleges and universities. Schools earn tremendous sums of money through royalties on T-shirts, sweatshirts, hats, backpacks, and other consumer goods sporting their names and logos. On any given day, there are probably several students in your class wearing one or more pieces of clothing featuring your school's insignia; your school benefits every time items like this are sold.

Schools' trademarks are easy to counterfeit, however, and the sales of counterfeit goods take money away from colleges and universities. Counterfeit products are often inferior in quality and may even pose a potential health or safety hazard to the consumer. Not surprisingly, many schools and other entities fight to protect their trademarks, including educating consumers. The Vancouver Canucks website (and those of many other national sports teams) features a section called "Fight the Fake" that includes tips on ways to spot counterfeit products in order to promote the authorized version and protect one of its sources of revenue (NHL.com, 2014).



Figure 4.12: Fashionistas instantly recognize the trademark red sole of Christian Louboutin's high-end shoes.

Copyrights

Copyrights⁴ provide exclusive rights to the creators of original artistic works such as books, movies, songs, and screen-plays (Figure 4.13 "Copyrights"). Unlike patents that are only enforceable for 20 years, copyright exists for the duration of author's lifetime plus an additional 50 years.

Sometimes copyrights are sold and licensed. In the late 1960s, Buick thought it had an agreement in place to license the number one hit "Light My Fire" for a television advertisement from The Doors until the band's volatile lead singer Jim Morrison loudly protested what he saw as mistreating a work of art. Classic rock by The Beatles has been used in television ads in recent years. After the late pop star Michael Jackson bought the rights to the band's music catalog, he licensed songs to Target and other companies. Some devoted music fans consider such ads to be abominations, perhaps proving the merit of Morrison's protest decades ago.

Over time, **piracy** has become a huge issue for the owners of copyrighted works. In China, millions of pirated DVDs are sold each year, and music piracy is estimated to account for at least 95 percent of music sales. This piracy deprives movie studios, record labels, and artists of millions of dollars in potential royalties. In response to the damage piracy has caused, the Canadian and U.S. governments have pressed their Chinese counterpart and other national governments to better enforce copyrights.

^{4.} Copyright: Provides exclusive rights to the creators of original artistic works such as books, movies, songs, and screenplays.

^{5.} Piracy: Theft of trademark or copyrighted material.




Figure 4.13 Copyrights

Trade Secrets

The definition of a trade secret can vary from one jurisdiction to another. In general, it is information that provides a business advantage over a competitor and is subject to reasonable efforts to maintain its secrecy. Trade secrets can be formulas, practices, designs, patterns, data compilations, devices or instruments, processes, etc. Sometimes a trade secret can be protected contractually through certain legal concepts and statutes.

Trade secrets cover a very wide variety of items, contained or embodied in, but not limited to, a formula, pattern, plan, compilation, computer program, method, technique, process, product, device or mechanism; it may be information of any sort; an idea of a scientific nature, or of a literary nature. Trade secrets grant an economical advantage to the business and improve its value (Turner, 1962). Additionally, there must be some element of secrecy. Matters of public knowledge or of general knowledge in an industry cannot be the subject matter of a trade secret (Vaver, 1981) (Figure 4.15 "Trade Secrets").

Some trade secrets have become legendary, perhaps because a mystique arises around the unknown. One famous example is the secret blend of eleven herbs and spices used in KFC's original recipe chicken. KFC protects this secret by having multiple suppliers each produce a portion of the herb and spice blend; no one supplier knows the full recipe. Similarly, Coca-Cola's flavor mix is also shrouded in mystery. In 2006, Pepsi was approached by shady individuals who



Figure 4.14: He looks calm here, but the licensing of a copyrighted song for a car commercial enraged rock legend Jim Morrison.




Figure 4.15 Trade Secrets

were offering a chance to buy a stolen copy of Coca-Cola's secret recipe. Pepsi wisely refused. An FBI sting was used to bring the thieves to justice. The soft-drink industry has other secrets too. Dr Pepper's recipe remains unknown outside the company. Although Coke's formula has been the subject of greater speculation, Dr Pepper is actually the original secret soft drink; it was created a year before Coca-Cola.



Figure 4.16: The recipe for Dr Pepper is a secret dating back to the 1880s.

Key Takeaway

• Intellectual property can serve as a strategic resource for organizations. While some sources of intellectual property such as patents, trademarks, and copyrights can receive special legal protection, trade secrets provide competitive advantages by simply staying hidden from competitors.

Exercises

- 1. What designs for your college or university are protected by trademarks?
- 2. What type of intellectual property provides the most protection for firms?
- 3. Why would a firm protect a resource through trade secret rather than by a formal patent?

References

Cameron, Donald M. (1977). Windsurfing International Inc. v. Trilantic Corp. (1986), 8 C.P.R. (3d) 241. Retrieved from http://www.jurisdiction.com/windsuca.htm

Canadian Intellectual Property Office. (2014). What Is Intellectual Property? Retrieved from http://www.cipo.ic.gc.ca/eic/site/cipointernet-internetopic.nsf/eng/Home

CanLII. (2004). *Monsanto Canada Inc. v. Schmeiser, 2004* SCC 34, [2004] 1 SCR 902. Retrieved from http://www.canlii.org/en/ca/scc/doc/2004/2004scc34/2004scc34.html

Government of Canada. (1985). Patent Act. Retrieved from http://laws-lois.justice.gc.ca/eng/acts/P-4/section-42.html

NHL.com. (2014). Vancouver Canucks. Fight the Fake. Retrieved from http://canucks.nhl.com/club/page.htm?id=66864

Turner, A. (1962). The Law of Trade Secrets. London: Sweet & Maxwell

Vaver, D. (1981). Civil Liability for Taking or Using Trade Secrets in Canada. The Canadian Business Law Journal.

Ward, C. (2009, October 8). OU works to prevent trademark infringement. *The Oklahoma Daily*. Retrieved from http://www.oudaily.com/news/2009/oct/08/ou-works-prevent-trademark-infringement

Value Chain

Learning Objectives

- 1. Define the primary activities of the value chain.
- 2. Know the different support activities within the value chain.
- 3. Be able to apply the value chain to an organization of your choosing.
- 4. Understand the difference between a value chain and supply chain.

Elements of the Value Chain

When executives choose strategies, an organization's resources and capabilities should be examined alongside consideration of its **value chain.**² A value chain charts the path by which products and services are created and eventually sold to customers (Porter, 1985

The term *value chain* reflects the fact that, as each step of this path is completed, the product becomes more valuable than it was at the previous step (Figure 4.17 "Adding Value within a Value Chain"). Within the lumber business, for example, value is added when a tree is transformed into usable wooden boards; the boards created from a tree can be sold for more money than the price of the tree.

Value chains include both primary and secondary activities. Primary activities are actions directly involved in the creation and distribution of goods and services. Consider a simple illustrative example: doughnut shops. Doughnut shops transform basic commodity products such as flour, sugar, butter, and grease into delectable treats. Value is added through this process because consumers are willing to pay much more for doughnuts than they would be willing to pay for the underlying ingredients.

There are five primary activities.

Inbound logistics refers to the arrival of raw materials. Although doughnuts are seen by most consumers as notoriously unhealthy, the Doughnut Plant in New York City has carved out a unique niche for itself by obtaining organic ingredients from a local farmer's market.

Operations centers on the production process of a good or service.

Outbound logistics tracks the movement of a finished product to customers. One of Southwest Airlines' unique capabilities is moving passengers more quickly than its rivals. This advantage in operations is based in part on South-

^{1.} This section of the chapter is adapted from Ketchen, D. J., Rebarick, W., Hult, G. T., & Meyer, D. 2008. Best value supply chains: A key competitive weapon for the 21st century. Business Horizons. 51, 235–243.

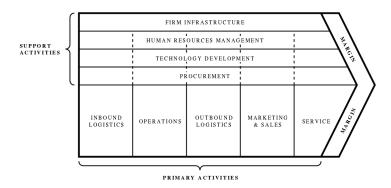
^{2.} Value chain: A tool that charts the path by which inputs, including employees, create products and services for sale to clients & customers.

support activities in the value chain can add value for doughnut shops. Primary activities involve the creation and distribution of goods and services. A healthy doughnut? Not really, but the **inbound logistics** of organic ingredients from a local farmer's market makes the Donut Plant in New York City unique. Operations at the Coffee an' Donut Shop in Westport, Connecticut, rely on a secret doughnut recipe. Former US President Bill Clinton had the doughnuts shipped to the White House regularly. Voodoo Donuts in Portland, Oregon, uses a van as part of its **outbound logistics**. The van takes their unique offerings such as a bacon-maple doughnut far beyond their store Marketing and sales for Randy's Donuts in Inglewood, California, is aided by an attention-grabbing building. What is a "dirty snowball"? Helping customers understand their unique menu is an important service offered by Voodoo Donuts' staff. Support activities are important supplementary aids to primary activities. As an example of firm infrastructure, the explosive growth of Tim Hortons under Ron Joyce's leadership led Canada to have the highest per-capita consumption of doughnuts in the world. A key human resource management issue for all doughnut shops is ensuring that a friendly face greets each customer. The conveyor belt used by Krispy Kreme is a **technology** that creates efficiency and a visual enticement for potential customers.

Doughnut shops buy commodity products (such as flour and grease) and transform them into delectable treats. Consumers are willing to pay much more for doughnuts than they would for flour and grease. Below we illustrate how primary and

Figure 4.17 Adding Value within a Value Chain

buy supplies in bulk.



Large chains such as Tim Horton's enjoy low prices in their procurement process because they

Figure 4.18: The Value Chain.

west's reliance on one type of airplane (which speeds maintenance) and its avoidance of advance seat assignments (which accelerates the passenger boarding process) and boarding from both front and rear of the airplane.

Attracting potential customers and convincing them to make purchases is the domain of **marketing and sales**. For example, people cannot help but notice Randy's Donuts in Inglewood, California, because the building has a giant doughnut on top of it. Finally, service.

Service focuses on the extent to which a firm provides assistance to its customers. Voodoo Donuts in Portland, Oregon, has developed a clever website (voodoodoughnut.com) that helps customers understand their uniquely named products, such as the Voodoo Doll, the Texas Challenge, the Memphis Mafia, and the Dirty Snowball.

Support or secondary activities are all the actions not directly involved in the evolution of a product, but instead provides important underlying support for a primary activity. There are four main forms of support activities for most manufacturers.

Firm infrastructure refers to how the firm is organized and led by executives. The effects of this organizing and leadership can be profound. For example, Ron Joyce's leadership of Canadian doughnut shop chain Tim Hortons was so successful that Canadians consume more doughnuts per person than all other countries. In terms of resource-based theory, Joyce's leadership was clearly a valuable and rare resource that helped his firm prosper.

Also important is **human resource management** which includes activities involved in recruiting, training, and compensating employees. A recent research study used data from more than 12,000 organizations to demonstrate that how the level of knowledge, skills, and abilities of a firm's employees can act as a strategic resource and strongly influence the firm's performance (Crook et al., 2011). Certainly, the unique level of dedication demonstrated by employees at WestJet has contributed to that firm's excellent performance over several decades.

Technology – The use of electronic devices, computer systems, and telecommunications to support primary activities. Although doughnut making is not a high-tech business, technology plays a variety of roles for doughnut shops, such as allowing customers to use debit cards, just in time delivery systems, online ordering, and supply management systems.

Procurement – The process of negotiating for and purchasing raw materials. Large doughnut chains such as Tim Hortons can gain cost advantages over their smaller rivals by purchasing flour, sugar, and other ingredients in bulk. Meanwhile, WestJet has gained an advantage over its rivals by using futures contracts within its procurement process to minimize the effects of rising fuel prices.

From the Value Chain to Best Value Supply Chains

"Time is money!" warns a famous saying. This simple yet profound statement suggests that organizations that quickly complete their work will enjoy greater profits, while slower-moving firms will suffer. The belief that time is money has encouraged the modern emphasis on supply chain management. A **supply chain** is a system of people, activities, information, and resources involved in creating a product and moving it to the customer. A supply chain is a broader concept than a value chain; the latter refers to activities within one firm, while the former captures the entire process of creating and distributing a product, often across several firms.

Competition in the 21st century requires an approach that considers the supply chain concept in tandem with the value-creation process within a firm: **best value supply chains**⁵. These chains do not fixate on speed or on any other single metric. Instead, relative to their peers, best value supply chains focus on the total value added to the customer.

Creating best value supply chains requires four components. The first is **strategic supply chain management** —the use of supply chains as a means to create competitive advantages and enhance firm performance. Such an approach contradicts the popular wisdom centered on the need to maximize speed. Instead, there is recognition that the fastest chain may not satisfy customers' needs. Best value supply chains strive to excel along four measures. **Speed (or "cycle**"

- 3. **Firm infrastructure:** How the firm is organized and led by executives.
- 4. Supply chain: A system of people, activities, information, and resources involved in creating a product and moving it to the customer.
- 5. Best value supply chains: Supply chains that focus on the total value added to the customer as opposed to individual outcomes, such as speed or cost.
- 6. Strategic supply chain management: The use of supply chains as a means to create competitive advantages and enhance firm performance.

time")⁷ is the time duration from initiation to completion of the production and distribution process. **Quality**⁸ refers to the relative reliability of supply chain activities. Supply chains' efforts at managing **cost**⁹ involve enhancing value by either reducing expenses or increasing customer benefits for the same cost level. **Flexibility** ¹⁰ refers to a supply chain's responsiveness to changes in customers' needs. Through balancing these four metrics, best value supply chains attempt to provide the highest level of total value added.

The value of strategic supply chain management is reflected in how firms such as Walmart have used their supply chains as competitive weapons to gain advantages over peers. Walmart excels in terms of speed and cost by locating all domestic stores within one day's drive of a warehouse while owning a trucking fleet. This creates distribution speed and economies of scale that competitors simply cannot match. When Kmart's executives decided in the late 1990s to compete head-to-head with Walmart on price, Walmart's sophisticated logistics system enabled it to easily withstand the price war. Unable to match its rival's speed and costs, Kmart soon plunged into bankruptcy. Walmart's supply chains also possess strong quality and flexibility. When Hurricane Katrina devastated the Gulf Coast in 2005, Walmart used not only its warehouses and trucks but also its satellite technology, radio frequency identification (RFID), and global positioning systems to quickly divert assets to affected areas. The result was that Walmart emerged as the first responder in many towns and provided essentials such as drinking water faster than local and federal governments could.

Meanwhile, failing to manage a supply chain effectively causes serious harm. For example, in 2003 Motorola was unable to meet demand for its new camera phones because it did not have enough lenses available. Also, firms whose supply chains were centered in the Port of Los Angeles collectively lost more than \$2 billion a day during a 2002 workers' strike. In terms of stock price, firms' market value erodes by an average of 10 percent following the announcement of a major supply chain problem.

The second component is **agility**, ¹¹ the supply chain's relative capacity to act rapidly in response to dramatic changes in supply and demand (Lee, 2004). Agility can be achieved using buffers. Excess capacity, inventory, and management information systems all provide buffers that better enable a best value supply chain to service and to be more responsive to its customers. Rapid improvements and decreased costs in deploying information systems have enabled supply chains in recent years to reduce inventory as a buffer. Much popular thinking depicts inventory reduction as a goal in and of itself. However, this cannot occur without corresponding increases in buffer capacity elsewhere in the chain, or performance will suffer. A best value supply chain seeks to optimize the total costs of all buffers used. The costs of deploying each buffer differs across industries; therefore, no solution that works for one company can be directly applied to another in a different industry without adaptation.

Agility in a supply chain can also be improved and achieved by colocating with the customer. This arrangement creates an information flow that cannot be duplicated through other methods. Daily face-to-face contact for supply chain personnel enables quicker response times to customer demands due to the speed at which information can travel back and forth between the parties. Again, this buffer of increased and improved information flows comes at an expense, so executives seeking to build a best value supply chain will investigate the opportunity and determine whether this action optimizes total costs.

Adaptability ¹² refers to a willingness and capacity to reshape supply chains when necessary. Generally, creating one supply chain for a customer is desired because this helps minimize costs. Adaptable firms realize that this is not always a best value solution, however. For example, in the defense industry, the U.S. Army requires one class of weapon simulators to be repaired within eight hours, while another class of items can be repaired and returned within one month. To service these varying requirements efficiently and effectively, Computer Science Corporation (the firm whose supply chains maintain the equipment) must devise adaptable supply chains. In this case, spare parts inventory is positioned in proximity to the class of simulators requiring quick turnaround, while the less-time-sensitive devices are sent to a

- 7. Speed (cycle time): The time duration from initiation to completion of the production and distribution process.
- 8. Quality: The relative reliability of supply chain activities.
- 9. Cost: The price paid for supply chain inputs.
- 10. Flexibility: A supply chain's responsiveness to changes in customers' needs.
- 11. Agility: The supply chain's relative capacity to act rapidly in response to dramatic changes in supply and demand.
- 12. Adaptability: A willingness and capacity to reshape supply chains when necessary.

centralized repair facility. This supply chain configuration allows Computer Science Corporation to satisfy customer demands while avoiding the excess costs that would be involved in localizing all repair activities.

In situations in which the interests of one firm in the chain and the chain as a whole conflict, most executives will choose an option that benefits their firm. This creates a need for alignment among chain members. **Alignment**¹³ refers to creating consistency in the interests of all participants in a supply chain. In many situations, this can be accomplished through carefully writing incentives into contracts. Collaborative forecasting with suppliers and customers can also help build alignment. Taking the time to sit together with participants in the supply chain to agree on anticipated business levels permits shared understanding and rapid information transfers between parties. This is particularly valuable when customer demand is uncertain, such as in the retail industry (Ketchen et al., 2008).

Key Takeaway

• The value chain provides a useful tool for managers to examine systematically where value may be added to their organizations. This tool is useful in that it examines key elements in the production of a good or service, as well as areas in which value may be added in support of those primary activities.

Exercises

- 1. If you were hired as a consultant for your university, what specific element of the value chain would you seek to improve first?
- 2. What local business in your town could be improved most dramatically by applying the value chain? Would improvements of primary or support activities help to improve this firm most? Could knowledge of strategic supply chain management add further value to this firm?

References

Crook, T. R., Todd, S. Y., Combs, J. G., Woehr, D. J., & Ketchen, D. J. (2011). Does human capital matter? A meta-analysis of the relationship between human capital and firm performance concluded that there is a strong positive correlation. *Journal of Applied Psychology*, *96*(3), 443–456.

Lee, H. L. (2004, October). The triple-A supply chain. *Harvard Business Review*, 83, 102–112.

Porter, M. E. 1985. Competitive advantage: Creating and sustaining superior performance. New York, NY: Free Press.

Ketchen, D. J., Rebarick, W., Hult, G. T., & Meyer, D. 2008. Best value supply chains: A key competitive weapon for the 21st century. *Business Horizons*, *51*, 235–243.

^{13.} Alignment: Creating consistency in the interests of all participants in a supply chain.

Beyond Resource-Based Theory: Other Views on Firm Performance

Learning Objectives

- 1. Be able to discuss other theories about firm success and failure beyond resource-based theory.
- 2. Be able to apply different theories to help explain competition in different industries.

Although resource-based theory stands as perhaps the most popular explanation of why some organizations prosper while others do not, several other theories are popular. **Enactment**¹ treats executives as the masters of their domains. Enactment contends that an organization can, at least in part, create an environment for itself that is beneficial to the organization. This is accomplished by putting strategies in place that reshape competitive conditions in a favorable way (Figure 4.19 "Other Theories about Firm Performance").

By the 1990s, Microsoft had been so successful at reshaping the software industry to its benefit that the firm was the subject of a lengthy antitrust investigation by the federal government. More recently, Apple has been able to reshape its environment by introducing innovative products such as the iPhone and the iPad that transcend the traditional boundaries between the cell phone, digital camera, music player, and computer businesses. No airline has ever been able to enact the environment, however, perhaps because the airline industry is so fragmented.

Environmental determinism offers a completely opposite view from enactment on why some firms succeed and others fail. Environmental determinism views organizations much like biological theories view animals—organizations (and animals) are very limited in their ability to adapt to the conditions around them. Thus just as harsh environmental changes are believed to have made dinosaurs extinct, changes in the business environment can destroy organizations regardless of how clever and insightful executives are.

Until 1978, the U.S. federal government regulated the airline industry by dictating what routes each airline would fly and what prices it would charge. Once these controls were removed, airlines were subjected to a series of negative environmental trends, including recession, overcapacity in the industry, new entrants, fierce price competition, and fuel shortages. Perhaps not surprisingly, dozens of airlines were crushed by these conditions.

An old saying notes that "imitation is the sincerest form of flattery." This flattery is the focus of **institutional theory**. In particular, institutional theory centers on the extent to which firms copy one another's strategies. Consider, for example, fast-food hamburger restaurants. Innovations such as dollar menus and drive-through windows tend to be introduced by one firm and then duplicated by the others.

Airlines also seem to follow a "monkey see, monkey do" mentality. To build passenger loyalty, American Airlines was the first to introduce a frequent-flyer program called AAdvantage in 1981. After flying a certain number of miles on American flights, AAdvantage members were rewarded with a free flight. The idea was to increase passengers loyalty

- 1. **Enactment:** A theoretical perspective that contends that an organization can, at least in part, create an environment for itself that is beneficial to the organization by putting strategies in place that reshape competitive conditions in a favorable way.
- 2. Environmental determinism: A theoretical perspective that contends that organizations are limited in their ability to adapt to the conditions around them
- 3. Institutional theory: A theoretical perspective that describes the extent to which firms copy one another's strategies.




Figure 4.19 Other Theories about Firm Performance

so they would be less likely to shop around for the cheapest ticket. Ironically, AAdvantage turned out to be not much of an advantage at all. Many of American's rivals quickly developed their own frequent-flyer programs, and today most airlines reward frequent passengers. In recent years, ideas such as charging passengers to check their luggage and eliminating free food on flights have been copied by one airline after another. One 2010 idea that didn't catch on was the plan of Ireland's Ryanair to charge passengers one pound (~\$1.50) to use the bathroom on short-haul flights. Public opinion caused them to withdraw this idea!

Transaction cost economics⁴ centers on just one element of business activity: whether it is cheaper for a firm to make or buy the products that it needs. This is an important element, however, because choosing the more efficient option can enhance a firm's profits. Automakers such as Ford and General Motors face a wide variety of make-or-buy decisions because so many different parts are needed to build cars and trucks. Sometimes Ford and GM make these products, and other times they purchase them from outside suppliers. These firms' financial situations are improved when such decisions are made wisely and harmed when they are made poorly.

For example, airlines always buy (or rent) their airplanes. Large planes are generally bought from Boeing or Airbus, while modest-sized airliners are purchased from companies such as Canada's Bombardier and Brazil's Embraer. It would be simply too costly for an airline to pursue a **backward integration strategy**⁵ and enter the airplane manufacturing business. Insights such as these are powerful enough that the creator of transaction cost economics, Professor Oliver Williamson, was awarded a Nobel Prize in Economic Sciences in 2009.

- 4. Transaction cost economics: A theory that centers on whether it is cheaper for a firm to make or to buy the products that it needs.
- 5. Backward integration strategy: A strategy that involves a firm entering the business of one of its suppliers.

Each of these theories—enactment, environmental determinism, institutional theory, and transaction cost economics—is useful for understanding some situations and some important business decisions. Therefore, executives should keep these perspectives in mind as they attempt to lead their firms to greater levels of success. However, one important advantage that resource-based theory offers over the alternatives is that only resource-based theory does a good job of explaining firm performance across a wide variety of contexts. Thus resource-based theory offers the business point of view that has the strongest value for most executives.

Key Takeaway

• Although resource-based theory is the dominant perspective to predict performance in the strategic management field, other theories exist to explain firm behavior. In some industries, explanations provided by these theories can be very convincing.

Exercises

- 1. What theory of the firm do you think best explains competition in the fast-food industry?
- 2. What is an example of an industry in which institutional theory seems to explain the behavior of firms?

SWOT Analysis

Learning Objectives

- 1. Understand what SWOT analysis is.
- 2. Learn how SWOT analysis can help organizations and individuals, and its limitations.

Five forces analysis, from Chapter 3, examines the situation faced by the competitors in an industry. Strategic groups analysis narrows the focus by centering on subsets of these competitors whose strategies are similar. **SWOT analysis** takes an even narrower focus by centering on an individual firm. Specifically, SWOT analysis is a tool that considers a firm's **s**trengths and **w**eaknesses along with the **o**pportunities and **t**hreats that exist in the firm's environment (Figure 4.20 "SWOT").

Chess master Bruce Pandolfini has noted the similarities between business and chess. In both arenas, you must

understand your own abilities as well as your flaws. You must also know your opponents, try to anticipate their moves, and deal with considerable uncertainty. A very popular management tool that incorporates the idea of understanding the elements internal and external to the firm is SWOT (strengths, weaknesses, opportunities, and threats) analysis. Strengths and weaknesses are assessed by examining the firm, while opportunities and threats refer to external events and trends. These ideas can be applied to individuals too. Below we offer examples of each element of SWOT analysis for organizations and for individuals who are seeking employment. Strengths Organizational Example - Having high-Organizational Example – Dubious leadership levels of cash flow gives firms discretion to purchase new equipment if they wish to. and CEO scandals have plagued some corporations in recent years Individual Example – Strong technical and Individual Example – Poor communication language skills, as well as previous work experience, can help individuals rise above skills keep many job seekers from being hired into sales and supervisory positions. the competition Opportunities **Threats** Organizational Example - The high cost of Organizational Example - Concerns about soline creates opportunities for substitute worldwide pollution are a threat to oducts based on alternative energy source petroleum-based products Individual Example - The world economy is Individual Example - A tight job market increasingly services based, suggesting that individuals can enjoy more opportunities in poses challenges to new graduates. service firms

Figure 4.20 SWOT

1. **SWOT analysis:** A technique for understanding a firm's situation by considering its strengths and weaknesses, along with the opportunities and threats that exist in the firm's environment.

Executives using SWOT analysis compare these internal and external factors to generate ideas about how their firm might become more successful. In general, it is wise to focus on ideas that allow a firm to leverage its strengths, steer clear of or minimize its weaknesses, capitalize on opportunities, and protect itself against external threats. For example, untapped overseas market opportunities have presented potentially lucrative market opportunities to Subway. Meanwhile, Subway's strengths include a well-established brand name and a simple business format that can easily be adapted to other cultures. In considering the opportunities offered by overseas markets and Subway's strengths, it is not surprising that entering and expanding in different countries has been a key element of Subway's strategy in recent years. Indeed, Subway currently has operations in over 100 nations. Of course, other restaurant chains such as McDonald's and KFC also see this overseas opportunity, and are external threats to Subway's success (Wikipedia, 2014).

SWOT analysis is helpful to executives and managers, and is used within most organizations. Important cautions need to be offered about SWOT analysis, however. First, in laying out each of the four elements of SWOT, internal and external factors should not be confused with each other. Strengths and weaknesses are internal to the firm's environment: they are within the company. The external environment includes opportunities and threats in the business community outside the company. It is important not to list strengths as opportunities, for example, if executives are to succeed at matching internal and external concerns during the idea generation process.

Second, opportunities should not be confused with strategic moves designed to capitalize on these opportunities. In the case of Subway, it would be a mistake to list "entering new countries" as an opportunity. Instead, untapped markets are the opportunity presented to Subway, and entering those markets is a way for Subway to exploit the opportunity. Finally, and perhaps most important, the results of SWOT analysis should not be overemphasized. SWOT analysis is a relatively simple tool for understanding a firm's situation, which is inherently complex. As a result, SWOT is best viewed as a brainstorming technique for generating creative ideas, not as a rigorous method for selecting strategies. Thus the ideas produced by SWOT analysis offer a starting point for executives' efforts to craft strategies for their organization, not an ending point.

In addition to organizations, individuals can benefit from applying SWOT analysis to their personal situation. A college student who is approaching graduation, for example, could lay out his or her main strengths and weaknesses and the opportunities and threats presented by the environment. Suppose, for instance, that this person enjoys and is good at helping others (a strength) but also has a rather short attention span (a weakness). Meanwhile, opportunities to work at a rehabilitation center or to pursue an advanced degree are available. Our hypothetical student might be wise to pursue a job at the rehabilitation center (where her strength at helping others would be a powerful asset) rather than entering graduate school (where a lot of reading is required and her short attention span could undermine her studies).

Key Takeaway

Executives using SWOT analysis compare internal strengths and weaknesses with external
opportunities and threats to generate ideas about how their firm might become more successful. Ideas
that allow a firm to leverage its strengths, steer clear of or resolve its weaknesses, capitalize on
opportunities, and protect itself against threats are particularly helpful.

Exercises

- 1. What do each of the letters in SWOT represent?
- 2. What are your key strengths, and how might you build your own personal strategies for success around them?

References

Wikipedia. (2014). Subway (Restaurant). Retrieved from http://en.wikipedia.org/wiki/Subway_(restaurant)

Conclusion

This chapter has covered a number of key issues that executives face in managing resources and ensuring their firms remain competitive. Resource-based theory argues that firms will perform better when they assemble resources that are valuable, rare, difficult to imitate, and nonsubstitutable. When executives can successfully bundle organizational resources into unique capabilities, the firm is more likely to enjoy lasting success. Different forms of intellectual property—which include patents, trademarks, copyrights, and trade secrets—may also serve as strategic resources for firms. Examining a firm's resources can be aided by the value chain, a tool that systematically examines primary and secondary activities in the creation of a good or service and by a knowledge of supply chain management that examines the value added of multiple firms working together. While resource-based theory provides a dominant view for examining the determinants of firm success, other perspectives provide insight for understanding specific behaviors of firms within an industry. Finally, SWOT analysis is a simple but powerful technique for examining the interactions between factors internal and external to the firm.

Exercises

- 1. Divide your class into four or eight groups, depending on the size of the class. Each group should search for a patent tied to a successful product, as well as a patent associated with a product that was not a commercial hit. Were there resources tied to the successful organization that the poor performer did not seem to attain?
- 2. This chapter discussed WestJet Airlines. Based on your reading of the chapter, how well has WestJet done in bundling together the resources recommended by resource-based theory? What theoretical perspective best explains the competitive actions of most firms in the airline industry?
- 3. Conduct a SWOT analysis of your college or university. Based on your analysis, what one strategic move should your school make first, and why?

Attributions

Figure 4.1:

Southwest 737 At Burbank by Stuart Seeger (http://en.wikipedia.org/wiki/File:Southwest_737_At_Burbank.jpg) used under CC-BY license (https://creativecommons.org/licenses/by/2.0/)

Figure 4.2:

RAF-YYC (3865758102) by RAF-YYC (http://commons.wikimedia.org/wiki/File:RAF-YYC_(3865758102).jpg) used under CC-BY-SA license (http://creativecommons.org/licenses/by-sa/2.0/deed.en)

Figure 4.3

Westjet 737 approaching Las Vegas (2412776016) by Frank Kovalchek (http://commons.wikimedia.org/wiki/

File:Westjet_737_approaching_Las_Vegas_(2412776016).jpg) used under CC-BY license (http://creativecommons.org/licenses/by/2.0/deed.en)

Figure 4.4:

1911Handsglindemanfactory by Edward Lyman Bill (http://commons.wikimedia.org/wiki/ File:1911Handsglindemanfactory.jpg) is in the Public Domain (first); 20111409-OSEC-LSC-0010 - Flickr - USDAgov by U.S. Department of Agriculture (http://commons.wikimedia.org/wiki/File:20111409-OSEC-LSC-0010_-_Flickr_-_USDAgov.jpg) used under CC-BY license (http://creativecommons.org/licenses/by/2.0/deed.en) (second); Swiss Army Flinch (http://commons.wikimedia.org/wiki/ Wenger Opened 20050627 by Francis File:Swiss_Army_Knife_Wenger_Opened_20050627.jpg) is in the Public Domain (third)

Figure 4.6:

Beehive cake by Adventures of Pam & Frank (http://www.flickr.com/photos/adventurespf/2817730158/) used under CC-BY license (https://creativecommons.org/licenses/by/2.0/) (first); Fancy cake in the Covered Market – geograph.org.uk – 724440 by ceridwen (http://commons.wikimedia.org/wiki/File:Fancy_cake_in_the_Covered_Market__geograph.org.uk_-_724440.jpg) used under CC-BY-SA license (http://creativecommons.org/licenses/by-sa/2.0/deed.en) (second); Charm City Cakes by Fuzzy Gerdes (http://www.flickr.com/photos/fuzzy/3546581438/) used under CC-BY license (https://creativecommons.org/licenses/by/2.0/) (third); Duff goldman by Extended Image Photography (http://commons.wikimedia.org/wiki/File:Duff_goldman.jpg) (fourth)

Figure 4.7:

Barnum & Bailey clowns and geese2 by The Strobridge Litho. Co., Cincinnati & New York (http://en.wikipedia.org/wiki/File:Barnum_%26_Bailey_clowns_and_geese2.jpg) is in the Public Domain

Figure 4.8:

Medikamente by Würfel (http://commons.wikimedia.org/wiki/File:Medikamente.jpg) used under CC-BY-SA license (http://creativecommons.org/licenses/by-sa/3.0/deed.en) (first); Harlem Mickey Dz by Sam Smith (http://commons.wikimedia.org/wiki/File:Harlem_Micky_Dz.jpg) is in the Public Domain (second); The Fabs by United Press International (http://commons.wikimedia.org/wiki/File:The_Fabs.JPG) is in the Public Domain (third); KFC – Pressure-fried Chicken – Howrah 2014-03-23 9718 by Biswarup Ganguly (http://commons.wikimedia.org/wiki/File:KFC_-_Pressure-fried_Chicken_-_Howrah_2014-03-23_9718.JPG) used under CC-BY license (http://creativecommons.org/licenses/by/3.0/deed.en) (fourth)

Figure 4.9:

Patent Maschinenthermometer by Sikamarketing (http://commons.wikimedia.org/wiki/File:Patent_Maschinenthermometer.jpg) used under CC-BY-SA license (http://creativecommons.org/licenses/by-sa/3.0/deed.en) (first); Alexander Graham Bell by Moffett Studio (http://commons.wikimedia.org/wiki/File:Alexander_Graham_Bell.jpg) is in the Public Domain (second); Leonardo da Vinci (ur Svenska Familj-Journalen) by Svenska Familj-Journalen (http://commons.wikimedia.org/wiki/File:Leonardo_da_Vinci_(ur_Svenska_Familj-Journalen).png) is in the Public Domain (third); Lovastatin spacefill by SubDural12 (http://commons.wikimedia.org/wiki/File:Lovastatin_spacefill.png) is in the Public Domain (fourth)

Figure 4.10:

2006-02-04 Metal spiral by Roger McLassus (http://upload.wikimedia.org/wikipedia/commons/f/f3/2006-02-04_Metal_spiral.jpg) used under CC-BY-SA license (http://creativecommons.org/licenses/by-sa/3.0/deed.en) Figure 4.11:

Trademark-symbol by Wilinckx (http://en.wikipedia.org/wiki/File:Trademark-symbool.png) is in the Public Domain (first); 1.20.10HobokenBen&Jerry'sByLuigiNovi2 by Nightscream (http://wikimediafoundation.org/wiki/File:1.20.10HobokenBen%26Jerry%27sByLuigiNovi2.jpg) used under CC-BY license (http://creativecommons.org/licenses/by/3.0/deed.en) (second); Aspirine-1923 by Unknown (http://en.wikipedia.org/wiki/File:Aspirine-1923.jpg) is in the Public Domain (third); Burberry check by Helix84 (http://en.wikipedia.org/wiki/File:Burrbery_check.gif) is in the Public Domain (fourth)

Figure 4.12:

Louboutin altadama140 by Arroser (http://wikimediafoundation.org/wiki/File:Louboutin_altadama140.jpg) used under CC-BY-SA license (http://creativecommons.org/licenses/by-sa/3.0/deed.en)

Figure 4.13:

Clap Clapboard Blank by AgatheD (http://wikimediafoundation.org/wiki/File:Clap_Clapboard_Blank.jpg) used under CC-BY-SA license (http://creativecommons.org/licenses/by-sa/3.0/deed.en) (first); Copyright by Unknown (http://en.wikipedia.org/wiki/File:Copyright.svg) is in the Public Domain (second); EdisonPhonograph by Norman Bruderhofer (http://commons.wikimedia.org/wiki/File:EdisonPhonograph.jpg) used under CC-BY-SA license (http://creativecommons.org/licenses/by-sa/3.0/deed.en) (third); Newspaper advert copyright patent and trade mark by SasiSasi (http://en.wikipedia.org/wiki/File:Newspaper_advert_copyright_patent_and_trade_mark.jpg) is in the Public Domain (fourth); Girl with a Pearl Earring by Johannes Vermeer (http://en.wikipedia.org/wiki/File:Girl_with_a_Pearl_Earring.jpg) is in the Public Domain (fifth)

Figure 4.14:

The Doors in Copenhagen 1968 by Polfoto/Jan Persson (http://upload.wikimedia.org/wikipedia/commons/1/15/The_Doors_in_Copenhagen_1968.jpg) is in the Public Domain

Figure 4.15:

Doughnut by Angeldm (http://commons.wikimedia.org/wiki/File:Doughnut.jpg) used under CC-BY-SA license (http://creativecommons.org/licenses/by-sa/3.0/deed.en) (first); US-FBI-ShadedSeal by Federal Bureau of Investigation (http://commons.wikimedia.org/wiki/File:US-FBI-ShadedSeal.svg) is in the Public Domain (second); WD-40 Smart Straw by ZooFari (http://en.wikipedia.org/wiki/File:WD-40_Smart_Straw.JPG) used under CC-BY license (http://creativecommons.org/licenses/by/3.0/deed.en) (third); Zynga unleashed by ftchris (http://commons.wikimedia.org/wiki/File:Zynga_unleashed.jpg) used under CC-BY license (http://creativecommons.org/licenses/by/3.0/deed.en) (fourth); Sriracha by Glane23 sauce (http://commons.wikimedia.org/wiki/File:Sriracha_sauce.JPG) under license used CC-BY-SA (http://creativecommons.org/licenses/by-sa/3.0/deed.en) (fifth)

Figure 4.16:

Dr. Pepper by anyjazz65 (http://www.flickr.com/photos/49024304@N00/4262262427/sizes/l/in/photostream) used under CC-BY license (https://creativecommons.org/licenses/by/2.0/)

Figure 4.17:

Randy's donuts1 edit1 by Carol M. Highsmith (http://commons.wikimedia.org/wiki/File:Randy%27s_donuts1_edit1.jpg) is in the Public Domain

Figure 4.18:

Michael Porter's Value Chain by Denis Fadeev (http://commons.wikimedia.org/wiki/File:Michael_Porter%27s_Value_Chain.svg) used under C-BY-SA license (http://creativecommons.org/licenses/by-sa/3.0/deed.en)

Figure 4.19:

Air-to-air photo of a Sukhoi Superjet 100 (RA-97004) over Italy by Katsuhiko Tokunaga (http://commons.wikimedia.org/wiki/File:Air-to-air_photo_of_a_Sukhoi_Superjet_100_(RA-97004)_over_Italy.jpg) used under CC-BY-SA license (http://creativecommons.org/licenses/by-sa/2.0/deed.en)

Figure 4.20:

Opening chess position from black side by MichaelMaggs (http://commons.wikimedia.org/wiki/File:Opening_chess_position_from_black_side.jpg) used under CC-BY-SA license (http://creativecommons.org/licenses/by-sa/3.0/deed.en)

Chapter 5

Selecting Business-Level Strategies

Learning Objectives

After reading this chapter, you should be able to understand and answer the following questions:

- 1. Why is an examination of generic strategies valuable?
- 2. What are the four main generic strategies?
- 3. What is a best-cost strategy?
- 4. What does it mean to be "stuck in the middle"?

The Competition Takes Aim at Target

On January 13, 2011, Target Corporation announced its intentions to operate stores outside the United States for the first time. The plan called for Target to enter Canada by purchasing existing leases from a Canadian retailer (Zellers) and then opening 100 to 150 stores in 2013 and 2014 (Target, 2011). The chain already includes more than 1,700 stores in forty-nine states. Given the close physical and cultural ties between the United States and Canada, entering the Canadian market seemed to be a logical move for Target.

In addition to making its initial move beyond the United States, Target had several other sources of pride in 2013. The company claimed that 96 percent of American consumers recognized its signature logo, surpassing the percentages enjoyed by famous brands such as Apple and Nike. Target was ranked number 22 on *Fortune's* 2013 World's Most Admired Companies list, DiversityInc placed it at number 20 on its Top 50 Companies for Diversity list, and Fast Company named Target number 10 on its list of the 50 Most Innovative Companies.

However, entering the Canadian retail market has not gone as well for Target as they had hoped. By early 2014, their operating losses in Canada topped US\$1.52 billion since stores started opening in spring 2013. Also in early 2014, the company abruptly fired its Canadian president and its CEO. Sales at Canadian stores saw a huge year-on-year acceleration, jumping fourfold from the same time the previous year to \$393 million. But Target had only about one-fifth of its 124 Canadian stores open during that time, and there were complaints about low stock in the stores. A hugely embarrassing data breach compromised the credit card and personal information of millions of customers and exposed big security flaws. This had a negative impact on sales. However, Target said that revenues had rebounded shortly after the public disclosure (D'Innocenzio, 2014).

Concern also surrounded Target's possible vulnerability to competition within the retail industry. Perhaps the most tangible reflection of Target's upscale position among large retailers is the tendency of some customers to jokingly pronounce its name as if it were a French boutique: "Tar-zhay." Indeed, a variety of competitors seemed to be taking aim at Target. Retail chains such as Old Navy offer fashionable clothing at prices similar to Target's. Discounters like Winners offer designer clothing and chic household goods for prices that often are lower than Target's. Closeout stores such as Liquidation World and outlet stores offer a limited selection of electronics, apparel, and household goods but at deeply discounted prices. All these stores threaten to target the same Canadian customers Target is trying to attract.

Walmart was perhaps Target's most worrisome competitor. After some struggles in the 2000s, the mammoth retailer's performance was strong enough that it ranked well above Target on *Fortune*'s list of the World's Most Admired Compa-



Figure 5.1: As retail competition evolves, will Target be the arrow or the bull's-eye?

nies (eleventh vs. twenty-second). Walmart also was much bigger than Target. The resulting economies of scale meant that Walmart could undercut Target's prices anytime it desired. Just such a scenario had unfolded before. A few years ago, Walmart's victory in a price war over Kmart led the latter into bankruptcy.

One important difference between Kmart and Target is that Target is viewed by consumers as offering relatively high-quality goods. But this difference might not be enough to fully protect Target. Although Walmart's products tended to lack the chic appeal of Target's, Walmart had recently begun offering better, upscale products in an effort to expand its customer base. If Walmart executives choose to match Target's quality while charging lower prices, Target could find itself without a unique appeal for customers. As Target entered the Canadian market, the question remains: Will Target maintain its unique appeal or niche to customers or would the competitive arrows launched by Walmart and others force Target's executives to quiver?

References

D'Innocenzio, A. (2014). Target's Canadian Losses top \$1.5 Billion. *Huffington Post*. Retrieved from http://www.huffingtonpost.ca/2014/05/21/target-canada-loss_n_5364027.html?utm_hp_ref=target-canada

Target Corporation. (2011, January 13). Target Corporation to acquire interest in Canadian real estate from Zellers Inc., a subsidiary of Hudson's Bay Company, for C\$1.825 billion. Retrieved from http://pressroom.target.com/pr/news/target-corporation-to-acquire-real-estate.aspx

Understanding Business-Level Strategy through "Generic Strategies"

Learning Objectives

- 1. Understand the four primary generic strategies.
- 2. Know the two dimensions that are critical to defining business-level strategy.
- 3. Know the limitations of generic strategies.

Why Examine Generic Strategies?

Business-level strategy addresses the question of how a firm will compete in a particular industry (Figure 5.2 "Business-Level Strategies"). This seems to be a simple question on the surface, but it is actually quite complex. The reason is that there are a great many possible answers to this question. Consider, for example, the restaurants in your town or city. Chances are that you live fairly close to some combination of McDonald's, Earls, Boston Pizza, The Keg, and dozens of other national chains, and a variety of locally based eateries that have just one location. Each of these restaurants competes using a business model that is at least somewhat unique. When an executive in the restaurant industry analyzes her company and her rivals, she needs to avoid getting distracted by all the nuances of different firm's business-level strategies and losing sight of the big picture.

One solution is to think about business-level strategy in terms of generic strategies. A **generic strategy**¹ is a general way of positioning a firm within an industry. Focusing on one generic strategy allows executives to concentrate on the core elements of firms' business-level strategies and avoid competing in the markets better served by other generic strategies. The most popular set of generic strategies is based on the work of Professor Michael Porter of the Harvard Business School and subsequent researchers that have built on Porter's initial ideas (Porter, 1980).

According to Porter, two competitive dimensions are the keys to business-level strategy. The first dimension is a firm's source of competitive advantage: whether a firm seeks to gain an edge on rivals by keeping costs down or by offering something unique in the market. The second dimension is a firm's scope of operations: whether a firm tries to target customers in general or seeks to attract just a segment of customers. Four generic business-level strategies emerge from these decisions: (1) cost leadership, (2) differentiation, (3) focused cost leadership, and (4) focused differentiation. In rare cases, firms are able to offer both low prices and unique features that customers find desirable. These firms are following a best-cost strategy. Firms that are not able to offer low prices or appealing unique features are referred to as "stuck in the middle," where competition is greatest.

Understanding the differences that underlie generic strategies is important because different generic strategies offer considerably different value propositions to customers. A firm focusing on cost leadership will have a different value-chain configuration than a firm whose strategy focuses on differentiation. For example, marketing and sales for a differentiation strategy often requires extensive effort while some firms that follow cost leadership such as Denny's are

 $1. \textbf{ Generic strategy:} \ A \ general \ way \ of \ positioning \ a \ firm's \ business-level \ strategy \ within \ an \ industry.$




Figure 5.2 Business-Level Strategies

successful with limited marketing efforts. This chapter presents each generic strategy and the "recipe" generally associated with success when using that strategy. When firms follow these recipes, the result can be a strategy that leads to superior performance. But when firms fail to follow logical actions associated with each strategy, the result may be a value proposition configuration that is expensive to implement and does not satisfy enough customers to be viable.

Limitations of Generic Strategies

Examining business-level strategy in terms of generic strategies has limitations. Firms that follow a particular generic strategy tend to share certain features. For example, one way that cost leaders generally keep costs low is by not spending much on advertising. Not every cost leader, however, follows this path. While cost leaders such as Smitty's Restaurants spend very little on advertising, Walmart spends considerable money on print and television advertising despite following a cost leadership strategy. Thus, a firm may not match every characteristic that its generic strategy entails. Indeed, depending on the nature of a firm's industry, tweaking the recipe of a generic strategy may be essential to cooking up success.

Key Takeaway

• Business-level strategies examine how firms compete in a given industry. Firms derive such strategies by executives making decisions about whether their source of competitive advantage is based on price or differentiation and whether their scope of operations targets a broad or narrow market.

Exercises

- 1. What are examples of each generic business-level strategy in the apparel industry?
- 2. What are the limitations of examining firms in terms of generic strategies?
- 3. Create a new framework to examine generic strategies using different dimensions than the two offered by Porter's framework. What does your approach offer that Porter's does not?

References

Porter, M. E. 1980. Competitive strategy: Techniques for analyzing industries and competitors. New York, NY: Free Press; Williamson, P. J., & Zeng, M. 2009. Value-for-money strategies for recessionary times. Harvard Business Review, 87(3), 66–74.

Cost Leadership

Learning Objectives

- 1. Describe the nature of cost leadership.
- 2. Understand how economies of scale help contribute to a cost-leadership strategy.
- 3. Know the advantages and disadvantages of a cost-leadership strategy.

The Nature of the Cost-Leadership Strategy

It is tempting to think of cost leaders as companies that sell inferior, poor-quality goods and services for rock-bottom prices. The Yugo, for example, was an extremely unreliable car that was made in Eastern Europe and sold in the United States for about \$4,000 in the 1980s. Despite its attractive price tag, the Yugo was a dismal failure because the car was so poorly made that drivers simply could not depend on the car for transportation. Yugo exited North America in the early 1990s and closed down entirely in 2008.

In contrast to firms such as Yugo whose failure was inevitable, cost leaders can be very successful. A firm following a **cost leadership**¹ strategy offers products or services with acceptable quality and features to a broad set of customers at a low price (Figure 5.3 "Cost Leadership"). This combination of an appropriate price and value is sometimes referred to as a strong value proposition. Payless ShoeSource, for example, sells name-brand shoes at inexpensive prices. Its low-price strategy is communicated to customers through advertising slogans such as "Why pay more when you can Payless?" and "You could pay more, but why?"

Firms engaging in cost-leadership strategy seek to combine low per-unit profit with large sales to make a profit. Typically, but not always, they tend to market to a large population base or a niche with a high demand volume.

Perhaps the most famous cost leader is Walmart, which has used a cost-leadership strategy to become the largest company in the world. The firm's advertising slogans such as "Always Low Prices" and "Save Money. Live Better" communicate Walmart's emphasis on price slashing to potential customers. Meanwhile, Walmart has the broadest customer base of any firm in North America. Approximately 100 million of us visit a Walmart in a typical week (Zimmerman & Hudson, 2006). Incredibly, this means that roughly one-third of Americans are frequent Walmart customers. This huge customer base includes people from all demographic and social groups within society.

In 2014, Walmart faced stiff completion from dollar store chains coupled with growing competition from Amazon.com and Internet shopping as more and more people shop online. Walmart has been sharpening its focus on everyday low prices and further pushing that strategy abroad. Interestingly, Walmart's success has been somewhat limited in their international expansion efforts. Having exhausted the potential sales market for big-box stores, with over 90 percent of North Americans living within fifteen minutes of a Walmart, the company is planning to accelerate growth plans

1. Cost leadership: Generic strategy that offers products or services with acceptable quality and features to a broad set of customers at a low price.

Firms that compete based on price and target a broad target market are following a cost leadership strategy. Several examples of firms pursuing a cost leadership strategy are illustrated below.

IKEA is the cost leader in the furniture industry. IKEA has successfully combined low cost with good quality, and its "democratic designs" that balance function, quality, design, and price giving IKEA a competitive edge.

Payless ShoeSource is a discount retailer that sells inexpensive shoes for men, women, and children. Their advertising slogans such as "Why pay more when you can Payless?" and "You could pay more, but why?" consistently preach a low-price message.





Figure 5.3 Cost Leadership



Figure 5.4: Listeners of the popular radio show Car Talk voted the Yugo as the "worst car of the millennium."

for smaller Neighborhood Markets and Walmart Express stores that cater to shoppers looking for more convenience with fresh produce and meat and household and beauty products (Anderson, 2014).

Cost leaders tend to share some important characteristics. The ability to charge low prices and still make a profit is challenging. Cost leaders manage to do so by emphasizing efficiency at every step of the value chain: production, manufacturing, sales, and customer service. At Smitty's Restaurants, for example, customers are served cheap meals quickly

to keep booths available for later customers. As part of the effort to be efficient, most cost leaders spend little on advertising, market research, or research and development. Smitty's, for example, limits its advertising to billboards along highways, a \$2 membership card for 10 percent discounts, and its website. Meanwhile, the simplicity of Smitty's menu requires little research and development. Walmart spent approximately \$2.3 billion on advertising in 2013. This is a huge number, but Walmart is so large that its advertising expenses equal just a tiny fraction of its sales.

Many cost leaders rely on **economies of scale**² to achieve efficiency. Economies of scale are created when the cost of goods and services decreases as a firm is able to increase production. Most companies do experience some economics of scale initially; for a coffee shop, the most expensive cup of coffee they make every day is the first! However, for some firms such as a new hydro generation plant or the latest Lady Gaga CD, there are huge start-up or fixed costs (think, the cost of making the first Lady Gaga CD is maybe \$250,000; the second, one cent; the third, one cent...). The average costs fall the more electricity is generated or CDs are printed—economies of scale.

When cost leaders become large companies, it can give them sufficient market power to demand price concessions from their suppliers. Walmart is notorious for requiring suppliers, such as Procter & Gamble, to sell goods to Walmart for lower and lower prices over time. In its defence, Walmart invests considerable resources and efforts to help suppliers find ways to reduce costs. Walmart then seeks to pass on most of these savings to customers in the form of reduced prices.

Advantages and Disadvantages of Cost Leadership

Each generic strategy offers advantages that firms can potentially leverage to enhance their success as well as disadvantages that may undermine their success. In the case of cost leadership, one advantage is that cost leaders' emphasis on efficiency makes them well positioned to withstand price competition from rivals (Figure 5.5 "Executing a Low-Cost Strategy"). Kmart and Zellers's ill-fated attempt to engage Walmart in a price war ended in disaster, in part because Walmart was so efficient in its operations that it could live with smaller profit margins far more easily than Kmart or Zellers could.

Beyond existing competitors, a cost-leadership strategy also creates benefits relative to potential new entrants. Specifically, the presence of a cost leader in an industry tends to discourage new firms from entering the business because a new firm would struggle to attract customers by matching or even undercutting the cost leaders' prices. Thus a cost-leadership strategy helps create barriers to entry that protect the firm—and its existing rivals—from new competition.

In many settings, cost leaders attract a large market share because a large portion of potential customers find paying low prices for goods and services of acceptable quality to be very appealing. This is certainly true for Walmart, for example. The need for efficiency means that cost leaders' profit margins are often slimmer than the margins enjoyed by other firms. However, cost leaders' ability to make a little bit of profit from each of a large number of customers means that the total profits of cost leaders can be substantial.

In some settings, the need for high sales volume is a critical disadvantage of a cost-leadership strategy. Highly fragmented markets and markets that involve a lot of brand loyalty may not offer much of an opportunity to attract a large segment of customers. In both the soft-drink and beer industries, for example, customers appear to be willing to pay a

^{2.} **Economies of scale:** A cost advantage created when a firm can produce a good or service at a lower per unit price due to producing the good or service in large quantities.




Figure 5.5 Executing a Low-Cost Strategy

little extra to enjoy the brand of their choice. Lower-end brands of soda and beer appeal to a minority of consumers, but famous brands such as Coca-Cola, Pepsi, Budweiser, and Molsons still dominate these markets. A related concern is that achieving a high sales volume usually requires significant upfront investments in production and/or distribution capacity. Not every firm is willing and able to make such investments.

Cost leaders tend to keep their costs low by minimizing advertising, market research, and research and development, but this approach can prove to be expensive in the long run. A relative lack of market research can lead cost leaders to be less skilled than other firms at detecting important environmental changes and trends. Meanwhile, downplaying research and development can slow cost leaders' ability to respond to changes once they are detected. Lagging rivals in terms of detecting and reacting to external shifts can prove to be a deadly combination that leaves cost leaders out of touch with the market and out of answers.

Key Takeaway

• Cost leadership is an effective business-level strategy to the extent that a firm offers low prices, provides satisfactory quality, and attracts enough customers to be profitable.



Figure 5.6: Challenging a cost leader in a price war may end up destroying a company.

Exercises

- 1. What are three industries in which a cost-leadership strategy would be difficult to implement?
- 2. What is your favorite cost leadership restaurant?
- 3. Name three examples of firms conducting a cost-leadership strategy that use no advertising. Should they start advertising? Why or why not?

References

Anderson, M. (2014, May 15). Poor weather dents Wal-Mart 1Q results; 2Q earnings forecast misses analysts' expectations. Retrieved from http://www.winnipegfreepress.com/business/bad-weather-hurts-wal-mart-in-1q-gives-2q-earnings-forecast-below-analysts-expectations-259358851.html

Zimmerman, A., & Hudson, K. (2006, April 17). Managing Wal-Mart: How US-store chief hopes to fix Wal-Mart. Wall Street Journal.

Differentiation

Learning Objectives

- 1. Describe the nature of differentiation.
- 2. Know the advantages and disadvantages of a differentiation strategy.

The Nature of the Differentiation Strategy

A famous cliché contends that "you get what you pay for." This saying captures the essence of a differentiation strategy. A firm following a **differentiation strategy** attempts to convince customers to pay a premium price for its goods or services by providing unique and desirable features (Figure 5.7 "Differentiation").

The message that such a firm conveys to customers is that you will pay a little bit more for our offerings, but you will receive a good value overall because our offerings provide something special or valuable to you. In terms of the two competitive dimensions described by Michael Porter, using a differentiation strategy means that a firm is competing based on uniqueness rather than price while continuing to seek to attract a broad market (Porter, 1980). Coleman camping equipment offers a good example. If camping equipment such as sleeping bags, lanterns, and stoves fail during a camping trip, the result will be, well, unhappy campers. Coleman's sleeping bags, lanterns, and stoves are renowned for their reliability and durability. Cheaper brands are much more likely to have problems, and at a time when the consumer is most dependent on the camping item. Lovers of the outdoors have been willing to pay more to purchase Coleman's goods than they would to obtain lesser brands, because having equipment that you can count on to keep you warm and dry is worth a price premium in the minds of most campers.

Successful use of a differentiation strategy depends on not only offering unique features but also communicating the value of these features to potential customers. As a result, advertising in general and brand building in particular are important to this strategy. Few goods are more basic and generic than table salt. This would seemingly make creating a differentiated brand in the salt business next to impossible. Through clever marketing, however, Morton Salt has done so. Morton has differentiated its salt by building a brand around its iconic umbrella girl and its trademark slogan of "When it rains, it pours." Would the typical consumer be able to tell the difference between Morton Salt and cheaper generic salt in a blind taste test? Not a chance. Yet Morton succeeds in convincing customers to pay a little extra for its salt through its brand-building efforts. In Canada, Morton products are sold by its subsidiary, K+S Windsor Salt Ltd., under the highly recognizable Windsor brand and registered castle design (Morton Salt). FedEx and Nike are two oth-

^{1.} **Differentiation strategy:** A generic positioning that attempts to convince customers to pay a premium price for its goods or services by providing unique and desirable features.



Figure 5.7 Differentiation

er companies that have done well in communicating to customers that they provide differentiated offerings. FedEx's former slogan "When it absolutely, positively has to be there overnight" highlights the commitment to speedy delivery that sets the firm apart from competitors such as UPS and Canada Post. Its newer slogan is "Relax, it's FedEx." Nike differentiates its athletic shoes and apparel through its iconic "swoosh" logo as well as an intense emphasis on product innovation through research and development.

Developing a Differentiation Strategy at Express Oil Change

Express Oil Change and Service Centers is a chain of auto repair shops that stretches from Florida to Texas. Based in Birmingham, Alabama, the firm has more than 170 company-owned and franchised locations under its brand. Express Oil Change tries to provide a unique level of service, and the firm is content to let rivals offer cheaper prices. We asked an Express Oil Change executive about his firm (Ketchen & Short, 2014).

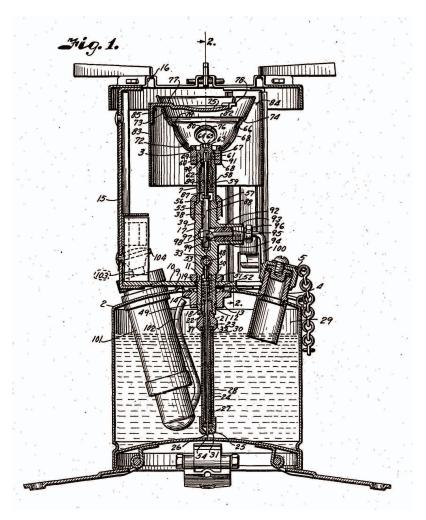


Figure 5.8: Coleman's patented stove was originally developed for use by soldiers during World War II. Seven decades later, the Coleman Stove remains a must-have item for campers.

Question:

The auto repair and maintenance business is a pretty competitive space. How is Express Oil Change being positioned relative to other firms, such as Super Lube, American LubeFast, and Jiffy Lube?

Don Larose, Senior Vice President of Franchise

Every good business sector is competitive. The key to our success is to be more convenient and provide a better overall experience for the customer. Express Oil Change and Service Centers outperform the industry significantly in terms of customer transactions per day and store sales, for a host of reasons.

Development:

In terms of customer convenience, Express Oil Change is faster than most of our competitors—we do a ten-minute oil change while the customer stays in the car. Mothers with kids in car seats especially enjoy this feature. We also do mechanical work that other quick lube businesses don't do. We change and rotate tires, do brake repairs, air conditioning, tune-ups, and others. There is no appointment necessary for many mechanical services like tire rotation and balancing, and checking brakes. So, overall, we are more convenient than most of our competitors.

Larose:

In terms of staffing our stores, full-time workers are all that we employ. Full-time workers are better trained and typically have less turnover. They therefore have more experience and do better quality work.

We think incentives are very important. We use a payroll system that provides incentives to the store staff on how many cars are serviced each day and on the total sales of the store, rather than on increasing the average transactions by selling the customer items they did not come in for, which is what most of the industry does. We don't sell customers things they don't yet need, like air filters and radiator flushes. We focus on building trust, by acting with integrity, to get the customer to come back and build the daily car count. This philosophy is not a slogan for us. It is how we operate with every customer, in every store, every day.

The placement of our outlets is another key factor. We place our stores in A-caliber retail locations. These are lots that may cost more than our competitors are willing or able to pay. We get what we pay for though; we have approximately 41% higher sales per store than the industry average.

Question: What is the strangest interaction you've ever had with a potential franchisee?

I once had a franchisee candidate in New Jersey respond to a request by us for proof of his liquid assets by bringing to the interview about \$100,000 in cash to the meeting. He had it in a bag, with bundles of it wrapped in blue tape. Usually, folks just bring in a copy of a bank or stock statement. Not sure why he had so much cash on hand, literally, and I didn't want to know. He didn't become a

franchisee.



Figure 5.9: Express Oil Change sets itself apart through superior service and great locations.

Advantages and Disadvantages of Differentiation

Each generic strategy offers advantages that firms can potentially leverage to enjoy strong performance, as well as disadvantages that may damage their performance. In the case of differentiation, a key advantage is that effective differentiation creates an ability to obtain premium prices from customers (Figure 5.10 "Executing a Differentiation Strategy"). This enables a firm to enjoy stronger profit margins. Coca-Cola, for example, currently enjoys a profit margin of approximately 18 percent in early 2014, meaning that about eighteen cents of every dollar it collects from customers is profit. In comparison, Walmart's cost leadership strategy delivered a margin of under 4 percent in 2014 (Wikinvest, 2014; Stock Analysis on Net).

In turn, strong margins mean that the firm does not need to attract huge numbers of customers to have a good overall level of profit. Luckily for Coca-Cola, the firm does attract a great many buyers. Overall, the firm made a profit of \$8.6 billion on sales of just over \$46 billion in 2013. Interestingly, Walmart's profits were 50 percent higher (\$16 billion) than Coca-Cola's while its sales volume (\$466 billion) was ten times as large as Coca-Cola's. This comparison of profit margins and overall profit levels illustrates why a differentiation strategy is so attractive to many firms (Wikinvest, 2014).

To the extent that differentiation remains in place over time, buyer loyalty may be created. Loyal customers are very desirable because they are less **price sensitive.** In other words, buyer loyalty makes a customer unlikely to switch to another firm's similar products if that firm tries to steal the customer away through lower prices. Many soda drinkers are fiercely loyal to Coca-Cola's products. Coca-Cola's headquarters are in Atlanta, and loyalty to the firm is especially strong in Georgia and surrounding states. Pepsi and other brands have a hard time convincing loyal Coca-Cola fans to buy their beverages, even when offering deep discounts. This helps keep Coca-Cola's profits high because the firm does not have to match any promotions launched by rivals to retain its customers.

Of course, Pepsi also has attracted their own brand-loyal customers that Coca-Cola would love to "steal." These loyal consumers prefer the small differences in taste, and extensive branding efforts continue to enhance Pepsi's profits. In contrast, store-brand sodas such as Great Value (sold at Walmart) seldom attract brand loyalty. Rather, their desirability is based on cost leadership. As a result, they must be offered at very low prices to move from store shelves into shopping carts.

Beyond existing competitors, a differentiation strategy also creates benefits relative to potential new entrants. Specifically, the brand loyalty that customers feel to a differentiated product makes it difficult for a new entrant to lure these customers to adopt its product. A new soda brand, for example, would struggle to take customers away from Coca-Cola or Pepsi in a head-to-head cola war. Thus a differentiation strategy helps create barriers to entry that protect the firm and its industry from new competition.

The big risk when using a differentiation strategy is that customers will not be willing to pay extra to obtain the unique features that a firm is trying to build its strategy around. In 2007, department store Dillard's stopped carrying men's sportswear made by Nautica because the seafaring theme of Nautica's brand had lost much of its cache among many men (Kapner, 2007). Because Nautica's uniqueness had eroded, Dillard's believed that space in its stores that Nautica had been occupying could be better allocated to other brands.

In some cases, customers may simply prefer a cheaper alternative. For example, products that imitate the look and feel of offerings from Ray-Ban, Tommy Bahama, and Coach are attractive to many value-conscious consumers. Firms such as these must work hard at product development and marketing to ensure that enough customers are willing to pay a premium for their goods rather than settling for knockoffs.

In other cases, customers desire the unique features that a firm offers, but competitors are able to imitate the features well enough that they are no longer unique. If this happens, customers have no reason to pay a premium for the firm's

2. Price sensitive: The extent to which a price increase makes a buyer less likely to purchase an item.



Figure 5.10 Executing a Differentiation Strategy

offerings. IBM experienced the pain of this scenario when executives tried to follow a differentiation strategy in the personal computer market. Up to then, the strategy by which the software and hardware were bundled together had worked for IBM in the mainframe and mini computer markets (IBM software would only run on an IBM machine). IBM's profit came 80 percent from selling and maintaining hardware and 20 percent from software sales. IBM's message to customers was that they would pay more for IBM's products but that this was a good investment. "Nobody ever got fired for buying IBM" was a computer industry saying in the 1980s, because when something went wrong, IBM would provide faster and better service than its competitors could.

The arrival of the IBM personal computer using the Windows (Microsoft) operating system and Intel CPUs enabled competition from computers assembled from mass-produced components and software, turning IBM's business model upside down. Rivals such as Dell were able to offer products and service that was just as good as IBM's while charging

lower prices than IBM for personal computers. From a customer's perspective, a person would be foolish to pay more for an IBM personal computer since IBM did not offer anything unique. IBM steadily lost market share as a result. By 2005, IBM's struggles led it to sell its personal computer business to Lenovo. IBM is still successful, however, within the mainframe market where its offerings remain differentiated.

Interestingly, Apple computers continue to bundle their computers and software together, arguably creating a much more stable computing environment (i.e., less potential for hardware incompatibility as software is designed to work on only one type of computer). You cannot buy Apple's operating system for non-Apple computers. Is this differentiation strategy successful? A quick trip to any computer store suggests that Apple computers sell for a considerable price premium over generic Windows/Intel machines.

In your community, you can see the differentiation strategy played out in the big-box versus local-owner firms. The big-box stores often, but certainly not always, offer lower prices in exchange for less convenient locations and impartial service. The local owner competes on the basis of slightly higher prices in exchange for a much higher level of service and support, and other levels of specialization such as broader inventory incorporating less common goods (e.g., the local wine or camera store).



Figure 5.11: Firms following a differentiation strategy must be vigilant against sellers of counterfeit goods such as the faux Rolexes shown here.

Key Takeaway

• Differentiation can be an effective business-level strategy to the extent that a firm offers unique features that convince customers to pay a premium for their goods and services.

Exercises

- 1. What are two industries in which a differentiation strategy would be difficult to implement?
- 2. What is an example of a differentiated business near your college or university?
- 3. Name three ways businesses that provide entertainment that might better differentiate their services. How might they do this?

References

Kapner, S. (2007, November 1). Nautica brand losing ground. *CNNMoney*. Retrieved from http://money.cnn.com/2007/10/31/news/companies/Kapner_Nautica.fortune/index.htm

Ketchen, D. J., & Short, J. C. 2010. The franchise player: An interview with Don Larose. *Journal of Applied Management and Entrepreneurship*, 15(4), 94–101.

Morton Salt. About Morton. Retrieved from http://www.mortonsalt.com/our-company/about-morton

Porter, M. E. (1980). *Competitive strategy: Techniques for analyzing industries and competitors*. New York, NY: Free Press. Stock Analysis on Net. Wal-Mart Stores Inc. (WMT). Retrieved from http://www.stock-analysis-on.net/NYSE/Com-

pany/Wal-Mart-Stores-Inc/Ratios/Profitability

Wikinvest. 2014. Net Margin for Coca-Cola Company. Retrieved from http://www.wikinvest.com/stock/Coca-Cola_Company_(KO)/Data/Net_Margin

Focused Cost Leadership and Focused Differentiation

Learning Objectives

- 1. Describe the nature of focused cost leadership and focused differentiation.
- 2. Know the advantages and disadvantages of focus strategies.

Companies that use a cost leadership strategy and those that use a differentiation strategy share one important characteristic: both groups try to be attractive to customers in general. These efforts to appeal to a broad range of consumers can be contrasted with strategies that involve targeting a relatively narrow niche of potential customers. These latter strategies are known as **focus strategies** (Porter, 1980).

The Nature of the Focus Cost Leadership Strategy

Focused cost leadership² is the first of two focus strategies. A focused cost leadership strategy requires competing based on price to target a narrow market (Figure 5.12 "Focused Cost Leadership"). A firm that follows this strategy does not necessarily charge the lowest prices in the industry. Instead, it charges low prices relative to other firms that compete within the target market. For example, you might be able to buy milk cheaper by driving to a big-box grocery store in your local community or town, but the local corner store is the cheapest within walking distance. Redbox, a major DVD rental company, uses vending machines placed outside grocery stores and other retail outlets to rent DVDs of movies for \$1. There are ways to view movies even cheaper, such as through the flat-fee streaming video subscriptions offered by Netflix. But among firms that rent actual DVDs, Redbox offers unparalleled levels of low price and high convenience.

Another important point is that the nature of the narrow target market varies across firms that use a focused cost leadership strategy. In some cases, the target market is defined by demographics. Claire's, for example, seeks to appeal to young women by selling inexpensive jewelry, accessories, and ear piercings. Claire's use of a focused cost leadership strategy has been very successful; the firm has about 50 locations in Canada, located in shopping malls.

In other cases, the target market is defined by the sales channel used to reach customers. Most pizza shops offer sitdown service, delivery, or both. In contrast, Papa Murphy's sells pizzas that customers cook at home. Because these inexpensive pizzas are baked at home rather than in the store, Papa Murphy's may attract customers that might not otherwise be able to afford a prepared pizza. In contrast to most fast-food restaurants, Checkers Drive In in the United States is a drive-through-only operation. To serve customers quickly, each store has two drive-through lanes: one on either side of the building. Checkers saves money in a variety of ways by not offering indoor seating to its cus-

- 1. Focus strategies: Generic business approaches that involve targeting a relatively narrow niche of potential customers.
- 2. Focused cost leadership: A generic business strategy that requires competing based on price to target a narrow market.

Firms that compete based on price and target a narrow market are following a focused cost leadership strategy. Several examples of firms pursuing a focused cost leadership strategy are illustrated below. Redbox rents DVDs and video games through Papa Murphy's sells pizzas that customers vending machines for only \$1. Redbox cook at home. Because these inexpensive machines are available at several locations in pizzas are baked at home rather than in the southern Ontario. store. Papa Murphy's may attract customers that might not otherwise be able to afford a prepared pizza. Papa Murphy's has several outlets in western Canada. Claire's three thousand+ locations target young Providing indoor seating creates expenses for women with inexpensive jewelry, accessories, fast-food restaurants. Checkers Drive In keeps and ear piercings. The strategy has worked: its costs low by not offering indoor seating. Claire's has over three thousand locations and Checkers targets drive-thru customers and has stores in 95 percent of U.S. shopping malls. offers them big burgers at rock-bottom prices.

Figure 5.12 Focused Cost Leadership

tomers—its buildings are cheaper to construct, its utility costs are lower, and it needs fewer employees. These savings allow the firm to offer large burgers at very low prices and still remain profitable. Checkers is not in Canada yet.

The Nature of the Focused Differentiation Strategy

Focused differentiation³ is the second of two focus strategies. A focused differentiation strategy requires offering unique features that fulfill the demands of a narrow market (Figure 5.14 "Focused Differentiation"). As with a focused low-cost strategy, narrow markets are defined in different ways in different settings. Some firms using a focused differentiation strategy concentrate their efforts on a particular sales channel, such as selling over the Internet only. Others target particular demographic groups. One example is Breezes Resorts, a company that caters to couples without children. The firm operates seven tropical resorts where vacationers are guaranteed that they will not be annoyed by loud and disruptive children. While a differentiation strategy involves offering unique features that appeal to a variety of customers, the need to satisfy the desires of a narrow market means that the pursuit of uniqueness is often taken to the proverbial "next level" by firms using a focused differentiation strategy. Thus the unique features provided by firms following a focused differentiation strategy are often specialized.

^{3.} Focused differentiation: A generic business strategy that requires offering unique features that fulfill the demands of a narrow market.



Figure 5.13: Redbox machines are available at several locations in southern Ontario.

When it comes to uniqueness, few offerings can top Kopi Luwak coffee beans. High-quality coffee beans often sell for \$10 to \$15 a pound. In contrast, Kopi Luwak coffee beans sell for hundreds of dollars per pound (Cat's Ass Coffee, 2010). This price is driven by the rarity of the beans and their rather bizarre nature. As noted in a 2010 article in the New York Times, these beans are found in the droppings of the civet, a nocturnal, furry, long-tailed catlike animal that prowls Southeast Asia's coffee-growing lands for the tastiest, ripest coffee cherries. The civet eventually excretes the hard, indigestible innards of the fruit—essentially, incipient coffee beans—though only after they have been fermented in the animal's stomach acids and enzymes to produce a brew described as smooth, chocolaty and devoid of any bitter aftertaste (Onishi, 2010). Although many consumers consider Kopi Luwak to be disgusting, a relatively small group of coffee enthusiasts has embraced the coffee and made it a profitable product. This illustrates the essence of a focused differentiation strategy-effectively serving the specialized needs of a niche market can create great riches. Larger niches are served by Whole Foods Market and Mercedes-Benz. Although most grocery stores devote a section of their shelves to natural and organic products, Whole Foods Market works to sell such products exclusively. For customers, the large selection of organic goods comes at a steep price. Indeed, the supermarket's reputation for high prices has led to a wry nickname—"Whole Paycheck"—but a sizable number of consumers are willing to pay a premium to feel better about the food they buy. The dedication of Mercedes-Benz to cutting-edge technology, styling, and safety innovations has made the firm's vehicles prized by those who are rich enough to afford them. This appeal has existing for many decades. In 1970, acid-rocker Janis Joplin recorded a song called "Mercedes-Benz" that highlighted the automaker's allure. Since then Mercedes-Benz has used the song in several television commercials, including during the 2011 Super Bowl.

Firms that compete based on uniqueness and target a narrow market are following a focused differentiation strategy. Several examples of firms pursuing a focused differentiation strategy are illustrated below.



Whole Foods Market focuses on selling natural and organic products. The supermarket's reputation for high prices has led to a wry nickname – "Whole Paycheck" – but a sizable number of consumers are willing to pay a premium in order to feel better about the food they are buying. After all, you are what you eat!



At Build-A-Bear Workshop, customers enjoy an interactive process of designing and assembling teddy bears. Build-A-Bear customers are willing to pay a premium price because they receive a unique, hands-on experience rather than simply buying a stuffed toy.



You can buy a cinnamon roll cheaper elsewhere, but Cinnabon's pricey pastries are so delicious that sugar-obsessed snackers line up to buy them. Perhaps in a nod to Cinnabon's strategy, the brand is owned by a parent company named Focus Brands.



The dedication of Mercedez-Benz to cuttingedge technology, styling, and safety innovations has made the firm's vehicles prized by those who are rich enough to afford them.

Figure 5.14 Focused Differentiation



Figure 5.15: Janis Joplin's musical tribute to Mercedes-Benz underscores the allure of the brand.

Developing a Focused Differentiation Strategy at Augustino LoPrinzi Guitars and Ukuleles

Augustino LoPrinzi Guitars and Ukuleles in Clearwater, Florida, builds high-end custom instruments. The founder of the company, Augustino LoPrinzi, has been a builder of custom guitars for five decades. While a reasonably good massproduced guitar can be purchased elsewhere for a few hundred dollars, LoPrinzi's handmade models start at \$1,100, and some sell for more than \$10,000. The firm's customers have included professional musicians such as Dan Fogelberg, Leo Kottke, Herb Ohta (Ohta-San), Lyle Ritz, Andrés Segovia, and B. J. Thomas. Their instruments can be found at http://www.augustinoloprinzi.com. We asked Augustino about his firm (Short, 2007).

Question: Were there other entrepreneurial opportunities you considered before you began making guitars?

Augustino I originally thought of pursuing a career in commercial art, but I found my true love was in classical guitar Augustino building. I was trained by my father to be a barber from a very young age, and after my term in the service, I opened a barbershop.

Question: What is the most expensive guitar you've ever sold?

Loprinzi: \$17,500.

Question: How old were you when you started your first business in the guitar industry?

Loprinzi: I was in my early twenties.

Question: How did you get your break with more famous customers?

Loprinzi: I think word of mouth had a lot do with it.

Question: You have been active in Japan. Do the preferences of Japanese customers differ from those of Americans?

Yes. The Japanese want only high-end instruments. Aesthetics are very important to the Japanese along

Loprinzi: with high-quality materials and workmanship. The U.S. market seems to care in general less about

ornamentation and more about quality workmanship, tone, and playability.

Question: How do you stay ahead in your industry?

Always try to stay abreast on what the music industry is doing. We do this by reading several music industry publications, talking with suppliers, and keeping an eye on the trends going on in other countries

because usually they come full circle. Also, for the past several years by following the Internet forums and

such has been extremely beneficial.

Advantages and Disadvantages of the Focused Strategies

Each generic strategy offers advantages that firms can potentially leverage to enhance their success as well as disadvantages that may undermine their success. In the case of focus differentiation, one advantage is that very high prices can be charged. Indeed, these firms often price their wares far above what is charged by firms following a differentiation strategy (Figure 5.16 "Executing a Focus Strategy"). REI (Recreational Equipment Inc.), for example, commands a hefty premium for its outdoor sporting goods and clothes that feature name brands, such as The North Face and Marmot. Nat Nast's focus differentiation strategy centers on selling men's silk camp shirts with a 1950s retro flair. These shirts retail for more than \$100. Focused cost leaders such as Checkers Drive In do not charge high prices like REI and Nat Nast do, but their low-cost structures enable them to enjoy healthy profit margins. A second advantage of using a focus strategy is that firms often develop tremendous expertise about the goods and services that they offer. Consumers seek

out not only the product itself, but are willing to pay a price premium for very knowledgeable sales staff to advise on which specialized product best suits their needs, such as higher-end cameras. In markets such as camping equipment where product comparison knowledge is important, rivals and new entrants may find it difficult to compete with firms following a focus strategy.




Figure 5.16 Executing a Focus Strategy

In terms of disadvantages, the limited demand available within a niche can cause problems. First, a firm could find its growth ambitions stymied. Once its target market is being well served, expansion to other markets might be the only way to expand, and this often requires developing a new set of skills. Also, the niche could disappear or be taken over by larger competitors. Many gun stores have struggled and even gone out of business since the U.S. Walmart and sporting goods stores such as Wholesale Sports and Canadian Tire have started carrying an impressive array of firearms.

Finally, damaging attacks may come not only from larger firms but also from smaller ones that adopt an even narrower focus. A sporting goods store that sells camping, hiking, kayaking, and skiing goods, for example, might lose business to a store that focuses solely on ski apparel because the latter can provide more guidance about how skiers can stay warm and avoid broken bones.

Strategy at the Movies

Zoolander

One man's trash is another man's fashion? That's what fashion mogul Jacobim Mugatu was counting on in the 2001 comedy *Zoolander*. In his continued effort to be the most cutting-edge designer in the fashion industry, Mugatu developed a new line of clothing inspired "by the streetwalkers and hobos that surround us." His new product line, Derelicte,




Figure 5.17: In contrast to tacky Hawaiian souvenirs, the quality of Kamaka ukuleles makes them a favorite of ukulele phenom Jake Shimabukuro and others who are willing to pay \$1,000 or more for a high-end instrument.

characterized by dresses made of burlap and parking cones and pants made of garbage bags and tin cans, was developed for customers who valued the uniqueness of his...eclectic design. Emphasizing unique products is typical of a company following a differentiation strategy; however, Mugatu targeted a very specific set of customers. Few people would probably be enticed to wear garbage for the sake of fashion. By catering to a niche target market, Mugatu went from a simple differentiation strategy to a focused differentiation. Mugatu's Derelicte campaign in *Zoolander* is one illustration of how a particular firm might develop a focused differentiation strategy.

Key Takeaway

• Focus strategies can be effective business-level strategies to the extent that a firm can match their goods and services to specific niche markets.



Figure 5.18: Woman wearing trash bags.

Exercises

- 1. What are three different demographics that firms might target to establish a focus strategy?
- 2. What is an example of a business that you think is focused in too narrow a fashion to be successful? How might it change to be more successful?

References

Cat's Ass Coffee. (2010). Retrieved from http://www.catsasscoffee.com/order3.html

Onishi, N. (2010, April 17). From dung to coffee brew with no aftertaste. *New York Times*. Retrieved from http://www.nytimes.com/2010/04/18/world/asia/18civetcoffee.html?pagewanted=all

Porter, M. E. (1980). Competitive strategy: Techniques for analyzing industries and competitors. New York, NY: Free Press. Short, J. C. (2007). A touch of the masters' hands: An interview with Augustino and Donna Loprinzi. *Journal of Applied Management and Entrepreneurship*, 12, 103–109.

Best-Cost Strategy

Learning Objectives

- 1. Describe the nature of a best-cost strategy.
- 2. Understand why executing a best-cost strategy is difficult.

The Challenge of Following a Best-Cost Strategy

Some executives are not content to have their firms compete based on offering low prices or unique features. They want it all! Firms that charge relatively low prices *and* offer substantial differentiation are following a **best-cost**¹ strategy (Figure 5.19 "Best-Cost Strategy"). This strategy is difficult to execute in part because creating unique features and communicating to customers why these features are useful generally raises a firm's costs of doing business. Product development and advertising can both be quite expensive. However, firms that manage to implement an effective best-cost strategy are often very successful.

Target appears to be following a best-cost strategy. The firm charges prices that are relatively low among retailers while at the same time attracting trend-conscious consumers by carrying products from famous designers, such as Michael Graves, Isaac Mizrahi, Fiorucci, Liz Lange, and others. This is a lucrative position for Target, but the position is under attack from all sides. Cost leader Walmart charges lower prices than Target. This makes Walmart a constant threat to steal the thriftiest of Target's customers. Focus differentiators such as Anthropologie that specialize in trendy clothing and home furnishings can take business from Target in those areas. Deep discounters such as Winners and Marshalls offer another viable alternative to shoppers because they offer designer clothes and furnishings at closeout prices. A firm such as Target that uses a best-cost strategy also opens itself up to a wider variety of potentially lethal rivals.

IKEA

IKEA is a Swedish company registered in the Netherlands that designs and sells ready-to-assemble furniture (such as beds, chairs, and desks), appliances, and home accessories. Since January 2008, the company has been the world's largest furniture retailer. Ikea was founded in Sweden in 1943 by then-17-year-old Ingvar Kamprad, who was listed as one of the world's richest people in 2013. Kampard's fortune peaked at \$33 billion, but he has transferred the vast majority of his economic stake in the retailer to his philanthropic foundations. The company is known for its modern architectural

1. Best-cost: A business-level strategy followed by firms that charge relatively low prices and offers substantial differentiation.

Firms that charge relatively low prices and offer substantial differentiation are following a best-cost strategy. This strategy is difficult to execute, but it is also potentially very rewarding. Several examples of firms pursuing a best-cost strategy are illustrated below.



WestJet Airlines provides low-cost flights to vacation destinations such as Mexico, Bermuda, Jamaica, and Trinidad. While many airlines make passengers feel like cattle loaded onto a truck, WestJet creates fun by getting children excited about visiting Disney World when they see their WestJet Magic Plane.



Chipotle Mexican Grill relies on organic ingredients to create very tasty burritos that are sold at prices comparable to those of fast-food restaurants. When noon arrives, many hungry people prefer to spend their lunch dollars on a top-shelf burrito rather than a greasy burger combo meal.



but the firm also differentiates itself from other discount retailers by carrying products from trendy designers such as Michael Graves, Isaac Mizrahi, Fiorruci, and Liz Lange.



Pabst Blue Ribbon is offered at an extremely low price and its taste is comparable to other inexpensive beers. "PBR" enjoys brand loyalty, however, due to its high name recognition. The frequent appearance of PBR's well-known logo on signs, T-shirts, and other merchandise has helped make PBR an enduring favorite among beer consumers with light wallets.

Figure 5.19 Best-Cost Strategy



Figure 5.20: The Swedish furniture retailer Ikea revolutionized the furniture industry by offering cheap but stylish furniture.

designs for various types of appliances and furniture, and its interior design work is often associated with an eco-friendly simplicity. In addition, the firm is known for its attention to cost control, operational details, and continuous product development, corporate attributes that allowed IKEA to lower its prices by an average of 2 to 3 percent over the decade to 2010 during a period of global expansion.

IKEA revolutionized the furniture industry by offering cheap but stylish furniture. Ikea is able to keep its prices low by sourcing its products in low-wage countries and offering a very basic level of service. Ikea will assemble or deliver furniture for an additional cost; otherwise, customers must collect the furniture in the warehouse and assemble at home themselves. While this is less convenient than traditional retailers, it allows Ikea to offer lower prices that attract customers (Scilly, n.d.).

As of January 2014, IKEA owns and operates stores in 26 countries, with 227 of its 298 stores in Europe. It sells 9,500 products and its stores received 690 million store visits in 2013. The company uses approximately 1 percent of the Earth's wood supply, making it one of the largest users of wood in the retail sector (Wikipedia, n.d.).

Pursuing the Best-Cost Strategy through a Low-Overhead Business Model

One route toward a best-cost strategy is for a firm to adopt a business model that has very low fixed costs and overhead relative to the costs that competitors are absorbing (Figure 5.21 "Driving toward a Best-Cost Strategy by Reducing Overhead"). The Internet has helped make this possible for some firms. Amazon, for example, can charge low prices in part because it does not have to endure the expenses that "bricks and mortar" retailers such as Walmart and Target do in operating many hundreds of stores. Alone, this would be a low-cost strategy. However, Amazon also offers an unmatched variety of goods. This combination has made Amazon the unquestioned leader in e-commerce in North America.

Another example is Netflix. This firm is able to offer customers a far greater variety of movies and charge lower prices than video rental stores by conducting all its business over the Internet and via mail. Netflix's best-cost strategy has been so successful that \$10,000 invested in the firm's stock in May 2006 was worth more than \$90,000 five years later according to Standard & Poor's stock report on Netflix.

Moving toward a best-cost strategy by dramatically reducing expenses is also possible for firms that cannot rely on the Internet as a sales channel. Owning a restaurant requires significant overhead costs, such as rent and utilities. Some talented chefs are escaping these costs by taking their food to the streets. Food trucks that serve high-end specialty dishes at very economical prices are becoming a popular trend in cities around the country.

In Vancouver, B.C., the JAPADOG food trucks offer hot dogs with non-traditional toppings such as sliced onion with special plum sauce, or its signature hot dog with teriyaki sauce, mayo, and seaweed, each for about \$5 (JAPADOG, 2014). Richmond, B.C., a suburb of Vancouver, holds its very popular summer-long International Night Market, which includes both retail and food vendors (Richmond Night Market, 2014).

If local bylaws permit, some cities' food trucks change locations and send out their spot-for-the-day (or evening) on Twitter (some food truck permits are for one location only). Beyond keeping costs low, the mobility of food trucks offers another advantage over a traditional restaurant in that they can change location to serve different clients. For example, food trucks can sell lunch downtown and an afternoon snack near the subway and then move to the nightclub area of the city to sell partygoers a late-night snack before they head home.

Many firms would like to use a best-cost strategy but struggle to meet the strategy's dual requirements of charging low prices and providing differentiation features. One way to to help make best cost a reality is to use a business model that slashes fixed costs. Amazon.com, for example, can charge low prices in part because it does not have to absorb the overhead involved in operating stores. Similarly, some talented chefs are pursuing a best-cost strategy by operating food trucks and thereby avoiding the overhead required to run a restaurant such as rent and utilities. Several examples are illustrated below.



Yama Goya restaurant in Fernie, B.C. goes on the road with its solar-powered mobile sushi experience, catering music festivals, weddings, or downtown locations. Foodies follow on Twitter for the day's location.



Vikram Vij is a restaurateur, chef, and cookbook author in Vancouver. Along with his bricks-and-mortar restaurants Vij's and Rangoli, he operates Vij's Railway Express food truck, as well as selling pre-packaged gourmet curries in grocery stores across B.C. and other regions.



Rumor has it that Arturo's serves up one mean Tortilla Soup at only \$3! This comforting soup is perfect for one of those cloudy Vancouver days.



West Coast Poutine is actually a Toronto food truck selling two-pound, gourmet poutine, as well as signature sandwiches. Look for the summery orange and white truck pimped out with faux low-rider details.

Figure 5.21: Driving toward a Best-Cost Strategy by Reducing Overhead

Key Takeaway

• A best-cost strategy can be an effective business-level strategy to the extent that a firm offers differentiated goods and services at relatively low prices.

Exercises

- 1. What is an example of an industry that you think a best-cost strategy could be successful? How would you differentiate a company to achieve success in this industry?
- 2. What is an example of a firm following a best-cost strategy near your college or university?



Figure 5.22: Hey Cupcake! in Austin, Texas, is a low-overhead bakery that has become a delicious success.

References

JAPADOG. (2014). Japanese style Hot dog in Canada. Retrieved from http://www.japadog.com/

Richmond Night Market. (2014). The Official Richmond Night Market 2014. Retrieved from http://www.richmondnightmarket.com/

Scilly, M. (n.d.). Examples of Cost Leadership & Strategy Marketing. Retrieved from http://smallbusiness.chron.com/examples-cost-leadership-strategy-marketing-12259.html

Wikipedia. (n.d.). IKEA. Retrieved from http://en.wikipedia.org/wiki/IKEA

Stuck in the Middle

Learning Objectives

- 1. Describe the problem of being stuck in the middle of different generic strategies.
- 2. Understand why trying to please everyone often creates problems when crafting a business-level strategy.

Stuck in the Middle: Neither Inexpensive nor Differentiated

Some firms fail to effectively pursue one of the generic strategies. A firm is said to be **stuck in the middle**¹ if it does not offer features that are unique enough to convince customers to buy its offerings, and its prices are too high to compete effectively based on price (Figure 5.23 "Stuck in the Middle"). Arby's appears to be a good example. Arby's signature roast beef sandwiches are neither cheaper than other fast-food sandwiches nor standouts in taste. Firms that are stuck in the middle generally perform poorly because they lack a clear market or competitive pricing. Perhaps not surprisingly, parent company Wendy's sold Arby's in 2011.

Arby's has turned its sales around in its three years as a private chain. Arby's senior vice president of finance said that the brand had "lost its way" when owned by Wendy's from 2008 through 2010. The company had struggled with weak sales for years and blamed leadership changes, inconsistent brand positioning, reduced service levels, underinvestment, and limited product innovation.

Arby's has since added several menu items and taken almost a dozen offerings away. Products were removed from the menu that didn't drive enough sales and were either too complicated to prepare or took up too much space. The chain's same-store sales have increased in each of the past three years, including 4.3 percent in 2011 and 2.8 percent in each of the past two years (Maze, 2014).

Doing Everything Means Doing Nothing Well

Michael Porter has noted that strategy is as much about executives deciding what a firm *is not* going to do as it is about deciding what the firm *is* going to do (Porter, 1996). In other words, a firm's business-level strategy should not involve trying to serve the varied needs of different segment of customers in an industry. No firm could possibly pull this off.

^{1.} **Stuck in the middle:** A situation in which a business-level strategy does not offer features that are unique enough to convince customers to buy its offerings and its prices are too high to compete effectively on based on price.

A firm is said to be stuck in the middle if it does not offer features that are unique enough to convince customers to buy its offerings and its prices are too high to effectively compete based on price. Firms that are stuck in the middle generally perform poorly because they lack a clear market or competitive pricing. Several examples of such firms are illustrated below.

Arby's signature roast beef sandwiches are neither cheaper than other fast food nor are they standouts in taste. Perhaps not surprisingly, parent company Wendy's sold its majority share of struggling Arby's.





Sears and their famous catalogue once dominated Canadian and U.S. retailing, but the failure to cultivate customers among newer generations and prices that are highe than those of rivals have severely wounded the company and its profitability.



Kmart's "Blue Light Specials" that alerted shoppers to a deeply discounted item reflect the firm's long-running effort to be a cost leader. Kmart's ongoing financial difficulties resulted in its 112 Canadian stores to be sold to competitor Zellers of the Hudson's Bay Company. Those Zellers stores were either closed or converted to Target stores in 2013.

Figure 5.23 Stuck in the Middle

The fable "The Miller, His Son, and Their Ass" told by the ancient Greek storyteller Aesop helps illustrate this idea. In this tale, a miller and his son were driving their ass (donkey) to market for sale. They soon encountered a group of girls who mocked them for walking instead of riding. The father then told his son to ride the animal. Not long after, father and son overheard a man claim that young people had no respect for the elderly. On hearing this opinion, the father told the boy to dismount the animal and he began to ride. They progressed a short distance farther and met a company of women and children. Several of the women suggested that it was both ridiculous and lazy for the father to ride while the young son was forced to walk alone; once again the two changed positions. Another bystander suggested that they could not believe that the man was the owner of the beast, judging from the way it was weighted down. In fact, it would make more sense for the man and his son to carry the ass. On hearing this, the father and his son tied the animal's legs together and carried it on a pole. As they crossed a bridge near town, the townspeople began to gather and laugh at the unorthodox sight. The noise and the chaos frightened the beast, leading it to thrash around until it tumbled into the river. With tongue in cheek, we note that the moral of the story is that if you try to please everyone, you may lose your ass (Short & Ketchen, 2005).



Figure 5.24: This illustration from 1887 captures the lesson of Aesop's fable "The Miller, His Son, and Their Ass"—a lesson that executives need to follow.

Getting Outmaneuvered by Competitors

In many cases, firms become stuck in the middle not because executives fail to arrive at a well-defined strategy but because firms are simply outmaneuvered by their rivals. After six decades as an electronics retailer, Circuit City went out of business in 2009. The firm had simply lost its appeal to customers. Rival electronics retailer Best Buy and Future Shop offered comparable prices to Circuit City's prices, but the former offered much better customer service. Meanwhile, the service offered by discount retailers such as Walmart and Target on electronics were no better that Circuit City's, but their prices were better.

The results were predictable—customers who made electronics purchases based on the service they received went to Best Buy, and value-driven buyers patronized Walmart and Target. Circuit City's demise was probably inevitable because it lacked a competitive advantage within the electronics business. Although Target was on the winning end of this battle, Target executives need to worry that their firm could become stuck in the middle between Walmart's better prices on one side and the trendiness of specialty shops on the other.

IBM's personal computer business offers another example. IBM tried to position its personal computers via a differentiation strategy. In particular, IBM's personal computers were offered at high prices, and the firm promised to offer excellent service to customers in return. Unfortunately for IBM, rivals such as Dell were able to provide equal levels of service while selling computers at lower prices. Nothing made IBM's computers stand out from the crowd, and the firm eventually exited the business.

At its peak in the mid-2000s, Blockbuster operated approximately 400 video rental stores in Canada. By 2011, the firm was dead. This rapid demise can be traced to the firm becoming outmaneuvered by Netflix. When Netflix began offering inexpensive DVD rentals through the mail, customers defected in droves from Blockbuster and other video

rental stores. Netflix customers were delighted by the firm's low prices, vast selection, and the convenience of not having to visit a store to select and return videos. Blockbuster was stuck in the middle—its prices were higher than those of Netflix, and Netflix's service was superior. Once individuals lacked a compelling reason to be Blockbuster customers, the firm's fate was sealed. Since then, Netflix's DVD subscription service has seen a major change in fortunes, going from fourteen million subscribers in 2011 to half that in the third quarter of 2013, reflecting the decline of physical media in favor of the cheaper and more easily accessible digital forms.

More Canadians are abandoning traditional telephones and TV services, reflecting a growing trend prompted by changing lifestyles, according to a new study.

The Convergence Consulting Group said that by the end of 2014 it expects 26.3 percent of Canadian households will be going without landline telephones and relying solely on wireless telephone service. That is up from 22.5 percent in 2013. Households are also increasingly abandoning traditional TV in favor of programming from other sources such as Netflix and other online services. By the end of this year, TV subscriptions that will rely only on Netflix and other online services will reach 665,000 households, or 5.7 percent, according to the study, which is based on statistics from cable, satellite, and telecom companies as well as Convergence's own analysis (The Canadian Press, 2014).



Figure 5.25: Netflix and Redbox have left video rental stores such as Movie Gallery and Block-buster stuck in the middle. Blockbuster filed for bankruptcy in late 2010.

Key Takeaway

• When executing a business-level strategy, a firm must not become stuck in the middle between viable generic business-level strategies by offering neither unique features nor competitive pricing.

Exercises

- 1. What is an example of a firm that you would consider to be "stuck in the middle"? What would your advice be to the executives in charge of this firm?
- 2. Research a company that has gone bankrupt or otherwise stopped operations in the past decade because their strategy was "stuck in the middle" of otherwise viable generic business-level strategies. Could its demise have been prevented?

References

Maze, J. (2014). New Products Have Been Really Good For Arby's. Retrieved from http://www.restfinance.com/Restaurant-Finance-Across-America/March-2014/New-Products-Have-Been-Really-Good-For-Arbys/

McWilliams, J. (2011, January 21). Wendy's/Arby's to try to sell Arby's. *Atlantic Journal-Constitution*. Retrieved from http://www.ajc.com/business/wendys-arbys-to-try-810320.html

Porter, M. E. (1996). What is strategy? *Harvard Business Review*, reprint 96608.

Short, J. C., & Ketchen, D. J. (2005). Using classic literature to teach timeless truths: An illustration using Aesop's fables to teach strategic management. *Journal of Management Education*, *29*(6), 816–832.

The Canadian Press. (2014). Cord-cutting continues as Canadians ditch TVs & landlines. Retrieved from http://www.cbc.ca/news/business/cord-cutting-continues-as-canadians-ditch-tv-landlines-1.2601373

Conclusion

This chapter explained generic business-level strategies that executives must choose between to keep their firms competitive. Executives must identify their firm's source of competitive advantage by choosing to compete based on low-cost versus (often) more expensive features that differentiate their firm from competitors. In addition, targeting either a narrow or broad market helps firms further understand their customer base. Based on these choices, firms will follow cost leadership, differentiation, focused cost leadership, or focused differentiation strategies. Another potentially viable business strategy, best cost, exists when firms offer relatively low prices while still managing to differentiate their goods or services on some important value-added aspects.

One predictor of long(er)-term business success is the firm's ability to stick to strategy. Low cost firms that venture into additional features or services often find that they have to increase prices to pay for these additional features, decreasing their ability for cost leadership. Similarly, firms that differentiate need to invest sufficiently in R&D to ensure the element of differentiation remains both current and desirable. Whatever their strategy, all firms can fall victim to being "stuck in the middle" by not offering sufficiently unique features or competitive prices.

Exercises

- 1. Divide your class into four or eight groups, depending on the size of the class. Each group should select a different industry. Find examples of each generic business-level strategy for your industry. Discuss which strategy seems to be the most successful in your selected industry.
- 2. This chapter discussed Target and other retailers. If you were assigned to turn around a struggling retailer such as Kmart, what actions would you take to revive the company?

Attributions

Figure 5.1:

TARGET By Nina Matthews Photography (https://www.flickr.com/photos/21560098@N06/9653422798/) used under CC-BY license (https://creativecommons.org/licenses/by/2.0/)

Figure 5.2:

Remodeled Walmart by GeneralCheese (http://en.wikipedia.org/wiki/File:Remodeld_walmart.jpg) is in the Public Domain (first); Holt Renfrew Opening 1 by anjuliruth (http://commons.wikimedia.org/wiki/File:Holt_Renfrew_Opening_1.jpg) used under CC-BY license (http://creativecommons.org/licenses/by/2.0/deed.en) (second); Fun at the 1\$ store! by Cosmic Kitty (https://www.flickr.com/photos/cosmickitty/35922747/) used under CC-BY license (https://creativecommons.org/licenses/by/2.0/) (third); MAC in SM Aura, BGC by Hans Olav Lien (http://commons.wikimedia.org/wiki/File:MAC_in_SM_Aura,_BGC.jpg) used under CC-BY-SA license (http://creativecommons.org/licenses/by-sa/2.0/deed.en) (fourth)

Figure 5.3:

IKEA of Sweden by Håkan Dahlström (https://www.flickr.com/photos/dahlstroms/4406947248/) used under CC-

BY license (https://creativecommons.org/licenses/by/2.0/) (first); Darkoakadelaidesside by ASuitableWardrobe (http://commons.wikimedia.org/wiki/File:Darkoakadelaidesside.jpg) used under CC-BY license (https://creativecommons.org/licenses/by/2.0/) (second); Hairdressing by Ben Salter (https://www.flickr.com/photos/ben_salter/4348195855/) used under CC-BY license (https://creativecommons.org/licenses/by/2.0/) (third); Oh thank heaven by waferboard (https://www.flickr.com/photos/waferboard/3806352731/) used under CC-BY license (https://creativecommons.org/licenses/by/2.0/) (fourth)

Figure 5.4:

Yugo by Antp (http://upload.wikimedia.org/wikipedia/commons/e/e7/Yugo.jpg) used under CC-BY-SA license (https://creativecommons.org/licenses/by-sa/2.0/)

Figure 5.5:

Camping in Exmouth, Western Australia by Joanna Penn (https://www.flickr.com/photos/38314728@N08/4116215148/) used under CC-BY license (https://creativecommons.org/licenses/by/2.0/) (first); TV and Computer Monitor Recycling Pen – geograph.org.uk – 1025508 by David Wright (http://commons.wikimedia.org/wiki/File:TV_and_Computer_Monitor_Recycling_Pen_-_geograph.org.uk_-_1025508.jpg) used under CC-BY-SA license (http://creativecommons.org/licenses/by-sa/2.0/deed.en) (second)

Figure 5.6:

Store closing banner, S&B, Southwest Plaza by Bradley Gordon (http://commons.wikimedia.org/wiki/File:Store_closing_banner,_S%26B,_Southwest_Plaza.jpg) used under CC-BY license (http://creativecommons.org/licenses/by/2.0/deed.en)

Figure 5.7:

typographic tour of chicago part 2: morton salt factory (3/3) by _nickd (http://www.flickr.com/photos/_nickd/2313836162/) used under CC-BY license (https://creativecommons.org/licenses/by/2.0/) (first); Fedex.a310-200.n420fe.arp by Arpingstone (http://en.wikipedia.org/wiki/File:Fedex.a310-200.n420fe.arp.jpg) is in the Public Domain (second); chevelle SS '69 hot wheels by Guillermo Vasquez (http://www.flickr.com/photos/megavas/3302486505/) used under CC-BY license (https://creativecommons.org/licenses/by/2.0/) (third); Zoom elite 2 by ChunkySoup (http://en.wikipedia.org/wiki/File:Zoom_elite_2.png) is in the Public Domain (fourth); Day 4 – Magic Kingdom by Derek Hatfield (http://www.flickr.com/photos/loimere/5068068920/) used under CC-BY license (https://creativecommons.org/licenses/by/2.0/) (fifth)

Figure 5.8:

Patent Drawing for Coleman Model 520 Stove by B. W. Tullis (http://en.wikipedia.org/wiki/File:Patent_Drawing_for_Coleman_Model_520_Stove.jpg) is in the Public Domain

Figure 5.9:

Express Oil Change by Dystopos (https://www.flickr.com/photos/dystopos/87015273/) used under CC-BY-NC license (https://creativecommons.org/licenses/by-nc/2.0/)

Figure 5.10:

Coach Bag by slgckgc (http://www.flickr.com/photos/slgc/5379074286/) used under CC-BY license (https://creativecommons.org/licenses/by/2.0/) (first); Handbag BrownBlue FW2010 Parfois (http://commons.wikimedia.org/wiki/File:Handbag_BrownBlue_FW2010.JPG) is in the Public Domain (second); elisha_cuthbert_chanel-purple-handbag by Ashley Cooper (http://www.flickr.com/photos/classicchanelhandbags/ 4988644763/) used under CC-BY license (https://creativecommons.org/licenses/by/2.0/) (third); fake purse by Eve-(http://www.flickr.com/photos/evelynishere/5300824118/) used under CC-BY license (https://creativecommons.org/licenses/by/2.0/) (fourth)

Figure 5.11:

Counterfeit Rolex Watch, dsc4577 5f270 by US Customs and Border Patrol (http://en.wikipedia.org/wiki/File:Counterfeit_Rolex_Watch,_dsc4577_5f270.jpg) is in the Public Domain

Figure 5.12:

Redbox1 by IlliniGradResearch (http://commons.wikimedia.org/wiki/File:Redbox1.JPG) used under CC-BY-SA license (http://creativecommons.org/licenses/by-sa/3.0/deed.en) (first); Pepperoni pizza fast food by Jon Sullivan

(http://commons.wikimedia.org/wiki/File:Pepperoni_pizza_fast_food.jpg) is in the Public Domain (second); Claires by TenPoundHammer (http://commons.wikimedia.org/wiki/File:Claires.jpg) used under CC-BY license (http://creativecommons.org/licenses/by/2.0/deed.en) (third); Big Buford by Gaming4JC (http://commons.wikimedia.org/wiki/File:Big_Buford.jpg) is in the Public Domain (fourth)

Figure 5.13:

A big mac and saving private ryan please by Valerie Everett (http://www.flickr.com/photos/valeriebb/2224649723) used under CC-BY-SA license (https://creativecommons.org/licenses/by-sa/2.0/)

Figure 5.14:

Whole Foods Market Cranbrook Village Ann Arbor Michigan by Dwight Burdette (http://commons.wikimedia.org/wiki/File:Whole_Foods_Market_Cranbrook_Village_Ann_Arbor_Michigan.JPG) used under CC-BY license (http://creativecommons.org/licenses/by/3.0/deed.en) (first); Build-A-BearWorkshopVaughanMills by Raysonho (http://commons.wikimedia.org/wiki/File:Build-A-BearWorkshopVaughanMills.JPG) used under CC-0 License (http://creativecommons.org/publicdomain/zero/1.0/deed.en) (second); Cinnabon by rjp (http://www.flickr.com/photos/zimpenfish/385384830/) used under CC-BY license (https://creativecommons.org/licenses/by/2.0/) (third); Mercedes-Benz SLR McLaren 2 cropped by Cars en travel (http://commons.wikimedia.org/wiki/File:Mercedes-Benz_SLR_McLaren_2_cropped.jpg) is in the Public Domain (fourth)

Figure 5.15:

S-Klasse W221 by Fadi (http://en.wikipedia.org/wiki/File:S-Klasse_W221.jpg) used under CC-BY-SA license (http://creativecommons.org/licenses/by-sa/3.0/deed.en)

Figure 5.16:

Stocking caps by Lisa Dusseault (https://www.flickr.com/photos/milele/6463957255/) used under CC-BY license (https://creativecommons.org/licenses/by/2.0/) (first); Richardsson Daniel Tour de Ski 2010 by Iso76 (http://commons.wikimedia.org/wiki/File:Richardsson_Daniel_Tour_de_Ski_2010.jpg) used under CC-BY-SA license (http://creativecommons.org/licenses/by-sa/3.0/deed.en) (second); En-Mauser 98k based hunting rifle by Francis Flinch (http://commons.wikimedia.org/wiki/File:En-Mauser_98k_based_hunting_rifle.jpg) is in the Public Domain (third)

Figure 5.17:

Jake Shimabukuro by Surfupusa (http://en.wikipedia.org/wiki/File:Jake_Shimabukuro.jpg) is in the Public Domain **Figure 5.18:**

Trashbags Lady East Village 2011 Shankbone by David Shankbone (http://en.wikipedia.org/wiki/File:Trashbags_Lady_East_Village_2011_Shankbone.JPG) used under CC-BY license (http://creativecommons.org/licenses/by/3.0/deed.en)

Figure 5.19:

WestJet Boeing 737-8CT | C-GWSZ / 812 | "Walt Disney Livery" | Flight WS2660 from YYZ to MBJ by Lord of the Wings© (https://www.flickr.com/photos/aseemsjohri/14513060711/) used under CC-BY-SA license (https://creativecommons.org/licenses/by-sa/2.0/) (first); Two Americano soft tacos (8009893681) by Jim G (http://commons.wikimedia.org/wiki/File:Two_Americano_soft_tacos_(8009893681).jpg) used under CC-BY license (http://creativecommons.org/licenses/by/2.0/deed.en) (second); Target by Kevin Dooley (https://www.flickr.com/photos/pagedooley/5313218644/) used under CC-BY license (https://creativecommons.org/licenses/by/2.0/) (third); Pabst Blue Ribbon Neon Sign by Charles Roberts (http://www.flickr.com/photos/ckroberts61/4399109703/) used under CC-BY license (https://creativecommons.org/licenses/by/2.0/) (fourth)

Figure 5.20:

IKEA of Sweden by Håkan Dahlström (https://www.flickr.com/photos/dahlstroms/4406947248/) used under CC-BY license (https://creativecommons.org/licenses/by/2.0/)

Figure 5.21:

Sushi Sashimi Medium Platter – Yama-ya by Alpha (https://www.flickr.com/photos/avlxyz/2570349350/) used under CC-BY-SA license (https://creativecommons.org/licenses/by-sa/2.0/) (first); vijs-at-home-cookbook-launch-20100918-IMG_6335.jpg by Roland Tanglao (https://www.flickr.com/photos/roland/5003057345/) used

under CC-BY license (https://creativecommons.org/licenses/by/2.0/) (second); arturo's mexico to go – 050420116656 by Roland Tanglao (https://www.flickr.com/photos/roland/5688155762/) used under CC-BY license (https://creativecommons.org/licenses/by/2.0/) (third); Poutine by shankar s. (https://www.flickr.com/photos/shankaronline/8391133171/) used under CC-BY license (https://creativecommons.org/licenses/by/2.0/) (first)

Figure 5.22:

Hey Cupcake! by Evan Bench (http://www.flickr.com/photos/austinevan/3237785474) used under CC-BY license (https://creativecommons.org/licenses/by/2.0/)

Figure 5.23:

Arby's Roast Beef Sign by Ethan Prater (http://www.flickr.com/photos/eprater/4592959910/) used under CC-BY license (https://creativecommons.org/licenses/by/2.0/) (first); TheSourcePromenade by Raysonho (http://commons.wikimedia.org/wiki/File:TheSourcePromenade.JPG) used under CC-0 license (http://creativecommons.org/publicdomain/zero/1.0/deed.en) (second); Sears – Aids That Every Woman Appreciates by Rachel P. Maines (http://en.wikipedia.org/wiki/File:Sears_-_Aids_That_Every_Woman_Appreciates.jpg) is in the Public Domain (third); Big Kmart, Ontario, Oregon 2006 by Caldorwards4 (http://en.wikipedia.org/wiki/File:Big_Kmart,_Ontario,_Oregon_2006.jpeg) is in the Public Domain (fourth)

Figure 5.24:

Can't please everyone2 by Walter Crane (http://en.wikipedia.org/wiki/File:Can%27t_please_everyone2.jpg) is in the Public Domain

Figure 5.25:

BlockbusterMoncton by Stu pendousmat (http://en.wikipedia.org/wiki/File:BlockbusterMoncton.JPG) used under CC-BY-SA license (http://creativecommons.org/licenses/by-sa/3.0/deed.en)

Chapter 6

Supporting the Business-Level Strategy: Competitive and Cooperative Moves

Learning Objectives

After reading this chapter, you should be able to understand and answer the following questions:

- 1. What different competitive moves are commonly used by firms?
- 2. When and how do firms respond to competitive actions taken by their rivals?
- 3. What moves can firms make to cooperate with other firms and create mutual benefits?

Can Merck Stay Healthy?

Merck & Co., Inc. is one of the largest pharmaceutical manufacturers in the world. As of December 2013, the U.S. company had approximately 76,000 employees in 120 countries with thirty-one factories worldwide. It is in the top ten of the world's largest pharmaceutical companies.

On June 7, 2011, Merck announced the formation of a strategic alliance with Roche Holding AG, a smaller pharmaceutical firm that is known for excellence in medical testing. The firms planned to work together to create tests that could identify cancer patients who might benefit from cancer drugs that Merck had under development (Stynes, 2011).



Figure 6.1: The financial stakes are high for Merck and its rivals in the pharmaceutical industry.

This was the second alliance formed between the companies in less than a month. On May 16, 2011, the U.S. Food and Drug Administration approved a drug called Victrelis that Merck had developed to treat hepatitis C. Merck and Roche agreed to promote Victrelis together. This surprised industry experts because Merck and Roche had offered competing treatments for hepatitis C in the past. The Merck-Roche alliance was expected to help Victrelis compete for market

share with a new treatment called Incivek that was developed by a team of two other pharmaceutical firms: Vertex and Johnson & Johnson.

Experts predicted that Victrelis's wholesale price of \$1,100 for a week's supply could create \$1 billion of annual revenue. This could be an important financial boost to Merck, although the company was already enormous. Merck's total of \$46 billion in sales in 2010 included approximately \$5.0 billion in revenues from asthma treatment Singulair, \$3.3 billion for two closely related diabetes drugs, \$2.1 billion for two closely related blood pressure drugs, and \$1.1 billion for an HIV/AIDS treatment.

Despite these impressive numbers, concerns about Merck had reduced the price of the firm's stock from nearly \$60 per share at the start of 2008 to about \$36 per share by June 2011. A big challenge for Merck is that once the patent on a drug expires, its profits related to that drug plummet because generic drugmakers can start selling the drug. The patent on Singulair (an asthma inhaler) expired in mid-2012, for example, and Merck & Co.'s first-quarter earnings fell 8.3 percent as pharmaceutical sales declined amid generic competition for Singulair.

A major step in the growth of Merck was the 2009 acquisition of drugmaker Schering-Plough. By 2014, Merck ranked sixty-fifth on the *Fortune* 500 list of America's largest companies. Rivals Pfizer (fifty-first) and Johnson & Johnson (thirty-ninth) still remained much bigger than Merck, however. Important questions also loomed large. Would the competitive and cooperative moves made by Merck's executives keep the firm healthy? Or would expiring patents, fearsome rivals, and other challenges undermine Merck's vitality?

In June 2014 Merck announced its acquisition of Idenix Pharmaceuticals for approximately \$3.85 billion.

Friedrich Jacob Merck had no idea that he was setting the stage for such immense stakes when he took the first steps toward the creation of Merck. He purchased a humble pharmacy in Darmstadt, Germany, in 1688. In 1827, the venture moved into the creation of drugs when Heinrich Emanuel Merck, a descendant of Friedrich, created a factory in Darmstadt in 1827. The modern version of Merck was incorporated in 1891. More than 300 years after its beginnings, Merck now has approximately 94,000 employees.

For executives leading firms such as Merck, selecting a generic strategy is a key aspect of business-level strategy, but other choices are very important too. In their ongoing battle to make their firms more successful, executives must make decisions about what competitive moves to make, how to respond to rivals' competitive moves, and what cooperative moves to make. This chapter discusses some of the more powerful and interesting options. As our opening vignette on Merck illustrates, often another company, such as Roche, will be a potential ally in some instances and a potential rival in others.

References

Statistics drawn from Standard & Poor's stock report on Merck.

Stynes, T. (2011, June 7). Merck, Roche focus on tests for cancer treatments. *Wall Street Journal*. Retrieved from online.wsj.com/article/SB100014240527023044323045 76371491785709756.html?mod=googlenews_wsj

Time Inc. (2014). Fortune 500 2014. *Fortune*. Retrieved from http://fortune.com/fortune500/wal-mart-stores-inc-1/Wikipedia Foundation Inc. (2014). *Merck & Co.* Retrieved from http://en.wikipedia.org/wiki/Merck_%26_Co.

Making Competitive Moves

Learning Objectives

- 1. Understand the advantages and disadvantages of being a first mover.
- 2. Know how disruptive innovations can change industries.
- 3. Describe two ways that using foothold can benefit firms.
- 4. Explain how firms can win without fighting using a blue ocean strategy.
- 5. Describe the creative process of bricolage.

Being a First Mover: Advantages and Disadvantages

A famous cliché contends that "the early bird gets the worm." Applied to the business world, the cliché suggests that certain benefits are available to a **first mover**¹ into a market that will not be available to later entrants (Figure 6.2 "Making Competitive Moves").

A **first-mover advantage**² exists when making the initial move into a market allows a firm to establish a dominant position that other firms struggle to overcome (Figure 6.3 "First Mover Advantage"). For example, Apple's creation of a user-friendly, small computer in the early 1980s helped fuel a reputation for creativity and innovation that persists today. Kentucky Fried Chicken (KFC) was able to develop a strong bond with Chinese officials by being the first West-ern restaurant chain to enter China. Today, KFC is the leading Western fast-food chain in this rapidly growing market. Genentech's early development of biotechnology allowed it to overcome many of the pharmaceutical industry's traditional entry barriers (such as financial capital and distribution networks) and become a profitable firm. Decisions to be first movers helped all three firms to be successful in their respective industries (Ketchen, Snow, & Street, 2004).

On the other hand, a first mover cannot be sure that customers will embrace its offering, making a first move inherently risky. Apple's attempt to pioneer the personal digital assistant market, through its Newton, was a financial disaster. The first mover also bears the costs of developing the product and educating customers. Others may learn from the first mover's successes and failures, allowing them to cheaply copy or improve the product. In creating the Palm Pilot, for example, 3Com was able to build on Apple's earlier mistakes. Matsushita often refines consumer electronic products, such as compact disc players and projection televisions, after Sony or another first mover establishes demand. In many industries, knowledge diffusion and public-information requirements make such imitation increasingly easy.

- 1. **First mover:** An initial entrant into a market.
- 2. First-mover advantage: When the initial move into a market allows a firm to establish a dominant position that other firms struggle to overcome.

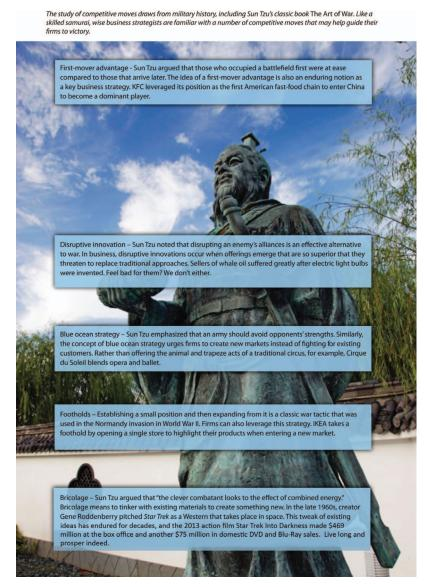


Figure 6.2: Making Competitive Moves

One caution is that first movers must be willing to commit sufficient resources to follow through on their pioneering efforts. RCA and Westinghouse were the first firms to develop active-matrix LCD display technology, but their executives did not provide the resources needed to sustain the products spawned by this technology. Today, these firms are not even players in this important business segment that supplies screens for notebook computers, phones, medical instruments, and many other products.

To date, the evidence is mixed regarding whether being a first mover leads to success. One research study of 1,226 businesses over a fifty-five-year period found that first movers typically enjoy an advantage over rivals for about a decade, but other studies have suggested that first moving offers little or no advantages.

Perhaps the best question that executives can ask themselves when deciding whether to be a first mover is, how likely is this move to provide my firm with a sustainable competitive advantage? First moves that build on strategic resources such as patented technology are difficult for rivals to imitate and thus are likely to succeed. For example, Pfizer enjoyed a monopoly in the erectile dysfunction market for five years with its patented drug Viagra before two rival products

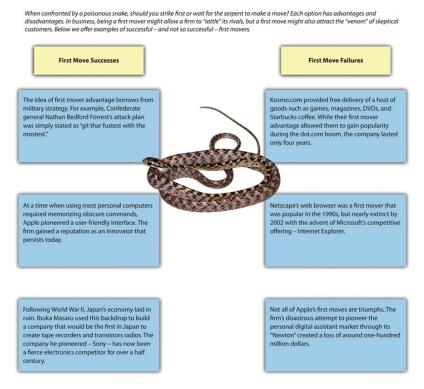


Figure 6.3: First Mover Advantage

(Cialis and Levitra) were developed by other pharmaceutical firms. Despite facing stiff competition, Viagra continues to raise about \$1.9 billion in sales for Pfizer annually. (Figures from Standard & Poor's stock report on Pfizer.)

In contrast, E-Trade Group's creation in 2003 of the portable mortgage seemed doomed to fail because it did not leverage strategic resources. This innovation allowed customers to keep an existing mortgage when they move to a new home. Bigger banks could easily copy the portable mortgage if it gained customer acceptance, undermining E-Trade's ability to profit from its first move.

Disruptive Innovation

Some firms have the opportunity to shake up their industry by introducing a **disruptive innovation** an innovation that conflicts with, and threatens to replace, traditional approaches to competing within an industry (Figure 6.4 "Shaking the Market with Disruptive Innovations"). The iPad has proved to be a disruptive innovation since its introduction by Apple in 2010. Many individuals quickly abandoned clunky laptop computers in favor of the sleek tablet format offered by the iPad. And as a first mover, Apple was able to claim a large share of the market.

The iPad story is unusual for the speed of its adoption. Most disruptive innovations are not overnight sensations. Typically, a small group of customers embrace a disruptive innovation as early adopters and then a critical mass of customers builds over time. An example is digital cameras. Few photographers embraced digital cameras initially because they took pictures slowly and offered poor picture quality relative to traditional film cameras. As digital cameras have

3. Disruptive innovation: An improvement that conflicts with, and threatens to replace, traditional approaches to competing within an industry.



Figure 6.4: Shaking the Market With Disruptive Innovations

improved, however, they have gradually won over almost everyone that takes pictures. Interestingly, niche products have returned, such as polaroid instant cameras with self-developing film, and vinyl records. Executives who are deciding whether to pursue a disruptive innovation must first make sure that their firm can sustain itself during an initial period of slow growth.

Footholds

In warfare, many armies establish small positions in geographic territories that they have not occupied previously, probably because it is a lot to mount an attack on land than from the water. A beachhead can provide valuable competitive information at a relatively low cost (as compared to a full expansion strategy). These footholds provide value in at least three ways (Figure 6.5 "Footholds"). First, owning a foothold can dissuade other armies from attacking in the region. Second, owning a foothold gives an army a quick strike capability in a territory if the army needs to expand its reach. And finally, a beachhead may reveal how aggressively local competition will defend their territory.

Footholds are useful for rock climbers looking for sure footing to ascend a difficult mountain, as well as firms hoping to gain positions in new markets. In business, a foothold is a small position that a firm intentionally establishes within a market in which it does not yet compete. Examples of the use of footholds are illustrated below.








Figure 6.5: Footholds

Organizations may find it valuable to establish footholds in certain markets. Within the context of business, a **foothold**⁴ is a small position that a firm intentionally establishes within a market in which it does not yet compete (Upson et al., 2014). Swedish furniture seller IKEA is a firm that relies on footholds. When IKEA enters a new country, it opens just one store. This store is then used as a showcase to establish IKEA's brand. Once IKEA gains brand recognition in a country, more stores are established (Hambrick & Fredrickson, 2005).

Pharmaceutical giants such as Merck often obtain footholds in emerging areas of medicine, a different form of beach-head, often through acquisitions. For example, in December 2010 Merck purchased SmartCells Inc., a company that was developing a possible new treatment for diabetes. In May 2011, Merck acquired an equity stake in BeiGene Ltd., a Chinese firm that was developing novel cancer treatments and detection methods. Competitive moves such as these offer Merck relatively low-cost platforms from which it can expand if clinical studies reveal that the treatments are effective.

Blue Ocean Strategy

It is best to win without fighting.

4. Foothold: A small position that a firm intentionally establishes within a market in which it does not yet compete.

- Sun-Tzu, The Art of War

A **blue ocean strategy**⁵ involves creating a new, untapped market rather than competing with rivals in an existing market (Kim & Mauborgne, 2004). Based on a study of 150 strategic moves spanning more than a 100 years and thirty industries, the author's demonstrated that companies can succeed not by battling competitors, but rather by creating "blue oceans" of uncontested market space. These strategic moves can create a leap in value for the company, its buyers, and its employees, while unlocking new demand and making the competition irrelevant. This strategy follows the approach recommended by the ancient master of strategy Sun-Tzu in the quote above. Instead of trying to outmaneuver its competition, a firm using a blue ocean strategy tries to make the competition irrelevant (Figure 6.6 "Blue ocean strategy"). Baseball legend Wee Willie Keeler offered a similar idea when asked how to become a better hitter: "Hit 'em where they ain't." In other words, hit the baseball where there are no fielders rather than trying to overwhelm the fielders with a ball hit directly at them.

Nintendo openly acknowledges following a blue ocean strategy in its efforts to invent new markets. In 2006, Perrin Kaplan, Nintendo's vice president of marketing and corporate affairs for Nintendo of America, noted in an interview, "We're making games that are expanding our base of consumers in Japan and America. Yes, those who've always played games are still playing, but we've got people who've never played to start loving it with titles like *Nintendogs, Animal Crossing* and *Brain Games*. These games are blue ocean in action" (Rosmarin, 2006). Other examples of companies creating new markets include FedEx's invention of the fast-shipping business and eBay's invention of online auctions.

Bricolage

Bricolage of is a concept that is borrowed from the arts and that, like blue ocean strategy, stresses moves that create new markets. Bricolage means using whatever materials and resources happen to be available as the inputs into a creative process. A good example is offered by one of the greatest inventions in the history of civilization: the printing press. As noted in the Wall Street Journal, "The printing press is a classic combinatorial innovation. Each of its key elements—the movable type, the ink, the paper and the press itself—had been developed separately well before Johannes Gutenberg printed his first Bible in the 15th century. Movable type, for instance, had been independently conceived by a Chinese blacksmith named Pi Sheng four centuries earlier. The press itself was adapted from a screw press that was being used in Germany for the mass production of wine (Johnson, 2010)." Gutenberg took materials that others had created and used them in a unique and productive way.

Compared to innovation, first mover and blue ocean strategies, frankly three other aspects far more often lead to initial success for early entrepreneurs. The three are combining existing products, incremental improvements in products and/or service, and new or expanded uses for products. As innovators, research shows a significantly higher percentage of success via improvements compared with truly new ideas, products or services.

Executives apply the concept of bricolage when they combine ideas from existing businesses to create a new business. Think miniature golf is boring? Not when you play at one of Monster Mini Golf's more than twenty-five locations. This company couples a miniature golf course with the thrills of a haunted house. In April 2011, Monster Mini Golf announced plans to partner with the rock band KISS to create a "custom-designed, frightfully fun course [that] will feature animated KISS and monster props lurking in all 18 fairways" in Las Vegas (Monster Mini Golf, 2011).

^{5.} Blue ocean strategy: Creating a new, untapped market rather than competing with rivals in an existing market.

^{6.} **Bricolage:** Using whatever materials and resources happen to be available as the inputs into a creative process.



Figure 6.6: Blue ocean strategy

Many an expectant mother has lamented the unflattering nature of maternity clothes and the boring stores that sell them. Coming to the rescue is Belly Couture, a boutique in Lubbock, Texas, that combines stylish fashion and maternity clothes. The store's clever slogan—"Motherhood is haute"—reflects the unique niche it fills through bricolage. A wilder example is TURISAS, a Finnish rock band that has created a niche for itself by combining heavy metal music with the imagery and costumes of Vikings. The band's website describes their effort at bricolage as "inspirational cinematic battle metal brilliance" (http://www.turisas.com/site/biography/). No one ever claimed that rock musicians are humble.

Strategy at the Movies

Love and Other Drugs

Competitive moves are chosen within executive suites, but they are implemented by frontline employees. Organizational success thus depends just as much on workers such as salespeople excelling in their roles as it does on executives' ability to master strategy. A good illustration is provided in the 2010 film *Love and Other Drugs*, which was based on the nonfiction book *Hard Sell: The Evolution of a Viagra Salesman*.

As a new sales representative for drug giant Pfizer, Jamie Randall believed that the best way to increase sales of Pfizer's antidepressant Zoloft in his territory was to convince highly respected physician Dr. Knight to prescribe Zoloft rather



Figure 6.7: Braveheart meets heavy metal when TURISAS takes the stage.

than the good doctor's existing preference, Ely Lilly's drug Prozac. Once Dr. Knight began prescribing Zoloft, thought Randall, many other physicians in the area would follow suit.

This straightforward plan proved more difficult to execute than Randall suspected. Sales reps from Ely Lilly and other pharmaceutical firms aggressively pushed their firm's products, such as by providing all-expenses-paid trips to Hawaii for nurses in Dr. Knight's office. Prozac salesman Trey Hannigan went so far as to beat up Randall after finding out that Randall had stolen and destroyed Prozac samples. While assault is an extreme measure to defend a sales territory, the actions of Hannigan and the other salespeople depicted in *Love and Other Drugs* reflect the challenges that frontline employees face when implementing executives' strategic decisions about competitive moves.



Figure 6.8: Love and Other Drugs

Key Takeaway

• Firms can take advantage of a number of competitive moves to shake up or otherwise get ahead in an ever-changing business environment.

Exercises

- 1. Find a key trend from the general environment and develop a blue ocean strategy that might capitalize on that trend.
- 2. Provide an example of a product that, if invented, would work as a disruptive innovation. How widespread would be the appeal of this product?
- 3. How would you propose to develop a new foothold if your goal was to compete in the fashion industry?
- 4. Develop a new good or service applying the concept of bricolage. In other words, select two existing businesses and describe the experience that would be created by combining those two businesses.

References

Hambrick, D. C., & Fredrickson, J. W. (2005). Are you sure you have a strategy? *Academy of Management Executive*, 19, 51-62

Johnson, S. (2010, September 25). The genius of the tinkerer. *Wall Street Journal*. Retrieved from http://online.wsj.com/article/SB10001424052748703989304575503730101860838.html

Ketchen, D. J., Snow, C., & Street, V. (2004). Improving firm performance by matching strategic decision making processes to competitive dynamics. *Academy of Management Executive*, 19(4), 29–43.

Kim, W. C., & Mauborgne, R. (2004, October). Blue ocean strategy. Harvard Business Review, 76-85.

Monster Mini Golf. (2011, April 28). KISS Mini Golf to rock Las Vegas this fall. Retrieved from http://www.monsterminigolf.com/mmgkiss.html

Rosmarin, R. (2006, February 7). Nintendo's new look. *Forbes*. Retrieved from http://www.forbes.com/2006/02/07/xbox-ps3-revolution-cx_rr_0207nintendo.html

Upson, J., Ketchen, D. J., Connelly, B., & Ranft, A. (2014, May 20). Competitor analysis and foothold moves. *Academy of Management Journal*.

Responding to Competitors' Moves

Learning Objectives

- 1. Know the three factors that determine the likelihood of a competitor response.
- 2. Understand the importance of speed in competitive response.
- 3. Describe how mutual forbearance can be beneficial for firms engaged in multipoint competition.
- 4. Explain two ways firms can respond to disruptive innovations.
- 5. Understand the importance of fighting brands as a competitive response.

In addition to choosing what moves their firm will make, executives also have to decide whether to respond to moves made by rivals (Figure 6.10 "Responding to Rivals' Moves"). Figuring out how to react, if at all, to a competitor's move ranks among the most challenging decisions that executives must make. Research indicates that three factors determine the likelihood that a firm will respond to a competitive move: awareness, motivation, and capability. These three factors together determine the level of competition tension that exists between rivals (Figure 6.11 "Competitive Tension: The A-M-C Framework").

An analysis of the "razor wars" illustrates the roles that these factors play (Ketchen, Snow, & Street, 2004). Consider Schick's attempt to grow in the razor-system market with its introduction of the Quattro. This move was widely publicized and supported by a \$120 million advertising budget. Therefore, its main competitor, Gillette, was well *aware* of the move. Gillette's *motivation* to respond was also high. Shaving products are a vital market for Gillette, and Schick has become an increasingly formidable competitor since its acquisition by Energizer. Finally, Gillette was very *capable* of responding, given its vast resources and its dominant role in the industry. Because all three factors were high, a strong response was likely. Indeed, Gillette made a preemptive strike with the introduction of the Sensor 3 and Venus Devine a month before the Schick Quattro's projected introduction.

Although examining a firm's awareness, motivation, and capability is important, the results of a series of moves and countermoves are often difficult to predict and miscalculations can be costly. The poor response by Kmart and other retailers to Walmart's growth in the late 1970s illustrates this point. In discussing Kmart's parent corporation (Kresge), a stock analyst at that time wrote, "While we don't expect Kresge to stage any massive invasion of Walmart's existing territory, Kresge could logically act to contain Walmart's geographical expansion.... Assuming some containment policy on Kresge's part, Walmart could run into serious problems in the next few years." Kmart executives also received but ignored early internal warnings about Walmart. A former member of Kmart's board of directors lamented, "I tried to advise the company's management of just what a serious threat I thought [Sam Walton, founder of Walmart] was. But it wasn't until fairly recently that they took him seriously." While the threat of Walmart growth was apparent to some observers, Kmart executives failed to respond. Competition with Walmart later drove Kmart into bankruptcy.

Famed military strategist Carl von Clausewitz once quipped, "The best defense is a good offense." We illustrate a number of key issues surrounding whether and how firms respond when put on the defensive Speed of response is important when under attack. A slow response might lead a beverage firm, for example, to be crushed by the competition. However, despite that fact that RC Cola has been responsible for many innovations in the soft drink industry such as diet and caffeine-free colas, the quick responses of Coca-Cola and Pepsi have kept RC Cola from taking market share from them. Multipoint competition is a situation where a firm faces the same rival in more than one market. Such dynamics can set off wildfires such as in the case of cigarette makers R.J. Reynolds (RJR) and Philip Morris, who compete head-to-head worldwide. When threatened in one market, firms often retaliate in other geographic Mutual forbearance arises when rivals each realize that they have more to lose through aggression against each other than they can gain. United Airlines' decision to not compete in some markets dominated by Southwest Airlines provides an example of this Three main options are available for responding to a disruptive innovation: ignore the disruption, engage in a counterattack using different goods and/or services, or directly match the competitor's move. When online stock trading emerged as a disruptive innovation in the brokerage industry, Merrill Lynch chose the third option and formed its own Internet-based unit. Fighting brands are lower-end brand that a firm introduces to try protect the firm's market share without damaging the firm's existing brands. General Motors' Chevrolet Spark line of inexpensive automobiles and Air Canada's Rouge brand were fighting brands intended to keep their owners from suffering knockout blows.

Figure 6.10: Responding to Rivals' Moves

Speed Kills

Executives in many markets must cope with a rapid-fire barrage of attacks from rivals, such as head-to-head advertising campaigns, price cuts, and attempts to grab key customers. If a firm is going to respond to a competitor's move, doing so quickly is important. If there is a long delay between an attack and a response, this generally provides the attacker with an edge. For example, PepsiCo made the mistake of waiting fifteen months to copy Coca-Cola's May 2002 introduction of Vanilla Coke. In the interim, Vanilla Coke carved out a significant market niche; 29 percent of U.S. households had purchased the beverage by August 2003, and 90 million cases had been sold.

In contrast, fast responses tend to prevent such an edge. Pepsi's spring 2004 announcement of a mid-calorie cola introduction was quickly followed by a similar announcement by Coke, signaling that Coke would not allow this niche to be dominated by its longtime rival. Thus, as former General Electric CEO Jack Welch noted in his autobiography, success in most competitive rivalries "is less a function of grandiose predictions than it is a result of being able to respond rapidly to real changes as they occur. That's why strategy has to be dynamic and anticipatory."



Figure 6.11: Competitive Tension: The A-M-C Framework

So...We Meet Again

Multipoint competition adds complexity to decisions about whether to respond to a rival's moves. With **multipoint competition**, a firm faces the same rival in more than one market. Cigarette makers R. J. Reynolds (RJR) and Philip Morris, for example, square off not only in the United States but also in many countries around the world. When a firm has one or more multipoint competitors, executives must realize that a competitive move in a market can have effects not only within that market but also within others. In the early 1990s, RJR started using lower-priced cigarette brands in the United States to gain customers. Philip Morris responded in two ways. The first response was cutting prices in the United States to protect its market share. This started a price war that ultimately hurt both companies. Second, Philip Morris started building market share in Eastern Europe where RJR had been establishing a strong position. This combination of moves forced RJR to protect its market share in the United States and neglect Eastern Europe.

If rivals are able to establish mutual forbearance, then multipoint competition can help them be successful. **Mutual forbearance**² occurs when rivals do not act aggressively because each recognizes that the other can retaliate in multiple markets. In the late 1990s, Southwest Airlines and United Airlines competed in some but not all markets. United announced plans to form a new division that would move into some of Southwest's other routes. Southwest CEO Herb Kelleher publicly threatened to retaliate in several shared markets. United then backed down, and Southwest had no reason to attack. The result was better performance for both firms. Similarly, in hindsight, both RJR and Philip Morris probably would have been more profitable had RJR not tried to steal market share in the first place. Thus recognizing and acting on potential forbearance can lead to better performance through firms not competing away their profits, while failure to do so can be costly.

Responding to a Disruptive Innovation

When a rival introduces a disruptive innovation that conflicts with the industry's current competitive practices, such as the emergence of online stock trading in the late 1990s, executives choose from among three main responses. First,

- 1. Multipoint competition: A situation in which a firm faces the same rival in more than one market.
- 2. Mutual forbearance: A situation in which rivals do not act aggressively because each recognizes that the other can retaliate in multiple markets.

executives may believe that the innovation will not replace established offerings entirely and thus may choose to focus on their traditional modes of business while ignoring the disruption. For example, many traditional bookstores such as Barnes & Noble did not consider book sales on Amazon to be a competitive threat until Amazon began to take market share from them. Second, a firm can counter the challenge by attacking along a different dimension. For example, Apple responded to the direct sales of cheap computers by Dell and Gateway by adding power and versatility to its products. The third possible response is to simply match the competitor's move. Merrill Lynch, for example, confronted online trading by forming its own Internet-based unit. Here the firm risks cannibalizing its traditional business, but executives may find that their response attracts an entirely new segment of customers. Fortunately, truly disruptive innovations, as compared with incremental and continuous improvements, are relatively rare!

Fighting Brands: Get Ready to Rumble

A firm's success can be undermined when a competitor tries to lure away its customers by charging lower prices for its goods or services. Such a scenario is especially scary if the quality of the competitor's offerings is reasonably comparable to the firm's. One possible response is to lower its prices to prevent customers from abandoning it. This can be effective in the short term, but it does create a long-term problem. Specifically, the firm may have trouble increasing its prices back to their original level in the future. The reduced price will have changed consumer expectation on price points, and may well have devalued the firm's brand if other competitors have not lowered prices too.

The creation of a fighting brand is one move that can prevent this problem. A **fighting brand** is a lower-end brand that a firm introduces to try to protect the firm's market share without damaging the firm's existing brands. In the late 1980s, General Motors (GM) was troubled by the extent to which the sales of small, inexpensive Japanese cars were growing in the United States. GM wanted to recapture these lost sales, but it did not want to harm its existing brands, such as Chevrolet, Buick, and Cadillac, by putting their brand names on low-end cars. GM's solution was to sell small, inexpensive cars under a new brand: Geo.

Interestingly, several of Geo's models were produced in joint ventures between GM and the same Japanese automakers that the Geo brand was created to fight. A sedan called the Prizm was built side by side with the Toyota Corolla by the New United Motor Manufacturing Incorporated (NUMMI), a factory co-owned by GM and Toyota. The two cars were virtually identical except for minor cosmetic differences. A smaller car (the Metro) and a compact sport utility vehicle (the Tracker) were produced by a joint venture between GM and Suzuki. By 1998, the U.S. car market revolved around higher-quality vehicles, and the low-end Geo brand was discontinued.

Some fighting brands are rather short lived. Merck's failed attempt to protect market share in Germany by creating a fighting brand is an example. Zocor, a treatment for high cholesterol, was set to lose its German patent in 2003. Merck tried to keep its high profit margin for Zocor intact until the patent expired as well as preparing for the inevitable competition with generic drugmakers by creating a lower-priced brand, Zocor MSD. Once the patent expired, however, the new brand was not priced low enough to keep customers from switching to generics. Merck soon abandoned the Zocor MSD brand (Ritson, 2009).

Two major airlines experienced similar futility. In response to the growing success of discount airlines such as Southwest, AirTran, Jet Blue, and Frontier, both United Airlines and Delta Airlines created fighting brands. United launched Ted in 2004 and discontinued it in 2009. Delta's Song had an even shorter existence. It was started in 2003 and was ended in 2006. Southwest's acquisition of AirTran in 2011 created a large airline that may make United and Delta lament that they were not able to make their own discount brands more successful.

Despite these missteps, the use of fighting brands is a time-tested competitive move. For example, very successful fighting brands were launched forty years apart by Anheuser-Busch and Intel. After Anheuser-Busch increased the

^{3.} Fighting brand: A lower-end brand that a firm introduces to try protect the firm's market share without damaging the firm's existing brands.



Figure 6.12: The Geo brand was known for its low price and good gas mileage, not for its styling.

prices charged by its existing brands in the mid-1950s (Budweiser and Michelob), smaller brewers started gaining market share. In response, Anheuser-Busch created a lower-priced brand: Busch. The new brand won back the market share that had been lost and remains an important part of Anheuser-Busch's brand portfolio today. In the late 1990s, silicon chipmaker Advanced Micro Devices started undercutting the prices charged by industry leader Intel. Intel responded by creating the Celeron brand of silicon chips, a brand that has preserved Intel's market share without undermining profits. Wise strategic moves such as the creation of the Celeron brand help explain why Intel ranks thirty-second on *Fortune* magazine's list of the "World's Most Admired Corporations." Meanwhile, Anheuser-Busch is the second-most-admired beverage firm, ranking behind Coca-Cola.

Key Takeaway

 When threatened by the competitive actions of rivals, firms possess numerous ways to respond, depending on the severity of the threat.

Exercises

- 1. Why might local restaurants not be in the position to respond to large franchises or chains? What can local restaurants do to avoid being ruined by chain restaurants?
- 2. If a new alternative fuel was found in the auto industry, what are two ways existing car manufacturers might respond to this disruptive innovation?
- 3. How might a firm such as Apple computers use a fighting brand?

References

Ketchen, D. J., Snow, C., & Street, V. (2004). Improving firm performance by matching strategic decision making processes to competitive dynamics. *Academy of Management Executive, 19*(4) 29-43. Ibid.

Ritson, M. (2009, October). Should you launch a fighter brand? *Harvard Business Review*, 65–81.

Making Cooperative Moves

Learning Objectives

- 1. Know the four types of cooperative moves.
- 2. Understand the benefits of taking quick and decisive action.

In addition to strictly competitive moves, firms can also benefit from cooperating with one another. Cooperative moves include strategies such as forming joint ventures and strategic alliances which may allow firms to enjoy successes that could not otherwise be realized (Figure 6.13 "Making Cooperative Moves"). This is because cooperation enables firms to share (rather than duplicate) resources and to learn from one another's strengths, and arguably to address own-firm weaknesses. Firms that enter cooperative relationships take on risks, however, including the loss of control over operations, loss of trade secrets to other firms, and possibly being taken advantage of by partners (Ketchen, Snow, & Street, 2004).

Joint Ventures

A **joint venture**¹ is a cooperative arrangement that involves two or more organizations each contributing to the creation of a new entity. The partners in a joint venture share decision-making authority, control of the operation, and any profits that the joint venture earns. Naturally, firms tend to form joint ventures, rather than pursuing the opportunity themselves, when there is some key advantage in working with another company(s) (shared risk, size of investment, etc.) sufficient to justify the additional effort necessary to create and start a joint venture.

International expansion is one area where joint ventures can be found. The risk and cost of entering a different geographic area, and associated culture, can lead firms into creating a joint venture to reduce risk and cultural learning, and costs of market entry. In April 2011, a joint venture was created between Merck and Sun Pharmaceutical Industries Ltd., an Indian pharmaceutical company. The purpose of the joint venture is to create and sell generic drugs in developing countries. In a press release, a top executive at Sun stressed that each side has important strengths to contribute: "This joint venture reinforces [Sun's] strategy of partnering to launch products using our highly innovative delivery technologies around the world. Merck has an unrivalled reputation as a world leading, innovative, research-driven pharmaceutical company (Merck, 2011)." Both firms contributed executives to the new organization, reflecting the shared decision making and control involved in joint ventures.

In other cases, a joint venture is designed to counter a shared threat. In 2007, brewers SABMiller and Molson Coors Brewing Company created a joint venture called MillerCoors that combines the firms' beer operations in the United States. Miller and Coors found it useful to join their U.S. forces to better compete against their giant rival Anheuser-Busch, but the two parent companies remain separate. The joint venture controls a wide array of brands, including Miller Lite, Coors Light, Blue Moon Belgian White, Coors Banquet, Foster's, Henry Weinhard's, Icehouse, Keystone Premium, Leinenkugel's, Killian's Irish Red, Miller Genuine Draft, Miller High Life, Milwaukee's Best, Molson Canadian,

^{1.} Joint venture: A cooperative arrangement that involves two or more organizations, each contributing to the creation of a new entity.

Peroni Nastro Azzurro, Pilsner Urquell, and Red Dog. This diverse portfolio makes MillerCoors a more potent adversary for Anheuser-Busch than either Miller or Coors would be alone.



Figure 6.13: Making Cooperative Moves

Strategic Alliances

A **strategic alliance**² is a cooperative arrangement between two or more organizations that does not involve the creation of a new entity. In June 2011, for example, Twitter announced the formation of a strategic alliance with

2. Strategic alliance: A cooperative arrangement between two or more organizations that does not involve the creation of a new entity.

Yahoo! Japan. The alliance involves relevant Tweets appearing within various functions offered by Yahoo! Japan (Rao, 2011). The alliance simply involves the two firms collaborating as opposed to creating a new entity together.

The pharmaceutical industry is the location of many strategic alliances. In January 2011, for example, a strategic alliance between Merck and PAREXEL International Corporation was announced. Within this alliance, the two companies collaborate on biotechnology efforts known as biosimilars. This alliance could be quite important to Merck because the global market for biosimilars has been predicted to rise from \$235 million in 2010 to \$4.8 billion by 2015 (PRWeb, 2011).

Colocation

Colocation³ occurs when goods and services offered under different brands are located relatively close to one another. In many cities, for examples, theaters and art galleries are clustered together in one neighborhood. Similarly, auto malls that contain several different car dealerships are found in many areas. Restaurants and hotels located near one another provide customers with a variety of choices. A set of colocated firms can attract a bigger set of customers collectively than the sum that could be attracted to individual locations. If a desired play is sold out, a restaurant overcrowded, or a hotel overbooked, many customers simply patronize another firm in the area.

Because of these benefits, savvy executives in some firms colocate their own brands. The industry that Brinker International competes within is revealed by its stock ticker symbol: EAT. This firm often sites outlets of the multiple restaurant chains it owns on the same street. The Sandman hotel chain and Denny's often sit side by side, saving the Sandman the cost of establishing a restaurant for their customers. Yum! Brands takes this clustering strategy one step further by locating more than one of its brands—A&W, Long John Silver's, Taco Bell, KFC, and Pizza Hut—within a single store.

Co-opetition

Although competition and cooperation are usually viewed as separate processes, the concept of **co-opetition** highlights a complex interaction that is becoming increasingly popular in many industries. Ray Noorda, the founder of software firm Novell, coined the term to refer to a blending of competition and cooperation between two firms. As explained in this chapter's opening vignette, for example, Merck and Roche are rivals in some markets, but the firms are working together to develop tests to detect cancer and to promote a hepatitis treatment. NEC (a Japanese electronics company) has three different relationships with Hewlett-Packard Co.: customer, supplier, and competitor. Some units of each company work cooperatively with the other company, while other units are direct competitors. NEC and Hewlett-Packard could be described as "frienemies"—part friends and part enemies.

Toyota and General Motors provide a well-known example of co-opetition. In terms of cooperation, Toyota and GM vehicles were produced side by side for many years at the jointly owned New United Motor Manufacturing Incorporated (NUMMI) in Fremont, California. NUMMI offered Toyota a lower-risk means of entering the U.S. market. This entry mode was desirable to Toyota because its top executives were not confident that Japanese-style management would work in the United States. Meanwhile, the venture offered GM the chance to learn Japanese management and production techniques—skills that were later used in GM's facilities. NUMMI offered both companies economies of scale in manufacturing and the chance to collaborate on automobile designs. Meanwhile, Toyota and GM compete for market share around the world. In recent years, the firms have been the world's two largest automakers, and they have traded the top spot over time.

In their book titled, not surprisingly, *Co-opetition*, A. M. Brandenberger and B. J. Nalebuff suggest that cooperation is generally best suited for "creating a pie," while competition is best suited for "dividing it up (Brandenberger & Nalebuff,

- 3. Colocation: When goods and services offered under different brands are located close to one another.
- 4. Co-opetition: A blending of competition and cooperation between two firms.

1996)." In other words, firms tend to cooperate in activities located far in the value chain from customers, while competition generally occurs close to customers. The NUMMI example illustrates this tendency—GM and Toyota worked together on design and manufacturing but worked separately on distribution, sales, and marketing. Similarly, a research study focused on Scandinavian firms found that, in the mining equipment industry, firms cooperated in material development, but they competed in product development and marketing. In the brewing industry, firms worked together on the return of used bottles but not in distribution (Bengtsson & Kock, 2000).

Get Moving!

Joseph Addison, an 18th-century poet, is often credited with coining the phrase "He who hesitates is lost." This proverb is especially meaningful in today's business world. It is easy for executives to become paralyzed by the dizzying array of competitive and cooperative moves available to them. Given the fast-paced nature of most industries today, hesitation can lead to disaster. Some observers have suggested that competition in many settings has transformed into **hyper-competition**, which involves very rapid and unpredictable moves and countermoves that can undermine competitive advantages. Under such conditions, it is often better to make a reasonable move quickly rather than hoping to uncover the perfect move through extensive and time-consuming analysis.

The importance of learning also contributes to the value of adopting a "get moving" mentality. This is illustrated in Miroslav Holub's poem "Brief Thoughts on Maps." The discovery that one soldier had a map gave the soldiers the confidence to start moving rather than continuing to hesitate and remaining lost. Once they started moving, the soldiers could rely on their skill and training to learn what would work and what would not. Similarly, success in business often depends on executives learning from a series of competitive and cooperative moves, not on selecting ideal moves.

Key Takeaway

 Cooperating with other firms is sometimes a more lucrative and beneficial approach than directly attacking competing firms.

Exercises

- 1. How could a family jewelry store use one of the cooperative moves mentioned in this section? What type of organization might be a good cooperative partner for a family jewelry store?
- 2. Why is it that "any old map will do" sometimes in relation to strategic actions?

References

Bengtsson, M., & Kock, S. (2000). "Coopetition" in business networks—to cooperate and compete simultaneously. *Industrial Marketing Management*, 29(5), 411–426.

5. Hypercompetition: A situation that involves very rapid and unpredictable moves and countermoves that can undermine competitive advantages.

Brandenberger, A. M., & Nalebuff, B. J. (1996). Co-opetition. New York, NY: Doubleday.

Ketchen, D. J., Snow, C., & Street, V. (2004). Improving firm performance by matching strategic decision making processes to competitive dynamics. *Academy of Management Executive, 19*(4), 29-43. Ibid.

Merck & Co. Inc. (2011, April 11). Merck & Co., Inc., and Sun Pharma establish joint venture to develop and commercialize novel formulations and combinations of medicines in emerging markets. Retrieved from http://www.merck.com/licensing/our-partnership/sun-partnership.html

PRWeb. (2011, February 14). Global biosimilars market to reach US\$4.8 billion by 2015, according to a new report by Global Industry Analysts, Inc. Retrieved from http://www.prweb.com/releases/biosimilars/human_growth _hormone/prweb8131268.htm

Rao, L. (2011, June 14). *Twitter announces "strategic alliance" with Yahoo Japan*. Retrieved from http://www.techcrunch.com/2011/06/14/twitter-announces-firehose-partnership-with-yahoo-japan

Conclusion

This chapter has explained competitive and cooperative moves that executives may choose from when challenged by competitors, and there are a number of options to pick from. Executives may choose to act swiftly by being a first mover in their market, and their firms may benefit if they are offering disruptive innovations to an industry. Executives may also choose a more conservative route by establishing a foothold within an area that can serve as a launching point or by avoiding existing competitors overall by using a blue ocean strategy. When firms are on the receiving end of a competitive attack, they are likely to retaliate to the extent that they possess awareness, motivation, and capability. While responding quickly is often beneficial, mutual forbearance can also be an effective approach. When firms encounter a potentially disruptive innovation, they might ignore the threat, confront it head on, or attack along a different dimension. Executives may also react to competitive attacks by using fighting brands. Rather than engaging in a head-to-head battle with competitors, executives may also choose to engage in a cooperative strategy such as a joint venture, strategic alliance, colocation, or co-opetition. Regardless of the decision executives make, in many cases any attempt to act on a viable road map will result in progress that will get the firm moving in the right direction.

Exercises

- 1. Divide your class into four or eight groups, depending on the size of the class. Each group should select a different industry. Find examples of competitive and cooperative moves that you would recommend if hired as a consultant for a firm in that industry.
- 2. What types of cooperative moves could your college or university use to partner with local, national, and international businesses? What benefits and risks would be created by making these moves?

Attributions

Figure 6.1:

Gold dollars by Bill Brooks (https://www.flickr.com/photos/8011986@N02/2697873692/) used under CC-BY-SA license (https://creativecommons.org/licenses/by-sa/2.0/)

Figure 6.2:

Enchoen27n3200 by 663highland (http://en.wikipedia.org/wiki/File:Enchoen27n3200.jpg) used under CC-BY-SA license (https://creativecommons.org/licenses/by-sa/2.0/)

Figure 6.3:

ASSAMESE CAT SNAKE by Rajibcethosia (http://commons.wikimedia.org/wiki/File:ASSAMESE_CAT_SNAKE.jpg) used under CC-BY-SA license (https://creativecommons.org/licenses/by-sa/2.0/)

Figure 6.4:

DRX TVRdeck hi by T3ku (http://commons.wikimedia.org/wiki/File:DRX_TVRdeck_hi.jpg) used under CC-BY license (http://creativecommons.org/licenses/by/3.0/deed.en) (first); Samsung Galaxy Tab 3 10.1-inch Android Tablet

by Intel Free Press (http://commons.wikimedia.org/wiki/File:Samsung_Galaxy_Tab_3_10.1-inch_Android_Tablet.jpg) used under CC-BY-SA license (http://creativecommons.org/licenses/by-sa/2.0/deed.en) (second); Cd 3d by Jef triforce (http://commons.wikimedia.org/wiki/File:Cd_3d.png) is in the Public Domain (third); IPod nano by Kyro (http://commons.wikimedia.org/wiki/File:IPod_nano.png) used under CC-BY license (http://creativecommons.org/ licenses/by/3.0/deed.en) (fourth); Linhof Technika D.B.P. 4×5 monorail bellows camera by macronix (http://commons.wikimedia.org/wiki/File:Linhof_Technika_D.B.P._4%C3%975_monorail_bellows_camera.jpg) used under CC-BY license (http://creativecommons.org/licenses/by/3.0/deed.en) (fifth); Kodak EasyShare LS743 digital camera by Donmike10 (http://commons.wikimedia.org/wiki/File:Kodak_EasyShare_LS743_digital_camera.jpg) is in the Public Domain (sixth); Mainframe Computer by Purnendu Karmakar (http://commons.wikimedia.org/wiki/ File:Mainframe_Computer.svg) is in the Public Domain (seventh); Desktop personal computer by Jeremy Banks (http://commons.wikimedia.org/wiki/File:Desktop_personal_computer.jpg) under CC-BY license (http://creativecommons.org/licenses/by/3.0/deed.en) (eighth); Mir sailing ship Mz(http://commons.wikimedia.org/wiki/File:Mir_sailing_ship.JPG) is in the Public Domain (ninth); The steam ship Malmö 1838 by Sven Rosborn (http://commons.wikimedia.org/wiki/File:The_steam_ship_Malm%C3%B6_1838.jpg) used under CC-BY-SA license (http://creativecommons.org/licenses/by-sa/2.0/deed.en) (tenth)

Figure 6.5:

IKEA before Open by OiMax (http://www.flickr.com/photos/oimax/118738898/) used under CC-BY license (https://creativecommons.org/licenses/by/2.0/) (first); Insulin pen by PerPlex (http://commons.wikimedia.org/wiki/File:Insulin_pen.JPG) is in the Public Domain (second); Normandy Invasion, June 1944 by Unknown (http://en.wikipedia.org/wiki/File:Normandy_Invasion,_June_1944.jpg) is in the Public Domain (third)

Figure 6.6:

Ocean sunset by Magnus Bråth (https://www.flickr.com/photos/magnusbrath/5328505062/) used under CC-BY license (https://creativecommons.org/licenses/by/2.0/)

Figure 6.7:

Turisas – Jalometalli 2008 – 02 by Cecil (http://en.wikipedia.org/wiki/File:Turisas_-_Jalometalli_2008_-_02.JPG) used under CC-BY-SA license (http://creativecommons.org/licenses/by-sa/3.0/deed.en)

Figure 6.8:

love_and_other_drugs by Marco (http://www.flickr.com/photos/zi1217/5528068221) used under CC-BY license (https://creativecommons.org/licenses/by/2.0/)

Figure 6.10:

0007800000337 500X500 by David Guo (http://commons.wikimedia.org/wiki/File:0007800000337_500X500.jpg) used under CC-BY license (https://creativecommons.org/licenses/by/2.0/) (first); Blank cigarette packet with logo removed cigarettes sticking bv Kiwiev (http://commons.wikimedia.org/wiki/ and out File:Blank_cigarette_packet_with_logo_removed_and_cigarettes_sticking_out.JPG) used under CC-0 license (http://creativecommons.org/publicdomain/zero/1.0/deed.en) Legrandsisters (second); by PR-AR-PHOTO (http://commons.wikimedia.org/wiki/File:Legrandsisters.jpg) is in the Public Domain (third); Stock market quotes in newspaper by Andreas Poike (https://www.flickr.com/photos/andreas_poike/9761565422/) used under CC-BY license (https://creativecommons.org/licenses/by/2.0/) (fourth); Chevrolet Spark LT - Flickr - mick - Lumix by Mick (http://commons.wikimedia.org/wiki/File:Chevrolet_Spark_LT_-_Flickr_-_mick_-_Lumix.jpg) used under CC-BY license (https://creativecommons.org/licenses/by/2.0/) (fifth)

Figure 6.11:

Security Forces Night Patrol by Petty Officer 2nd Class Todd Frantom (http://commons.wikimedia.org/wiki/File:Security_Forces_Night_Patrol.jpg) is in the Public Domain (first); Kugelstoszpendel by Alsterdrache (http://commons.wikimedia.org/wiki/File:Kugelstoszpendel.jpg) used under CC-0 license (http://creativecommons.org/publicdomain/zero/1.0/deed.en) (second); Fire Engine Clay Twp by Cassini83 (http://commons.wikimedia.org/wiki/File:Fire_Engine_Clay_Twp.jpg) is in the Public Domain (third)

Figure 6.12:

Geo Metro Convertible by Bull-Doser (http://commons.wikimedia.org/wiki/File:Geo_Metro_Convertible.JPG) is in the Public Domain

Figure 6.13:

Hong Kong Disney Resort by AsianFC (http://www.flickr.com/photos/9753072@N03/884470146/) used under CC-BY license (https://creativecommons.org/licenses/by/2.0/) (first); Meds by Charles Williams (https://www.flickr.com/photos/charlesonflickr/3926259585/) used under CC-BY license (https://creativecommons.org/licenses/by/2.0/) (second); La Quinta Inn Chicago/Oakbrook Terrace (DuPage County, IL) by DiscoverDuPage (https://www.flickr.com/photos/discoverdupage/2592446245/) used under CC-BY license (https://creativecommons.org/licenses/by/2.0/) (third); USMC-111104-M-YP696-003 by Unknown (http://commons.wikimedia.org/wiki/File:USMC-111104-M-YP696-003.jpg) is in the Public Domain (fourth)

Chapter 7

Competing in International Markets

Learning Objectives

After reading this chapter, you should be able to understand and answer the following questions:

- 1. What are the main benefits and risks of competing in international markets?
- 2. What is the "diamond model," and how does it help explain why some firms compete better in international markets than others?
- 3. What are the various global strategies that firms can adopt?
- 4. What forms of involvement are available to firms that seek to compete in international markets?

Kia Picks Up Speed



Figure 7.1: Kia is enjoying accelerated growth within the global automobile industry.

On June 2, 2011, South Korean automaker Kia announced plans for a major expansion of its American production facility. Capacity at Kia Motors Manufacturing Georgia Inc. (KMMG) was slated to expand 20 percent from 300,000 to 360,000 vehicles per year. In addition to the crossover utility vehicle Sorento, the plant would begin making a sedan named the Optima in September 2011. The expansion of the plant was estimated to cost \$100 million and was expected to create 1,000 new jobs (The Newsmarket.com, 2011).

This ambitious growth was made possible by Kia's superb performance in the U.S. market. KMMG had started building vehicles less than two years earlier after being constructed for a cost of \$1 billion. In 2010, yearly sales in the United States climbed above 350,000 vehicles. Kia's overall share of the U.S. market increased in 2010 for the sixteenth consecutive year. In May 2011, Kia sold more than 48,000 cars and trucks in United States, an increase of more than 53 percent from May 2010 sales levels. The Optima led the way with a whopping 210 percent increase in sales.

Kia was not the only beneficiary of its success. KMMG's location of West Point, Georgia, had been economically devastated when its homegrown textile company, WestPoint Home, shut down its local factories to take advantage of lower labor prices overseas. Following a fierce competition with towns in Mississippi, Kentucky, and other states, West Point was selected in 2006 as the site of Kia's first U.S. manufacturing facility. To win the plant, state and local authorities offered Kia more than \$400 million worth of incentives, including tax breaks, free land, and infrastructure creation.

Georgia's return on this investment included 2,000 new jobs at the plant as well as hundreds of jobs at suppliers that set up shop to support KMMG. The neighboring state of Alabama benefited from KMMG's success too. As of June 2011, nearly sixty companies spread across twenty-three Alabama counties supplied parts or services to KMMG (Kent, 2011).

The name "Kia" means to arise or come up out of Asia (Kia.ca, 2014). This name is very appropriate; Kia rose from humble beginnings as a maker of bicycle parts in 1944 to become a global player in the automobile industry. As of 2011, Kia was producing more than 2.1 million vehicles per year in eight countries. Kias were sold in 172 countries. By 2102, Kia had sold 500,000 vehicles in Canada. Kia employed more than 44,000 people and enjoyed annual revenues in excess of \$20 billion. Fellow South Korean automaker Hyundai owned just over 33 percent of Kia, and the two firms strengthened each other through collaboration. When taking all of these facts into consideration, Kia's slogan—The Power to Surprise—had to make its rivals wonder what surprises the Korean upstart might have in store for them next.



Figure 7.2: Workers in Georgia build Sorentos for South Korea-based Kia.

References

Kent, D. (2011, June 19). *Kia production in Georgia helping companies across Alabama*. Retrieved from http://blog.al.com/businessnews/2011/06/kia_production_in_georgia_help.html

Kia.ca. (2014). Frequently asked questions. Retrieved from http://www.kia.ca/our-history

The Newsmarket.com. (2011, June). Kia Motors Manufacturing in Georgia Begins Expansion Projects ot Support Increased Volume Beginning in 2012. Kia Motors Corporation. Retrieved from http://www.kmmgusa.com/2011/06/kia-motors-manufacturing-georgia-begins-expansion-projects-to-support-increased-volume-beginning-in-2012/

Advantages and Disadvantages of Competing in International Markets

Learning Objectives

- 1. Understand the potential benefits of competing in international markets.
- 2. Understand the risks faced when competing in international markets.

As Kia's experience illustrates, fueled by globalization, international business has become a huge segment of the world's overall economic activity. Amazingly, current projections suggest that, within a few years, the total dollar value of trade across national borders will be greater than the total dollar value of trade within all of the world's countries combined. One driver of the rapid growth of international business over the past two decades has been the opening up of large economies such as China and Russia, which had been mostly closed off to outside investors and producers.

The United States, as a single country, has the world's largest economy. Collectively, the European Union (EU) has a higher GDP than the United States, but of course it is composed of a group of nations. As an illustration of the power of the American economy, consider that, as of early 2011, the economy of just one state—California—if it were a country, would be ranked eighth largest in the world, between the UK and Russia. The U.S. capacity for production of manufactured and agricultural goods is far greater than can be consumed in America alone or NAFTA (North American Free Trade Agreement; includes Canada, Mexico, and the United States). As a result, the overall size of the U.S. economy has led American commerce to be very much intertwined with international markets.

As primarily a trading nation, Canada has also benefited from the rapid growth in international trade and globalization. Given our immense shared border with the United States, it is not surprising that Canada and the U.S. are each others' largest trading partner, and the world's largest trading partnership. In fact, it is fair to say that every Canadian business is affected by international markets to some degree, although services are typically affected to a lesser extent. Tiny businesses such as individual convenience stores and clothing boutiques sell products that are largely imported from abroad. Many Canadian manufacturing firms would be hard pressed to produce for only the Canadian market, as the volumes of potential sales would not allow them to achieve economies of scale. Many large corporations, on both sides of the border (e.g., General Motors (Canada), Coca-Cola, Blackberry, and Microsoft) conduct much of their business internationally (Wikipedia, 2014).

The Economist, a well-respected international magazine, has predicted that the economy of China, just 20 years ago a closed economic backwater, will be larger than that of the United States by 2019, based on real GDP growth, inflation, and the appreciation of the value of the yuan, China's currency (S.C. & D.H., 2014). Economics suggests that the core reason for this remarkable growth has been the gradual opening of China's border to trade. Their initially low salary scale, unlimited labor force, and few manufacturing restrictions have made China a major manufacturing and trade nation. More recently an emerging middle class has begun to fuel national consumption, further increasing the economic wealth of the nation (Wikipedia, 2014).

The domestication of the camel by Arabian travelers fueled two early examples of international trade: spices and silk. Today, camels have been replaced by airplanes, trains, and ships, and international trade is more alluring than ever. Here are three key reasons why executives are enticed to enter new markets.

Access to new customers – China's population is roughly four times as large as that of the United States. While political, cultural, and economic differences add danger to trade with China, the immense size of the Chinese market appeals to American firms.

Lowering costs – Access to cheaper raw materials and labor have led to considerable outsourcing and offshoring. Call centers in India have become so sophisticated that many Indian customer service representatives take extensive language training to learn regional U.S. dialects.

Diversification of business risk – Business risk refers to the risk of an operation failing. Competing in multiple markets allows this risk to be spread out among many economies and customers. Coca-Cola, for example, has a presence in over 200 markets worldwide.

Figure 7.3: Why Compete in New Markets?

Access to New Customers

Perhaps the most obvious reason to compete in international markets is gaining access to new customers. Although the United States currently has the largest economy in the world, it accounts for less than 5 percent of the world's population. Canada ranks at 0.5 percent of the world's population. Selling goods and services to the other 95 percent of people on the planet can be very appealing, especially for companies whose home market is saturated (Figure 7.3 "Why Compete in New Markets?").

Few companies have a stronger "American" identity than McDonald's. Yet McDonald's is increasingly reliant on sales outside the United States. In 2006, the United States accounted for 34 percent of McDonald's revenue, while Europe accounted for 32 percent, and Asia, the Middle East, and Africa accounted for 14 percent. By 2012 Europe was McDonald's biggest source of revenue (39 percent), the U.S. share had fallen to 32 percent, and the collective contribution of Asia, the Middle East, and Africa had jumped to 23 percent. With less than one-third of its sales being generated in its home country, McDonald's is truly a global powerhouse (University of Oregon Investment Group, 2013).



Figure 7.4: Levi's jeans are appreciated by customers worldwide, as shown by this balloon featured at the Putrajaya International Hot Air Balloon Fiesta. (Putrajaya is a planned city south of Kuala Lumpur)

China and India are increasingly attractive markets to U.S. firms. The two most populous nations in the world, both have growing middle classes, defined loosely as people financially able to purchase goods and services that are not merely necessities of life. With their immense population numbers, if only 1 percent of Chinese became middle class over the next three years, that would be 16 million potential new consumers! This trend has created tremendous opportunities for some firms. In 2013, for example, GM sold more vehicles in China than it sold in the United States (3.2 million vs. 2.8 million) (Szczesny, 2014).

GM is not alone in moving into China. Ford Motor Company sold a total of 935,813 vehicles in China in 2013, setting another annual record. Toyota and its two joint-venture partners recorded sales of 917,500 units, a 9.2 percent increase, while Honda's China volume jumped 26 percent to 756,882. Meanwhile, sales for Japanese brands in China continued to suffer early last year amid boycotts and violent protests that occurred after Japan renewed its claims on the disputed Senkakus islands in the East China Sea, noted for their potential offshore oil and gas reserves (Miller, 2014).

Lowering Costs

Offshoring¹ has become a popular yet controversial means of trying to reduce costs. Offshoring involves relocating a business activity to another country. Many Canadian and U.S. companies have closed down operations at home in favor of creating new operations in countries such as China and India that offer cheaper labor. While offshoring can reduce a firm's costs of doing business, the job losses in the firm's home country can devastate local communities, leading to negative publicity.

Many firms that compete in international markets hope to gain cost advantages. When a firm increases sales volume by entering a new country, for example, it may generate economies of scale that lower its overall and average production costs. Economics of scale may be linked to greater production from existing facilities (sharing fixed costs across larger sales) and other shared costs such as research and development (R&D) and marketing. It also has the potential to diversify risks. As well, going international has implications for dealing with suppliers. The growth that overseas expansion creates leads many businesses to purchase supplies in greater amounts and from suppliers in multiple countries, reducing risk. This can provide a firm with stronger leverage when negotiating prices with its existing suppliers.

For example, major companies continue to outsource much of their IT work to specialists, a move that in many cases makes good business sense. The majority of employers (six out of ten) said cost savings was the main benefit of outsourcing, which they estimated at 35 percent on average, according to an IDC survey called *Outsourcing Monitor* in June 2012. Competitive advantage and access to specialized skills also ranked high on the list of benefits, the survey found. Most IT work is still performed in Canada, IDC says, but a growing share of the market is going to companies outside the country. Offshore firms account for \$3 billion of the Canadian outsourced IT market. And their share is rising 20 percent a year. They're handling everything from check processing to large databases, IDC says.

However, a growing number of U.S. companies are finding that offshoring is not providing the benefits they had expected. This has led to a new phenomenon known as **reshoring**, whereby jobs that had been sent overseas are returning home. In some cases, the quality provided by workers overseas is not good enough. Carbonite, a seller of computer back-up services, found that its call center in Boston was providing much stronger customer satisfaction than its call center in India. The Boston operation's higher rating was attained even though it handled the more challenging customer complaints. As a result, Carbonite returned 250 call center jobs to the United States in 2012.

After spending a couple of decades advising Western clients on how to "offshore" their production facilities to low-cost jurisdictions in Asia, business consultancies say it might be time to bring some of that work home. The combination of rising wages in China, elevated shipping costs, and a rethinking of supply chains is making North America the hot "new" global manufacturing hub. Boston Consulting Group predicts the combination of production returning from China and increased exports will create between 600,000 and one million jobs in the United States over the next decade (Flavelle, 2013).

This wave of reshoring has yet to touch Canada's shores, reflecting the country's status as a relatively expensive place to assemble gadgets, parts, and machinery. That raises a policy question for officials in Ottawa and the provincial capitals that they haven't had to consider for a long time: How far are they willing to go to win factory work? (Carmichael, 2012; Ovsey, 2013)

Earlier this year, research company Alix Partners released a report that showed the United States had reached cost parity with Mexico as a preferred "nearshoring" location, and that it would reach similar parity with China by 2015. In lay terms, that means it costs American companies no more to keep their production on home turf than it does to offshore it to traditionally low-cost locales in Asia.

- 1. **Offshoring:** The relocation of a business activity to another country.
- 2. Reshoring: The relocation of jobs that had been sent overseas back to a firm's home country.



Figure 7.5: Concerns about customer service are leading some American firms to shift their call centers back to the United States.

In other cases, the expected cost savings of offshore production have not materialized. In the United States, NCR had been making ATMs and self-service checkout systems in China, Hungary, and Brazil. These machines can weigh more than a ton, and NCR found that shipping them from overseas plants back to the United States was extremely expensive. NCR hired 500 workers to start making the ATMs and checkout systems at a plant in Columbus, Georgia. NCR's plans call for 370 more jobs to be added at the plant by 2014. Similarly, General Electric announced plans to hire approximately 1,300 workers in Louisville, Kentucky, starting in the fall of 2011. These workers make water heaters and refrigerators that had been produced overseas (Isidore, 2011). Snapper, a high-quality lawn mower manufacturer located in Milwaukee, Wisconsin, concluded that the long transportation times from China did not allow them to respond quickly enough to emerging opportunities, often weather related, and so they kept production facilities in the United States.

Diversification of Business Risk

A familiar cliché warns "don't put all of your eggs in one basket." Applied to business, this cliché suggests that there is a certain risk for firms operating in only one country. **Business risk**³ refers to the potential that an operation might fail. If a firm is completely dependent on one country, from either a supply or market perspective, negative economic, political, or natural disasters in that country can create significant difficulty, as the Japanese earthquake of 2011 proved. Just like spreading one's eggs into multiple baskets reduces the chances that all eggs will be broken, business risk is reduced when a firm diversifies across multiple countries.

Consider, for example, natural disasters such as the earthquakes and tsunami that hit Japan in 2011. If Japanese automakers such as Toyota, Nissan, and Honda sold cars only in their home country, the financial consequences could have been grave. Because these firms operate in many countries, however, they were protected from being ruined by

3. Business risk: The potential that a business operation might fail.



Figure 7.6: Firms can reduce business risk by competing in a variety of international markets. For example, the ampm convenience store chain has locations in the United States, Mexico, Brazil, and Japan.

events in Japan. In other words, these firms diversified their business risk by not being overly dependent on their Japanese operations.

American cigarette companies such as Philip Morris and R. J. Reynolds are challenged by trends within Canada, the United States, and Europe. Tobacco use in these areas is declining as laws are passed restricting smoking in public areas and restaurants, high taxation on smoking continues, and society's views of smoking change. In response, cigarette makers are attempting to increase their operations within countries where smoking remains popular so they can remain profitable over time. They have also introduced e-cigerettes as a separate business line to retain customers and profits.

In 2006, for example, Philip Morris spent \$5.2 billion to purchase a controlling interest in Indonesian cigarette maker Sampoerna. This was the biggest acquisition ever in Indonesia by a foreign company. Tapping into Indonesia's population of approximately 230 million people was attractive to Philip Morris in part because nearly two-thirds of men are smokers, and smoking among women is on the rise. As of 2007, Indonesia was the fifth-largest tobacco market in the world, trailing only China, the United States, Russia, and Japan. To appeal to local preferences for cigarettes flavored with cloves, Philip Morris introduced a variety of its signature Marlboro brand called Marlboro Mix 9 that includes cloves in its formulation (T2M, 2007). Although unit sales of Philip Morris products overseas dropped 5 percent from 2012 to 2013, profits rose by concentrating on its profitable, high-profile Marlboro brand.

Since 2009, Philip Morris International and Swedish Match AB have operated a joint venture company that has commercialized smokeless tobacco products outside of Scandinavia and the United States. Through this joint venture company, PMI sells smokeless tobacco products, including Swedish snus (Philip Morris International, 2014).



Figure 7.7: Trends in the decline of cigarette use in the United States and Europe may snuff out profits enjoyed by brands such as Marlboro.

In 1957, a game developed by Oscar-winning film director Albert Lamorisse called "La Conquête du Monde" ("The Conquest of the World") was released in France. Currently produced by Hasbro, the board game now simply called "Risk" continues to entice players with the allure of world domination. Firms venturing into new markets must be willing to face the three risks on the global battlefield that we outline below.



Figure 7.8: Entering New Markets: Worth the Risk?

Political Risk

Although competing in international markets offers important potential benefits, such as access to new customers, the opportunity to lower costs, and the diversification of business risk, going overseas also poses daunting challenges. **Polit**-

ical risk⁴ refers to the potential for government upheaval or interference with business to harm an operation within a country (Figure 7.8 "Entering New Markets: Worth the Risk?").

The relative stability of Canadian, U.S., and European governments leaves citizens unfamiliar with the significant political disruption that can occur with a military takeover (Thailand), military or terrorist insurrection (Egypt), or outright war (Iraq). One example of larger political change is the "Arab Spring," a term used to refer to a series of uprisings in 2011 in countries such as Tunisia, Egypt, Libya, Bahrain, Syria, and Yemen, as their populations sought to overthrow corrupt governments.

Similarly, in 2013 and 2014, military conflict between Russia and Ukraine sent international oil prices upward on fears of further instability in oil-rich countries. Unstable governments associated with such demonstrations and uprisings make it difficult for firms to plan for the future. Over time, a government could become increasingly hostile to foreign businesses by imposing new taxes and new regulations. In extreme cases, a firm's assets in a country may be seized by the national government. This process is called **nationalization.** In recent years, for example, Venezuela has nationalized foreign-controlled operations in the oil, cement, steel, and glass industries.

Countries with the highest levels of political risk tend to be those such as Somalia, Sudan, and Afghanistan whose governments are so unstable that few foreign companies are willing to go there. High levels of political risk are also present, however, in several of the world's important emerging economies, including India, the Philippines, Russia, and Indonesia. This creates a dilemma for firms in that these risky settings also offer enormous growth opportunities. Firms can choose to concentrate their efforts in countries such as Canada, Australia, South Korea, and Japan that have very low levels of political risk, but opportunities in such settings are often more modest (Kostigen, 2011).

Economic Risk

Economic risk⁶ refers to the potential for a country's economic conditions and policies, property rights protections, and currency exchange rates to adversely affect a firm's operations within a country. Executives who lead companies that do business in many different countries have to take stock of these various dimensions and try to anticipate how the dimensions will affect their companies. Because economies are unpredictable, economic risk presents executives with tremendous challenges.

Hyundai and Kia are flagship companies of Hyundai Motor Group, the world's fifth-largest automotive conglomerate. Car sales by Hyundai Motor Co. backtracked in Europe in 2013 amid weak overall market conditions, while its smaller sibling Kia Motors Corp. managed to increase its presence on the continent (*The Korean Herald*, 2014).

Consider, for example, Kia's operations in Europe. Kia has achieved sales volume growth in Europe every year since 2008, increasing market share from 1.7 percent to 2.7 percent in 2013. This success, often going against the overall market downturn, is a tribute to Kia's design, product range, quality, and warranty. As Kia's executives planned for the future, they needed to wonder how economic conditions would influence Kia's future performance in Europe. If inflation and interest rates were to increase in a particular country, this would make it more difficult for consumers to purchase new Kias. If currency exchange rates were to change such that the euro became weaker relative to the South Korean won, this would make a Kia more expensive for European buyers (Kia.com, 2014).

- 4. Political risk: The potential for government upheaval or interference with business to harm an operation within a country.
- 5. Nationalization: The seizure of privately owned business operations by a national government.
- 6. **Economic risk:** The potential for a country's economic conditions and policies, property rights protections, and currency exchange rates to harm a firm's operations.



Figure 7.9: Cuban leader Fidel Castro nationalized the assets of thousands of U.S. companies after overthrowing the previous government.

Cultural Risk

Cultural risk⁷ refers to the potential for a company's operations in a country to struggle because of differences in language, customs, norms, and customer preferences (Figure 7.11 "Cultural Risk: When in Rome"). The history of business is full of colorful examples of cultural differences undermining companies. For example, a laundry detergent company was surprised by its poor sales in the Middle East. Executives believed that their product was being skillfully promoted using print advertisements that showed dirty clothing on the left, a box of detergent in the middle, and clean clothing on the right. A simple and effective message, right? Not exactly. Unlike English and other Western languages, the languages used in the Middle East, such as Hebrew and Arabic, involve reading from right to left. To consumers,

^{7.} **Cultural risk:** The potential for a company's operations in a country to struggle because of differences in language, customs, norms, and customer preferences.



Figure 7.10: Economic risk involves many complex and daunting elements.




Figure 7.11: Cultural Risk: When in Rome

the implication of the detergent ads was that the product could be used to take clean clothes and make them dirty. Not surprisingly, few boxes of the detergent were sold before this cultural blunder was discovered.

A refrigerator manufacturer experienced poor sales in the Middle East because of another cultural difference. The firm used a photo of an open refrigerator in its prints ads to demonstrate the large amount of storage offered by the

appliance. Unfortunately, the photo prominently featured pork, a type of meat that is not eaten by the Jews and Muslims who make up most of the area's population (Ricks, 1993). To get a sense of consumers' reactions, imagine if you saw a refrigerator ad that showed meat from a horse or a dog. You would likely be disgusted. In some parts of world, however, horse and dog meat are accepted parts of diets. Firms must take cultural differences such as these into account when competing in international markets.



Figure 7.12: This photo would not help sell refrigerators in the Middle East because it includes pork, a meat that is taboo in that part of the world.

Cultural differences can cause problems even when the cultures involved are very similar and share the same language. During the 2000 Summer Olympics held in Sydney, Australia, clothing manufacturer Roots was the official outfitter for members of the Canadian Olympic and Paralympic teams. The Roots brand was emblazoned on the Olympians' distinctive uniforms, and the Roots clothing was also sold on-site at the games. The fact that "root" is an Aussie slang for "sexual intercourse" and often replaces the F-bomb in sentences may have somewhat helped its popularity Down Under. Who doesn't want a bag that says "Roots" on it?

RecycleBank is an American firm that specializes in creating programs that reward people for recycling, similar to airlines' frequent-flyer programs. In 2009, RecycleBank expanded its operations into the UK. Executives at RecycleBank became offended when the British press referred to RecycleBank's rewards program as a "scheme." Their concern was unwarranted, however. The word *scheme* implies sneakiness when used in the United States, but a scheme simply means a service in the UK (Maltby, 2010). Differences in the meaning of English words between the United States and the UK are also vexing to American men named Randy, who wonder why Brits giggle at the mention of their name (Figure 7.13 "Watch Your Language").



Figure 7.13: Watch Your Language

Key Takeaway

• Competing in international markets involves important opportunities and daunting threats. The opportunities include access to new customers, lowering costs, and diversification of business risk. The threats include political risk, economic risk, and cultural risk.

Exercises

- 1. Is offshoring ethical or unethical? Why?
- 2. Do you expect reshoring to become more popular in the years ahead? Why or why not?

3. Have you ever seen an advertisement that was culturally offensive? Why do you think that companies are sometimes slow to realize that their ads will offend people?

References

Carmichael, K. (2012, June 20). Canada's 'Reshoring' Opportunity. *The Globe and Mail.* Retrieved from http://www.theglobeandmail.com/report-on-business/economy/canada-competes/canadas-reshoring-opportunity/article4230748/

Chesto, J. (2011, May 24). Boston company gives up on offshoring call center jobs to India, moves them to Maine instead. *Mass.Market*. Retrieved from

http://blogs.wickedlocal.com/massmarkets/2011/05/24/boston-company-gives-up-on-offshoring-call-center-jobs-to-india-moves-them-to-maine-instead/#ixzz3BnH3owUl

Flavelle, D. (2013, February 4). iGate: Offshore firms capture more IT work, study shows. *The Star*. Retrieved from http://www.thestar.com/business/2013/04/10/igate_offshore_firms_capture_more_it_work_study_shows.html

Isidore, C. (2010. July 2). GM's Chinese sales top US. CNNMoney. Retrieved from http://money.cnn.com/2010/07/02/news/companies/gm_china/index.htm

Isidore, C. (2011, June 17). Made in USA: Overseas jobs come home. CNNMoney. Retrieved from http://money.cnn.com/2011/06/17/news/economy/made_in_usa/index.htm

Kia.com. (2014, April 7). *Best-ever monthly and quarterly retail sales for Kia Europe*. Retrieved from http://press.kia.com/eu/press/corporate/14_04_07_29%20-%20record%20q1%20european%20sales/

Kia Corporation. (2009, June 5). Kia sales climb strongly in 10 countries in May. Retrieved from http://www.kia-press.com/press/corporate/20090605-kia%20sales%20 climb%20strongly%20in%2010%20countries.aspx

Kostigen, T. (2011, February 25). Beware: The world's riskiest countries. Market Watch. *Wall Street Journal*. Retrieved from http://www.marketwatch.com/story/beware-the -worlds-riskiest-countries-2011-02-25

Maltby, E. (2010, January 19). Expanding abroad? Avoid cultural gaffes. *Wall Street Journal*. Retrieved from http://online.wsj.com/article/SB100014240527487036 57604575005511903147960.html

Miller, D. (2014, June 11). Ford Motor Company Could Shake Up China's Vehicle Sales Rankings Soon, *The Motley Fool.* Retrieved from http://www.fool.com/investing/general/2014/06/11/ford-motor-company-remains-on-pace-to-shake-up-chi.aspx

Ovsey, D. (2013, November 25). How U.S. Reshoring Will Force Canadian Manufacturers to Innovate – And Change the Very Nature of the Sector. *National Post.* Retrieved from http://business.financialpost.com/2013/11/25/how-u-s-reshoring-will-force-canadian-manufacturers-to-innovate-and-change-the-very-nature-of-the-sector/?__lsa=dba7-a5c6

Philip Morris International. (2014). *Our Brands*. Retrieved from http://www.pmi.com/eng/our_products/pages/our_brands.aspx

Ricks, D. A. (1993). Blunders in international business. Cambridge, MA: Blackwell.

S.C. & D.H. (2014, May 2). Chinese and American GDP Forecasts, Catching the Eagle. Retrieved from http://www.economist.com/blogs/graphicdetail/2014/05/chinese-and-american-gdp-forecasts

Szczesny, J. (2014). *GM sells more cars in China than US again*. MSN Autos. Retrieved from http://editorial.autos.msn.com/gm-sells-more-cars-in-china-than-us-again

T2M. (2007, July 3). *Clove-flavored Marlboro now in Indonesia*. Retrieved from http://www.the-two-malcontents.com/2007/07/clove-flavored-marlboro-now-in-indonesia

The Economist. (2011, January). *Stateside substitutes*. Retrieved from http://www.economist.com/blogs/dailychart/2011/01/comparing_us_states_countries

The Korean Herald. (2014, January 17). *Hyundai's European sales dip, Kia market share edges up in 2013.* Retrieved from http://www.koreaherald.com/view.php?ud=20140117000201

University of Oregon Investment Group. (2013, December 6). *Consumer Goods. McDonald's*. Retrieved from http://uoinvestmentgroup.org/wp-content/uploads/2013/12/MCD-Report-with-formating-that-displays-2018.pdf Wikipedia Organization. (2014). Canada-United States relations. Retrieved from http://en.wikipedia.org/wiki/Canada%E2%80%93United_States_relations

Wikipedia Organization. (2014). Comparison between U.S. states and countries by GDP (nominal). Retrieved from http://en.wikipedia.org/wiki/Comparison_between_U.S._states_and_countries_by_GDP_(nominal)

Drivers of Success and Failure When Competing in International Markets

Learning Objectives

- 1. Explain the elements of the "diamond model."
- 2. Understand how the model helps to explain success and failure in international markets.

The title of a book written by newspaper columnist Thomas Friedman attracted a great deal of attention when the book was released in 2005. In *The World Is Flat: A Brief History of the 21st Century*, Friedman argued that the Internet coupled with globalization and increased liberalization of trade is leveling the competitive playing field between developed and emerging countries. This means that companies exist in a "flat world" because economies across the globe are converging on a single integrated global system (Friedman, 2005). For executives, a key implication is that a firm's being based in a particular country is ceasing to be an advantage or disadvantage, except for industries where transportation is a key aspect of the product.

While Friedman's notion of business becoming a flat world is flashy and attention grabbing, it does not match reality. Research studies conducted since 2005 have found that some firms enjoy advantages based on their country of origin while others suffer disadvantages. A powerful framework for understanding how likely it is that firms based in a particular country will be successful when competing in international markets was provided by Professor Michael Porter of the Harvard Business School (Porter, 1990). The framework is formally known as "the determinants of national advantage," but it is often referred to more simply as "the diamond model" because of its shape (Figure 7.14 "Diamond Model of National Advantage").

According to the model, the ability of the firms in an industry whose origin is in a particular country (e.g., South Korean automakers or Italian shoemakers) to be successful in the international arena is shaped by four factors: (1) their home country's demand conditions, (2) their home country's factor conditions, (3) related and supporting industries within their home country, and (4) strategy, structure, and rivalry among their domestic competitors.

Demand Conditions

Within the diamond model, **demand conditions**¹ refer to the nature and volume of domestic customers (Figure 7.15 "Demand Conditions"). It is tempting to believe that firms benefit when their domestic customers are perfectly willing to purchase inferior products. This would be a faulty belief! Instead, firms benefit when their domestic customers have *high* expectations.

Japanese consumers are known for insisting on very high levels of quality, aesthetics, and reliability. Japanese automakers such as Honda, Toyota, and Nissan reap rewards from this situation. These firms have to work hard to satisfy their domestic buyers. Living up to lofty quality standards at home prepares these firms to offer high-quality prod-

1. Demand conditions: The nature of domestic customers, especially whether they have high expectations of the goods and services that they buy.

giving that country a unique advantage in the global diamond industry. Porter's Determinants of National Advantage (often referred to as the diamond model) includes four key dimensions that help explain why firms located in certain countries are more successful than others in particular industries. Strategy, Structure, and Rivalry - Canada has an overall trade deficit, but it depends in part on the value of the loonie compared to world currencies. When the Canadian dollar is relatively low, Canada exports autos, planes and energy at a higher than normal rate. **Demand Conditions** – Fussy Factor Conditions – The inputs domestic customers help firms present in a country shape prepare for the global arena. firms' global competitiveness. Japanese firms must create The rapid growth of Chinese excellent goods to meet manufacturers has been fueled Japanese consumers' high by the availability of cheap expectations about quality, labor. aesthetics, and reliability. Related and Supporting Industries – Firms benefit when their domestic suppliers and other complementary industries are developed and helpful. Italy's fashion industry is enhanced by the abundance of fine Italian leather and well-known designers.

Diamonds may be a country's best friend. Around half of the world's diamonds are mined in South Africa,

Figure 7.14: Diamond Model of National Advantage

ucts when competing in international markets. In contrast, French car buyers do not stand out as particularly fussy. It is probably not a coincidence that French automakers Renault and Peugeot have struggled to gain traction within the global auto industry.

Demand conditions also help to explain why German automakers such as Porsche, Mercedes-Benz, and BMW create excellent luxury and high-performance vehicles. German consumers value superb engineering. While a car is simply a means of transportation in some cultures, Germans place value on the concept of *fahrvergnügen*, which means "driving pleasure." Meanwhile, demand for fast cars is high in Germany because the country has built nearly 8,000 miles of superhighways known as autobahns. No speed limits for cars are enforced on more than half of the 8,000 miles. Many Germans enjoy driving at 150 miles per hour or more, and German automakers must build cars capable of safely reaching and maintaining such speeds. When these companies compete in the international arena, the engineering and performance of their vehicles stand out.



Figure 7.15: Demand Conditions

Factor Conditions

Factor conditions² refer to the nature of raw material and other inputs, including qualified labor, that firms need to create goods and services (Figure 7.17 "Factor Conditions"). Examples include land, labor, capital markets, and infrastructure. Firms benefit when they have good access to factor conditions and face challenges when they do not. Companies based in Canada and the United States, for example, are able to draw on plentiful natural resources, a skilled labor force, highly developed transportation systems, and sophisticated capital markets to be successful. The dramatic growth of Chinese manufacturers in recent years has been fueled in part by the availability of cheap labor and access to cheap capital.

2. Factor conditions: The nature of raw material and other inputs that firms need to create goods and services.



Figure 7.16: Japanese firms must deliver very high quality to meet the expectations of Japanese consumers.

The factor conditions in a country serve as the basic building blocks of doing business within the country. Below we provide examples of how important factor conditions have provided competitive advantages for firms based in certain different countries. Russia has the greatest land mass of any country in the world and it enjoys vast oil deposits. This abundance of natural resources has Land helped Russia's petroleum industry become one of the largest in the world. India is the seventh largest country in terms of land mass, but its population size is second only to China. Indian firms have gained ground in the international arena within industries that rely on engineering and computer skills. Labour The capital markets in Canada and the United States are two of the largest and most sophisticated in the world. Canada's monetary policies have helped the country thrive amidst a Capital volatile world economy, poised to recover more quickly than Entrepreneurial ability creates national wealth when entrepreneurs develop new innovations that support key industries. Denmark's low start-up costs and high research and development spending Entrepreneurial Ability have fueled success in industries such as pharmaceuticals and

Figure 7.17: Factor Conditions

In some cases, overcoming disadvantages in factor conditions leads companies to develop unique skills. Japan is a relatively small island nation with little room to spare. This situation has led Japanese firms to be pioneers in the efficient use of warehouse space through systems such as **just-in-time inventory management (JIT)**. Rather than storing large amounts of parts and material, JIT management conserves space—and lowers costs—by requiring inputs to a

production process to arrive at the moment they are needed. Their use of JIT management has given Japanese manufacturers an advantage when they compete in international markets.



Figure 7.18: Canadian and American furniture makers benefit from the abundance of high-quality lumber in the United States.

Related and Supporting Industries

Could Italian shoemakers create some of the world's best shoes if Italian leather tanners were not among the world's best? Possibly, but it would be much more difficult. The concept of **related and supporting industries** refers to the extent to which firms' domestic suppliers and other complementary industries are developed and helpful (Figure 7.19 "Related and Supporting Industries"). Italian shoemakers such as Salvatore Ferragamo, Prada, Gucci, and Versace benefit from the availability of top-quality leather within their home country. If these shoemakers needed to rely on imported leather, they would lose some of their flexibility and speed.

The auto industry is a setting where related and supporting industries are very important. Electronics are key components of modern vehicles. South Korean automakers Kia and Hyundai can leverage the excellent electronics provided by South Korean firms Samsung and LG. Similarly, Honda, Nissan, and Toyota are able to draw on the skills of Sony and other Japanese electronics firms. Unfortunately, for French automakers Renault and Peugeot, no French electronics

^{3.} **Just-in-time inventory management (JIT):** A production system that conserves space and lowers costs by requiring inputs to arrive at the moment they are needed.

^{4.} Related and supporting industries: The extent to which firms' domestic suppliers and other complementary industries are developed and helpful.

The Beatles' legendary songwriting team of Lennon and McCartney once wrote that they got by "with a little help from my friends." In Porter's diamond model, the presence of strong friends in the form of related and supporting industries is one of the keys to national advantage. The Great White North has its fair share of successful industries that continue to prosper year after year even in the worst economic climates. Although the Canadian market isn't as large or diverse as some of the other markets in the world, it's every bit as stable if not more so.




Figure 7.19: Related and Supporting Industries

ics firms are standouts in the international arena. This situation makes it difficult for Renault and Peugeot to integrate electronics into their vehicles as effectively as their South Korean and Japanese rivals.

The development of the international Detroit(U.S.)/Windsor (Canada) car manufacturing hub saw many component manufacturing companies set up shop in the region to be near the Big Three auto manufacturing plants. This initiative was accelerated with just-in-time supply chain management. The relatively close location of these manufacturing and design firms continues to attract a strong labor force of engineers and designers of car components and parts, resulting in many new ideas for car manufacturing.

In extreme cases, the poor condition of related and supporting industries can undermine an operation. Kaufman Footwear, formerly the Kaufman Rubber Company, was a shoe manufacturing company in Kitchener, Ontario, that produced well-known brands such as Sorel winter boots, Kingtread work boots, Foamtread slippers, and Black Diamond industrial footwear. The company had sales warehouses across Canada. The Kaufman plant opened in 1908 with 350 employees, and produced rubber footwear for both domestic and foreign markets. By the 1950s, the Canadian rubber footwear industry was feeling the impact of competing imported products, so Kaufman Rubber began manufacturing footwear made from synthetic materials. In 1982, Canada removed import quotas from leather shoe imports, which



Figure 7.20: Fine Italian shoes, such as those found at the famous Via Montenapoleone in Milan, are usually made of fine Italian leather.

eventually snowballed into the demise of much of its national shoe industry. Kaufman declared bankruptcy in 2000, one of the many Canadian shoe manufacturers unable to compete in the face of increased global competition. The Sorel trademark was bought by Columbia Sportswear and continues the brand name today. Canada still has several highly specialized footwear manufacturers, including Boulet Boots, Blondo, La Canadienne, Cougar, Dayton Boots, John Fleuvog, Kamik, Pajar, Roots, and Sorel Footwear.

Firm Strategy, Structure, and Rivalry

The concept of **firm strategy**, **structure**, **and rivalry**⁵ refers to how challenging it is to survive domestic competition (Figure 7.21 "Strategy, Structure, and Rivalry"). The Olympics offer a good analogy for illustrating the positive aspects of very challenging domestic situations. If the competition to make a national team in gymnastics is fierce, the gymnasts who make the team will have been pushed to stretch their abilities and performance. In contrast, gymnasts who faced few contenders in their quest to make a national team will not have been tested with the same level of intensity. When the two types meet at the Olympics, the gymnasts who overcame huge hurdles to make their national teams are likely to have an edge over athletes from countries with few skilled gymnasts.

Companies that have survived intense rivalry within their home markets are likely to have developed strategies and structures that will facilitate their success when they compete in international markets. Hyundai and Kia had to keep pace with each other within the South Korean market before expanding overseas. The leading Japanese automakers—Honda, Nissan, and Toyota—have had to compete not only with one another but also with smaller yet still potent domestic firms such as Isuzu, Mazda, Mitsubishi, Subaru, and Suzuki. In both examples, the need to navigate potent domestic rivals has helped firms later become fearsome international players.

^{5.} Firm strategy, structure, and rivalry: How challenging it is for firms to survive domestic competition.

the intense competition in domestic markets. Cuban cigar brands such as Cohiba are Over one million weavers work in Iran's Persian treasured by cigar aficionados around the rug industry. Part of the magic behind these world-famous carpets is that excellence is needed in order to fly above a crowded domestic market. Belgian firms produce over 200 million tons of German breweries produce over five thousand chocolate each year. Brands that prosper brands of beer. With this high level of domestic despite this domestic competition stand out rivalry, it is not surprising that German beers excel worldwide. when they compete overseas. Say "domo arigato" (Thank you very much) to U.S. movie studios have collectively dominated the Japanese electronics industry, where the global scene since the days of Charlie competitors Seiko, Sony, Hitachi, and others Chaplin and other silent-film stars. push each other to bring smiles to the faces of consumers wanting a new watch, camera, video game system, or robot.

The concept of firm strategy, structure, and rivalry within the diamond model refers to how challenging it is to survive domestic competition. When domestic competition is fierce, the survivors are well prepared for the international arena. Below we offer examples of some of the most renowned exports that have resulted from

Figure 7.21: Strategy, Structure, and Rivalry

If, in contrast, domestic competition is fairly light, a company may enjoy admirable profits within its home market. However, the lack of being pushed by rivals will likely mean that the firm struggles to reach its full potential in creativity and innovation. This undermines the firm's ability to compete overseas and even makes it vulnerable to foreign entry into its home market. Because neither Renault nor Peugeot has been a remarkable innovator historically, these French



Figure 7.22: Succeeding despite difficult domestic competition prepares firms to expand their kingdoms into international markets.

automakers have enjoyed fairly gentle domestic competition. Once the auto industry became a more global marketplace and competition, however, these firms found themselves trailing their Asian rivals.

Key Takeaway

• The likelihood that a firm will succeed when it competes in international markets is shaped by four aspects of its domestic market: (1) demand conditions; (2) factor conditions; (3) related and supporting industries; and (4) strategy, structure, and rivalry among its domestic competitors.

Exercises

- 1. Which of the four elements of the diamond model do you believe has the strongest influence on a firm's fate when it competes in international markets?
- 2. Automakers in China and India have yet to compete on the world stage. Based on the diamond model, would these firms be likely to succeed or fail within the global auto industry?

References

Aeppel, T. (2008, March 3). US shoe factory finds supplies are Achilles' heel. *Wall Street Journal*. Retrieved from http://online.wsj.com/article/SB120450124543206313.html

Friedman, T. L. (2005). *The world is flat: A brief history of the 21st century*. New York, NY: Farrar, Straus and Giroux. Porter, M. E. (1990). *The competitive advantage of nations*. New York, NY: Free Press.

Types of International Strategies

Learning Objectives

- 1. Understand what a multidomestic strategy involves and be able to offer an example.
- 2. Understand what a global strategy involves and be able to offer an example.
- 3. Understand what a transnational strategy involves and be able to offer an example.

A firm that has operations in more than one country is known as a **multinational corporation (MNC).** The largest MNCs are major players within the international arena. Walmart's annual worldwide sales, for example, are larger than the dollar value of the entire economies of Austria, Norway, and Saudi Arabia. Although Walmart tends to be viewed as an American retailer, the firm earns more than one-quarter of its revenues outside the United States. Walmart owns significant numbers of stores, as of mid-2014, in Mexico (2,207), Brazil (556), Japan (437), the United Kingdom (577), Canada (390), Chile (386), Argentina (105), and China (400). Walmart also participates in joint ventures in China (328 stores) and India (5). Even more modestly sized MNCs are still very powerful. If Kia were a country, its current sales level of approximately \$42 billion (in 2012) would place it in the top 75 among the more than 180 nations in the world (Wal-Mart Stores Inc., 2014).

Multinationals such as Kia and Walmart have chosen an international strategy to guide their efforts across various countries. There are three main international strategies available: (1) multidomestic, (2) global, and (3) transnational (Figure 7.23 "International Strategy"). Each strategy involves a different approach to trying to build efficiency across nations while remaining responsive to variations in customer preferences and market conditions.

Multidomestic Strategy

A firm using a **multidomestic strategy**² sacrifices efficiency in favor of emphasizing responsiveness to local requirements within each of its markets. Rather than trying to force all of its American-made shows on viewers around the globe, MTV customizes the programming that is shown on its channels within dozens of countries, including New Zealand, Portugal, Pakistan, and India.

Similarly, food company H. J. Heinz adapts its products to match local preferences. Because some Indians will not eat garlic and onion, for example, Heinz offers them a version of its signature ketchup that does not include these two ingredients.

- 1. Multinational corporation (MNC): A firm that has operations in more than one country.
- 2. **Multidomestic strategy:** To sacrifice efficiency in favor of responsiveness to varying preferences across countries.

on the international strategy of the corporations that provide foods, drinks, and condiments worldwide. Firms choose between the potential trade-offs between efficiency in production/distribution and responsiveness to local market preferences. Below we provide examples of how a firm's decision may provide some answers to how you might fill your belly. Nestlé uses a transnational strategy where some products are available High worldwide while others are only sold in select markets Global Efficiency A global strategy—where minor or no modifications to products and services are made—is used by iconic products such as Tabasco Heinz uses a multidomestic strategy where foods are customized to be responsive to local tastes. Low **Local Responsiveness** Low High

"What's for dinner?" is a question of interest to folks of all nations. The answer depends, in some part,

Figure 7.23: International Strategy

Global Strategy

A firm using a **global strategy** sacrifices responsiveness to local requirements within each of its markets in favor of emphasizing efficiency. This strategy is the complete opposite of a multidomestic strategy. Some minor modifications to products and services may be made in various markets, but a global strategy stresses the need to gain economies of scale by offering essentially the same products or services in each market.

Microsoft, for example, offers the same software programs around the world but adjusts the programs to match local languages. Similarly, consumer goods maker Procter & Gamble attempts to gain efficiency by creating global brands whenever possible. Global strategies also can be very effective for firms whose product or service is largely hidden from the customer's view, such as silicon chip maker Intel. For such firms, variance in local preferences is not very important.

^{3.} Global strategy: To sacrifice responsiveness to local preferences in favor of efficiency.



Figure 7.24: Baked beans flavored with curry? This H. J. Heinz product is very popular in the United Kingdom.

Transnational Strategy

A firm using a **transnational strategy** seeks a middle ground between a multidomestic strategy and a global strategy. Such a firm tries to balance the desire for efficiency with the need to adjust to local preferences within various countries. For example, large fast-food chains such as McDonald's and KFC rely on the same brand names and the same core menu items around the world. These firms make some concessions to local tastes too. In France, for example, wine can be purchased at McDonald's. This approach makes sense for McDonald's because wine is a central element of French diets.

Key Takeaway

• Multinational corporations choose from among three basic international strategies: (1) multidomestic, (2) global, and (3) transnational. These strategies vary in their emphasis on achieving efficiency around the world and responding to local needs.

Exercises

- 1. Which of the three international strategies is Kia using? Is this the best strategy for Kia to be using?
- 4. Transnational strategy: Involves balancing the desire for efficiency with the need to varying preferences across countries.

2. Identify examples of companies using each of the three international strategies other than those described above. Which company do you think is best positioned to compete in international markets?

References

Standard & Poor's Ratings Services. (2014). *Stock report on Walmart*. Retrieved from http://www.standardandpoors.com/ratings/en/us?rpqSearch=NO&pageNav=No&searchText=Walmart%20stores%20Inc.&searchField=Entity

Wal-Mart Stores Inc. (2014). *Our Locations*. Retrieved from http://corporate.walmart.com/our-story/our-business/locations/

Options for Competing in International Markets

Learning Objectives

- 1. Understand the various options for entering an international market.
- 2. Be able to provide an example of a firm using each option.

When the executives in charge of a firm decide to enter a new country, they must decide how best to do it. There are five basic options available: (1) exporting, (2) creating a wholly owned subsidiary, (3) franchising, (4) licensing, and (5) creating a joint venture or strategic alliance (Figure 7.25 "Market entry options"). These options vary in terms of how much control a firm has over its operation, initial cost of entry, how much risk is involved, and what share of the operation's profits the firm gets to keep.

Exporting

Exporting¹ involves creating goods within a firm's home country and then shipping them to another country. Once the goods reach foreign shores, the exporter's role is over. A local firm then sells the goods to local customers. Many firms that expand overseas start out as exporters because exporting offers a low-cost method to find out whether a firm's products are appealing to customers in other lands. Some Asian automakers, for example, first entered the U.S. market though exporting. Small firms may rely on exporting because it is a low-cost option.

Once a firm's products are found to be viable in a particular country, exporting often becomes undesirable. A firm that exports its goods loses control of them once they are turned over to a local firm for sale locally. This local distributor may treat customers poorly and thereby damage the firm's brand. Also, an exporter only makes money when it sells its goods to a local firm, not when end users buy the goods. Executives may want their firm rather than a local distributor to enjoy the profits that are made when products are sold to individual customers.

Licensing

While franchising is an option within service industries, **licensing**² is most frequently used in manufacturing industries. Licensing involves granting a foreign company the right to create a company's product within a foreign country in exchange for a fee. These relationships often center on patented technology. A firm that grants a license avoids absorbing a lot of startup costs, but typically loses some control over how its technology is used, including quality control.

- 1. Exporting: Creating goods within a firm's home country and then shipping them to another country where they are sold to customers by a local firm.
- 2. Licensing: One organization grants another the right to create its product, often using patented technology, in exchange for a fee.

When trying to match their goods and services with the promise of love from a new market, executives have multiple entry options—but they should carefully consider each, lest the romance be short-lived. Exporting involves creating goods at home and then shipping them to another country. Civilian aircraft is a top-ten U.S. export to countries such as Japan, China, Germany, Italy, and France that want to make their skies friendlier for travel. A wholly owned subsidiary is a business operation in a foreign country that a firm fully owns. Intel established IPLS—a wholly owned subsidiary in Ireland—to facilitate and manage its research throughout the "Emerald Isle." Franchising involves "renting" a firm's brand name and business processes to local entrepreneurs. Curves International has used franchising to bulk up its fitness empire to include over sixty countries. Licensing involves granting a foreign company the right to create a company's product in exchange for a fee. This option is frequently used in manufacturing industries, such as when Coca-Cola licenses their secret formulas to local bottlers (without revealing the formulas, of course). In a joint venture, two or more organizations each contribute to the creation of a new entity. In a strategic alliance, firms work together cooperatively without forming a new organization. Canada Post Corporation has formed a joint venture with Bank of Montreal in the EPOST electronic bill aggregation, presentment and payment system. CBC-Radio Canada has developed alliances with other media businesses such as the Toronto Star, the National Post, Maclean's Magazine and La Presse. Combined efforts have resulted in joint coverage of major stories like health care and education.

French philosopher Michel de Montaigne once quipped that marriage is "a market which has nothing free but the entrance."

Figure 7.25: Market entry options

Profits are limited to the fees that it collects from the local firm and firms must be aware of the degree of risk to intellectual property loss.

A historical example involving licensing illustrates how rapidly events can change within the international arena. By the time Japan surrendered to the United States and its Allies in 1945, World War II had crippled the country's industrial infrastructure. In response to this problem, Japanese firms imported a great deal of technology, especially from American firms. When the Korean War broke out in the early 1950s, the American military relied on Jeeps made in Japan using licensed technology. In just a few years, a mortal enemy had become a valuable ally.

Franchising

Franchising³ has been used by many firms that compete in service industries to develop a worldwide presence (Figure 7.27 "Franchising: A Leading American Export"). Subway, the UPS Store, and Hilton Hotels are just a few of the firms

3. **Franchising:** An organization (called a franchisor) grants the right to use its brand name, products, and processes to other organizations (known as franchisees) in exchange for an upfront payment (a franchise fee) and a percentage of the franchisees' revenues (a royalty fee).



Figure 7.26: Exporting often relies on huge cargo ships, such as this one.

that have done so. Franchising involves an organization (called a franchisor) granting the right to use its brand name, products, and processes to other organizations (known as franchisees) in exchange for an upfront payment (a franchise fee) and a percentage of franchisees' revenues (a royalty fee).

Franchising is an attractive way to enter foreign markets because it requires little financial investment by the franchisor. Indeed, local franchisees must pay the vast majority of the expenses associated with getting their businesses up and running. On the downside, the decision to franchise means that a firm will get to enjoy only a small portion of the profits made under its brand name. Also, local franchisees may behave in ways that the franchisor does not approve. For example, KFC was angered by some of its franchisees in Asia when they started selling fish dishes without KFC's approval. It is often difficult to fix such problems because laws in many countries favor local businesses. As well, franchises are only successful if franchisees are provided with a simple and effective business model. Executives thus need to avoid expanding internationally through franchising until their formula has been perfected.

However, no franchise is a foolproof money maker. Tim Hortons, Canada's largest fast-food restaurant, began a partnership with the American dairy chain Cold Stone Creamery in 2009, but ended the affiliation in 2014. Tim Hortons has about 3,600 stores in Canada, almost 900 in United States and about 40 in the Persian Gulf. Initially, the U.S. stores were the result of natural expansion in Canadian border areas. However, in 2010, Tim Hortons announced it was closing 36 stores in the northeastern United States due to high competition in the New England area. Those stores, now closed, made less than half the average company per store sales. In the announcement, the company stated that it would concentrate its efforts on its core markets such as Western Canada. To that end, in 2014, the firm announced the planned opening of another 500 stores in Canada, and a return to the United States with 300 new stores opening there too (Shaw, 2014).

Strategy at the Movies

Gung Ho

Can American workers survive under Japanese management? Although this sounds like the premise for a bad reality TV show, the question was a legitimate consideration for General Motors (GM) and Toyota in the early 1980s. GM was struggling at the time to compete with the inexpensive, reliable, and fuel-efficient cars produced by Japanese firms. Meanwhile, Toyota was worried that the U.S. government would limit the number of foreign cars that could be import-



Figure 7.27: Franchising: A Leading American Export

ed. To address these issues, these companies worked together to reopen a defunct GM plant in Fremont, California, in 1984 that would manufacture both companies' automobiles in one facility. The plant had been the worst performer in the GM system; however, under Toyota's management, the New United Motor Manufacturing Incorporated (NUMMI) plant became the best factory associated with GM—using the same workers as before! Despite NUMMI's eventual success, the joint production plant experienced significant growing pains stemming from the cultural differences between Japanese managers and American workers.

The NUMMI story inspired the 1986 movie *Gung Ho* in which a closed automobile manufacturing plant in Hadleyville, Pennsylvania, was reopened by Japanese car company Assan Motors. While Assan Motors and the workers of Hadleyville were both excited about the venture, neither was prepared for the differences between the two cultures. For example, Japanese workers feel personally ashamed when they make a mistake. When manager Oishi Kazihiro failed to meet production targets, he was punished with "ribbons of shame" and forced to apologize to his employees for let-

ting them down. In contrast, American workers were presented in the film as likely to reject management authority, prone to fighting at work, and not opposed to taking shortcuts.

When Assan Motors' executives attempted to institute morning calisthenics and insisted that employees work late without overtime pay, the American workers challenged these policies and eventually walked off the production line. Assan Motors' near failure was the result of differences in cultural norms and values. *Gung Ho* illustrates the value of understanding and bridging cultural differences to facilitate successful cross-cultural collaboration, value that was realized in real life by NUMMI.



Figure 7.28: Ford Mustang Assembly Line

Joint Ventures and Strategic Alliances

Within each market entry option, a firm must choose between maintaining strong control of operations (wholly owned subsidiary) or turning most control over to a local firm (exporting, franchising, and licensing). In some cases, however, executives find it beneficial to work closely with one or more local partners in a joint venture or a strategic alliance. In a joint venture, two or more organizations each contribute to the creation of a new entity. In a strategic alliance, firms work together cooperatively, but no new organization is formed. In both cases, the firm and its local partner or partners share decision-making authority, control of the operation, and any profits that the relationship creates.

Joint ventures and strategic alliances are especially attractive when a firm believes that working closely with locals will provide it with important knowledge about local conditions and facilitate acceptance of their involvement by government officials and consumers. In the late 1980s, China was a difficult market for North American businesses to enter. Executives at KFC saw China as an attractive country because chicken is a key element of Chinese diets. After considering the various options for entering China with its first restaurant, KFC decided to create a joint venture with three local organizations. KFC owned 51 percent of the venture; having more than half of the operation was advantageous in case disagreements arose. A Chinese bank owned 25 percent, the local tourist bureau owned 14 percent, and the final 10 percent was owned by a local chicken producer who would supply the restaurant with its signature food item.

Having these three local partners helped KFC navigate the cumbersome regulatory process that was in place and allowed the American firm to withstand the scrutiny of wary Chinese officials. Despite these advantages, it still took more than a year for the store to be built and approved. Once open in 1987, however, KFC was an instant success in China. As China's economy gradually became more and more open, KFC was a major beneficiary. By the end of 1997,

KFC operated 191 restaurants in 50 Chinese cities. By the start of 2011, there were approximately 3,200 KFCs spread across 850 Chinese cites. Roughly 90 percent of these restaurants are wholly owned subsidiaries of KFC—a stark indication of how much doing business in China has changed over the past twenty-five years.



Figure 7.29: As of early 2011, KFC was opening a new store in China every eighteen hours on average.

Creating a Wholly Owned Subsidiary

A **wholly owned subsidiary**⁴ is a business operation in a foreign country that a firm fully owns. A firm can develop a wholly owned subsidiary through a **greenfield venture**,⁵ meaning that the firm creates the entire operation itself. Another possibility is purchasing an existing operation from a local company or another foreign operator.

Regardless of whether a firm builds a wholly owned subsidiary "from scratch" or purchases an existing operation, having a wholly owned subsidiary can be attractive because the firm maintains complete control over the operation and gets to keep all of the profits (or losses) that the operation makes. A wholly owned subsidiary can be quite risky, however, because the firm must pay all of the expenses required to set it up and operate it. Kia, for example, spent \$1 billion to build its U.S. factory. Many firms are reluctant to spend such sums, especially in more volatile countries, because they fear that they may never recoup their investments.

Key Takeaway

• When entering a new country, executives can choose exporting, creating a wholly owned subsidiary, franchising, licensing, and creating a joint venture or strategic alliance. The key issues of how much control a firm has over its operation, how much risk is involved, and what share of the operation's profits the firm gets to keep all vary across these options.

Exercises

- 1. Do you believe that KFC would have been so successful in China today if executives had tried to make their first store a wholly owned subsidiary? Why or why not?
- 2. The typical joint venture only lasts a few years. Why might joint ventures dissolve so quickly?

References

Shaw, H. 2014, February 25. Tim Hortons Inc to open 500 new stores in Canada, 300 in U.S. *Financial Post.* Retrieved from http://business.financialpost.com/2014/02/25/tim-hortons-inc-to-open-800-new-stores/

^{4.} **Wholly owned subsidiary:** A business operation in a foreign country that a firm fully owns.

^{5.} **Greenfield venture:** A foreign operation that a firm creates entirely by itself.

Conclusion

This chapter has explained strategies related to competition in international markets. When considering competing in foreign markets, executives must consider the benefits and risks when making decisions about whether to expand overseas. Executives would also benefit from considering their current (domestic) demand conditions, factor conditions, related and supporting industries, and strategy, structure, and rivalry, all of which can affect the probability of success in foreign markets. When a firm does venture overseas, a decision must be made about whether its international strategy will be multidomestic, global, or transnational. Finally, when leading a firm to enter a new market, executives can choose to manage the operation via exporting, creating a wholly owned subsidiary, franchising, licensing, or creating a joint venture or strategic alliance.

Exercises

- 1. Divide your class into four or eight groups, depending on the size of the class. Each group should select a different industry. Find examples of each international strategy for your industry. Discuss which strategy seems to be the most successful in your selected industry.
- 2. This chapter discussed Kia and other automakers. If you were assigned to turn around a struggling automaker such as General Motors or Chrysler, what actions would you take to revive the company's prospects within the global auto industry?

Attributions

Figure 7.1:

Kia Venga interior by LSDSL (http://commons.wikimedia.org/wiki/File:Kia_Venga_interior.jpg) used under CC-BY-SA license (http://creativecommons.org/licenses/by-sa/3.0/deed.en)

Figure 7.2:

2011 Kia Sorento LX 2 — 02-13-2010 by IFCAR (http://commons.wikimedia.org/wiki/File:2011_Kia_Sorento_LX_2_-_02-13-2010.jpg) is in the Public Domain Figure 7.3:

Desert road camel-other by photos8.com (http://commons.wikimedia.org/wiki/File:Desert_road_camel-other.jpg) used under CC-BY license (https://creativecommons.org/licenses/by/2.0/)

Figure 7.4:

2nd Putrajaya International Hot Air Balloon Fiesta 2010 by Kevin Poh (http://www.flickr.com/photos/kevinpoh/4446228896) used under CC-BY license (https://creativecommons.org/licenses/by/2.0/)

Figure 7.5:

State Farm Call Center by State Farm (https://www.flickr.com/photos/statefarm/8163895040/) used under CC-BY license (https://creativecommons.org/licenses/by/2.0/)

Figure 7.6:

ampm by MASA (http://commons.wikimedia.org/wiki/File:Ampm.JPG) used under CC-BY-SA license (http://creativecommons.org/licenses/by-sa/3.0/deed.en)

Figure 7.7:

Marlboroultralights by Autodesigner (http://en.wikipedia.org/wiki/File:Marlboroultralights.JPG) used under CC-0 license (http://creativecommons.org/publicdomain/zero/1.0/deed.en)

Figure 7.8:

Risk by The Fayj (http://www.flickr.com/photos/fayjo/333325967/) used under CC-BY license (https://creativecommons.org/licenses/by/2.0/)

Figure 7.9:

Cuba.FidelCastro.02 by Hajor (http://commons.wikimedia.org/wiki/File:Cuba.FidelCastro.02.jpg) used under CC-BY license (https://creativecommons.org/licenses/by/2.0/)

Figure 7.10:

Euro Debt Crisis – Black and White – Horizontal by EuroCrisisExplained .co.uk (https://www.flickr.com/photos/euro-crisisexplained/7811187020/) used under CC-BY license (https://creativecommons.org/licenses/by/2.0/)

Figure 7.11:

Known shoes soles by Zalman992 (http://commons.wikimedia.org/wiki/File:Known_shoes_soles.jpg) used under CC-BY-SA license (http://creativecommons.org/licenses/by-sa/3.0/deed.en) (first); Bikini Open 121 by Bikini Open (https://www.flickr.com/photos/bikiniopen/3381831542/) used under CC-BY license (https://creativecommons.org/ licenses/by/2.0/) (second); A-OK by Faceofwiki (http://commons.wikimedia.org/wiki/File:A-OK.JPG) used under CC-0 license (http://creativecommons.org/publicdomain/zero/1.0/deed.en) (third); Alarm Clocks 20101107a by Batholith (http://commons.wikimedia.org/wiki/File:Alarm_Clocks_20101107a.jpg) is in the Public Domain (fourth); Chocolate-chip-cookie-crumbs-on-plate by Knoell8504 (http://commons.wikimedia.org/wiki/File:Chocolate-chipcookie-crumbs-on-plate.png) used under CC-BY-SA license (http://creativecommons.org/licenses/by-sa/3.0/deed.en) (fifth); Woman eating apple by Bill Branson (http://commons.wikimedia.org/wiki/ (1) File:Woman_eating_an_apple_(1).jpg) is in the Public Domain (sixth); Stare by John O'Nolan (https://www.flickr.com/ photos/johnonolan/5729506059/) used under CC-BY license (https://creativecommons.org/licenses/by/2.0/) (seventh)

Figure 7.12:

this is what my fridge looks like right now by Jonny Hunter (https://www.flickr.com/photos/jonnyhunter/3740897011/) used under CC-BY license (https://creativecommons.org/licenses/by/2.0/)

Figure 7.13:

Harry Potter by Joya Wu (http://www.flickr.com/photos/airencn/2770897336/) used under CC-BY license (https://creativecommons.org/licenses/by/2.0/) (first); Stroller&baby,japan by katorisi (http://commons.wikimedia.org/wiki/File:Stroller%26baby,japan.JPG) CC-BY license used under OL-SR90-2 (https://creativecommons.org/licenses/by/3.0/) (second); by Don snooker (http://commons.wikimedia.org/wiki/File:OL-SR90-2.png) under CC-BY-SA license (http://creativecommons.org/licenses/by-sa/3.0/deed.en) (third); SS **Bull-Doser** Chevrolet Nova by (http://commons.wikimedia.org/wiki/File:Chevrolet_Nova_SS.jpg) is in the Public Domain (fourth)

Figure 7.14:

Diamond Paperweight 8-24-09 4 by Steven Depolo (https://www.flickr.com/photos/stevendepolo/3853300537/) used under CC-BY license (https://creativecommons.org/licenses/by/2.0/)

Figure 7.15:

Honda-Civic by Greudin (http://commons.wikimedia.org/wiki/File:Honda-Civic.jpg) used under CC-BY license (https://creativecommons.org/licenses/by/2.0/) (first); Renault Clio I Phase II Fünftürer RN by Thomas doerfer (http://commons.wikimedia.org/wiki/File:Renault_Clio_I_Phase_II_F%C3%BCnft%C3%BCrer_RN.JPG) used under CC-BY-SA license (http://creativecommons.org/licenses/by-sa/3.0/deed.en) (second); BMW 420i GranCoupé M Sport (F36) front by Tokumeigakarinoaoshima (http://commons.wikimedia.org/wiki/File:BMW_420i_GranCoup%C3%A9_M_Sport_(F36)_front.JPG) used under CC-0 license

(http://creativecommons.org/publicdomain/zero/1.0/deed.en) Kaotic.nite (third); Ferrari California1 by (http://commons.wikimedia.org/wiki/File:Ferrari_California1.jpg) used under CC-BY license (https://creativecommons.org/licenses/by/3.0/) H1opentop The by Real Polymath (http://commons.wikimedia.org/wiki/File:H1opentop.jpg) is in the Public Domain (fifth)

Figure 7.16:

FEMA – 46187 – Japanese Delegations Visits FEMA Louisiana Recovery Office by Manny Broussard (http://commons.wikimedia.org/wiki/File:FEMA_-_46187_-_Japan-

 $ese_Delegations_Visits_FEMA_Louisiana_Recovery_Office.jpg) \ is \ in \ the \ Public \ Domain$

Figure 7.17:

Nuvola Russian flag by Min's (http://commons.wikimedia.org/wiki/File:Nuvola_Russian_flag.svg) is in the Public Domain (first); Nuvola Indian flag by Min's (http://commons.wikimedia.org/wiki/File:Nuvola_Indian_flag.svg) is in (second); Min's (http://commons.wikimedia.org/wiki/ Domain Nuvola Canada flag by File:Nuvola_Canada_flag.svg) the Public Domain (third); Nuvola Danish flag by Min's is in (http://commons.wikimedia.org/wiki/File:Nuvola_Danish_flag.svg) is in the Public Domain (fourth)

Figure 7.18:

Bois coupé dans le hangar by Dinkum (http://commons.wikimedia.org/wiki/File:Bois_coup%C3%A9_dans_le_hangar.JPG) used under CC-0 license (http://creativecommons.org/publicdomain/zero/1.0/deed.en)

Figure 7.19:

McCormick Tractor by Brian Forbes (http://commons.wikimedia.org/wiki/File:McCormick_Tractor.jpg) used under CC-BY license (https://creativecommons.org/licenses/by/2.0/) (first); Randall Cattle in Vermont by CTPhil (http://commons.wikimedia.org/wiki/File:Randall_Cattle_in_Vermont.jpg) is in the Public Domain (second); Wind turbine repairs by Rudolf Ammann (http://commons.wikimedia.org/wiki/File:Wnd_turbine_repairs.jpg) used under CC-BY license (https://creativecommons.org/licenses/by/2.0/) (third); Oil Pump (8037088873) by Tony Higsett (http://commons.wikimedia.org/wiki/File:Oil_Pump_(8037088873).jpg) used under CC-BY license (https://creativecommons.org/licenses/by/2.0/) (fourth); by True Tech Talk Time (http://commons.wikimedia.org/wiki/File:2Wire_2701.JPG) under CC-BY-SA used license (http://creativecommons.org/licenses/by-sa/3.0/deed.en) (fifth); Blackberry 8900 ColorIsOff by LP-mn (http://commons.wikimedia.org/wiki/File:Blackberry_8900_ColorIsOff.jpg) is in the Public Domain (sixth); Koman90 Photography porter (http://commons.wikimedia.org/wiki/ graduation by by carolyne File:Koman90_uei_graduation.JPG) used under CC-BY-SA license (http://creativecommons.org/licenses/by-sa/3.0/ deed.en) (seventh); Hotel Room (9638499309) by William Warby (http://commons.wikimedia.org/wiki/ File:Hotel_Room_(9638499309).jpg) used under CC-BY license (https://creativecommons.org/licenses/by/2.0/) (eighth); Hyundai assembly line by Taneli Rajala (http://commons.wikimedia.org/wiki/ File:Hyundai_car_assembly_line.jpg) used under CC-BY license (http://creativecommons.org/licenses/by/2.5/deed.en) Aeriel picture, Revelstoke Dam by Kelownian Pilot (http://commons.wikimedia.org/wiki/ File:Aeriel_picture,_Revelstoke_Dam.jpg) used under CC-BY-SA license (http://creativecommons.org/licenses/by-sa/ 3.0/deed.en) (tenth)

Figure 7.20:

Milan Montenapoleone 16 by Warburg (http://en.wikipedia.org/wiki/File:Milan_Montenapoleone_16.JPG) used under CC-BY-SA license (http://creativecommons.org/licenses/by-sa/3.0/deed.en)

Figure 7.21:

Cuban Cigars by Alex Brown (https://www.flickr.com/photos/alexbrn/27976290/) used under CC-BY license (https://creativecommons.org/licenses/by/2.0/) (first); Antique Persian Kerman Rug by Alen Erfanian (http://commons.wikimedia.org/wiki/File:Antique_Persian_Kerman_Rug.jpg) used under CC-BY license (http://creativecommons.org/licenses/by/4.0/deed.en) (second); Meeresfruchte Kirschblut by (http://commons.wikimedia.org/wiki/File:Meeresfruchte.jpg) is in the Public Domain (third); Ceramic beer steins by (https://www.flickr.com/photos/quinet/10097923705/) Thomas Quine used under CC-BY license (https://creativecommons.org/licenses/by/2.0/) (fourth); Sony-PlayStation-4-PS4-wDualShock-4 by Evan-Amos (http://commons.wikimedia.org/wiki/File:Sony-PlayStation-4-PS4-wDualShock-4.jpg) is in the Public Domain (fifth); Charlie Chapline by P.D Jankens (http://commons.wikimedia.org/wiki/File:Charlie_Chaplin.jpg) is in the Public Domain (sixth)

Figure 7.22:

Leicester Square Burger King by Chrisloader (http://en.wikipedia.org/wiki/File:Leicester_Square_Burger_King.jpg) used under CC-BY-SA license (http://creativecommons.org/licenses/by-sa/3.0/deed.en)

Figure 7.23:

Tabasco by kenny_lex (http://www.flickr.com/photos/kenny_lex/3059058350/) used under CC-BY license (https://creativecommons.org/licenses/by/2.0/) (first); Green Tea Kit-Kat (from Japan) by Andrew Maiman (http://www.flickr.com/photos/amaiman/5550834826/) used under CC-BY license (https://creativecommons.org/ licenses/by/2.0/) (second); Butterfinger by Bodo (http://www.flickr.com/photos/64448029@N05/5901416357/) used under CC-BY license (https://creativecommons.org/licenses/by/2.0/) (third); Kit-Kat new by Ged Carroll (http://www.flickr.com/photos/renaissancechambara/4241378353/) under CC-BY license (https://creativecommons.org/licenses/by/2.0/) (fourth); Project 365 #138: 180509 Oooooh, cheeky! By Pete (http://www.flickr.com/photos/comedynose/3542592243/) used under CC-BY license (https://creativecommons.org/ licenses/by/2.0/) (fifth); CreativeTools.se - PackshotCreator - Heinz Chili Sauce by Creative Tools (http://www.flickr.com/photos/creative_tools/4293407348/) under CC-BY used (https://creativecommons.org/licenses/by/2.0/) (sixth); HP Sauce - 2 by Windell Oskay (http://www.flickr.com/photos/oskay/4578993380/) used under CC-BY license (https://creativecommons.org/licenses/by/2.0/) (seventh)

Figure 7.24:

Curry Beanz by Gordon Joly (http://commons.wikimedia.org/wiki/File:Curry_Beanz.jpg) used under CC-BY-SA license (http://creativecommons.org/licenses/by-sa/3.0/deed.en)

Figure 7.25:

WestJet Boeing 737-8CT | C-GWSZ / 812 | "Walt Disney Livery" | Flight WS2660 from YYZ to MBJ by Lord of the Wings© (https://www.flickr.com/photos/aseemsjohri/14513060711/) used under CC-BY-SA license (https://creativecommons.org/licenses/by-sa/2.0/) (first); Intel 486 DX by yellowcloud (https://www.flickr.com/photos/yellowcloud/4525292434/) used under CC-BY license (https://creativecommons.org/licenses/by/2.0/) (second); US Navy 050507-N-3289C-028 Gunners Mate 2nd Class Matthew Maple, from Pittsburgh, Pa., takes time out to stay physically fit by training on a stationary bike aboard the costal patrol ship USS Sirocco (PC 6) by Paul Cage (http://commons.wikimedia.org/wiki/

File:US_Navy_050507-N-3289C-028_Gunners_Mate_2nd_Class_Matthew_Maple,_from_Pittsburgh,_Pa.,_takes_time_out_to_ is in the Public Domain (third); Miriam Ocariz – BOTELLA 200ML COCA-COLA LIGHT by The Brandery (http://www.flickr.com/photos/thebrandery/5375176557/) used under CC-BY license (https://creativecommons.org/licenses/by/2.0/) (fourth); Devota&Lomba BOTELLA 200ML COCA-COLA LIGHT by The Brandery (http://www.flickr.com/photos/thebrandery/5375776224/) used under CC-BY license (https://creativecommons.org/licenses/by/2.0/) (fifth); RDI – CBC – Radio-Canada by Jeangagnon (http://commons.wikimedia.org/wiki/File:RDI___CBC__-Radio-Canada.JPG) used under CC-BY-SA license (http://creativecommons.org/licenses/by-sa/3.0/deed.en) (sixth)

Figure 7.26:

Container ship CSCL Venus of the China Shipping Line outgoing Hamburg in April 2014 by Buonasera (http://commons.wikimedia.org/wiki/

File:Container_ship_CSCL_Venus_of_the_China_Shipping_Line_outgoing_Hamburg_in_April_2014.png) used under CC-BY-SA license (http://creativecommons.org/licenses/by-sa/3.0/deed.en)

Figure 7.27:

McDonald's Rice by Abdul Rahman (http://www.flickr.com/photos/yunir/5287015064/) used under CC-BY license (https://creativecommons.org/licenses/by/2.0/) (first); Tim Hortons –b by Saeed Jahed (http://commons.wikimedia.org/wiki/File:Tim_Hortons_-b.jpg) used under CC-BY license

(https://creativecommons.org/licenses/by/2.0/) (second); The KFC Colonel! by Lonnie (http://www.flickr.com/photos/hanataro/689530713/) used under CC-BY license (https://creativecommons.org/licenses/by/2.0/) (third); Subway-Restaurant in Passau by High Contrast (http://commons.wikimedia.org/wiki/File:Subway-Restaurant_in_Passau.jpg) used under CC-BY license (https://creativecommons.org/licenses/by/2.0/) (fourth); 7 eleven Bergen Nygardsgaten by Enrique Cornejo (http://en.wikipedia.org/wiki/File:7_eleven_Bergen_Nygardsgaten.JPG) used under CC-BY license (http://creativecommons.org/licenses/by/3.0/deed.en) (fifth)

Figure 7.28:

1965 Ford Mustang Assembly Line in Dearborn, Michigan by Alden Jewell (https://www.flickr.com/photos/autohistorian/6937147154/) used under CC-BY license (https://creativecommons.org/licenses/by/2.0/)

Figure 7.29:

Kfc of china by ??? (http://commons.wikimedia.org/wiki/File:Kfc_of_china.jpg) used under CC-BY-SA license (http://creativecommons.org/licenses/by-sa/3.0/deed.en)

Chapter 8

Selecting Corporate-Level Strategies

Learning Objectives

After reading this chapter, you should be able to understand and answer the following questions:

- 1. Why might a firm concentrate on a single industry?
- 2. What is vertical integration and what benefits can it provide?
- 3. What are the two types of diversification and when should they be used?
- 4. Why and how might a firm retrench or restructure?
- 5. What is portfolio planning and why is it useful?

What's flying at Bombardier?



Figure 8.1: Bombardier Ski-Doo

When you think of Bombardier, you might think of Ski-Doos and Sea-Doos. And you'd be partly right. But what did the company do in the thirty years between introduction of those two products?

In the 1920s and 1930s, travel on the snowy roads of rural Quebec was a by horse-drawn sleighs, since there was little or no snow plowing. Fifteen-year-old Joseph-Armand Bombardier, a skilled and avid mechanic, built his first prototype snowmobile prototype, a small surface skimming contraption with a propeller. By the mid-1930s, he had developed the seven-passenger B7 "snow vehicle," something we might now recognize as an early "snow cat." He followed up with a 12-passenger B12 snowmobile and a series of other snow-going vehicles for ambulance, freight transport, mail delivery, and school transportation. Bombardier also developed a truck with interchangeable skis and wheels for Canada's lumber industry.

As we now know, a the new industry of snowmobiling was created. By 1959, the Ski-Doo was launched, now joined by sister brands Lynx snowmobiles, ATVs, Sea-Doo watercraft, and Evinrude outboard engines. Looking forward, the Bombardier company bought a manufacturer of motor scooters and trams, and its subsidiary, the engine manufacturer ROTAX, marked Bombardier's entry into the railway-car business.

However, the 1970s brought one of the first oil crises to North America, where high petroleum prices resulted in consumer demand for energy-efficient cars, and sales of Ski-Doos plummeted. Bombardier cut its snowmobile production in half and redeployed its excess manufacturing capacity to build railway cars. Bombardier was the successful bidder to manufacture 423 cars for Montreal's subway system. Bombardier also purchased a majority stake in a locomotive and diesel engine manufacturer in Montreal, adding LRC (light rapid comfortable) technology to its of rail transit expertise.

Bombardier diversified into the aerospace sector in the 1980s through a series of purchases, including the de Havilland division of Boeing, based in Canada.

The economic boom of the late 1980s propelled the launch of the Sea-Doo watercraft and later launched the ATV, an all-terrain vehicle designed for two riders.

At the end of fiscal year 2013, Bombardier had revenues of \$8.8 billion and an order backlog of \$32.4 billion, a presence in 40 countries, and 38,500 employees.

When dealing with corporate-level strategy, executives seek answers to a key question: In what industry or industries should our firm compete? The executives in charge of a firm such as Bombardier Inc. must decide whether to remain within their present domains or venture into new ones. In Bombardier's case, the firm has expanded from its original business (transportation over snow) into railway transportation, aerospace, and several other industries. In contrast, many firms never expand beyond their initial choice of industry (Bombardier Inc., 2014).

References

Bombardier Inc. (2014, February). *Bombardier Transportation: Profit, Strategy and Market*. Retrieved from http://ir.bombardier.com/images/ckeditor/staging/upload/ckeditor/files/BT%20Profile%20Strategy%20and%20Market%20FEB%202014(1).pdf

Concentration Strategies

Learning Objectives

- 1. Name and understand the three concentration strategies.
- 2. Be able to explain horizontal integration and two reasons why it often fails.

For many firms, **concentration strategies**¹ are very sensible. These strategies involve trying to compete successfully within only a single industry. McDonald's, Starbucks, and Subway are three firms that have relied heavily on concentration strategies to become dominant players. Within concentration strategies, there are three sub-strategies: (1) market penetration, (2) market development, and (3) product development (Figure 8.2 "Concentration Strategies"). Interestingly, a firm can use one, two, or aspects of all three strategies in its efforts to excel within an industry (Ansoff, 1957).

Market Penetration

Market penetration² involves trying to gain additional share of a firm's existing markets using existing products. Often firms will rely on advertising to attract new customers within existing markets.

Nike, for example, features famous athletes in print and television ads designed to take market share within the athletic shoes business from Adidas and other rivals. McDonald's has pursued market penetration in recent years by using Latino themes within some of its advertising. The firm maintains a Spanish-language website at http://www.meencanta.com; the website's name is the Spanish translation of McDonald's slogan "I'm lovin' it." McDonald's hopes to gain more Latino customers through initiatives such as this website.

Market Development

Market development³ involves taking existing products and trying to sell them within new markets. One way to reach a new market is to enter a new retail channel. Kicking Horse Coffee, based in the relatively tiny and remote town of Invermere, B.C. (pop. about 3,000), sells only organic fair trade coffee and organic fair trade Indian chai. It has been a mainstay of the town since the company started in 1996. Not only is Invermere the base for the 8400 m² production facility, it is home to the company's flagship (and only) Kicking Horse Café, where fans of the brew can get a close up look at the operation that has married both ethical trade and enviable business success.

- 1. Concentration strategies: Actions that firms use to try to compete successfully within only a single industry.
- 2. Market penetration: An attempt to gain additional share of existing markets using existing products.
- 3. Market development: Trying to sell existing products within new markets.

Concentration strategies involve trying to grow by successfully competing only within a single industry. We illustrate the three concentration strategies below. Market penetration involves trying to gain additional share of a firm's existing markets using existing products—often by relying on extensive advertising. Perhaps the most famous example of two close rivals simultaneously attempting market penetration is the "cola wars" where Coca-Cola and PepsiCo fight for share in the soft drink market. Pepsi's blind taste tests in 1975 called the Pepsi Challenge is one of the more famous attacks in this ongoing battle. Market development involves taking existing products and trying to sell them within new markets. Starbucks engages in market development by selling their beans and bottled drinks in grocery stores. Apple engages in market development by allowing customers in Starbucks stores to connect directly to iTunes store and Starbucks Now Playing content. Customers are offered a free download to get them to visit iTunes—and to perhaps purchase more songs. Product development involves creating new products to serve existing markets. King Gillette, an American businessman whose family hailed from France, pioneered the safety razor that bears his family name. His company's more recent innovations in the razor market include Trac II (the first two-blade razor), Atra (first razor with a pivoting head), Sensor (first razor with springloaded blades), Mach 3 (first three-blade razor), and Fusion (first six-blade razor). Is the ten-blade razor coming soon?

Figure 8.2: Concentration Strategies

Starting from a need to find good coffee for themselves—when grocery stores only stocked commercial ground brands—Kicking Horse Coffee founders Elana Rosenfeld and Leo Johnson kick-started the trend for whole bean, organic, fair trade coffee in Canada. Starting their coffee business from their garage, they focused on roasting small batches of premium specialty coffee and packaging the coffee the same day to maintain freshness. By roasting small batches, selling whole beans—rather than ground coffee—and using state-of-the-art packaging, Kicking Horse Coffee ensured quality control and consistency of product (Lee, 2012).

By now consumers are well aware of the benefits of fair trade—fair labour conditions, direct trade, democratic and transparent organizations, and community development—and organic products. Where customers may have originally sought out Kicking Horse Coffee for these qualities, they continued to do so for the taste, quality, and even the dash of B.C. that comes in the coffees, with names like Kicking Horse (after a famous and historic B.C. mountain pass and river), Kootenay Crossing, and Grizzly Claw (Kicking Horse Coffee, 2014).



Figure 8.3: Nike relies in part on a market penetration strategy within the athletic shoe business.

Kicking Horse Coffee had an auspicious beginning, doubling its sales year after year. Today, Kicking Horse Coffee roasts over 1,800 tonnes of coffee annually from the Invermere facility and enjoys revenue of about \$25 million a year with predicted growth of 10 percent annually; growth which reflects the consumer demand for premium organic coffee. Fair Trade USA reports that organic coffee imports to the United States and Canada increased in 2012 by 18 percent over 2011. The Canada Organic Trade Association reported that pre-packaged coffee (roast and ground) sales in Canadian retail stores was \$47 million in 2012, compared to \$27.2 million in 2008.

The CEO, Elana Rosenfeld, has been recognized several times for her achievements in business. In 2012, Leo Johnson sold all of his shares and Rosenfeld retained her CEO position, but sold a chunk of her ownership in a deal worth "under \$100 million," according to the *Vancouver Sun*.

Kicking Horse Coffee has now stepped beyond selling coffee only from its one location. Its beans are now sold at food stores across Canada, including Loblaws, Overwaitea, Thrifty Foods, Sobeys, Shoppers Drug Mart, and London Drugs. According to AC Nielsen ratings, for the past three years in a row (2007), KHC was the number one specialty coffee (Super Premium Category) being sold in Canadian grocery stores. The company ships anywhere in Canada, and

its products are available through Amazon.ca and Amazon.com. Now Kicking Horse Coffee can reach consumers that don't or can't visit its one coffeehouse in Invermere.

Product Development

Product development⁴ involves creating new products to serve existing markets. In the 1940s, for example, Disney expanded its offerings within the film business by going beyond cartoons and creating movies featuring real actors. More recently, McDonald's has gradually moved more of its menu toward healthy items to appeal to customers who are concerned about nutrition.

In 2009, Starbucks introduced VIA, an instant coffee variety that executives hoped would appeal to their customers when they do not have easy access to a Starbucks store or a coffeepot. Now several blends of Starbucks coffee and Tazo tea are widely available in the popular one-cup format. The soft drink industry is an example of frequent product development efforts. Coca-Cola and Pepsi regularly introduce drinks and drink experiences. Coca-Cola introduced Freestyle in 2009, a touch screen soda fountain. The machine features over 125 different Coca-Cola drink products, and custom flavors. The machine allows users to select from mixtures of flavors of Coca-Cola branded products which are then individually dispensed. Coca-Cola has installed Freestyle machines in Canada in select Wendy's, Burger King, and Hero Certified Burgers restaurants, as well as entertainment venues such as Cineplex Entertainment cinemas and Canada's Wonderland.

With sales of diet beverages slumping, PepsiCo is boldly going in the opposite direction: launching products with "real sugar" in 2014. The beverages are in regular, vanilla, and wild cherry flavors and are labeled with the nostalgic PepsiCo logo. These products appear to be taking the place of the PepsiCo's popular "Throwback" sodas, which included limited-edition, sugar-sweetened versions of its flagship cola and Mountain Dew, introduced in 2009, both of which were packaged in nostalgia-inspired cans and bottles. PepsiCo is also expected to take a significant step toward reducing the sugar and calorie content of its drinks via its partnership with flavor supplier Senomyx.

These two bottling giants are extending their product lines in an attempt to increase their own market share, and take market share away from each other and from their smaller rivals.

Originally from Vancouver, B.C., Jones Soda Co. takes a novel approach to product development. Each winter, the firm introduces a holiday-themed set of unusual flavors. Jones Soda's 2006 set focus on the flavors of Thanksgiving. It contained Green Pea, Sweet Potato, Dinner Roll, Turkey and Gravy, and Antacid sodas. The flavors of Christmas were the focus of 2007's set, which included Sugar Plum, Christmas Tree, Egg Nog, and Christmas Ham. In early 2011, Jones Soda let its customers choose the winter 2011 flavors via a poll on its website. The winners were Candy Cane, Gingerbread, Pear Tree, and Egg Nog. In 2013, Jones Soda created a poutine-flavored, limited-edition soft drink, which got international popular culture attention. None of these holiday flavours are expected to be big hits, of course. The hope is that the buzz that surrounds the unusual flavors will grab customers' attention and get them to try—and become hooked on—Jones Soda's more traditional flavors.

Horizontal Integration: Mergers and Acquisitions

Rather than rely on their own efforts, some firms try to expand their presence in an industry by acquiring or merging with one of their rivals. This strategic move is known as **horizontal integration**⁵ (Figure 8.5 "Horizontal Integration"). An **acquisition** 6 takes place when one company purchases another company. Generally, the acquired company is small-

- 4. Product development: Creating new products to serve existing markets.
- 5. Horizontal integration: Pursuing a concentration strategy by acquiring or merging with a rival.
- 6. Acquisition: When one company purchases another company.



Figure 8.5: Horizontal Integration

er than the firm that purchases it. A **merger** joins two companies into one. Mergers typically involve similarly sized companies. Disney was much bigger than Miramax and Pixar when it joined with these firms in 1993 and 2006, respectively, thus these two horizontal integration moves are considered to be acquisitions.

Horizontal integration can be attractive for several reasons. In many cases, horizontal integration is aimed at lowering costs by achieving greater economies of scale. This was the reasoning behind several mergers of large oil companies, including Petro-Canada and Suncor in 1998, Exxon and Mobil in 1999, and Chevron and Texaco in 2001. Oil exploration and refining is expensive. Executives in charge of each of these six corporations believed that greater efficiency could be achieved by combining forces with a former rival. Considering horizontal integration alongside Porter's five forces model highlights that such moves also reduce the intensity of rivalry in an industry and thereby can make the industry more profitable.

Some purchased firms are attractive because they own strategic resources such as valuable brand names. George Weston Limited, for example, acquired Keystone Bakery, a U.S. maker of frozen cupcakes, doughnuts, and cookies in 2010. That year it also bought ACE Bakery, a Canadian maker of artisan and European-style breads. Most recently, Weston Foods worked out a deal to acquire bankrupt Colonial Cookies of Kitchener, Ontario—a baker of Loblaw private label products and in particular its bestselling President's Choice Decadent Chocolate Chip Cookie. Some purchased firms have market share that is attractive. Canadian Airlines Corporation was formed in 1987 when Pacific Western Airlines purchased Canadian Pacific Airlines (which operated as CP Air for a number of years), which in turn had recently acquired Eastern Provincial Airways and Nordair. Part of the motivation behind Canadian Airlines acquiring Wardair in 1989 was to give them access to new routes including long sought-after routes to the UK and Europe.

^{7.} Merger: The joining of two similarly sized companies into one company.

Rather than build a presence from nothing, Canadian Airlines executives believed that buying a position was more cost-effective (Wikipedia, 2014).

Horizontal integration can also provide access to new distribution channels, where a company may create or acquire production units for outputs that are alike—either complementary or competitive. Kraft Foods, Nabisco, and Cadbury were each very large, successful companies with international markets. In 1989, Kraft's parent company merged Kraft and General Foods. In 2000, Kraft bought Nabisco Holdings, and in 2009 bought Cadbury for about US\$19 billion, making Kraft a "global confectionery leader." At the time, Cadbury was the second-largest confectionery brand in the world after Wrigley's (Wikipedia, 2014).



Figure 8.6: Kraft Foods Products

Despite the potential benefits of mergers and acquisitions, their financial results often are very disappointing. One study found that more than 60 percent of mergers and acquisitions erode shareholder wealth while fewer than one in six increases shareholder wealth (Henry, 2002). Some of these moves struggle because the cultures of the two companies cannot be meshed. Other acquisitions fail because the buyer pays more for a target company than that company is worth and the buyer never earns back the premium it paid.

In the end, between 30 percent and 45 percent of mergers and acquisitions are undone, often at huge losses (Hitt, Harrison, & Ireland, 2001). For example, Mattel purchased The Learning Company in 1999 for \$3.6 billion and sold it a year later for \$430 million—12 percent of the original purchase price. Similarly, Daimler-Benz bought Chrysler in 1998 for \$37 billion. When the acquisition was undone in 2007, Daimler recouped only \$1.5 billion worth of value—a mere 4 percent of what it paid. Thus executives need to be very cautious when considering using horizontal integration.

Key Takeaways

A concentration strategy involves trying to compete successfully within a single industry.

Market penetration, market development, and product development are three methods to grow
within an industry. Mergers and acquisitions are popular moves for executing a concentration
strategy, but executives need to be cautious about horizontal integration because the results are often
poor.

Exercises

- 1. Suppose the president of your college or university decided to merge with or acquire another school. What schools would be good candidates for this horizontal integration move? Would the move be a success?
- 2. Given that so many mergers and acquisitions fail, why do you think that executives keep making horizontal integration moves?
- 3. Can you identify a struggling company that could benefit from market penetration, market development, or product development? What might you advise this company's executives to do differently?

References

Ansoff, H. I. (1957). Strategies for diversification. Harvard Business Review, 35(5), 113-124.

Bevnet. (2014, April 18). *PepsiCo Eyes Summer Launch for New "Real Sugar" Colas*. Retrieved from http://www.bevnet.com/news/2014/pepsico-eyes-summer-launch-for-new-real-sugar-colas/

Canada Organic Trade Association. (2013). *Canada's Organic Market National Highlights, 2013*. Retrieved from http://www.ota.com/pics/media_photos.171.img_filename.pdf

Fair Trade USA (2013, May 10). Fair Trade CertifiedTM Coffee Imports Hit Record High in 2012. Retrieved from http://fairtradeusa.org/press-room/press_release/fair-trade-certified-coffee-imports-hit-record-high-2012

Henry, D. (2002, October 14). Mergers: Why most big deals don't pay off. Business Week, 60-70.

Hitt, M. A., Harrison, J. S., & Ireland, R. D. (2001). *Mergers and acquisitions: A guide to creating value for stakeholders*. New York, NY: Oxford University Press.

Kicking Horse Coffee, The 411. Retrieved from http://www.kickinghorsecoffee.com/files/KHC_The_411.pdf Lee, J. (2012, November 28). B.C entrepreneur celebrates the sweet smell of (Kicking Horse Coffee) success. *Vancouver Sun.* Retrieved from http://www.vancouversun.com/mobile/business/news/Vancouver+entrepreneur+celebrates+sweet+smell/7617938/story.html

The Canadian Business Journal. 2014. *Kicking Horse Coffee Kicks it up a Notch*. Retrieved from http://www.cbj.ca/business_in_action/food_beverage/kicking_horse_coffee.html

Wagenheim, J. (2011, March 12). UFC buys out Strikeforce in another step toward global domination. SI.com. Retrieved from http://sportsillustrated.cnn.com/2011/writers/jeff_wagenheim/03/12/strikeforce-purchased/index.html

Wikipedia Organization. (2014). Retrieved from http://en.wikipedia.org/wiki/Canadian_Airlines#Subsidiaries Wikipedia Organization. (2014). Retrieved from http://en.wikipedia.org/wiki/Coca-Cola_Freestyle Wikipedia Organization. (2014). Retrieved from http://en.wikipedia.org/wiki/Kraft_Foods

Vertical Integration Strategies

Learning Objectives

- 1. Understand what backward vertical integration is.
- 2. Understand what forward vertical integration is.
- 3. Be able to provide examples of backward and forward vertical integration.

When pursuing a **vertical integration** strategy, a firm gets involved in new portions of the value chain (Figure 8.7 "Vertical Integration at American Apparel"). This approach can be very attractive when a firm's suppliers or buyers have gained too much power over the firm and are using their power to capture more profit at the firm's expense. By acquiring the supplier or buyer, executives can reduce or eliminate the leverage that the supplier or buyer has over the firm. Considering vertical integration alongside Porter's five forces model highlights that such moves can create greater profit potential. Firms can pursue vertical integration on their own, such as when Apple opened stores bearing its brand, or through a merger or acquisition, such as when eBay purchased PayPal.

As anyone who's ever taken an economics course can attest, the automotive industry is literally built on the concept of vertical integration—that is, one company owning both the manufacturing and as much as possible of the supply chain that leads to the factory floor. The Big Three North American auto manufacturers have moved away from this model due to economic woes and other considerations. But it's a business plan that served them well in the formative years of the industry when such a strategy helped manage production costs, ensured a steady stream of components, and established a certain strategic independence.

That's why electric-car maker Tesla's recent announcement to build a so-called gigafactory to build batteries for its coming electric vehicle lines would seem to make a world of sense. The automaker hopes that by taking over the battery end of the business—probably the single most expensive component of an electric car—it can reduce the per-kilowatt-hour cost of its power sources by more than 30 percent. It could also help expedite the development of advanced battery technology and ensure a steady product supply in what is still a fledgling end of the auto industry. After all, it wasn't long ago that many hybrid cars simply leveraged what amounted to a case of interconnected off-the-shelf rechargeable batteries one might otherwise find in a laptop or power tool to power the vehicle.

As a company, Tesla seems to be as dynamic a force as its founder, Elon Musk (also of PayPal and SpaceX fame). It comes as no surprise that the prevailing attitude there would be that if anyone is going to build the proverbial better mousetrap, it's going to be them. Now of course Tesla is not going this route alone, either in terms of investment or expertise, as roughly half of the expected \$5 billion to build the plant will come from its partners, which are expected to include the firm's current battery supplier Panasonic.

Admittedly Tesla has lofty goals moving forward and, given the start-up nature of both the company and the segment of the business in which it operates, it's particularly vulnerable to the failure or success of its suppliers. Indeed, a recent study conducted by the University of Utah's David Eccles School of Business concluded that companies were between 5 and 70 percent more likely to fail when they outsourced components deemed critical to their competitive position within an industry.

1. Vertical integration: When a firm gets involved in new portions of the value chain.

When using vertical integration, firms get involved in different elements of the value chain. This concept gets top billing at American Apparel, a firm that describes its business model as "vertically integrated manufacturing," The elements of their integrated process for designing, manufacturing, wholesaling, and selling basic T-shirts, underwear, leggings, dresses, and other clothing and accessories for men, women, children, and dogs is illustrated below.



Figure 8.7: Vertical Integration at American Apparel

Today, oil companies are among the most vertically integrated firms. Petro-Canada is an integrated oil and gas company engaged in both upstream and downstream activities. On the upstream side of the business, it maintains extensive Canadian as well as international exploration and production interests, which include, among others, the Terra Nova and Hibernia production facilities off Canada's East Coast, various oil sands projects in Alberta's north, and various locations in the North Sea.

The risk of not being vertically integrated is illustrated by the 2010 Deepwater Horizon oil spill in the Gulf of Mexico. Although the U.S. government held BP responsible for the disaster, BP cast at least some of the blame on drilling rig owner Transocean and two other suppliers: Halliburton Energy Services (which created the cement casing for the rig on the ocean floor) and Cameron International Corporation (which had sold Transocean blowout prevention equipment that failed to prevent the disaster). In April 2011, BP sued these three firms for what it viewed as their roles in the oil spill.



Figure 8.8: The 2010 explosion of the Deepwater Horizon oil rig cost eleven lives and released nearly five million barrels of crude oil into the Gulf of Mexico.

Vertical integration also creates risks. Venturing into new portions of the value chain can take a firm into very different businesses, generally requiring very different business skills. A lumberyard that started building houses, for example, would find that the skills it developed in the lumber business have very limited value to home construction. Such a firm might be better off to explore expanding production of wood products and selling to other retailers.

Vertical integration can also create complacency. Consider, for example, a situation in which an aluminum company is purchased by a can company. People within the aluminum company may believe that they do not need to worry about doing an excellent job because the can company is guaranteed to use their products. Some companies try to avoid this problem by forcing their subsidiary to compete with outside suppliers, but this undermines the reason for purchasing the subsidiary in the first place.

Backward Vertical Integration

A **backward vertical integration**² strategy involves a firm moving back, or upstream, along the value chain and entering a supplier's business. Some firms use this strategy when executives are concerned that a supplier has too much power over their firms. In the early days of the automobile business, Ford Motor Company created subsidiaries that provided key inputs to vehicles such as rubber, glass, and metal. This approach ensured that Ford would not be hurt by suppliers holding out for higher prices or providing materials of inferior quality.

Although backward vertical integration is usually discussed within the context of manufacturing businesses such as steelmaking and the auto industry, this strategy is also available to firms such as CTV that compete within the entertainment sector. The Sports Network (TSN) is a Canadian English language Category C specialty channel owned by

2. Backward vertical integration: A strategy that involves a buyer entering the industry that it purchases goods or services from.




Figure 8.9: To ensure high quality, Ford relied heavily on backward vertical integration in the early days of the automobile industry.

CTV Specialty Television, a joint venture of Bell Media (80 percent) and ESPN Inc. (20 percent). It is Canada's oldest and highest-rated English language sports television channel. TSN premiered in 1984, as part of the first group of Canadian specialty cable channels. By owning its own production company, TSN can ensure that it has a steady flow of programs that meet its needs.

Forward Vertical Integration

A **forward vertical integration**³ strategy involves a firm moving farther down the value chain to enter a buyer's business. Amazon, the company that defined the world of online commerce, is venturing farther into the world of physical retail—experimenting with standalone, automated "Kindle Kiosk" vending machines in selected airports and shopping malls. The machines sell everything from the \$379 Kindle Fire HDX to a \$20 Kindle PowerFast adapter, in addition to Kindle e-readers and covers. Each time a Kindle item is sold through a Kindle Kiosk, the firm makes a little more profit than it would if the same item were sold by a retailer such as Indigo Chapters.

Forward vertical integration also can be useful for neutralizing the effect of powerful buyers. Rental car agencies are able to insist on low prices for the vehicles they buy from automakers because they purchase thousands of cars. If one automaker stubbornly tries to charge high prices, a rental car agency can simply buy cars from a more accommodating automaker. It is perhaps not surprising that Ford purchased Hertz Corporation, the world's biggest rental car agency, in 1994. This ensured that Hertz would not drive too hard a bargain when buying Ford vehicles. By 2005, selling vehicles to rental car companies had become less important to Ford, and Ford was struggling financially. The firm then reversed its forward vertical integration strategy by selling Hertz.

eBay's purchase of PayPal and Apple's creation of Apple Stores are two recent examples of forward vertical integration. Despite its enormous success, one concern for eBay is that many individuals avoid eBay because they are nervous about buying and selling goods online with strangers. PayPal addressed this problem by serving, in exchange for a fee,

3. Forward vertical integration: A strategy that involves a supplier entering the industry that it supplies inputs to.



Figure 8.10: The massive number of cars purchased by rental car agencies makes forward vertical integration a tempting strategy for automakers.

as an intermediary between online buyers and sellers. eBay's acquisition of PayPal signaled to potential customers that their online transactions were completely safe—eBay was now not only the place where business took place but eBay also protected buyers and sellers from being ripped off.

Apple's ownership of its own branded stores set the firm apart from computer makers such as Hewlett-Packard, Acer, and Gateway that only distribute their products through retailers like Best Buy and Staples. Employees at Best Buy and Staples are likely to know just a little bit about each of the various brands their store carries. In contrast, Apple's stores are popular in part because store employees are experts about Apple products. They can therefore provide customers with accurate and insightful advice about purchases, product use, and repairs. This is an important advantage that has been created through forward vertical integration.

Key Takeaway

• Vertical integration occurs when a firm gets involved in new portions of the value chain. By entering the domain of a supplier (backward vertical integration) or a buyer (forward vertical integration), executives can reduce or eliminate the leverage that the supplier or buyer has over the firm.

Exercises

1. Identify a well-known company that does not use backward or forward vertical integration. Why do you believe that the firm's executives have avoided these strategies?

2. Some universities have used vertical integration by creating their own publishing companies. The Harvard Business Press is perhaps the best-known example. Are there other ways that a university might vertical integrate? If so, what benefits might this create?

References

American Cities Business Journals. (2010, August 4). Outsourcing May Lead to Failure in Tough Times and in Good, Shows University of Utah Research. Retrieved from http://www.bizjournals.com/prnewswire/press_releases/2010/08/04/DA45410

Bishop, T., Soper, T. (2014, January 9). Surprise: Amazon tests physical retail with 'Kindle Kiosk' vending machines. *Geekwire LLC*. Retrieved from http://www.geekwire.com/2014/hands-amazon-tests-physical-retail-kindle-kiosk-vending-machines/

Forbes. (2014, February 27). Why Tesla's Vertical Manufacturing Move Could Prove Essential To Its Success. Retrieved from http://www.forbes.com/sites/jimgorzelany/2014/02/27/why-teslas-vertical-manufacturing-move-is-manifest-destiny/

Gorzelany, J. (2014, February 27). Why Tesla's Vertical Manufacturing Move Could Prove Essential To Its Success. Forbes.com. Retrieved from http://www.forbes.com/sites/jimgorzelany/2013/11/14/tesla-could-be-planning-an-f-150-fighter-really/

Wikipedia Corporation. (2014). *The Sports Network*. Retrieved from http://en.wikipedia.org/wiki/The_Sports_Network

Yusufali, S., Pratt, L. (2013, December 16). Petro-Canada, *The Canadian Encyclopedia*. Retrieved from http://www.thecanadianencyclopedia.ca/en/article/petro-canada/

Diversification Strategies

Learning Objectives

- 1. Explain the concept of diversification.
- 2. Be able to apply the three tests for diversification.
- 3. Distinguish related and unrelated diversification.

Firms using **diversification strategies**¹ enter entirely new industries. While vertical integration involves a firm moving into a new part of a value chain that it is already within, diversification requires moving into an entirely new value chain. Many firms accomplish this through a merger or an acquisition, while others expand into new industries without the involvement of another firm.

Three Tests for Diversification

A proposed diversification move should pass three tests or it should be rejected (Porter, 1987).

- 1. How attractive is the industry that a firm is considering entering? Unless the industry has strong profit potential, entering it may be very risky.
- 2. How much will it cost to enter the industry? Executives need to be sure that their firm can recoup the expenses that it absorbs in order to diversify. The average drug developed by a major pharmaceutical company and approved by government costs at least \$4 billion and as much as \$11 billion.
- 3. Will the new unit and the firm be better off? Unless one side or the other gains a competitive advantage, diversification should be avoided. In the case of developing new drugs, the costs may never be fully recovered.

Related Diversification

Related diversification² occurs when a firm moves into a new industry that has important similarities with the firm's existing industry or business lines (Figure 8.11 "The Sweet Fragrance of Success: The Brands That "Make Up" the Lauder Empire"). Since Google is in the information business, in 2014 it purchased Titan Aerospace, a maker of solar-powered drones, an example of related diversification. Some firms that engage in related diversification aim to develop and exploit a **core competency** to become more successful. A core competency is a skill set that is difficult for competitors

- 1. **Diversification strategies:** Involve a firm entering entirely new industries.
- 2. Related diversification: When a firm moves into a new industry that has important similarities with the firm's existing industry or industries.
- 3. **Core competency:** A skill set that is difficult for competitors to imitate, can be leveraged in different businesses, and contributes to the benefits enjoyed by customers within each business.

to imitate, can be leveraged in different businesses, and contributes to the benefits enjoyed by customers within each business (Prahalad & Hamel, 1990). For example, Newell Rubbermaid is skilled at identifying underperforming brands and integrating them into their three business groups: (1) home and family, (2) office products, and (3) tools, hardware, and commercial products.




Figure 8.11: The Sweet Fragrance of Success: The Brands That "Make Up" the Lauder Empire

Honda Motor Company provides a good example of leveraging a core competency through related diversification. Although Honda is best known for its cars and trucks, the company actually started out in the motorcycle business. Through competing in this business, Honda developed a unique ability to build small and reliable engines. When executives decided to diversify into the automobile industry, Honda was successful in part because it leveraged this ability within its new business. Honda also applied its engine-building skills in the all-terrain vehicle, lawn mower, and boat motor industries. Most recently, Honda has developed an energy-efficient six-passenger HA-420 HondaJet aircraft, which is undergoing FAA approval.



Figure 8.12: Honda VFR 800A5 Motorcycle

Sometimes the benefits of related diversification that executives hope to enjoy are never achieved. Estée Lauder used to distribute Sean John Fragrance, but divested itself of the product line. Of course, Sean John is P. Diddy, among other aliases. He still continues to sell fragrances, the latest called, I Am King.

Unrelated Diversification

Why would a soft-drink company buy a movie studio? It's hard to imagine the logic behind such a move, but Coca-Cola did just this when it purchased Columbia Pictures in 1982 for \$750 million. This is a good example of **unrelated diversification**, which occurs when a firm enters an industry that lacks any important similarities with the firm's existing industry or industries (Figure 8.13 "Unrelated Diversification at Berkshire Hathaway"). Luckily for Coca-Cola, its investment paid off—Columbia was sold to Sony for \$3.4 billion just seven years later.

Most unrelated diversification efforts, however, do not have happy endings. Harley-Davidson, for example, once tried to sell Harley-branded bottled water. Starbucks tried to diversify into offering Starbucks-branded furniture. Such initiatives are very expensive, both in direct costs such as marketing and indirect costs such as executive time. However, these efforts were disasters. Although Harley-Davidson and Starbucks both enjoy iconic brands, these strategic resources simply did not transfer effectively to the bottled water and furniture businesses.

Lighter firm Zippo is currently trying to avoid this scenario. According to CEO Geoffrey Booth, the Zippo is viewed by consumers as a "rugged, durable, made in America, iconic" brand (AP News, 2011). This brand has fueled eighty years of success for the firm. But with fewer smokers, the future of the lighter business is bleak. Zippo executives expect to sell about 12 million lighters this year, which is a 50 percent decline from Zippo's sales levels in the 1990s. This downward

^{4.} Unrelated diversification: When a firm enters an industry that lacks any important similarities with the firm's existing industry or industries.



Figure 8.13: Unrelated Diversification at Berkshire Hathaway

trend is likely to continue as smoking becomes less and less attractive in many countries. To save their company, Zippo executives want to diversify.

In particular, Zippo wants to follow a path blazed by Eddie Bauer and Victorinox Swiss Army Brands Inc. The rugged outdoors image of Eddie Bauer's clothing brand has been used effectively to sell sport utility vehicles made by Ford. The high-quality image of Swiss Army knives has been used to sell Swiss Army-branded luggage and watches. As of March 2011, Zippo was examining a wide variety of markets where their brand could be leveraged, including watches, clothing, wallets, pens, liquor flasks, outdoor hand warmers, playing cards, gas grills, and cologne. Trying to figure out which of these diversification options could be winners, such as the Eddie Bauer-edition Ford Explorer, and which would be losers, such as Harley-branded bottled water, is a key challenge facing Zippo executives.



Figure 8.14: The durability of Zippo's products is illustrated by this lighter, which still works despite being made in 1968.

Key Takeaway

• Diversification strategies involve firmly stepping beyond its existing industries and entering a new value chain. Generally, related diversification (entering a new industry that has important similarities with a firm's existing industries) is wiser than unrelated diversification (entering a new industry that lacks such similarities).

Exercises

- 1. Studies have shown that executives' pay increases when their firms gets larger. What role, if any, do you think executive pay plays in diversification decisions?
- 2. Identify a firm that has recently engaged in diversification. Search the firm's website to identify executives' rationale for diversifying. Do you find the reasoning to be convincing? Why or why not?

Strategy at the Movies

In Good Company

What do Techline cell phones, *Sports America* magazine, and Crispity Crunch cereals have in common? Not much, but that did not stop Globodyne from buying each of these companies in its quest for synergy in the 2004 movie *In Good Company*. Executive Carter Duryea was excited when his employer Globodyne purchased Waterman Publishing, the owner of *Sports America* magazine. The acquisition landed him a big promotion and increased his salary to "Porsche-leasing" size.

Synergy is created when two or more businesses produce benefits together that could not be produced separately. While Duryea was confident that a cross-promotional strategy between his advertising division and the other units within the Globodyne universe was a slam-dunk, Waterman employee Dan Foreman saw little congruence between advertisements in *Sports America* on the one hand and cell phones and breakfast cereals on the other. Despite his considerable efforts, Duryea was unable to increase ad pages in *Sports America* because the unrelated nature of Globodyne's other business units inhibited his strategy of creating synergy. Seeing little value in owning a failing publishing company, Globodyne promptly sold the division to another conglomerate. After the sale, the executives that had been rewarded for the initial purchase of Waterman Publishing, including Duryea, were fired.

Globodyne's inability to successfully manage Waterman Publishing illustrates the difficulties associated with unrelated diversification. While buying companies outside a parent company's core competencies can increase the size of the company and in turn its executives' bank accounts, managing firms unfamiliar to management is generally a risky and losing proposition. Decades of research on strategic management suggest that when firms diversify, it is best to "stick to the knitting." That is, stay with businesses executives are familiar with and avoid moving into ventures where little expertise exists.

References

AP News. (2011). Zippo's burning ambition lies in retail expansion. *Townhall.com*. Retrieved from http://th2010.townhall.com/news/us/2011/03/20/zippos_burning_ambition_lies_in_ retail_expansion.

Herper, M. (2012, February 10). The Truly Staggering Cost Of Inventing New Drugs, *Forbes*. Retrieved from http://www.forbes.com/sites/matthewherper/2012/02/10/the-truly-staggering-cost-of-inventing-new-drugs/

Mack, E. (2014, April 14). Google Confirms Purchase Of Titan Aerospace For Data Drone Effort, *Forbes*. Retrieved from http://www.forbes.com/sites/ericmack/2014/04/14/google-reportedly-buying-solar-drone-maker-not-face-book/

Porter, M. E. (1987). From competitive advantage to corporate strategy. *Harvard Business Review*, 65(3), 102–121. Prahalad, C. K., & Hamel, G. (1990). The core competencies of the corporation. *Harvard Business Review*, 86(1), 79–91. Wikipedia Organization. (2014). *HA-420 HondaJet*. Retrieved from http://en.wikipedia.org/wiki/Honda_HA-420_HondaJet



 $\label{thm:cond} \emph{Figure 8.15: In Good Company starred Topher Grace as ill-fated junior executive Carter Duryea.}$

Strategies for Getting Smaller

Learning Objectives

- 1. Understand why a firm would want to shrink or exit from a business.
- 2. Be able to distinguish retrenchment and restructuring.

"In what industry or industries should our firm compete?" is the central question addressed by corporate-level strategy. In some cases, the answer that executives arrive at involves exiting one or more industries.

Retrenchment

In the early 20th century, many military battles, such as those in World War I, were fought in series of parallel trenches. If an attacking army advanced enough to force a defending army to abandon a trench, the defenders would move back to the next trench and try to refortify their position in order to stop the advance. This small retreat was preferable to losing the battle entirely. Trench warfare inspired the business term **retrenchment**. Firms following a retrenchment strategy shrink one or more of their business units. Much like an army under attack, firms using this strategy hope to make just a small retreat rather than losing a battle for survival.

Retrenchment is often accomplished through laying off employees. In a saturated and low margin market such as groceries, retailers looked to non-food merchandise to improve the bottom line. The addition of more food aisles at non-traditional retailers such as discounters and pharmacies is squeezing conventional supermarket operators, forcing them to consider downsizing. The grocery sector grew at an unprecedented pace as U.S. discount titans and other chains added more food to their shelves in a bid to tempt customers to shop more frequently.

In 2014, Sobeys Inc. announced its plan to close about 50 stores — about 60 percent of them in Western Canada. Empire Foods of Stellarton, Nova Scotia, owns Sobeys, Safeway, IGA and FreshCo stores, among others. Store closings will cut jobs — industry insiders estimate "thousands" of them — following Sobeys recent \$5.8 billion takeover of Safeway Canada. The downsizing of Sobeys will trigger \$169.8 million in restructuring costs aimed at generating eventual savings and bolstering the bottom line. These moves underscore the pressures on grocers to find operating savings in a crowded field likely to face further retrenchment. Sobeys' store closures will remove 140,000 square meters — or 0.77 percent of grocery retail space — from a 180,000 square meter market. (Strauss, 2014)

Sobeys, which has vowed that its Safeway takeover will lower its costs by \$200 million per year in three years, is on track to reduce expenses by \$100 million in its first year. In 2013, Sobeys angered many of its suppliers when it told them it was retroactively cutting their prices by 1 percent and not accepting increases in 2014, with some exceptions, to generate savings. The company said the closures will slice its future sales by about \$400 million a year or 1.9 percent of its total sales. The store closings represent 3.8 per cent of the company's overall store space, it said.

Even Procter & Gamble, the world's largest consumer products maker, said in 2014 that it will jettison more than half its brands around the globe over the next year or two, leaving it with about 70 to 80 of its top performers when the nips

^{1.} Retrenchment: Reducing the size of part of a firm's operations, often through laying off employees.

and tucks are complete. The maker of CoverGirl, Pampers, and Tide declined to specify what exactly it will shed but noted they're smaller brands that collectively account for less than 10 percent of sales. (Globe and Mail, 2014)



Figure 8.16: The term retrenchment has its origins in trench warfare, which is shown in this World War I photo taken in France.

Restructuring

Executives sometimes decide that bolder moves than retrenchment are needed for their firms to survive and become successful in the future. **Divestment**² refers to selling off part of a firm's operations. In some cases, divestment reverses a forward vertical integration strategy, such as when Ford sold Hertz. Divestment can also be used to reverse backward vertical integration. General Motors (GM), for example, turned their parts supplier, called Delphi Automotive Systems Corporation, from a GM subsidiary into an independent firm. This was done via a **spin-off**, which involves creating a new company whose stock is owned by investors (Figure 8.17 "Spin Offs"). GM stockholders received 0.69893 shares of Delphi for every share of stock they owned in GM. A stockholder who owned 100 shares of GM received 69 shares of the new company plus a small cash payment in lieu of a fractional share.

Divestment also serves as a means to undo diversification strategies. Divestment can be especially appealing to executives in charge of firms that have engaged in unrelated diversification. Investors often struggle to understand the complexity of diversified firms, and this can result in relatively poor performance by the stocks of such firms. This is known as a **diversification discount.** Executives sometimes attempt to unlock hidden shareholder value by breaking up diversified companies.

- 2. **Divestment:** Selling off part of a firm's operations.
- 3. **Spin-off:** Creating a new company whose stock is owned by investors out of a piece of a bigger company.
- 4. Diversification discount: The tendency of investors to undervalue the shares of a diversified firm.

There are 17 billion of Freescale Semiconductor's chips in use around the world. The firm was spun-off from Motorola in 2004.

Toyota started in the car business, right? Wrong, The firm was spun-off in the 1930s from Toyoda Automatic Loom Works – a company that produced commercial weaving looms.

The 2000 merger between America Online (AOL) and Time Warner was one of the largest in history. The firms split in 2009. Net result? A staggering \$99 billion dollar loss.

More than 125 spin-off companies have evolved from UBC, and roughly a third of these reflect the work of UBC Science-affiliated investigators. They include UBC's first spin-off company, Vortek Industries, and the university's most successful spin-off company to date.

Natural gas producer Encana Corp. has raised \$1.46 billion in an

initial public offering of its PrairieSky Ltd. royalty business in 2014

Spin-offs occur when businesses create a new firm from a piece of their operations. Because some diversified firms are too complex for investors to understand, breaking them up can create wealth by resulting in greater stock manket valuations. Spinning off a company also reduced management layers, which can lower costs and speed up decision making. Below we describe a variety of firms that were created as spin-offs.

Figure 8.17: Spin Offs

Fortune Brands provides a good example. Surprisingly, this company does not own *Fortune* magazine, but it has been involved in a diverse set of industries. As of 2010, the firm consisted of three businesses: alcohol spirits (including Jim Beam and Maker's Mark), household goods (including Masterlock and Moen Faucets), and golf equipment (including Titleist clubs and balls as well as FootJoy shoes). In December 2010, Fortune Brand's CEO announced a plan to separate the three businesses to "maximize long-term value for our shareholders and to create exciting opportunities within our businesses (Sauerhaft, 2011)." Fortune Brands took the first step toward overcoming the diversification discount in May 2011 when it reached an agreement to sell its gold business to Fila. In June 2011, plans to spin off the home products business were announced.

Canada's biggest IPO sale in twenty years.

Executives are sometimes forced to admit that the operations that they want to abandon have no value. If selling off part of a business is not possible, the best option may be **liquidation.**⁵ This involves simply shutting down portions of a firm's operations, often at a tremendous financial loss. GM has done this by scrapping its Geo, Saturn, Oldsmobile, and Pontiac brands. Ford recently followed this approach by shutting down its Mercury brand. Such moves are painful because massive investments are written off, but becoming "leaner and meaner" may save a company from total ruin.

Key Takeaway

- Executives sometimes need to reduce the size of their firms to maximize the chances of success. This can involve fairly modest steps such as retrenchment or more profound restructuring strategies.
- 5. Liquidation: Shutting down portions of a firm's operations, often at a tremendous financial loss.



Figure 8.18: Fortune Brands hopes to unlock hidden shareholder value by divesting unrelated brands such as Masterlock.

Exercises

- 1. Should Disney consider using retrenchment or restructuring? Why or why not?
- 2. Given how much information is readily available about companies, why do you think investors still struggle to analyze diversified companies?

References

Chilwane, L. (2011, July 7). Pick n Pay to retrench. *The New Age*. Retrieved from http://www.thenewage.co.za/22462-1025-53-Pick_n_Pay_to_retrench

Sauerhaft, R. (2011, May 20). Fortune Brands to sell Titleist and FootJoy to Fila Korea. *Golf.com*. Retrieved from http://www.golf.com/golf/tours_news/article/0,28136,2073173,00.html#ixzz1MvXStp2b

Strauss, M. (2014, June 26). Sobeys to close 50 stores amid tightening grocery field, *The Globe and Mail*. Retrieved from http://www.theglobeandmail.com/report-on-business/western-canada-to-be-hit-hardest-as-sobeys-races-to-slash-costs/article19346775/#dashboard/follows/

The Globe and Mail. (2014, August 1). *Procter & Gamble to shed up to 100 brands to focus on top performers.* Retrieved from http://www.theglobeandmail.com/report-on-business/international-business/us-business/procter-gamble-to-shed-up-to-100-brands-to-focus-on-top-performers/article19886440/#dashboard/follows/

Toronto Star Newspapers Ltd. (2014, August 29). *Loblaw president steps down*. Retrieved from http://www.thestar.com/business/2011/02/24/loblaw_president_steps_down.html

Wikipedia Organization. 2014. *George Weston Limited.* Retrieved from http://en.wikipedia.org/wiki/George_Weston_Limited

Portfolio Planning and Corporate-Level Strategy

Learning Objectives

- 1. Understand why a firm would want to use portfolio planning.
- 2. Be able to explain the limitations of portfolio planning.

Executives in charge of firms that are involved in many different businesses must figure out how to manage such portfolios. General Electric (GE), for example, competes in a very wide variety of industries, including financial services, insurance, television, theme parks, electricity generation, lightbulbs, robotics, medical equipment, railroad locomotives, and aircraft jet engines. When leading a company such as GE, executives must decide which business units to grow, which ones to shrink, and which ones to abandon.

Portfolio planning¹ can be a useful tool. Portfolio planning is a process that helps executives assess their firms' prospects for success within each of its industries, offers suggestions about what to do within each industry, and provides ideas for how to allocate resources across industries. Portfolio planning first gained widespread attention in the 1970s, and it remains a popular tool among executives today.

The Boston Consulting Group (BCG) Matrix

The Boston Consulting Group (BCG) matrix is the best-known approach to portfolio planning (Figure 8.20 "The Boston Consulting Group (BCG) Matrix"). Using the matrix requires that each businesses unit owned by a firm be categorized along two dimensions: its share of the market and the growth rate of its industry. High market share units within slow-growing industries are called **cash cows.**²

Low-market-share units within slow-growing industries are called **dogs.**[footnote]**Dogs:** Low-market-share units within slow-growing industries. These units are good candidates for divestment because of the low return on investment in maintaining a market presence. High-market-share units within fast-growing industries are called **stars**. These units have bright prospects and thus are good candidates for growth and form the basis of the future success of the firm. Finally, low-market-share units within fast-growing industries are called **question marks**. Executives must decide whether to attempt to build these units into stars or to divest them.

- 1. Portfolio planning: A process that helps executives make decisions involving their firms' various industries.
- 2. **Cash cows**: High market share units within slow-growing industries.[/footnote. Because their industries have bleak growth prospects, profits from cash cows should not be invested back into cash cows but rather diverted to more promising growth businesses. This is not to suggest that cash cows are not to be carefully managed to ensure that the maximum total profits are not "harvested," just that investments decisions must be grounded in a different set of values for coch cours.
 - 3. **Stars:** High-market-share units within fast-growing industries.
 - 4. Question marks: Low-market-share units within fast-growing industries.



Figure 8.19: Owning a puppy is fun, but companies may want to avoid owning units that are considered to be dogs.

The BCG matrix is just one portfolio planning technique. A different technique, developed with the help of a leading consulting firm for GE, is the attractiveness-strength matrix, which also examines diverse activities. This planning approach involves rating each of a firm's businesses in terms of the attractiveness of the industry and the firm's strength within the industry. Each dimension is divided into three categories, resulting in nine boxes. Each of these boxes has a set of recommendations associated with it. (Internet Center for Management and Business Administration Inc, 2009-2010).

Limitations to Portfolio Planning

Although portfolio planning is a useful tool, this tool has important limitations. First, portfolio planning oversimplifies the reality of competition by focusing on just two dimensions when analyzing a company's operations within an industry. Many dimensions are important to consider before making strategic decisions, not just two. Second, portfolio planning can create motivational problems among employees. For example, if workers know that their firm's executives believe in the BCG matrix and that their subsidiary is classified as a dog, then they may reduce their effort and motivation. Similarly, workers within cash cow units could become dismayed once they realize that the profits that they help create will be diverted to boost other areas of the firm. Third, portfolio planning does not help identify new opportunities. Because this tool only deals with existing businesses, it cannot reveal what new industries a firm should consider entering.

Key Takeaway

• Portfolio planning is a useful tool for analyzing a firm's operations, but this tool has limitations. The BCG matrix is one of the most widely used approaches to portfolio planning.

The Boston Consulting Group (BCG) matrix is the best-known approach to portfolio planning – assessing a firm's prospects for success within the industries in which it competes. The matrix categorizes businesses as high or low along two dimensions – the firm's market share in each industry and the growth rate of each industry. Suggestions are then offered about how to approach each industry.




Figure 8.20: The Boston Consulting Group (BCG) Matrix

Exercises

- 1. Is market share a good dimension to use when analyzing the prospects of a business? Why or why not?
- 2. What might executives do to keep employees within dog units motivated and focused on their jobs?

References

Internet Center for Management and Business Administration Inc. (2009-2010). *GE/McKinsey Matrix*. Retrieved from http://www.quickmba.com/strategy/matrix/ge-mckinsey/

The Boston Consulting Group. Reprint No. 135. The Experience Curve - Reviewed. IV. The Growth Share Matrix or the Product Portfolio. Retrieved from http://www.bcg.com/documents/file13904.pdf

Conclusion

This chapter explains corporate-level strategy. Executives grappling with corporate-level strategy must decide in what industry or industries their firms will compete. Many of the possible answers to this question involve growth. Concentration strategies involve competing within existing domains to expand within those domains. This can take the form of market penetration, market development, or product development. Integration involves expanding into new stages of the value chain. Backward integration occurs when a firm enters a supplier's business while forward vertical integration occurs when a firm enters a customer's business. Diversification involves entering entirely new industries; this can be an industry that is related or unrelated to a firm's existing activities. Sometimes being smart about corporate-level strategy requires shrinking the firm through retrenchment or restructuring. Finally, portfolio planning can be useful for analyzing firms that participate in a wide variety of industries.

Exercises

- 1. Divide your class into four or eight groups, depending on the size of the class. Each group should create a new portfolio planning technique by selecting two dimensions along which companies can be analyzed. Allow each group three to five minutes to present its approach to the class. Discuss which portfolio planning technique seems to offer the best insights.
- 2. This text has discussed Disney in several chapters. Imagine that you were hired as a consultant by General Electric (GE), a firm that competes with Disney in the movie, television, retail products, interactive, theme park, and cruise line industries. Choose three of these industries and explain what actions you would recommend that GE take in these industries to gain advantages over Disney?

Attributions

Figure 8.1:

Bombardier MX Z-Rev Ski-Doo (Die Another Day) front-left National Motor Museum, Beaulieu by Karen Roe (http://commons.wikimedia.org/wiki/File:Bombardier_MX_Z-Rev_Ski-Doo_(Die_Another_Day)_front-left_National_Motor_Museum,_Beaulieu.jpg) used under CC-BY license (https://creativecommons.org/licenses/by/2.0/)

Figure 8.2:

Coke Pepsi Cans by Ryan Glenn (https://www.flickr.com/photos/gongus/3025660880/) used under CC-BY license (https://creativecommons.org/licenses/by/2.0/) (first); Pepsi Challenge by Sean Loyless (http://www.flickr.com/photos/haggismac/5090028513/) used under CC-BY license (https://creativecommons.org/licenses/by/2.0/) (second); First coffee of the semester. by Wesley Dobbs (http://www.flickr.com/photos/wesdobbs/3883583363/) used under CC-BY license (https://creativecommons.org/licenses/by/2.0/) (third); Up close with the music station thing by Thomas (http://www.flickr.com/photos/tfduesing/75826176/) under CC-BY license used (https://creativecommons.org/licenses/by/2.0/) (fourth); Gillette Fusion by Naotake Murayama (https://www.flickr.com/photos/naotakem/108650269/) used under CC-BY license (https://creativecommons.org/licenses/by/2.0/) (fifth); Mach-3-Razor by Evan-Amos (http://wikimediafoundation.org/wiki/File:Mach-3-Razor.jpg) is in the Public Domain (sixth)

Figure 8.3:

Nike, panneau d'affichage JC DECAUX (PARIX,FR75) by Jean-Louis Zimmermann (http://www.flickr.com/photos/jeanlouis_zimmermann/5175647157/sizes/o/in/photostream) used under CC-BY license (https://creativecommons.org/licenses/by/2.0/)

Figure 8.5:

Canada 777 (7188398841)(http://commons.wikimedia.org/wiki/ Air by Simon_sees File:Air_Canada_777_(7188398841).jpg) used under CC-BY license (http://creativecommons.org/licenses/by/2.0/ deed.en) (first); Seattle's Best by Rachel Sarai (https://www.flickr.com/photos/sarairachel/7513449136/) used under (https://creativecommons.org/licenses/by/2.0/) (second); license Laptop HP by (http://commons.wikimedia.org/wiki/File:Laptop_HP.JPG) used under CC-BY license (http://creativecommons.org/ licenses/by/3.0/deed.en) (third); '01-'05 Chrysler PT Cruiser Wagon by Bull-Doser (http://commons.wikimedia.org/ wiki/File:%2701-%2705_Chrysler_PT_Cruiser_Wagon.JPG) is in the Public Domain (fourth); Adderall bottle and capsules by Ryanaxp (http://commons.wikimedia.org/wiki/File:Adderall_bottle_and_capsules.jpg) is in the Public Domain (fifth)

Figure 8.6:

relatives of reg? by s2art (https://www.flickr.com/photos/s2art/3450540/) used under CC-BY-SA license (https://creativecommons.org/licenses/by-sa/2.0/)

Figure 8.7:

AmericanApparelMalibu by American_Apparel (http://wikimediafoundation.org/wiki/ File:AmericanApparelMalibu.jpg) used under CC-BY license (http://creativecommons.org/licenses/by/2.0/deed.en) (first); American Apparel factory and distribution center, Los Angeles by AA (http://wikimediafoundation.org/wiki/ File:American_Apparel_factory_and_distribution_center,_Los_Angeles.jpg) used under CC-BY-SA (http://creativecommons.org/licenses/by-sa/3.0/deed.en) (second); Dov Charney on young entrepreneur cover by (http://www.flickr.com/photos/dovcharney/2885342063/) used CC-BY under license (https://creativecommons.org/licenses/by/2.0/) (third); Flickr - urbantofu - american apparel by Urban Tofu (http://wikimediafoundation.org/wiki/File:Flickr_-_urbantofu_-_american_apparel.jpg) used under CC-BY license (http://creativecommons.org/licenses/by/2.0/deed.en) (fourth); Hollywood Blvd. 022010Sa by vmiramontes (http://www.flickr.com/photos/vmiramontes/4376957889/) used under CC-BY license (https://creativecommons.org/licenses/by/2.0/) (fifth); American Apparel by Nicolas Nova (http://www.flickr.com/ photos/nnova/3399896671/) used under CC-BY license (https://creativecommons.org/licenses/by/2.0/) (background)

Figure 8.8:

Deepwater Horizon offshore drilling unit on fire 2010 by Unknown (http://en.wikipedia.org/wiki/File:Deepwater_Horizon_offshore_drilling_unit_on_fire_2010.jpg) is in the Public Domain

Figure 8.9:

Ford 1939 by Buron444 (http://en.wikipedia.org/wiki/File:Ford_1939.jpg) is in the Public Domain

Figure 8.10:

Aeroporto di Firenze – Parking lot for rental cars by Mattes (http://en.wikipedia.org/wiki/File:Aeroporto_di_Firenze_-_Parking_lot_for_rental_cars.jpg) is in the Public Domain

Figure 8.11:

Prescriptives Flawless Skin Concealer by ookikioo (https://www.flickr.com/photos/ookikioo/314692747/in/photostream/) used under CC-BY license (https://creativecommons.org/licenses/by/2.0/) (first); DKNY_060309_2514 by Jessica Sheridan (http://www.flickr.com/photos/16353290@N00/4043846042/) used under CC-BY license (https://creativecommons.org/licenses/by/2.0/) (second); Tokidoki for Smashbox cosmetics (https://www.flickr.com/photos/porcupiny/1926961411/in/photostream/) used under CC-BY license (https://creativecommons.org/licenses/by/2.0/) (third); Estee Lauder Sensuous by daveynin (http://www.flickr.com/photos/daveynin/2726423708/) used

under CC-BY license (https://creativecommons.org/licenses/by/2.0/) (fourth); Studio DNA – Bumble and bumble by Shortcuts Smarter Busines... (http://www.flickr.com/photos/57283318@N07/5303842500/) used under CC-BY license (https://creativecommons.org/licenses/by/2.0/) (fifth); facial soap by Joanne Saige Lee (https://www.flickr.com/photos/crystalliferous/3024189623/in/photostream/) used under CC-BY license (https://creativecommons.org/licenses/by/2.0/) (sixth); 'even better' skin tone corrector by Joanne Saige Lee (https://www.flickr.com/photos/crystalliferous/3025018504/in/photostream/) used under CC-BY license (https://creativecommons.org/licenses/by/2.0/) (seventh); Bobbi Brown Stonewashed Nudes Palette by ookikioo (http://www.flickr.com/photos/ookikioo/856924791/) used under CC-BY license (https://creativecommons.org/licenses/by/2.0/) (eighth); MAC Cosmetics by Church Street Marketplace (http://www.flickr.com/photos/churchstreetmarketplace/4180164459/) used under CC-BY license (https://creativecommons.org/licenses/by/2.0/) (ninth); Aveda Suits – EVO Conference by Betsy Weber (http://www.flickr.com/photos/betsyweber/5915582379/) used under CC-BY license (https://creativecommons.org/licenses/by/2.0/) (tenth); Jo Malone Perfume by Mohd Althani (http://www.flickr.com/photos/33707373@N03/4643563760/) used under CC-BY license (https://creativecommons.org/licenses/by/2.0/) (eleventh)

Figure 8.12:

2006 Honda VFR 800A5 by Sirimiri (http://commons.wikimedia.org/wiki/File:2006_Honda_VFR_800A5.jpg) is in the Public Domain

Figure 8.13:

P1010451 by Dr._Colleen_Morgan (https://www.flickr.com/photos/colleenmorgan/2216823306/) used under CC-BY license (https://creativecommons.org/licenses/by/2.0/) (first); Kamstrup-Metro energy meter by Gert Skriver (http://commons.wikimedia.org/wiki/File:Kamstrup-Metro_energy_meter.jpg) used under (http://creativecommons.org/licenses/by/3.0/deed.en) (second); Briefs-FruitoftheLoom-20080226 by Doommaster1994 (http://commons.wikimedia.org/wiki/File:Briefs-FruitoftheLoom-20080226.jpg) is in the Public Domain (third); Brick by Andrewlister (http://commons.wikimedia.org/wiki/File:Brick.jpg) is in the Public Domain (fourth); Asiana Airlines captains hat (6221725835) by InSapphoWeTrust (http://commons.wikimedia.org/wiki/ File:Asiana_Airlines_captains_hat_(6221725835).jpg) used under CC-BY-SA license (http://creativecommons.org/ licenses/by-sa/2.0/deed.en) (fifth); Morris-Chair-Ironwood by Resonance african furniture (http://commons.wikimedia.org/wiki/File:Morris-Chair-Ironwood.jpg) is in the Public Domain (sixth); Broodmes by T Houdijk (http://commons.wikimedia.org/wiki/File:Broodmes.jpg) is in the Public Domain (seventh); Chocolate candy piece by visualpanic (http://commons.wikimedia.org/wiki/File:Chocolate_candy_piece.jpg) used under CC-BY license (http://creativecommons.org/licenses/by/2.0/deed.en) (eighth); Cheyenne Frontier Days Train - Pierce, Colorado by Jerry Huddleston (https://www.flickr.com/photos/huddleston/14750632575/) used under CC-BY license (https://creativecommons.org/licenses/by/2.0/) (ninth)

Figure 8.14:

Zippo-Slim-1968-Lit by David J. Fred (http://commons.wikimedia.org/wiki/File:Zippo-Slim-1968-Lit.jpg) used under CC-BY-SA license (http://creativecommons.org/licenses/by-sa/2.5/deed.en)

Figure 8.15:

Topher Grace by David Shankbone by David Shankbone (http://en.wikipedia.org/wiki/File:Topher_Grace_by_David_Shankbone.jpg) used under CC-BY-SA license (http://creativecommons.org/licenses/by-sa/3.0/deed.en)

Figure 8.16:

Cheshire Regiment trench Somme 1916 by John Warwick Brooke (http://en.wikipedia.org/wiki/File:Cheshire_Regiment_trench_Somme_1916.jpg) is in the Public Domain

Figure 8.17:

CES 2012 – Motorola (6764012909) by CES 2012 – Motorola (http://commons.wikimedia.org/wiki/File:CES_2012__Motorola_(6764012909).jpg) used under CC-BY license (http://creativecommons.org/licenses/by/2.0/deed.en) (first); Toyota Camry LE by IFCAR (http://commons.wikimedia.org/wiki/File:Toyota_Camry_LE.jpg) is in the Public Domain (second); An aol.com email address is the duncecap of the internet by Lee (https://www.flickr.com/photos/lazzarello/5454431231/) used under CC-BY-SA license (https://creativecommons.org/licenses/by-sa/2.0/) (third); EPROMs

National Semiconductor by yellowcloud (http://commons.wikimedia.org/wiki/File:EPROMs_National_Semiconductor.jpg) used under CC-BY license (http://creativecommons.org/licenses/by/2.0/deed.en) (fourth); DB-102b by Caseman (http://commons.wikimedia.org/wiki/File:DB-102b.jpg) used under CC-BY-SA license (http://creativecommons.org/licenses/by-sa/3.0/deed.en) (fifth)

Figure 8.18:

Masterpadlock by Thegreenj (http://commons.wikimedia.org/wiki/File:Masterpadlock.jpg) used under CC-BY-SA license (http://creativecommons.org/licenses/by-sa/3.0/deed.en)

Figure 8.19:

Cara de quem caiu do caminhão... by Anderson Nascimento (http://commons.wikimedia.org/wiki/File:Cara_de_quem_caiu_do_caminh%C3%A3o....jpg) used under CC-BY license (http://creativecommons.org/licenses/by/2.0/deed.en)

Figure 8.20:

Star* by Indolences (http://commons.wikimedia.org/wiki/File:Star*.svg) is in the Public Domain (first); Vraagtaken by Ogre (http://commons.wikimedia.org/wiki/File:Vraagteken.svg) is in the Public Domain (second); Cows, Lancaster County by Tony Fischer (https://www.flickr.com/photos/tonythemisfit/4101214805/) used under CC-BY license (https://creativecommons.org/licenses/by/2.0/) (third); Raskal by fugzu (http://commons.wikimedia.org/wiki/File:Raskal.jpg) used under CC-BY license (http://creativecommons.org/licenses/by/2.0/deed.en) (fourth)

Chapter 9

Executing Strategy through Organizational Design

Learning Objectives

After reading this chapter, you should be able to understand and answer the following questions:

- 1. What are the basic building blocks of organizational structure?
- 2. What types of structures exist, and what are advantages and disadvantages of each?
- 3. What is control and why is it important?
- 4. What are the different forms of control and when should they be used?
- 5. What are the key legal forms of business, and what implications does the choice of a business form have for organizational structure?

Which Divisions Will Drive Success for Jim Pattison Group?

Jim Pattison Group is the second-largest private company in Canada, with holdings in numerous auto dealerships, food companies, media suppliers, and entertainment groups. Pattison opened a GM dealership in 1961 and branched out to auto leasing. At over 80 years of age, he is the president, chairman, CEO, and sole owner of the Jim Pattison Group. Succession and continuance planning will be an important part of future planning for the organization.

In 2013, Jim Pattison Group had annual sales of \$8.1 billion, more than 36,000 employees, and investments in Canada, the United States, Mexico, Europe, Asia and Australia. The organizational structure includes nine divisions, each devoted to specific product categories: (1) Food and Beverage, (2) Media, (3) Entertainment, (4) Automotive and Agriculture, (5) Periodical Distribution and Marketing, (6) Signs, (7) Packaging, (8) Forest Products and Port Services, and (9) Investments and Partnerships.

Jim Pattison Group, like many large companies, formed a Group Opportunities program (GO program) to provide sales, marketing, and procurement resources to help drive the growth and success of all companies within Jim Pattison Group. It also supports the achievement of cross-company objectives by building synergies and collaboration between the operating divisions. The Jim Pattison Group works with its divisions to eliminate waste, increase efficiency, protect resources, and run operations with the long term in mind. The Group has been recognized over the years for its efforts to bring positive environmental change.

The company's recent acquisitions are as diverse as Guinness World Records, Just Energy, Ocean Brands, AMC Billboards, and several radio stations in Alberta and Saskatchewan. Important questions in evaluating new acquisitions include how the organizational cultures of Ocean Brands or Guinness World Records would mesh with the culture of Jim Pattison Group. Many acquisitions in the business world fail to deliver the results that executives expect, and the incompatibility of organizational cultures is one of the reasons why. In view of continuing expansion and acquisition, the sprawling company of nine diverse categories may become unwieldy. As time elapses, some sectors may be identified as underperforming or become outdated, and be subject to sell-off.

The management team has a challenging job in assessing each division, maximizing profit, and looking to the future to strategize for the continuance of the organization.



Figure 9.1: The Jim Pattison Outpatient Care and Surgery Centre named after Jim Pattison

The word *executing* used in this chapter's title has two distinct meanings. These meanings were cleverly intertwined in a quip by John McKay. McKay had the misfortune to be the head coach of a hapless professional football team. In one game, McKay's offensive unit played particularly poorly. When McKay was asked after the game what he thought of his offensive unit's execution, he wryly responded, "I am in favor of it."

In the context of business, execution refers to how well a firm such as Jim Pattison Group implements the strategies that executives create for it. This involves the creation and operation of both an appropriate organizational structure and appropriate organizational control processes. Executives who skillfully orchestrate structure and control are likely to lead their firms to greater levels of success. In contrast, those executives who fail to do so are likely to be viewed by stakeholders such as employees and owners in much the same way Coach McKay viewed his offense: as worthy of execution.

References

The Jim Pattison Group. (2014). Retrieved from http://www.jimpattison.com/ Wikipedia Organization. (2014). Retrieved from http://en.wikipedia.org/wiki/Jim_Pattison_Group

The Basic Building Blocks of Organizational Structure

Learning Objectives

- 1. Understand what division of labor is and why it is beneficial.
- 2. Distinguish between vertical and horizontal linkages and know what functions each fulfills in an organizational structure.

Division of Labor

Jim Pattison Group offers a dizzying array of products and services, including grocery stores, lumber, and billboards. One way that the organization could produce its lumber would be to have individual employees cut up and finish one tree at a time from start to finish. This would be very inefficient, however, so the company and most other organizations avoid this approach. Instead, organizations rely on **division of labor**¹ when creating their products (Figure 9.2 "The Building Blocks of Organizational Structure"). Division of labour is a process of splitting up a task (such as the creation of lightbulbs) into a series of smaller tasks, each of which is performed by a specialist.

The leaders at the top of organizations have long known that division of labor can improve efficiency. Thousands of years ago, for example, Moses's creation of a hierarchy of authority by delegating responsibility to other judges offered perhaps the earliest known example. In the 18th century, Adam Smith's book *The Wealth of Nations* quantified the tremendous advantages that division of labor offered, using an example of a pin (nail) factory. If a worker performed all the various steps involved in making pins himself, he could make perhaps twenty pins per day. By breaking the process into eighteen separate steps, however, ten workers could make upwards of 48,000 pins a day. In other words, the pin factory was a staggering 2,400 times more productive than it would have been without relying on division of labor. In the early 20th century, Smith's ideas strongly influenced Henry Ford and other industrial pioneers who sought to create efficient organizations.

While division of labour fuels efficiency, it also creates a challenge—figuring out how to coordinate different tasks and the people who perform them. The solution is an **organizational structure**, which defines how tasks are assigned and grouped together with formal reporting relationships. Creating a structure that effectively coordinates a firm's activities increases the firm's likelihood of success. Meanwhile, a structure that does not match well with a firm's needs undermines the firm's chances of prosperity.

- 1. Division of labor: A process of splitting up a task into a series of smaller tasks, each of which is performed by a specialist.
- 2. **Organizational structure:** How tasks are assigned and grouped together with formal reporting relationships.

individual. Understanding how people can be most efficiently organized is the basis for modern management thought, and we illustrate the building blocks of organizational structure below. Do you know what happens each year on the Division of labor is a process of splitting up a task into a series of smaller tasks, Wednesday of the last full week of April? It's Administrative Professionals' Day. Savvy workers each of which is performed by a specialist. In ancient Greece, historian Xenophon mark this day with generosity. The reason An organizational involves **informal linkages**, which are unofficial relationships such as friendships that do not wrote about the division of labor in shoe chart is a diagram making: one person cut out the shoes, that depicts a another sewed the uppers together, and a third person assembled the parts. appear in organizational charts. Administrative firm's structure. professionals such as secretaries tend to be well informed about both policies and office politics. So keep them on your side! Vertical linkages tie Horizontal linkages are supervisors and formal relationships between equals in an organization. subordinates together. These linkages show the They often take the form of lines of responsibility through which a committees and task forces. supervisor delegates authority to subordinates, oversees their activities, evaluates their performance, and guides them toward improvement. Employees may receive conflicting guidance about how to do their jobs if they work in a situation where multiple bosses are present. This problem can be avoided by following the

supervisor. The chart above follows this principle.

Legendary football coach Vince Lombardi once noted. "The achievements of an organization are the results of the combined effort of each

Figure 9.2: The Building Blocks of Organizational Structure



unity of command principle, which states that each person should only report directly to one

Figure 9.3: Division of labour allowed eighteenth-century pin factories to dramatically increase their efficiency.




Figure 9.4: Division of labour was central to Henry Ford's development of assembly lines in his automobile factory. Ford noted, "Nothing is particularly hard if you divide it into small jobs."

Vertical and Horizontal Linkages

Most organizations use a diagram called an **organizational chart**³ to visually depict their structure. These organizational charts show how firms' structures are built using two basic building blocks: vertical linkages and horizontal linkages. **Vertical linkages**⁴ tie supervisors and subordinates together. These linkages show the lines of responsibility through which a supervisor delegates authority to subordinates, oversees their activities, evaluates their performance, and guides them toward improvement when necessary. Every supervisor except for the person at the very top of the organization chart also serves as a subordinate to someone else. In the typical business school, for example, a department chair supervises a set of professors. The department chair in turn is a subordinate of the dean.

Most executives rely on the **unity of command**⁵ principle when mapping out the vertical linkages in an organizational structure. This principle states that each person should only report directly to one supervisor. If employees have multiple bosses, they may receive conflicting guidance about priorities and how to do their jobs. The unity of command principle helps organizations to avoid such confusion. In the case of Jim Pattison Group, for example, the head of the Media division reports only to the president. If problems were to arise with executing the strategic move—such as joining the AMC Billboard group with the Media division—the president would look to the chief executive officer for guidance and accountability.

Horizontal linkages are relationships between equals in an organization. Operationally, such linkages take the form of committees, task forces, and teams, and in fact are where the majority of organizational decisions are first considered for their cross-departmental or overall impact. Horizontal linkages are also important when close coordination is needed across different segments of an organization. For example, most business schools revise their undergraduate curriculum every five or so years to ensure that students are receiving an education that matches the needs of current business conditions. Typically, a committee consisting of at least one professor from every academic area (such as management,

- 3. Organizational chart: A diagram that depicts how firms' structures are built using two basic building blocks: vertical linkages and horizontal linkages.
- 4. **Vertical linkages**: Relationships within an organizational structure that show the lines of responsibility through which a supervisor delegates authority to subordinates, oversees their activities, evaluates their performance, and guides them toward improvement when necessary.
 - 5. Unity of command: The principle that each person within an organization should only report directly to one supervisor.
 - 6. Horizontal linkages: Relationships between equals in an organization.

marketing, accounting, and finance) is appointed to perform this task. This approach helps ensure that all aspects of business are represented appropriately in the new curriculum.



Figure 9.5: Committee meetings can be boring, but they are often vital for coordinating efforts across departments.

Organic grocery store chain Whole Foods Market is a company that relies heavily on horizontal linkages. As noted on their website, "At Whole Foods Market we recognize the importance of smaller tribal groupings to maximize familiarity and trust. We organize our stores and company into a variety of interlocking teams. Most teams have between 6 and 100 Team Members and the larger teams are divided further into a variety of sub-teams. The leaders of each team are also members of the Store Leadership Team and the Store Team Leaders are members of the Regional Leadership Team. This interlocking team structure continues all the way upwards to the Executive Team at the highest level of the company" (Mackey, 2010). This emphasis on teams is intended to develop trust throughout the organization, as well as to make full use of the talents and creativity possessed by every employee.

Informal Linkages

Informal linkages⁷ refer to unofficial relationships such as personal friendships, rivalries, and politics. In the long-running comedy series *The Simpsons*, Homer Simpson is a low-level—and very low-performing—employee at a nuclear power plant. In one episode, Homer gains power and influence with the plant's owner, Montgomery Burns, which far exceeds Homer's meager position in the organization chart, because Mr. Burns desperately wants to be a member of the bowling team that Homer captains. Homer tries to use his newfound influence for his own personal gain and naturally the organization as a whole suffers. Informal linkages such as this one do not appear in organizational charts, but they nevertheless can have (and often do have) a significant influence on how firms operate.

^{7.} **Informal linkages:** Unofficial relationships such as personal friendships, rivalries, and politics.

Key Takeaway

• The concept of division of labor (dividing organizational activities into smaller tasks) lies at the heart of the study of organizational structure. Understanding vertical, horizontal, and informal linkages helps managers to organize better the different individuals and job functions within a firm.

Exercises

- 1. How is division of labor used when training college or university football teams? Do you think you could use a different division of labor and achieve more efficiency?
- 2. What are some formal and informal linkages that you have encountered at your college or university? What informal linkages have you observed in the workplace?

References

Mackey, John. (2010, March 9). Creating the high trust organization. Retrieved from https://www.zotero.org/kdarnell/items/itemKey/IB5TQQIH

Creating an Organizational Structure

Learning Objectives

- 1. Know and be able to differentiate among the four types of organizational structure.
- 2. Understand why a change in structure may be needed.

Within most firms, executives rely on vertical and horizontal linkages to create a structure that they hope will match the needs of their firm's strategy. Four types of structures are available to executives: (1) simple, (2) functional, (3) multidivisional, and (4) matrix (Figure 9.6 "Common Organizational Structures"). Like snowflakes, however, no two organizational structures are exactly alike. When creating a structure for their firm, executives will take one of these types and adapt it to fit the firm's unique circumstances. As they do this, executives must realize that the choice of structure will influence their firm's strategy and strategic options in the future. Once a structure is created, it constrains certain future strategic moves, and supports others. If a firm's structure is designed to maximize efficiency, for example, the firm may lack the flexibility needed to react quickly to exploit new opportunities.

Simple Structure

Many organizations start out with a **simple structure.**¹ In this type of structure, an organizational chart is usually not needed. Simple structures do not rely on formal systems of division of labor (Figure 9.7 "Simple Structure"). If the firm is a sole proprietorship, one person performs all the tasks the organization needs to accomplish. Many professions, such as doctors, lawyers, and architects, find that a simple structure meets the needs of their business. The same is true for small business owners; for example, on the TV series *The Simpsons*, both bar owner Moe Szyslak and Comic Book Guy are shown handling all aspects of their respective businesses.

If the firm consists of more than one person, tasks tend to be distributed among them in an informal manner rather than each person developing a narrow area of specialization. In a family-run restaurant or bed and breakfast, for example, each person will contribute as needed to tasks, such as cleaning restrooms, food preparation, and serving guests (hopefully not in that order). Meanwhile, strategic decision making in a simple structure tends to be highly centralized. Indeed, often the owner of the firm makes all the important decisions. Because there is little emphasis on hierarchy within a simple structure, organizations that use this type of structure tend to have very few rules and regulations. The process of evaluating and rewarding employees' performance also tends to be informal.

1. **Simple structure:** An arrangement that does not rely on formal systems of division of labor, often because one person performs all the tasks that the organization needs to accomplish.




Figure 9.6: Common Organizational Structures



Figure 9.8: There is a good reason most sole proprietors do not bother creating formal organizational charts.

The informality of simple structures creates both advantages and disadvantages. On the plus side, the flexibility offered by simple structures encourages employees' creativity and individualism. Informality has potential negative aspects, too. Important tasks may be ignored if no one person is specifically assigned accountability for them. A lack of clear guidance from the top of the organization can create confusion for employees, undermine their motivation, and make them dissatisfied with their jobs. Thus when relying on a simple structure, the owner of a firm must be sure to communicate often and openly with employees.



Figure 9.7: Simple Structure

Functional Structure

As a small organization grows, the person in charge of it often finds that a simple structure is no longer adequate to meet the organization's needs. Organizations become more complex as they grow, and this can require more formal division of labour and a strong emphasis on hierarchy and vertical links. In many cases, these firms evolve from using a simple structure to relying on a **functional structure**.².

Within a functional structure, employees are divided into departments that each handle activities related to a functional area of the business, such as marketing, production, human resources, information technology, and customer service (Figure 9.9 "Functional Structure"). Each of these five areas would be headed up by a manager who coordinates

^{2.} **Functional structure:** An organizational arrangement whereby employees are divided into departments that each handle activities related to an area of the business, such as marketing, production, human resources, information technology, and customer service



Figure 9.9: Functional Structure

all activities related to her functional area. Everyone in a company that works on marketing the company's products, for example, would report to the manager of the marketing department. The marketing managers and the managers in charge of the other four areas in turn would report to the chief executive officer.

Using a functional structure creates advantages and disadvantages. An important benefit of adopting a functional structure is that each person tends to learn a great deal about his or her particular function. By being placed in a department that consists entirely of marketing professionals, an individual has a great opportunity to become an expert in marketing. Thus a functional structure tends to create highly skilled specialists. Second, grouping everyone that serves a particular function into one department tends to keep costs low and create efficiencies. Also, because all the people in a particular department share the same background training, they tend to get along with one another. In other words, conflicts within departments are relatively rare.

Figure 9.10: An example of a functional structure.

Using a functional structure also has a significant downside: executing strategic changes can be very slow when compared with other structures. Suppose, for example, that a textbook publisher decides to introduce a new form of textbook that includes "scratch and sniff" photos that let students smell various products in addition to reading about them. If the publisher relies on a simple structure, the leader of the firm can simply assign someone to shepherd this unique new product through all aspects of the publication process.

If the publisher is organized using a functional structure, however, every department in the organization will have to be intimately involved in the creation of the new textbooks. Because the new product lies outside each department's routines, it may become lost in the proverbial shuffle. And unfortunately for the books' authors, the publication process will be halted whenever a functional area does not live up to its responsibilities in a timely manner. More generally, because functional structures are slow to execute change, they tend to work best for organizations that offer narrow and stable product lines.

The specific functional departments that appear in an organizational chart vary across organizations that use functional structures. In the example offered earlier in this section, a firm was divided into five functional areas: (1) marketing, (2) production, (3) human resources, (4) information technology, and (5) customer service. In the TV show *The Office*, a different approach to a functional structure is used at the Scranton, Pennsylvania, branch of Dunder Mifflin. As of 2009, the branch was divided into six functional areas: (1) sales, (2) warehouse, (3) quality control, (4) customer service, (5) human resources, and (6) accounting. A functional structure was a good fit for the branch at the time because its product line was limited to just selling office paper.

Multidivisional Structure

Many organizations offer a wide variety of products and services. Some of these organizations sell their offerings across an array of geographic regions. These approaches require firms to be responsive to local customers' needs. Yet, as noted, functional structures tend to be fairly slow to change. As a result, when they expand, many firms abandon the use of a functional structure as no longer optimal for their larger size. Often the new choice is a **multidivisional structure**. In this type of structure, employees are divided into departments based on products, services, and/or geographic regions.

In the multidivisional form, the firm is divided into semi-autonomous divisions that have their own support (corporate) structures with each division being responsible for its own production and maximizing its own profit. The firm still has a central office that oversees the other divisions but the central office's main responsibility is to develop overall strategies for the business, not to be responsible for each division's operations.

Jim Pattison Group is an example of a company organized this way. As noted in this chapter's opening vignette, most of the company's employees belong to one of nine product divisions: Food and Beverage, Media, Entertainment, Automotive and Agriculture, Periodical Distribution and Marketing, Signs, Packaging, Forest Products and Port Services, and Investments and Partnerships.

Multidivisional structure: An organizational arrangement whereby employees are divided into departments based on products, services, and/or geographic regions.

A big advantage of a multidivisional structure is that it allows a firm to act quickly. When Jim Pattison Group made a strategic move such as acquiring Ocean Foods, only the relevant division (in this case, Food and Beverage) needed to be involved in integrating the new unit into the company's hierarchy. In contrast, if the Group was organized using a functional structure, the transition would be much slower because all the divisions in the company would need to be involved. A multidivisional structure also helps an organization better serve customers' needs. In the summer of 2006, for example, Jim Pattison Group's Investments and Partnerships division created Great Pacific Bank Limited in Barbados. Because one division of Jim Pattison Group handles all the firm's investment business, the wisdom and skill needed to decide when to enter the banking business in Barbados was more easily accessible.

Of course, empowering divisions to act quickly can backfire if people in those divisions take actions that do not fit with the company's overall strategy. McDonald's experienced this kind of situation in 2002. The France division of McDonald's ran a surprising advertisement in a magazine called *Femme Actuelle*. The ad included a quote from a nutritionist that asserted children should *not* eat at a McDonald's more than once per week. Executives at McDonald's head-quarters in suburban Chicago were concerned about the message sent to their customers, of course, and they made it clear that they strongly disagreed with the nutritionist.



Figure 9.11: Problems can be created when delegating lots of authority to local divisions. McDonald's top executives were angered when an ad by their France division suggested that children should only eat at their restaurants once a week.

Another downside of multidivisional structures is that they tend to be more costly to operate than functional structures. While a functional structure offers the opportunity to gain efficiency by having just one department handle all activities in an area, such as marketing, a firm using a multidivisional structure needs to have marketing units within each of its divisions. In the Jim Pattison Group's case, for example, each of its nine divisions must develop its own marketing skills, which may reduce a firm's overall profit margin. The organization does have a Group Opportunities (GO) program that offers assistance such as group purchasing and shared services that can create efficiencies and save money.

An additional benefit of such moves is that consistency is created across divisions. Many Canadian universities and colleges have created an Office of Sustainability to coordinate sustainability initiatives across the entire organization. McMaster University has beekeeping on campus (McMaster, 2014). The University of Saskatchewan celebrated International Polar Bear Day by pledging to reduce building energy use by adjusting the cooling and heating temperatures in its buildings, and encouraging students and staff to take personal action to save energy now and in the future (University of Saskatchewan, 2014).

Matrix Structure

Within functional and multidivisional structures, vertical linkages between bosses and subordinates are central for decision making, communications, and accountability. **Matrix structures**, in contrast, rely heavily on horizontal relationships (Ketchen & Short, 2011). In particular, these structures create cross-functional teams that each work on a different project. This offers several benefits: maximizing the organization's flexibility, enhancing communication by emphasizing both vertical (top-down) and horizontal communications across functional lines, and supporting a stronger spirit of teamwork and collaboration. A matrix structure can also help develop new managers. In particular, a person with limited managerial experience can become a team leader for a relatively small project in developing their talents for leading others.

Using a matrix structure can create difficulties too. One concern is that using a matrix structure violates the unity of command principle because each employee is assigned multiple bosses. Specifically, any given individual reports to a functional area supervisor as well as one or more project supervisors. This has the potential to create confusion for employees because they are left unsure about who should be giving them direction, especially in setting priorities for their work. Violating the unity of command principle also creates opportunities for unsavory employees to avoid responsibility by claiming to be busy on the other supervisor's projects.

The potential for conflicts arising between project managers within a matrix structure is another concern. Chances are that you have had some classes with professors who are excellent speakers, while in other classes, you have been forced to suffer through a semester of semi-incomprehensible lectures. This mix of experiences reflects a fundamental reality of management: in any organization, some workers are more talented and motivated than others. Within a matrix structure, each project manager naturally will want the best people in the company assigned to his or her project because the boss evaluates these managers based on how well their projects perform. Because the best people are a scarce resource, infighting and politics can easily flare up around which people are assigned to each project.

One area where some degree of matrix management appears to be successful is in health. Most larger Canadian provinces use a regional health model, with regions covering up to half of the province. Local employees, often physically quite remote from headquarters, receive professional direction and orders from HQ health specialists such as the regional head nurse or the regional dental director, while receiving day-to-day directions from a local operations manager.

Organizations such as engineering and consulting firms that are functionally project oriented and require maximum flexibility for projects of limited duration are candidates for matrix management. Matrix structures are also used to organize research and development departments within many large corporations. In each of these settings, the benefits of organizing around semi-autonomous teams are sufficient to outweigh the risks of doing so. However, overall, given the risks and issues in matrix management, few organizations are good candidates for a matrix structure.

Strategy at the Movies

Office Space

How much work can a man accomplish with eight bosses breathing down his neck? For Peter Gibbons, an employee at information technology firm Initech in the 1999 movie *Office Space*, the answer was zero. Initech's use of a matrix structure meant that each employee had multiple bosses, each representing a different aspect of Initech's business. Hightech firms often use matrix to gain the flexibility needed to manage multiple projects simultaneously. Successfully using a matrix structure requires excellent communication among various managers—however, excellence that Initech could not reach. When Gibbons forgot to put the appropriate cover sheet on his TPS report, each of his eight bosses—and a parade of his coworkers—admonished him. This fiasco and others led to Gibbons to become cynical about his job.

4. Matrix structure: An organizational arrangement that relies heavily on cross-functional teams that each work on a different project.

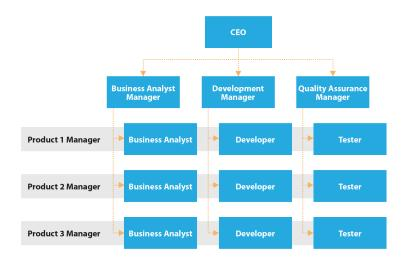


Figure 9.12: Within a matrix structure, you will have multiple bosses, which contradicts the rule of direct chain of command.

Simpler organizational structures can be equally frustrating. Joanna, a waitress at nearby restaurant Chotchkie's, had only one manager—a stark contrast to Gibbons's eight bosses. Unfortunately, Joanna's manager had an unhealthy obsession with the "flair" (colorful buttons and pins) used by employees to enliven their uniforms. A series of mixed messages about the restaurant's policy on flair led Joanna to emphatically proclaim—both verbally and nonverbally—her disdain for the manager. She then quit her job and stormed out of the restaurant.

Office Space illustrates the importance of organizational design decisions to an organization's culture and to employees' motivation levels. A matrix structure can facilitate resource sharing and collaboration but may also create complicated working relationships and impose excessive stress on employees. Chotchkie's organizational structure involved simpler working relationships, but these relationships were strained beyond the breaking point by a manager's eccentricities. In a more general sense, Office Space shows that all organizational structures involve a series of trade-offs that must be carefully managed.

Boundaryless Organizations

Most organizational charts show clear divisions and boundaries between different units. The value of a much different approach was highlighted by former GE CEO Jack Welch when he created the term **boundaryless organization**.⁵ A boundaryless organization is one that removes the usual barriers between parts of the organization as well as barriers between the organization and others (Askenas et al., 1995). Eliminating all internal and external barriers is not possible, of course, but making progress toward being boundaryless can help an organization become more flexible and responsive.

One example is W. L. Gore, a maker of fabrics, medical implants, industrial sealants, filtration systems, and consumer products. This firm avoids organizational charts, management layers, and supervisors despite having approximately 9,000 employees across thirty countries. Rather than granting formal titles to certain people, leaders with W. L. Gore emerge based on performance and they attract followers to their ideas over time. As one employee noted, "We vote with our feet. If you call a meeting, and people show up, you're a leader (Hamel, 2007)."

5. **Boundaryless organization:** When the usual barriers between parts of the organization as well as barriers between the organization and others are removed.



Figure 9.13: Within a poorly organized firm like Initech, simply keeping possession of a treasured stapler is a challenge.

An illustration of how removing barriers can be valuable has its roots in a very unfortunate event. During 2005's Hurricane Katrina, rescue efforts were hampered by a lack of coordination between responders from the National Guard (who are controlled by state governments) and those from active-duty military units (who are controlled by federal authorities). According to one National Guard officer, "It was just like a solid wall was between the two entities (Elliott, 2011)." Efforts were needlessly duplicated in some geographic areas while attention to other areas was delayed or inadequate. For example, poor coordination caused the evacuation of thousands of people from the New Orleans Superdome to be delayed by a full day. The results were immense human suffering and numerous fatalities.

As Hurricane Sandy moved toward the U.S. East Coast near the end of 2012, the Secretary of Defense and affected governors agreed to appoint dual status commanders who could direct federal and National Guard forces. These commanders are typically National Guard officers who have been trained to preserve the two separate chains of command of federal and state forces, helping to coordinate troops and reduce redundancies. Under the direction of these commanders, Guard personnel conducted damage assessments and search-and-rescue missions, removed debris, delivered supplies and equipment, and supported evacuation shelters. The Defense Department also named active duty deputies to help supply dual status commanders with active duty troops if needed to deal with the effects of the hurricane. The coordinated effort worked much more efficiently in assisting those in need during and after the storm.



Figure 9.14: The boundaryless approach to structure embraced by W.L. Gore drives the kind of creative thinking that led to their most famous product, GORE-TEX.

Reasons for Changing an Organization's Structure

Creating an organizational structure is not a one-time activity. Executives must revisit an organization's structure over time and make changes to it if certain danger signs arise. For example, a structure might need to be adjusted if decisions with the organization are being made too slowly or if the organization is performing poorly.

In 2014, Walmart Canada confirmed that it laid off 750 employees across Canada to re-work its management structure. According to the company, after testing a new management structure in select stores, 1,300 associates were promoted to more senior roles and about 200 senior managers were added.

Procter and Gamble, the world's largest consumer products manufacturer, announced in 2014 that it may sell off its iconic Ivory soap brand. A range of reports pegged Ivory's 2013 global revenues at \$112 million, and its share of the U.S. bar soap market at 3.4 percent. Even though Ivory maintains a high profile, it has retreated significantly from its highs of past decades, and it may be considered an expendable laggard among the high-performance product mix that P&G's CEO wants to create. P&G is being trimmed to concentrate on the seventy to eighty brands that generate more than \$100 million in gross annual revenues. Ivory is just above that cutline, and projections do not call for growth.

Sometimes structures become too complex and need to be simplified. Many observers believe that this description fit Cisco Systems Inc., which designs, manufactures, and sells networking equipment. The company's CEO, John Chambers, has moved Cisco away from a hierarchical emphasis toward a focus on horizontal linkages. As of late 2009, Cisco



Figure 9.15: In 2005, boundaries between organizations hampered rescue efforts following Hurricane Katrina.

had four types of such linkages. For any given project, a small team of people reported to one of forty-seven boards. The boards averaged fourteen members each. Forty-three of these boards each reported to one of twelve councils. Each council also averaged fourteen members. The councils reported to an operating committee consisting of Chambers and fifteen other top executives. Four of the forty-seven boards bypassed the councils and reported directly to the operating committee. These arrangements are so complex and time consuming that some top executives spend 30 percent of their work hours serving on more than ten of the boards, councils, and the operating committee.

Because it competes in fast-changing high-tech markets, Cisco needed to be able to make competitive moves quickly. The firm's complex structural arrangements are preventing this. In late 2007, a competitor, Hewlett-Packard (HP), started promoting a warranty service that provides free support and upgrades within the computer network switches market. Because Cisco's response to this initiative had to work its way through multiple committees, the firm did not take action until April 2009. During the delay, Cisco's share of the market dropped as customers embraced HP's warranty. This problem and others created by Cisco's overly complex structure were so severe that one columnist wondered aloud, "Has Cisco's John Chambers lost his mind?" (Blodget, 2009). In the summer of 2011, Chambers reversed course and decided to return Cisco to a more traditional structure, while reducing the firm's workforce by 9 percent. Time will

tell whether these structural changes will boost Cisco's stock price, which dipped to \$18 in mid-2011, but had rallied to the \$24 range by 2014.

Key Takeaway

• Executives must select among the four types of structure (simple, functional, multidivisional, and matrix) available to organize operations. Each structure has unique advantages, and the selection of structures involves a series of trade-offs.

Exercises

- 1. What type of structure best describes the organization of your college or university? What led you to reach your conclusion?
- 2. The movie *Office Space* illustrates two types of structures. What are some other scenes or themes from movies that provide examples or insights relevant to understanding organizational structure?

References

Askenas, R., Ulrich, D., Jick, T., & Kerr, S. (1995). The boundaryless organization: Breaking down the chains of organizational structure. San Francisco, CA: Jossey-Bass.

Blodget, H. (2009, August 6). Has Cisco's John Chambers lost his mind? *Business Insider*. Retrieved from http://www.businessinsider.com/henry-blodget-has-ciscos-john-chambers-lost-his-mind-2009-8

Cisco Systems Inc. (2014). *Historic Price Lookup*. Retrieved from http://investor.cisco.com/stock-lookup.cfm?NavSection=Investing

Elliott, D. (2011, July 3). New type of commander may avoid Katrina-like chaos. *Today News*. Retrieved from http://www.today.com/id/43625625/ns/today-today_news/t/new-type-commander-may-avoid-katrina-like-chaos/#.VAZ99GZzaUk

Ketchen, D. J., & Short, J. C. (2011). Separating fads from facts: Lessons from "the good, the fad, and the ugly." *Business Horizons*, *54*, 17–22.

Hamel, G. (2007, September 27). What Google, Whole Foods do best. *CNNMoney*. Retrieved from http://money.cnn.com/2007/09/26/news/companies/management_hamel. fortune/index.htm

Insinna, V. (2012, December). Hurricane Sandy Puts New National Guard Command Mechanism to Work. *National Defense Industrial Association*. Retrieved from: http://www.nationaldefensemagazine.org/archive/2012/December/Pages/HurricaneSandyPutsNewNationalGuardCommandMechanismtoWork.aspx

Lamb, E. (2014, August 18). Could P&G Sell Off Iconic Ivory Brand? Sales have slid, no projected growth. *Adweek*. Retrieved from http://www.adweek.com/news/advertising-branding/could-pg-sell-iconic-ivory-brand-159565 McMaster University. (2008). Retrieved from http://www.mcmaster.ca/sustainability/

The Canadian Press. (2014, May 26). *Wal-Mart Canada confirms 750 layoffs*. Retrieved from http://www.cbc.ca/news/business/wal-mart-canada-confirms-750-layoffs-1.2654753

University of Saskatchewan. (2014). Retrieved from http://facilities.usask.ca/sustainability/ Wikipedia Organization. (2014). Retrieved from http://en.wikipedia.org/wiki/Magna_International Wikipedia Organization. (2014). Retrieved from http://en.wikipedia.org/wiki/Jim_Pattison_Group

Creating Organizational Control Systems

Learning Objectives

- 1. Understand the three types of control systems.
- 2. Know the strengths and weaknesses of common management fads.

In addition to creating an appropriate organizational structure, effectively executing strategy depends on the skillful use of organizational control systems. Executives create strategies to try to achieve their organization's vision, mission, and goals. **Organizational control systems**¹ allow executives to track how well the organization is performing, identify areas of concern, and then take action to address the concerns. Three basic types of control systems are available to executives: (1) output control, (2) behavioral control, and (3) clan control. Different organizations emphasize different types of control, but most organizations use a mix of all three types.

Output Control

Output control² focuses on measurable results within an organization. Examples from the business world include the number of hits a website receives per day, the number of microwave ovens an assembly line produces per week, and the number of vehicles a car salesperson sells per month (Figure 9.16 "Output Controls"). In each of these cases, executives must decide what level of performance is acceptable, communicate expectations to the relevant employees, track whether performance meets expectations, and then make any needed changes. In an ironic example, a group of post office workers in Pensacola, Florida, were once disappointed to learn that their paychecks had been lost—by the U.S. Postal Service! The corrective action was simple: they started receiving their pay via direct deposit rather than through the mail.

Many times the stakes are much higher. In early 2011, Delta Air Lines was forced to face some facts as part of its use of output control. Data gathered by the federal government revealed that only 77.4 percent of Delta's flights had arrived on time during 2010. This performance led Delta to rank dead last among the major U.S. airlines and fifteenth out of eighteen total carriers (Yamanouchi, 2011). In response, Delta took important corrective steps. In particular, the airline added to its ability to service airplanes and provided more customer service training for its employees. Because some delays are inevitable, Delta also announced plans to staff a Twitter account called Delta Assist around the clock to help passengers whose flights are delayed. These changes and others paid off. For the second quarter of 2011, Delta enjoyed a \$198 million profit, despite having to absorb a \$1 billion increase in its fuel costs due to rising prices (Yamanouchi, 2011).

^{1.} **Organizational control systems:** Allow executives to track how well the organization is performing, identify areas of concern, and then take action to address the concerns.

^{2.} Output control: A focus on measurable results within an organization.

"bottom-line" performance. We illustrate some outcome controls found in organizations below. Because real estate agents are paid a Grade point averages provide a tangible means percentage of the selling price when a house to compare students for employers and sells, the number of dollars generated in graduate schools. houses sold is an important metric. Many realty offices have designations like "five million dollar club" to recognize very productive realtors. In the movie *Elf*, the main character Buddy leaves Santa's workshop when the number of Etch-A-Sketch toys he produces is nearly nine hundred units lower than the standard pace. Within restaurants, servers can increase a key

Outcome controls assess measurable production and other tangible results. Often output controls emphasize

Figure 9.16: Output Controls

To earn tenure in a research-focused business

schools, a professor's output generally must

include publishing numerous high-quality articles in reputable scholarly journals.

Output control also plays a big part in the university experience. For example, test scores and grade point averages are good examples of output measures. If you perform badly on a test, you might take corrective action by studying harder or by studying in a group for the next test. At colleges and universities, students may be put on academic probation when their grades or grade point average drops below a certain level. If their performance does not improve, they may be removed from their major and even suspended from further studies. On the positive side, output measures can trigger rewards too. A very high grade point average can lead to placement on the dean's list and graduating with honors.

output—amount of tips received—by

high-quality service.

providing customers with fast, friendly, and



Figure 9.17: UBC's Museum of Anthropology

Arthur Erickson, noted Canadian architect, graduated from University of British Columbia and was commissioned to design the Museum of Anthropology there, which opened in 1976. It was inspired by the post-and-beam architecture of northern Northwest Coast First Nations people.

Behavioral Control

While output control focuses on results, **behavioral control**³ focuses on controlling the actions that ultimately lead to results. In particular, various rules and procedures are used to standardize or to dictate behavior (Figure 9.18 "Behavioral Controls"). In most states, for example, signs are posted in restaurant bathrooms reminding employees that they must wash their hands before returning to work. The dress codes that are enforced within many organizations are another example of behavioral control. To try to prevent employee theft, many firms have a rule that requires checks to be signed by two people. Some employers may prefer non-smoking employees, as cigarette breaks can take as much as 40 minutes out of a workday, plus higher absenteeism and associated health costs for smokers.

Output control also plays a significant role in the university experience. An illustrative (although perhaps unpleasant) example is penalizing students for not attending class. Professors grade attendance to dictate students' behavior; specifically, to force students to attend class. Meanwhile, if you were to suggest that a rule should be created to force professors to update their lectures at least once every five years, we would not disagree with you.

Outside the classroom, behavioral control is a major factor within university and college athletic programs. The Canadian Collegiate Athletic Association (CCAA) governs college athletics using a set of rules, policies, and procedures. CCAA members, all players, and coaches are expected to follow the standard guidelines and principles of the CCAA Code of Ethics, and failure to comply will result in disciplinary action. Some degree of behavioral control is needed within virtually all organizations.

3. **Behavioral control:** A focus on specifying the actions that ultimately lead to results.

Behavioural controls dictate the actions of individuals. Such controls often emphasize rules and procedures. We illustrate some behavioral controls found in organizations below.



Figure 9.18: Behavioural Controls

Creating an effective reward structure is key to effectively managing behavior because people tend to focus their efforts on the rewarded behaviors. Problems can arise when people are rewarded for behaviors that seem positive on the surface but that can actually undermine organizational goals under some circumstances. For example, restaurant servers are highly motivated to serve their tables quickly because doing so can increase their tips. But if a server devotes all his or her attention to providing fast service, other tasks that are vital to running a restaurant, such as communicating effectively with managers, host staff, chefs, and other servers, may suffer. Managers need to be aware of such trade-offs and strive to align rewards with behaviors. For example, wait staff who consistently behave as team players could be assigned to the most desirable and lucrative shifts, such as nights and weekends.

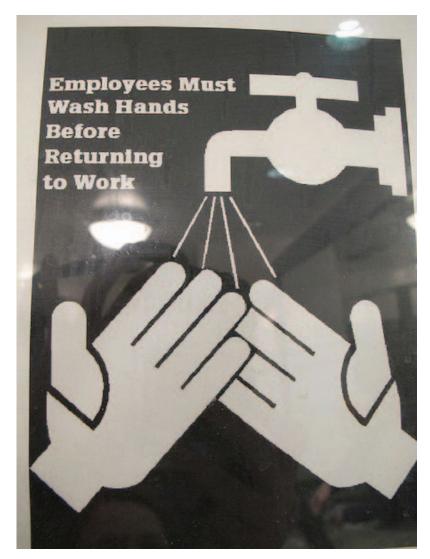


Figure 9.19: Although some behavioral controls are intended for employees and not customers, following them is beneficial to everyone.

Clan Control

Instead of measuring results (as in outcome control) or dictating behavior (as in behavioral control), **clan control** is an informal type of control. Specifically, clan control relies on shared traditions, expectations, values, and norms to lead people to work toward the good of their organization (Figure 9.20 "Clan Controls"). Clan control is often used heavily in settings where creativity is vital, such as many high-tech businesses. In these companies, output is tough to dictate, and many rules are not appropriate. The creativity of a research scientist would be likely to be stifled, for example, if he

^{4.} Clan control: Relying on shared traditions, expectations, values, and norms to lead people to work toward the good of their organization.

or she were given a quota of patents that must be met each year (output control) or if a strict dress code were enforced (behavioral control).

Google is a firm that relies on clan control to be successful. Employees are permitted to spend 20 percent of their work week on their own innovative projects. The company offers an "ideas mailing list" for employees to submit new ideas and to comment on others' ideas. Google executives routinely make themselves available two to three times per week for employees to visit with them to present their ideas. These informal meetings have generated a number of innovations, including personalized home pages and Google News, which might otherwise have never been adopted.



Figure 9.21: As part of the team-building effort at Google, new employees are known as Noogles and are given a propeller hat to wear.

Rather than measuring results (as in outcome control) or dictating behavior (as in behavioral control), clan control relies on shared traditions, expectations, values, and norms to lead people to work toward the good of their organization. Some of the most interesting and unusual examples of clan control are found on college campuses. Below we illustrate a few striking examples that help build school spirit and loyalty at the University of British Columbia.



During "Frosh Week," UBC around 1920, freshmen were subjected to various combinations of paint, dye, grease, foodstuffs, blindfolds, dunking, electric shocks, shaving, and messy or uncomfortable obstacle courses before being marched through the streets of Vancouver by older students beating pans and reciting Varsity chants and yells.



In keeping with their well-earned reputation for rowdy intransigence in the 1950s, some UBC engineering students did their best to paint themselves as the "bad boys" on campus with spitting contests, homage to a symbolic Lady Godiva, sorties by goon squads during Frosh Week, and such childish pranks as stealing toilet seats or other campus fixtures.

Figure 9.20: Clan Controls

Some executives look to clan control to improve the performance of struggling organizations. In 2014, Rogers Communications CEO Guy Laurence formally unveiled his plan to revitalize growth at the country's largest communications firm. The strategy, dubbed "Rogers 3.0," aimed to improve the customer experience and use the company's assets—which include everything from magazines to the Toronto Blue Jays—together in a more effective way. Laurence explained the issues he believed the company struggles with, and how his plan will address them. The reorganization is aimed at focusing on better customer service by bringing together all of the elements of customer experience—10,400 staff—into a single unit reporting to him. In plans to improve customer service to business and enterprise customers, Rogers has split out consumers from enterprise users, believing there's a growth story in enterprise. Finally, Laurence said that Rogers' stable of sports, broadcast, and publishing properties would differentiate the company from its telecom peers and commented, "I believe content is the most important part of our mix" (Castaldo, 2014).

Clan control is also important in many Canadian cities. Vancouver has the steam clock and Wreck Beach; Toronto has the CN Tower and the Blue Jays; Edmonton has the Oilers and West Edmonton Mall. These attractions are sources of pride to residents and desired places to visit for tourists; they help people feel like they belong to something special.

It is worth noting that control systems, once embedded in an organization, become very difficult to change. Control systems emerged within an organization, not by accident, but in response to the firm's need to monitor employees' work to encourage high performance. Changing results metrics is an invitation for gaming the data with employees finding innovative ways to ensure that the data shows they are performing at the expected level, while behavior and clan culture are notoriously difficult to change, often taking a decade or more to truly change. New senior executives often tweak control systems in an effort to improve performance. However, the time required to actually implement such changes often exceeds the executive's tenure with the firm—thus the phrase, *latest (management) fad.*

Management Fads: Out of Control?

Don't chase the latest management fads. The situation dictates which approach best accomplishes the team's mission.
- Colin Powell, former U.S. Secretary of State

The emergence and disappearance of fads appears to be a predictable aspect of modern society. A fad arises when some element of popular culture becomes enthusiastically embraced by a group of people. Over the past few decades, for example, fashion fads have included leisure suits (1970s), "Members Only" jackets (1980s), Doc Martens shoes (1990s), and Crocs (2000s). Ironically, the reason a fad arises is also usually the cause of its demise. The uniqueness (or even outrageousness) of a fashion, toy, or hairstyle creates "buzz" and publicity but also ensures that its appeal is only temporary (Ketchen & Short, 2011).

Fads also seem to be a predictable aspect of the business world (Figure 9.22 "Managing Management Fads"). As with cultural fads, many provocative business ideas go through a life cycle of creating buzz, captivating a group of enthusiastic adherents, and then giving way to the next fad. Bookstore shelves offer a seemingly endless supply of popular management books whose premises range from the intriguing to the absurd. Within the topic of leadership, for example, various books promise to reveal the "leadership secrets" of an eclectic array of famous individuals such as Jesus Christ, Hillary Clinton, Attila the Hun, and Santa Claus.

Beyond the striking similarities between cultural and business fads, there are also important differences. Most cultural fads are harmless, and they rarely create any long-term problems for those that embrace them. In contrast, embracing

The emergence and disappearance of fads appears to be a predictable aspect of modern society. A fad arises when some element of culture—such as a fashion, a toy, or a hairstyle—becomes enthusiastically embraced by a group of people. Fads also seem to be a predictable aspect of the business world. Below we illustrate several fads that executives have latched onto in an effort to improve their organizations' control systems. Management by objectives - A supervisor and an employee create a series of goals that provide structure and motivation for the employee. A huge set of studies shows that setting challenging but attainable goals leads to good performance, but not every aspect of work can be captured by a goal. Sensitivity training - Free-flowing group discussions are used to lead individuals toward greater understanding of themselves and others. Because a "mob mentality" can take over a group, sensitivity training too often degenerates into hostility and humiliation Quality circles - Volunteer employee groups are developed to brainstorm new methods or processes to improve quality. Quality is important, but managers face trade-offs among quality, cost, flexibility, and speed. A singular obsession with quality sacrifices too much along other dimensions. Strong culture - Fueled by 1982's In Search of Excellence and fascination with Japanese management systems, having a strong culture became viewed as crucial to organizational success. Within a few years, many of the "excellent" companies highlighted in the book had fallen on hard times. However, firms such as WestJet continue to gain competitive advantage through their strong

Figure 9.22: Managing Management Fads

business fads could lead executives to make bad decisions. As the quote from Colin Powell suggests, relying on sound business practices is much more likely to help executives to execute their organization's strategy than are generic words of wisdom from Old St. Nick.

Many management fads have been closely tied to organizational control systems. For example, one of the best-known fads was an attempt to use output control to improve performance. **Management by objectives (MBO)**⁵ is a process wherein managers and employees work together to create goals. These goals guide employees' behaviors and serve as the benchmarks for assessing their performance. Following the presentation of MBO in Peter Drucker's 1954 book *The Practice of Management*, many executives embraced the process as a cure-all for organizational problems and challenges as if previous management had not been concerned with their objectives!

Like many fads, however, MBO became a good idea run amok. Companies that attempted to create an objective for every aspect of employees' activities eventually discovered that this was unrealistic. The creation of explicit goals can conflict with activities involving tacit knowledge about the organization. Intangible notions such as "providing excellent customer service," "treating people right," and "going the extra mile" are central to many organizations' success, but these notions are difficult if not impossible to quantify. Thus, in some cases, getting employees to embrace certain values and other aspects of clan control is more effective than MBO.

Quality circles were a second fad that built on the notion of behavioral control. Quality circles began in Japan in the 1960s and were first introduced in the United States in 1972. A **quality circle** is a formal group of employees that meets regularly to brainstorm solutions to organizational problems. As the name "quality circle" suggests, identifying behaviors that would improve the quality of products and the operations management processes that create the products was the formal charge of many quality circles.

- 5. Management by objectives (MBO): A process wherein managers and employees work together to create goals.
- 6. Quality circle: A formal group of employees that meet regularly to brainstorm solutions to organizational problems.

While the quality circle fad depicted quality as the key driver of productivity, it quickly became apparent that this perspective was too narrow. Instead, quality is just one of four critical dimensions of the production process; speed, cost, and flexibility are also vital. Maximizing any one of these four dimensions often results in a product that simply cannot satisfy customers' needs. Many products with perfect quality, for example, would be created too slowly and at too great a cost to compete in the market effectively. Thus trade-offs among quality, speed, cost, and flexibility are inevitable.

Improving clan control was the aim of **sensitivity-training groups** (or **T-groups**) that were used in many organizations in the 1960s. This fad involved gatherings of approximately eight to fifteen people openly discussing their emotions, feelings, beliefs, and biases about workplace issues. In stark contrast to the rigid nature of MBO, the T-group involved free-flowing conversations led by a facilitator. These discussions were thought to lead individuals to greater understanding of themselves and others. The anticipated results were more enlightened workers and a greater spirit of teamwork.

Research on social psychology has found that groups are often far crueler than individuals. Unfortunately, this meant that the candid nature of T-group discussions could easily degenerate into accusations and humiliation. Eventually, the T-group fad gave way to recognition that creating potentially hurtful situations has no place within an organization. Hints of the softer side of T-groups can still be observed in modern team-building fads, however. Perhaps the best known is the "trust game," which claims to build trust between employees by having individuals fall backward and depend on their coworkers to catch them.

Improving clan control was the basis for the fascination with **organizational culture**⁸ that was all the rage in the 1980s. This fad was fueled by a best-selling 1982 book titled *In Search of Excellence: Lessons from America's Best-Run Companies*. Authors Tom Peters and Robert Waterman studied companies that they viewed as stellar performers and distilled eight similarities that were shared across the companies. Most of the similarities, including staying "close to the customer" and "productivity through people," arose from powerful corporate cultures. The book quickly became an international sensation; more than three million copies were sold in the first four years after its publication.

Soon it became clear that organizational culture's importance was being exaggerated. Before long, both the popular press and academic research revealed that many of Peters and Waterman's "excellent" companies quickly had fallen on hard times. Basic themes such as customer service and valuing one's company are quite useful, but these clan control elements often cannot take the place of holding employees accountable for their performance.

The history of fads allows us to make certain predictions about today's hot ideas, such as empowerment, "good to great," and viral marketing. Executives who distill and act on basic lessons from these fads are likely to enjoy performance improvements. Empowerment, for example, builds on important research findings regarding employees—many workers have important insights to offer to their firms, and these workers become more engaged in their jobs when executives take their insights seriously. Relying too heavily on a fad, however, seldom turns out well.

Just as executives in the 1980s could not treat *In Search of Excellence* as a recipe for success, today's executives should avoid treating James Collins's 2001 best-selling book *Good to Great: Why Some Companies Make the Leap...and Others Don't* as a detailed blueprint for running their companies. Overall, executives should understand that management fads usually contain a core truth that can help organizations improve but that a balance of output, behavioral, and clan control is needed within most organizations. As legendary author Jack Kerouac noted, "Great things are not accomplished by those who yield to trends and fads and popular opinion."

^{7.} **Sensitivity-training groups (T-groups):** Groups of people that meet to discuss emotions, feelings, beliefs, and biases about workplace issues to gain greater understanding of themselves and others.

^{8.} **Organizational culture:** Values and norms embraced by an organization that determine how people interact with other organizational members as well as external stakeholders.



Figure 9.23: Spirited games of kickball can help build an organization's culture, but such events should not substitute for holding employees accountable for delivering results.

Key Takeaway

Organizational control systems are a vital aspect of executing strategy because they track
performance and identify adjustments that need to be made. Output controls involve measurable
results. Behavioral controls involve regulating activities rather than outcomes. Clan control relies on a
set of shared values, expectations, traditions, and norms. Over time, a series of fads intended to
improve organizational control processes have emerged. Although these fads tend to be seen as curealls initially, executives eventually realize that an array of sound business practices is needed to create
effective organizational controls.

Exercises

- 1. What type of control do you think works most effectively with you and why?
- 2. What are some common business practices that you predict will be considered fads in the future?
- 3. How could you integrate each type of control intro a college classroom to maximize student learning?

References

Adams, S. (2013, June 5). Every Smoker Costs An Employer \$6,000 A Year. Really? *Forbes*. Retrieved from: http://www.forbes.com/sites/susanadams/2013/06/05/every-smoker-costs-an-employer-6000-a-year-really/

Castaldo, J. (2014, May 23). Rogers CEO Guy Laurence says sweeping restructuring is aimed at improving customer service. *Canadian Business*. Retrieved from http://www.canadianbusiness.com/companies-and-industries/guy-laurence-rogers-3/

Ketchen, D. J., & Short, J. C. (2011). Separating fads from facts: Lessons from "the good, the fad, and the ugly." *Business Horizons*, *54*, 17–22.

UBC Alumni Affairs. (2009, Fall). From Hugs to Hazing: A History of Student Orientation. Retrieved from http://www.alumni.ubc.ca/trekmagazine/25-fall2009/hazing.php

Wikipedia Organization. (2014). *Museum of Anthropology at UBC*. Retrieved from http://en.wikipedia.org/wiki/Museum_of_Anthropology_at_UBC

Legal Forms of Business

Learning Objectives

- 1. Know the three basic legal forms of business.
- 2. Know the two specialized types of corporations.

Choosing a Form of Business

The legal form a firm chooses to operate under is an important decision with implications for how a firm structures its resources and assets. Several legal forms of business are available to entrepreneurial business owners. Each involves a different approach to dealing with profits and losses (Figure 9.24 "Business Forms").

There are three basic forms of business. A **sole proprietorship**¹ is a firm that is owned by one person. From a legal perspective, the firm and its owner are considered one and the same. On the plus side, this means that all profits are the property of the owner (after taxes are paid, of course). On the minus side, however, the owner is personally responsible for the firm's losses and debts. This presents a tremendous risk. If a sole proprietor is on the losing end of a significant lawsuit, for example, the owner could find his personal assets forfeited. Most sole proprietorships are small and many have no employees. In most towns, for example, there are a number of self-employed repair people, plumbers, and electricians who work alone on home repair jobs. Also, many sole proprietors run their businesses from their homes to avoid expenses associated with operating an office.

In a **partnership**, wo or more partners share ownership of a firm. A partnership is similar to a sole proprietorship in that the partners are the only beneficiaries of the firm's profits, but they are also responsible for any losses and debts. Partnerships can be especially attractive if each person's expertise complements the others. For example, an accountant who specializes in preparing individual tax returns and another who has mastered business taxes might choose to join forces to offer customers a more complete set of tax services than either could offer alone.

From a practical standpoint, a partnership allows a person to take time off without closing down the business temporarily. In a partnership of two home builders, if one were to suffer a serious injury, the other partner could take over supervising his or her partner's projects and see them through to completion. Had the builder been a sole proprietor, the customers and the business would have suffered greatly. However, a person who chooses to be part of a partnership rather than operating alone as a sole proprietor also takes on some risk; your partner could make bad decisions that end up costing you a lot of money. Thus developing trust and confidence in one's partner is very important.

Most large firms, such as Canadian Tire, are organized as corporations. A key difference between a **corporation**³ on the one hand and a sole proprietorship and a partnership on the other is that corporations involve the separation of

- 1. **Sole proprietorship:** A firm that is owned by one person.
- 2. Partnership: A legal form of business wherein two or more partners share ownership of a firm.
- 3. Corporation: A legal form of ownership wherein shares of ownership are publicly traded in stock markets, and management is performed by professional executives.

Making a profit is a key goal for the overwhelming majority of firms. How a firm's owners benefit from profits and suffer from losses varies across different legal forms of business. Below we illustrate how profits and losses are treated within different business forms A sole proprietorship is owned by one person. The firm and its owner are treated interchangeably - the owner is the only beneficiary of any profits and is personally responsible for any losses and debts. Most sole proprietorships are small, but entrepreneur Jim Pattison has operated Jim Pattison Group for over 60 years In a partnership, two or more partners jointly own the firm. A successful partnership requires trust because profits and losses are shared and because each partner is accountable for the actions of others. Partnerships are a common business form for dental practices and law offices. A corporation such as WestJet Airlines separates ownership and management by issuing ownership shares that are publicly traded in stock markets. Shareholders do not directly receive profits or absorb losses, but profits and losses tend to be reflected in whether the firm's stock price rises or falls. Shareholders can also benefit from profits in the form of dividends. A disadvantage of this business form is double taxation: taxes are paid on corporate profits and on any dividends that corporate income fuels. A limited liability company (LLC) can be thought of as a hybrid of a corporation and a partnership. Like in a corporation, owners are not accountable for the firm's debts. A winner of a legal judgment against an LLC, for example, cannot claim the personal assets of the LLC's owners. LLCs also enjoy the management flexibility of partnerships. For federal tax purposes, an LLC must choose to be treated as a corporation, a partnership, or a sole proprietorship. Most sole proprietorships are small businesses, often with no employees at the beginning. Small businesses (up to 99 employees) contribute approximately 30% of Canada's GDP Source: Industry Canada. (2013, Sept. 13). SME Research and Statistics, Key Small Business Statistics - August 2013. Retrieved from: http://www.ic.gc.ca/eic/site/061.nsf/eng/02812.html

Figure 9.24: Business Forms

ownership and management. Corporations sell shares of ownership that are publicly traded in stock markets, and they are managed by professional executives. These executives may own a significant portion of the corporation's stock, but this is not a legal requirement.

In Canada, there are several types of corporations: a Canadian-controlled private corporation (CCPC); a public corporation; a corporation controlled by a public corporation; and an other corporation (you guessed it: the type of corporation that doesn't fit into any of the other categories). Legally, the shareholders or owners of corporations cannot be held legally liable for the corporations actions, their financial risk is limited to the value of the stocks they own.

A unique feature of corporations is how they deal with profits and losses. Unlike in sole proprietorships and partnerships, a corporation's owners (i.e., shareholders) do not directly receive profits or absorb losses. Instead, profits and losses indirectly affect shareholders in two ways. First, profits and losses tend to be reflected in whether the firm's stock price rises or falls. When a shareholder sells his or her stock, the firm's performance while that person has owned the stock will influence whether he or she makes a profit relative to the stock purchase. Shareholders can also benefit from profits if a firm's executives decide to pay cash dividends to shareholders. Unfortunately, for shareholders, corporate profits and any dividends that these profits support are both taxed. This double taxation is a big disadvantage of share ownership in corporations.

A final form of business is a **limited liability company (LLC)**⁴. The Canada Revenue Agency (CRA) continues to treat the LLC as a corporation rather than a partnership, which results in classic double taxation to Canadian investors. Canadians should be aware that U.S. limited liability companies may be hazardous to their (tax) health.

Key Takeaway

• The three major forms of business in Canada are sole proprietorships, partnerships, and corporations. Each form has implications for how individuals are taxed and resources are managed and deployed.

Exercises

- 1. Why are so many small firms sole proprietorships?
- 2. Find an example of a firm that operates as an LLC. Why do you think the owners of this firm chose this form of business over others?
- 3. Why might different forms of business be more likely to rely on a different organizational structure?

References

Moody, K.G.C. (2013, February 7). Canadians beware! United States limited liability companies may be hazardous to your (tax) health. 2014 Moodys Gartner Tax Law LLP. Retrieved from http://www.moodysgartner.com/canadians-beware-united-states-limited-liability-companies-may-be-hazardous-to-your-tax-health/

Industry Canada. (2013, September 13). SME Research and Statistics, *Key Small Business Statistics – August 2013*. Retrieved from http://www.ic.gc.ca/eic/site/061.nsf/eng/02812.html

Ward, S. (2014). Types of Corporations in Canada and Corporate Tax. *About.com.* Retrieved from http://sbinfocanada.about.com/od/corporatetax/a/corporationtype.htm

^{4.} Limited liability company (LLC): A form of ownership that is granted wherein owners are not personally responsible for debts that the LLC accumulates (as in a corporation) and the LLC can be run in a flexible manner (as in a partnership).

Conclusion

This chapter has explained elements of organizational design that are vital for executing strategy. Leaders of firms, ranging from the smallest sole proprietorship to the largest global corporation, must make decisions about the delegation of authority and responsibility when organizing activities within their firms. Deciding how to best divide labor to increase efficiency and effectiveness is often the starting point for more complex decisions that lead to the creation of formal organizational charts. While small businesses rarely create organization charts, firms that embrace functional, multidivisional, and matrix structures often have reporting relationships with considerable complexity. To execute strategy effectively, managers also depend on the skillful use of organizational control systems that involve output, behavioral, and clan controls. Although introducing more efficient business practices to improve organizational functioning is desirable, executives should avoid letting their firms become "out of control" by being skeptical of management fads. Finally, the legal form a business takes is an important decision with implications for a firm's organizational structure.

Exercises

- 1. The following chart is an organizational chart for the Canadian federal government. What type of the four structures mentioned in this chapter best fits what you see in this chart?
- 2. How does this structure explain why the government seems to move at an incredibly slow pace?
- 3. What changes could be made to speed up the government? Would they be beneficial?

Attributions

Figure 9.1:

name in lights by waferboard (https://www.flickr.com/photos/waferboard/8460986867/) used under CC-BY license (https://creativecommons.org/licenses/by/2.0/)

Figure 9.2:

Lost Shoe by Gabriel Lascu (https://www.flickr.com/photos/iahohai/6291137872/) used under CC-BY license (https://creativecommons.org/licenses/by/2.0/) (first); Organizational chart panera by Joea6432 (http://commons.wikimedia.org/wiki/File:Organizational_chart_panera.jpg) used under CC-BY-SA license (http://creativecommons.org/licenses/by-sa/3.0/deed.en) (second); Businessmen shaking hands by revnermedia CC-BY (https://www.flickr.com/photos/89228431@N06/11220931254/) used under license (https://creativecommons.org/licenses/by/2.0/) (third); Categorisation-hierarchy-top2down by Andreas Plank (http://commons.wikimedia.org/wiki/File:Categorisation-hierarchy-top2down.svg) used under CC-BY-SA license (http://creativecommons.org/licenses/by-sa/3.0/deed.en) (fourth)

Figure 9.3:

Defrance, Visiting a nail factory (18th c) by Léonard Defrance (http://commons.wikimedia.org/wiki/File:Defrance,_Visiting_a_nail_factory_(18th_c).jpg) is in the Public Domain

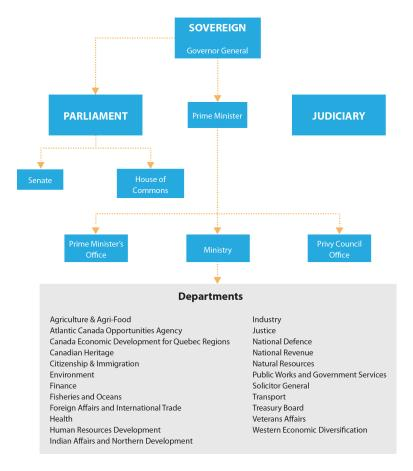


Figure 9.25: Organizational Chart for the Federal Government of Canada

Figure 9.4:

A-line1913 by Ford company (http://en.wikipedia.org/wiki/File:A-line1913.jpg) is in the Public Domain **Figure 9.5:**

Riveting meeting by Mark Hillary (https://www.flickr.com/photos/markhillary/370268513/) used under CC-BY license (https://creativecommons.org/licenses/by/2.0/)

Figure 9.7:

1974 Canadian Penny (Reverse) by yaybiscuits123 (https://www.flickr.com/photos/33755808@N08/3429469823/) used under CC-BY license (https://creativecommons.org/licenses/by/2.0/) (first); Tattoo arms by Laughlin Elkind (http://commons.wikimedia.org/wiki/File:Tattoo_arms.jpg) used under CC-BY license (http://creativecommons.org/ licenses/by/2.0/deed.en) (second); (Three elevations of) ceiling panel A, door hall to kitchen dept, north, east (elevations), (GGUSC-BlackerR-5354) Unknown (http://commons.wikimedia.org/wiki/ section looking north by File:(Three_elevations_of)_ceiling_panel_A,_door_hall_to_kitchen_dept,_north,_east_(elevations),_section_looking_north_(GGUSCthe BlackerR-5354).jpg) is in Public Domain (third); LGH PEUKALOISET by Jukka (http://commons.wikimedia.org/wiki/File:LGH_PEUKALOISET.jpg) is in the Public Domain (fourth); Peerless Laundry & Dry Cleaning by Steve Snodgrass (https://www.flickr.com/photos/stevensnodgrass/6616273185/) used under CC-BY license (https://creativecommons.org/licenses/by/2.0/) (fifth); Yoga 23 by Oleg Klementiev (https://www.flickr.com/photos/impuls-f/3947686324/) used under CC-BY license (https://creativecommons.org/ licenses/by/2.0/) (sixth); A guitar ubt by Tsca (http://commons.wikimedia.org/wiki/File:A_guitar_ubt.jpeg) is in the

Public Domain (seventh); The Bride: Michelle by Tony Alter (https://www.flickr.com/photos/78428166@N00/5892873450/) used under CC-BY license (https://creativecommons.org/licenses/by/2.0/) (eighth)

Figure 9.9:

Safeway (5115784317) by tales of a wandering youkai (http://commons.wikimedia.org/wiki/File:Safeway_(5115784317).jpg) used under CC-BY license (http://creativecommons.org/licenses/by/2.0/deed.en) (first); Spa interiors by Avilash behera (http://commons.wikimedia.org/wiki/File:Spa_interiors.jpg) used under CC-BY-SA license (http://creativecommons.org/licenses/by-sa/3.0/deed.en) (second)

Figure 9.11:

Double Big Mac Meal at McDonald's by tales of a wandering youkai (https://www.flickr.com/photos/z0/5116376216/) used under CC-BY license (https://creativecommons.org/licenses/by/2.0/)

Figure 9.13:

Grampeador by Andrevruas (http://commons.wikimedia.org/wiki/File:Grampeador.JPG) used under CC-BY license (http://creativecommons.org/licenses/by/3.0/deed.en)

Figure 9.14:

adidas_Men's_WINTER STORY_OT-TECH GORE-TEX HOODED JACKET_E95062 by adifansnet (https://www.flickr.com/photos/adifans/3706215019/) used under CC-BY-SA license (https://creativecommons.org/licenses/by-sa/2.0/)

Figure 9.15:

KatrinaNewOrleansFlooded edit2 by AP Photo/U.S. Coast Guard, Petty Officer 2nd Class Kyle Niemi (http://en.wikipedia.org/wiki/File:KatrinaNewOrleansFlooded_edit2.jpg) is in the Public Domain

Figure 9.16:

Couples in Real Estate Agent's Office by Mark Moz (https://www.flickr.com/photos/106574022@N04/10797567855/) used under CC-BY license (https://creativecommons.org/licenses/by/2.0/) (first); FAIL by amboo who? (https://www.flickr.com/photos/amboo213/4020584983/) CC-BY-SA used under license (https://creativecommons.org/licenses/by-sa/2.0/) (second); Shake Start by It, Over Rex Sorgatz (http://www.flickr.com/photos/fimoculous/3210330182/) used under CC-BY license (https://creativecommons.org/ licenses/by/2.0/) (third); just the ones I'm getting rid of by Logan Ingalls (https://www.flickr.com/photos/plutor/ 134329177/) used under CC-BY license (https://creativecommons.org/licenses/by/2.0/) (fourth); Waiter_01 by Beat-(http://commons.wikimedia.org/wiki/File:Waiter_01.jpg) used under CC-BY-SA license (http://creativecommons.org/licenses/by-sa/2.0/deed.en) (fifth)

Figure 9.17:

UBC Museum of Anthropology Building1 by Tim Gillin (http://commons.wikimedia.org/wiki/File:UBC_Museum_of_Anthropology_Building1.jpg) used under CC-BY license (http://creativecommons.org/licenses/by/2.0/deed.en)

Figure 9.18:

flip red background by Steve Johnson (http://commons.wikimedia.org/wiki/ File:Green_flip_flops_on_red_background.jpg) used under CC-BY license (http://creativecommons.org/licenses/by/ 2.0/deed.en) (first); Casual Friday Victory by Morgan (https://www.flickr.com/photos/meddygarnet/4409732265/) used under CC-BY license (https://creativecommons.org/licenses/by/2.0/) (second); Google Cheque epayservice (http://commons.wikimedia.org/wiki/File:Google_Cheque_epayservice.jpg) under CC-BY used license (http://creativecommons.org/licenses/by/3.0/deed.en) (third); perfect attendance by (https://www.flickr.com/photos/jetheriot/8413883357/) used under CC-BY license (https://creativecommons.org/ licenses/by/2.0/) (fourth); No Smoking by AIGA (http://commons.wikimedia.org/wiki/File:No_Smoking.svg) is in the Public Domain (fifth)

Figure 9.19:

Manhattan New York City 2009 PD 20091130 209 by Sterilgutassistentin (http://en.wikipedia.org/wiki/File:Manhattan_New_York_City_2009_PD_20091130_209.JPG) used under CC-BY-SA license (http://creativecommons.org/licenses/by-sa/3.0/deed.en)

Figure 9.20:

"Magic" by Frank Kovalchek (http://www.flickr.com/photos/72213316@N00/5613296254/) used under CC-BY license (https://creativecommons.org/licenses/by/2.0/) (first); E by Roddy Keetch (https://www.flickr.com/photos/rkeetch/2736503731/) used under CC-BY license (https://creativecommons.org/licenses/by/2.0/) (second); The Cairn UBC by Xicotencatl (http://commons.wikimedia.org/wiki/File:The_Cairn_UBC.jpg) used under CC-BY-SA license (http://creativecommons.org/licenses/by-sa/3.0/deed.en) (third)

Figure 9.21:

Noogler by Tduk Alex Lozupone (http://en.wikipedia.org/wiki/File:Noogler.png) used under CC-BY-SA license (http://creativecommons.org/licenses/by-sa/3.0/deed.en)

Figure 9.22:

2006-02-04 Metal spiral by Roger McLassus (http://commons.wikimedia.org/wiki/File:2006-02-04_Metal_spiral.jpg) used under CC-BY-SA license (http://creativecommons.org/licenses/by-sa/3.0/deed.en) (first); People in small discussion group meeting by Harless Todd (http://commons.wikimedia.org/wiki/File:People_in_small_discussion_group_meeting.jpg) is in the Public Domain (second); Cubo completato by Masakazu "Matto" Matsumoto (http://commons.wikimedia.org/wiki/File:Cubo_completato.jpg) used under CC-BY license (http://creativecommons.org/licenses/by/2.0/deed.en) (third); WestJet 737-700 (2849416111) by RAF-YYC (http://commons.wikimedia.org/wiki/File:WestJet_737-700_(2849416111).jpg) used under CC-BY-SA license (http://creativecommons.org/licenses/by-sa/2.0/deed.en) (fourth)

Figure 9.23:

Kickball by James (https://www.flickr.com/photos/monkeyatlarge/37469699/) used under CC-BY license (https://creativecommons.org/licenses/by/2.0/)

Figure 9.24:

Small Businesses - geograph.org.uk - 682645 by Mary and Angus Hogg (http://commons.wikimedia.org/wiki/ File:Small_Businesses_-_geograph.org.uk_-_682645.jpg) used under CC-BY-SA license (http://creativecommons.org/ licenses/by-sa/2.0/deed.en) (first); Handshake - 2 men by Flazingo Photos (https://www.flickr.com/photos/ 124247024@N07/13903385550/) used under CC-BY-SA license (https://creativecommons.org/licenses/by-sa/2.0/) (http://commons.wikimedia.org/wiki/ (second); Wall Street & Broadway by Fletcher6 File:Wall_Street_%26_Broadway.JPG) used under CC-BY-SA license (http://creativecommons.org/licenses/by-sa/3.0/ deed.en) (third); Analisis Planta teatro de San Bernardo2 by Lycant (http://commons.wikimedia.org/wiki/ File:Analisis_Planta_teatro_de_San_Bernardo2.jpg) used under CC-BY-SA license (http://creativecommons.org/ licenses/by-sa/3.0/deed.en) (fourth)

Chapter 10

Leading an Ethical Organization: Corporate Governance, Corporate Ethics, and Social Responsibility

Learning Objectives

After reading this chapter, you should be able to understand and answer the following questions:

- 1. What are the key elements of effective corporate governance?
- 2. How do individuals and firms gauge ethical behavior?
- 3. What influences and biases might impact and impede decision making?

Oliberté Shoes: Doing Business with Soul

In developing the model for ethical business practices, you must choose your company's ethical priorities. Are you eager to avoid products made in abusive working conditions for sweatshop wages? Is the environmental impact of an item's materials, production, and transport your major concern? Are animals harmed (or not) in the making of your product? Is it important for your company to give back to the community?

Canada's Oliberté Shoes manufactures its wide selection of fair-trade footwear in several African countries, from locally sourced leather, and they retail at fifty stores across Canada. Two online British brands have huge ranges of cruelty-free, fashionable footwear made in European factories: Vegetarian Shoes operates in England's oldest cooperative factory, and Beyond Skin even has a bridal line. MooShoes is a New York store (and online source) for synthetic sneakers and non-leather shoes, belts, and accessories.

On the environmental side, a number of sportswear giants are experimenting with high-performance "green" shoes using vegetable-based inks, recycled materials, and low-toxicity adhesion. Nike has an initiative to take back your hole-filled sneakers and grind them up into material for their green shoes or basketball court flooring. And you can buy Simple Shoes made from recycled tires and carpet padding, organic cotton, and hemp, or eco-certified leather and suede (Kielburger & Kielburger, 2012).

In 2002, Blake Mycoskie and his sister Paige competed on *The Amazing Race*. Although Blake's team finished third in the second season of the show, the experience took him to Argentina, where he returned in 2006 and developed the idea to build a company around the alpargata—a popular style of shoe in that region. The premise of the company Blake started was unique: for every shoe sold, a pair would be given to someone in need. This simple business model was the basis for TOMS Shoes, which has now given away more than one million pairs of shoes to those in need in more than twenty countries worldwide (Oloffson, 2010).

The social initiatives that drive Oliberté shoes stand in stark contrast to the criticisms that plagued Nike Corporation, where claims of human rights violations, ranging from the use of sweatshops and child labor to lack of compliance with minimum wage laws, were rampant in the 1990s and 2000s. Some of the sportswear giants have reacted by establishing charitable foundations focused on human rights or girls' empowerment (Nisen, 2013). While Nike and others struggle to win back confidence in buyers who were concerned with their business practices, Oliberté's social initiatives are a source of excellent publicity and pride in those who purchase their products.

Although the idea of social entrepreneurship and the birth of firms such as Oliberté are relatively new, a push toward social initiatives has been the source of debate for executives for decades. Issues that have sparked particularly fierce

debate include CEO pay and the role of today's modern corporation. More than a quarter of a century ago, famed economist Milton Friedman argued, "The social responsibility of business is to increase its profits." This notion is now being challenged by firms such as Oliberté, which argues that serving other stakeholders beyond the owners and shareholders can be a powerful, inspiring, and successful motivation for growing business.

This chapter discusses some of the key issues and decisions relevant to understanding corporate and business ethics. Issues include how to govern large corporations in an effective and ethical manner, what behaviors are considered best practices in regard to corporate social performance, and how different generational perspectives and biases may hold a powerful influence on important decisions. Understanding these issues may provide knowledge that can encourage effective organizational leadership like that of Oliberté and discourage the criticisms of many firms associated with the sweatshop corporate scandals.

References

Kielburger, C. & Kielburger, M. (2012, September 6). Ask the Kielburgers: Where can I get ethical shoes? *The Globe and Mail.* Retrieved from http://www.theglobeandmail.com/life/giving/ask-the-kielburgers-where-can-i-get-ethical-shoes/article558737/#dashboard/follows/

Nisen, M. (2013, May 9). How Nike Solved Its Sweatshop Problem. *Business Insider*. Retrieved from http://www.businessinsider.com/how-nike-solved-its-sweatshop-problem-2013-5

Oloffson, K. (2010, September 29). In Toms' Shoes: Start-up copy "one-for-one" model. *Wall Street Journal*. Retrieved from http://online.wsj.com/article/SB1000142405274870411 6004575522251507063936.html

Boards of Directors

Learning Objectives

- 1. Understand the key roles played by boards of directors.
- 2. Know how CEO pay and perks impact the landscape of corporate governance.
- 3. Explain different terms associated with corporate takeovers.

The Many Roles of Boards of Directors

"You're fired!" is a commonly used phrase most closely associated with Donald Trump as he dismisses candidates on his reality show, *Celebrity Apprentice*. But who would have the *power* to utter these words to today's CEOs, whose paychecks are on par with many of the top celebrities and athletes in the world? This honor belongs to the **board of directors**¹—a group of individuals that oversees the activities of an organization or corporation.

The ability to appoint, or dis-appoint(!), CEOs is arguably the most important task of the board of directors in **effective corporate governance**² for the firm. An effective board plays many roles, ranging from the approval of annual budgets and financial objectives, advising on strategic issues, making the firm aware of relevant laws, and representing **stakeholders**³ who have an interest in the long-term performance of the firm (Figure 10.1 "Board Roles"). Effective boards may help bring prestige and important resources to the organization. For example, Air Canada's board often includes the CEOs of other firms as well as former high-ranking politicians and prestigious academics.

The key stakeholder of most corporations is generally agreed to be the shareholders of the company's stock. Most large, publicly traded firms in Canada are made up of thousands of shareholders. While 5 percent ownership in many ventures may seem modest, this amount is considerable in publicly traded companies where such ownership is generally limited to other companies, and ownership in this amount could result in representation on the board of directors.

The possibility of conflicts of interest is considerable in public corporations. On the one hand, CEOs favor large salaries and job stability, and these desires are often accompanied by a tendency to make decisions that would benefit the firm (and their salaries) in the short term at the expense of decisions considered over a longer time horizon, when they may no longer be the CEO. In contrast, shareholders prefer decisions that will grow the value of their stock in the long term. This separation of interest creates an **agency problem** wherein the interests of the individuals that manage the company (agents such as the CEO) may not align with the interest of the owners (such as stockholders).

The composition of the board is critical because the dynamics of the board play an important part in resolving the agency problem. However, who exactly should be on the board is an issue that has been subject to fierce debate. CEOs often favor the use of **board insiders**⁵ who often have intimate knowledge of the firm's business affairs. In contrast,

- 1. Board of directors: A group of individuals, either elected or appointed, that oversees the activities of an organization or corporation.
- 2. **Effective corporate governance:** The processes, policies, and laws that govern an organization (often corporations) establish accountability and try to eliminate conflicts of interest associated with the principle-agent problems.
 - 3. Stakeholders: Individuals and groups that have an interest to stake a claim in an organization.
 - 4. Agency problem: The interest of individuals that act as agents to manage the company may not align with the interest of the firm's stockholders.
 - 5. **Board insiders:** Members of the board of directors that are generally employed inside of the organization.

many **institutional investors**⁶ such as mutual funds and pension funds that hold large blocks of stock in the firm often prefer significant representation by **board outsiders**⁷ that provide a fresh, nonbiased perspective concerning a firm's actions.

One particularly controversial issue in regard to board composition is the potential for **CEO duality**, ⁸ a situation in which the CEO is also the chairman of the board of directors. This has also been known to create a bitter divide within a corporation.

For example, during the 1990s, the Walt Disney Company was often listed in *BusinessWeek*'s rankings for having one of the worst boards of directors (Lavelle, 2002). In 2005, Disney's board forced the separation of then CEO (and chairman of the board) Michael Eisner's dual roles. Eisner retained the role of CEO but later stepped down from Disney entirely. Disney's story reflects a changing reality that boards are acting with considerably more influence than in previous decades when they were viewed largely as rubber stamps that generally folded to the whims of the CEO.

Managing CEO Compensation

One of the most visible roles of boards of directors is setting CEO pay. The valuation of the human capital associated with the rare talent possessed by some CEOs can be illustrated in a story of an encounter one tourist had with the legendary artist Pablo Picasso. As the story goes, Picasso was once spotted by a woman sketching. Overwhelmed with excitement at the serendipitous meeting, the tourist offered Picasso fair market value if he would render a quick sketch of her image. After completing his commission, she was shocked when he asked for 5,000 francs, responding, "But it only took you a few minutes." Undeterred, Picasso retorted, "No, it took me all my life" (Kay, 1999).



Figure 10.2: Zwei Kartenspieler by Paul Cézanne, one of the most expensive paintings in the world.

^{6.} **Institutional investors:** Organizations that invest large sums of money into a broad portfolio of holding, such as banks, retirement funds, mutual funds, and pension funds.

^{7.} Board outsiders: Members of the board of directors that are generally employed outside of the organization.

^{8.} CEO duality: When the chief executive officer is also the chairman of the board of directors.

William Shakespeare once wrote, "All the world's a stage, and the men and women merely players."
This analogy applies well to boards of directors. When the performance of board members is impressive, the company is able to put on a dynamic show. But if a board member phones in their role, failure may soon follow. We discuss the different roles board members may play below.

Accountant – Board members may, at times, approve financial objectives. **Lawyer** – Ensuring the firm complies with applicable laws is a key role.

Advisor – Providing advice on strategic issues is a critical role that is overlooked by less effective boards.



Activist – Boards must ensure that the rights and interests of stakeholders (especially stockholders) are represented.

Human Resource
Manager – Boards must
monitor the CEO and
engage in hiring, firing,
and the administration of
CEO compensation.

Agent – Because board members may serve in powerful positions at other companies, a wellnetworked board member may be able to bring new connections to the firm.

Figure 10.1: Board Roles

This story illustrates the complexity associated with managing CEO compensation. On the one hand, large corporations must pay competitive wages for the scarce talent that is needed to manage billion-dollar corporations. In addition, like celebrities and sport stars, CEO pay is much more than a function of a day's work for a day's pay. CEO compensation is a function of the competitive wages that other corporations would offer for a potential CEO's services.

On the other hand, boards will face considerable scrutiny from investors if CEO pay is out of line with industry norms. From 1980 to 2000, the gap between CEO pay and worker pay grew from 42 to 1 to 475 to 1 (Blumenthal, 2000). Although efforts to close this gap have been made, as recently as 2008 reports indicate the ratio continues to be as high as 344 to 1, much higher than other countries, where an 80 to 1 ratio is common, or in Japan where the gap is just 16 to 1 (Feltman, 2009). Meanwhile, shareholders need to be aware that research studies have found that CEO pay is positively correlated with the size of firms—the bigger the firm, the higher the CEO's compensation (Tosi et al., 2000). Consequently, when a CEO tries to grow a company, such as by acquiring a rival firm, shareholders should question whether such growth is in the company's best interest or whether it is simply an effort by the CEO to get a pay raise.




Figure 10.3: CEO Perks

In most publicly traded firms, CEO compensation generally includes guaranteed salary, cash bonus, and stock options. But perks provide another valuable source of CEO compensation (Figure 10.3 "CEO Perks"). In addition to the controversy surrounding CEO pay, such perks associated with holding the position of CEO have also come under considerable scrutiny. The term *perks*, derived from *perquisite*, refers to special privileges, or rights, as a function of one's position. Executives often receive additional or supplemental benefits and perquisites, which may include a special retirement plan, a deferred compensation plan, extra insurance coverage, extra vacation, a company car, a chauffeur, use of the company plane, club memberships, financial and legal counseling, and so on. Many executive compensation packages even include the kitchen sink—literally. A quick review of public filings reveals numerous executives with company-provided or subsidized housing

CEO perks have ranged in magnitude from the sweet benefit of ice cream for life given to former Ben & Jerry's CEO Robert Holland, to much more extreme benefits that raise the ire of investors while outraging employees. One such perk was provided to John Thain, who, as former head of NYSE Euronext, received more than \$1 million to renovate his office. While such perks may provide powerful incentives to stay with a company, they may result in considerable negative press and serve only to motivate vigilant investors wary of the value of such investments to shop elsewhere.

The Market for Corporate Governance

An old investment cliché encourages individuals to buy low and sell high. When a publicly traded firm loses value, often due to lack of vigilance on the part of the CEO and/or board, a company may become a target of a takeover wherein another firm or set of individuals purchases the company. Generally, the top management team is replaced, and those who survive the cut are charged with revitalizing the firm and maximizing its assets.




Figure 10.4: Takeover Terms

In some cases, the takeover is in the form of a **leveraged buyout** (**LBO**)⁹ in which a publicly traded company is purchased and then taken off the stock market. One of the most famous LBOs was of RJR Nabisco, which inspired the book (and later film) *Barbarians at the Gate*. LBOs historically are associated with reduction in workforces to streamline processes and decrease costs. The managers who instigate buyouts generally bring a more entrepreneurial mind-set to the firm with the hopes of creating a turnaround from the same fate that made the company an attractive takeover target (recent poor performance) (Wright, Hoskisson, & Busenitz, 2001).

Many takeover attempts temporarily increase shareholder value. However, the data shows that such takeovers and mergers have a relatively poor longer-term return on investment. Because most takeovers are associated with the dismissal of previous management, the terminology associated with change of ownership has a decidedly negative slant against the acquiring firm's management team. For example, individuals or firms that hope to conduct a takeover are often referred to as **corporate raiders**¹⁰. An unsolicited takeover attempt is often dubbed a **hostile takeover**, with **shark repellent**¹² as the potential defenses against such attempts. Although the poor management of a targeted firm is often the reason such businesses are potential takeover targets, when another firm that may be more favorable to exist-

- 9. Leveraged buyout (LBO): A company that is purchased through significant debt.
- 10. Corporate raiders: An individual or firm that purchases stock in another firm with the goal of an eventual takeover.
- 11. Hostile takeover: An attempt to purchase a company that is strongly resisted by the targeted firm's CEO and/or board.
- 12. Shark repellent: Defenses against takeover attempts.

ing management enters the picture as an alternative buyer, a **white knight** ¹³ is said to have entered the picture (Figure 10.4 "Takeover Terms").

The negative tone of takeover terminology also extends to the potential target firm. There is an inherent conflict of interest as CEOs, senior executives and board members are likely to lose their positions after a successful takeover occurs. A number of antitakeover tactics have been used by boards to deter a corporate raid. For example, many firms are said to pay **greenmail** by repurchasing large blocks of stock at a premium to avoid a potential takeover. Firms may threaten to take a **poison pill** where additional stock is sold to existing shareholders, increasing the shares needed for a viable takeover. Even if the takeover is successful and the previous CEO is dismissed, a **golden parachute** that includes a lucrative financial settlement is likely to provide a soft landing for the ousted executive.

Key Takeaway

• Firms can benefit from superior corporate governance mechanisms such as an active board that monitors CEO actions, provides strategic advice, and helps network other useful resources. When such mechanisms are not in place, CEO excess may go unchecked, resulting in negative publicity, poor firm performance, and even potential takeover by other firms.

Exercises

- 1. Divide the class into teams and see who can find the most egregious CEO perk in the last year.
- 2. Find a listing of members of a board of directors for a Fortune 500 firm. Does the board seem to be composed of individuals who are likely to fulfill all the board roles effectively?
- 3. Research a hostile takeover in the past five years and examine the long-term impact on the firm's stock market performance. Was the takeover beneficial or harmful for shareholders?
- 4. Examine the AFL-CIO Executive Paywatch website (http://www.aflcio.org/corporatewatch/paywatch) and select a company of interest to see how many years you would need to work to earn a year's pay enjoyed by the firm's CEO.

References

Blumenthal, R. G. (2000, September 4). The pay gap between workers and chiefs looks like a chasm. *Barron's*, 10. Bunting, C. (2011, February 23). Board of dreams: Fantasy board of directors. *Business News Daily*. Retrieved from http://www.businessnewsdaily.com/681-board-of-directors-fantasy-picks-small-business.html

- 13. White knight: A firm that rescues a target firm by offering a friendly takeover as an alternative to a hostile one.
- 14. Greenmail: An unfriendly firm forces a target company to repurchase a large block of stock at a premium to thwart a takeover attempt.
- 15. **Poison pill:** An attempt to make the firm's stock unattractive to raiders by letting shareholders buy stock at a discount, which creates a conversion of equity to debt that makes the firm less attractive.
- 16. **Golden parachute:** A financial package (often including stock options and bonuses worth millions of dollars) given to executives likely to lose their jobs after a takeover.

CBC. (2012, January 3). *Richest CEOs earn 189 times average Canadian*. Retrieved from http://www.cbc.ca/news/business/richest-ceos-earn-189-times-average-canadian-1.1193266

Coleman, W. (2014). Executive Compensation: Executive Negotiation Checklist. *Salary.com*. Retrieved from http://www.salary.com/executive-compensation-executive-negotiation-checklist/

Cousineau, S. (2013, February 27). SNC: A scandal that won't die and shares that won't sink. *The Globe and Mail*. Retrieved from http://www.theglobeandmail.com/report-on-business/snc-a-scandal-that-wont-die-and-shares-that-wont-sink/article9134773/#dashboard/follows/

Feltman, P. (2009). Experts examine pay disparity, other executive compensation issues. SEC Filings Insight, 15, 1–6.

Frier, S. (2014, July 8). Facebook woos teens with cushy internships. *Toronto Star Newspapers*. Retrieved from http://www.thestar.com/business/tech_news/2014/07/08/facebook_woos_teens_with_cushy_internships.html

Gerson, J. (2013, January 22). Calgary energy firm charged \$10.3M after pleading guilty to \$2M bribe attempt of Chad ambassador. *National Post.* Retrieved from http://news.nationalpost.com/2013/01/22/calgary-energy-firm-charged-10-3m-after-pleading-guilty-to-2m-bribe-attempt-of-chad-ambassador/

Kay, I. (1999). Don't devalue human capital. Wall Street Journal-Eastern Edition, 233, A18.

Lavelle, L. (2002, October 7). The best and worst boards: How corporate scandals are sparking a revolution in governance. *BusinessWeek*, 104.

Tosi, H. L., Werner, S., Katz., J. P., & Gomez-Mejia, L. R. (2000). How much does performance matter? A meta-analysis of CEO pay studies. *Journal of Management*, *26*, 301–339.

Wright, M., Hoskisson, R. E., & Busenitz, L. W. (2001). Firm rebirth: Buyouts as facilitators of strategic growth and entrepreneurship. *Academy of Management Executive*, *15*, 111–125.

Corporate Ethics and Social Responsibility

Learning Objectives

- 1. Know the three levels and six stages of moral development suggested by Kohlberg.
- 2. Describe famous corporate scandals.
- 3. Understand how Bill 198 of 2002 provides a check on corporate ethical behavior in Canada.
- 4. Know the dimensions of corporate social performance tracked by KLD.

Stages of Moral Development

How do ethics evolve over time? Psychologist Lawrence Kohlberg suggests that there are six distinct stages of moral development and that some individuals move further along, or faster along, these stages than others (Kohlberg, 1981). Kohlberg's six stages were grouped into three levels: (1) preconventional, (2) conventional, and (3) postconventional (Figure 10.5 "Stages of Moral Development").

The preconventional level of moral reasoning is very egocentric in nature, and moral reasoning is tied to personal concerns. In stage 1, individuals focus on the direct consequences that their actions will have—for example, worry about punishment or getting caught. In stage 2, right or wrong is defined by the reward stage, where a "what's in it for me" mentality is seen.

At this conventional level of moral reasoning, morality is principally judged by comparing individuals' actions with the expectations of society. In stage 3, individuals are conformity driven and act with the goal of fulfilling social roles. Parents that encourage their children to be good boys and girls use this form of moral guidance. In stage 4, the importance of obeying laws, social conventions, or other forms of authority to aid in maintaining a functional society is encouraged. You might witness encouragement under this stage when using a cell phone in a restaurant or when someone is chatting too loudly in a library.

The postconventional level, or principled level, occurs when morality is more than simply following social rules or norms. Stage 5 considers different values and opinions. Thus laws are viewed as social contracts that promote the greatest good for the greatest number of people. Following democratic principles or voting to determine an outcome is common when this stage of reasoning is invoked. In stage 6, moral reasoning is based on universal ethical principles. For example, the golden rule that you should do unto others as you would have them do unto you illustrates one such ethical principle. At this stage, laws are grounded in the idea of right and wrong. Thus individuals follow laws because they are just and not simply because they will be punished if caught or shunned by society. Consequently, with this stage, the concept of civil disobedience emerges; that individuals have a duty to disobey unjust laws.



Figure 10.5: Stages of Moral Development

Corporate Scandals and Bill 198

In the 1990s and early 2000s, several corporate scandals were revealed in Canada that showed a lack of board vigilance, including Northern Telecom Limited, also known as Nortel. With the collapse of the Internet bubble, among other factors, Nortel stock price collapsed. Market capitalization of Nortel declined from \$398 billion to less than \$5 billion, and more than 60,000 people were laid off. John Roth, CEO and member of the Nortel board of directors, was criticized after it was revealed that he cashed in his own stock options for a personal gain of \$135 million in 2000 alone.

In September 1991, Julian Assange of WikiLeaks was discovered in the act of hacking into the Melbourne master terminal of Nortel. In 2004, it was discovered that crackers (malicious hackers) gained almost complete access to Nortel's systems. In spite of these findings, the breach was not properly addressed by the time the company started selling some of its assets in 2009. The Canadian federal government propped up Nortel with a \$30 million loan, which outraged many Canadians who had already lost billions on Nortel on the stock market, yet would be asked for even more money to support Nortel through their taxes.

Financial irregularities were also discovered at Nortel's Health and Welfare Trust (HWT), including a finding that \$100 million was missing, and that a \$37 million loan to Nortel had not been paid back. The HWT was an unregistered trust maintained by Nortel to provide medical, dental, life insurance, long-term disability, and survivor income and pension transition benefits. Until 2005, Nortel fully funded the disability insurance in its HWT. However, it is

Celebrity scandals often create "buzz" and actually make celebrities richer. But scandals in the business world often lead to the forfeiture of millions of dollars as well as prison sentences. We illustrate some notable corporate scandals below.



Ponzi schemes are named after Charles Ponzi, who in the 1920s paid returns to investors using money from new investors rather than firm profits. Inevitably this kind of scheme falls apart because it becomes impossible to attract enough new investors to pay existing ones. More than one wry cynic has noted the similarity between Ponzi schemes and how the Social Security system is funded.



Bre-X Minerals Ltd. of Calgary was involved in the world's biggest gold mining scandal. Bre-X reported it was sitting on an enormous gold deposit at Busang, Indonesia (on Borneo). Originally a penny stock, its stock price reached a peak at CAD \$286.50. Bre-X Minerals collapsed in 1997 after its gold samples were found to be a fraud. Crushed core samples had been falsified by salting with gold.



Montreal-based SNC-Lavalin, established in 1911, was one of the world's biggest engineering groups. In 2012, audits found that \$56 million in funds had gone missing, paid to unknown agents on projects that did not exist. A separate investigation revealed \$139 million in payments to large construction contracts in Libya. Additionally, Canadian police investigated bribery allegations against SNC executives in connection with a \$1.2 billion bridge project in Bangladesh.



multinational teleco and data networking equipment manufacturer, founded in 1895. At its height, Nortel accounted for more than a third of the total valuation of all the companies listed on the Toronto Stock Exchange (TSX). Reasons for its bankruptcy included hackers (including Julian Assange of Wikileaks) having free access for years without being detected; \$39M in unrepaid government bailouts, breach of trust in Nortel employees' Health and Welfare Trust, bookkeeping irregularities and escalating executive compensation.



In 2011 Sino-Forest Corporation, a Canadian-listed Chinese forestry company, saw its share price fall by over 80% after claims that the company lacked legal rights to much of the land it claims to own and that there was reason to suspect "stratospheric" fraud.

A number of institutional investors criticized Sino-Forest for not following globally recognized best practices on corporate governance. The company became the target of an investor class action lawsuit, saw its CEO resign, and Canadian regulators opened an investigation into the company's finances. By the end of 2011, Sino-Forest missed a \$10 million interest payment, defaulting on \$1.8 billion worth of debt.



Former NASDAQ Chairman Bernard Madoff admitted in 2008 that the wealth management arm of his business was an elaborate Ponzi scheme of almost \$65 billion. Canada had its own 'Bernie Madoff' scandal in 2009 when Earl Jones, an unregistered securities advisor, was arrested in Montreal. Jones promised Bernard Madoff-like returns to prospective clients, mostly elderly. However, he never invested any of the \$50.3 million he raised. He was sentenced to 11 years in jail, and released in 5 years.

Figure 10.6: Corporate Scandals

alleged that since then, the HWT breached their fiduciary duties to protect Nortel's disabled employees and survivors of deceased employees by allowing Nortel to misdirect over \$100 million from the HWT for purposes inconsistent with the terms of the HWT.

In the United States, perhaps the most famous corporate scandal involves Enron, an energy firm whose executive antics were documented in the film *The Smartest Guys in the Room*. Enron used accounting loopholes to hide billions of dollars in failed deals. When their scandal was discovered, top management cashed out millions in stock options while

preventing lower-level employees from selling their stock. The collective acts of Enron led many employees to lose all their retirement holdings, and many Enron execs were sentenced to prison.

These were far from isolated incidents. Analysis shows that many of the warning signs were not acted on by boards, or worse, were covered up by auditors whose job it was to ensure accuracy in public financial reporting. Major audit firms were also found to be in conflict of interest positions, but offering various non-auditing services to the same firms they were under contract to audit. In response, the U.S. and Canadian governments passed sweeping new legislation with the hopes of restoring investor confidence while preventing future scandals. (See Figure 10.6 "Corporate Scandals.") In the United States, the Sarbanes-Oxley Act (SOX), was passed in 2002, significantly changing how public companies reported their financial standings. (It was named after Democratic Senator Paul Sarbanes and Republican Representative Michael Oxley, the sponsors of the bill.) The new approach greatly benefited shareholders and stock investors by bolstering transparency in fiscal reporting. In Canada, Ontario's Bill 198 was an **omnibus bill** that contained several far-reaching reforms regarding governance of publicly traded firms in Canada.

When Ontario passed Bill 198 in 2003, it essentially accomplished the same thing as SOX—in fact, it's frequently referred to as the Canadian SOX (C-SOX). This bill came out as a result of corporate scandals that shook investor confidence. It increased scrutiny of corporate governance amid growing concern about auditor independence and the disclosure of internal controls over financial reporting, notes a PricewaterhouseCoopers report (2004).

The Ontario government introduced a piece of legislation called Keeping the Promise for a Strong Economy Act, and it was approved in 2002. Since Toronto is Canada's largest stock market, this provincial legislation affected basically every Canadian company as well as every stock traded in Canada. In reality, the bill dealt broadly with a number of different government operation procedures and only a small part dealt with financial reporting.

The changes that encouraged the creation of Sarbanes-Oxley Act were so sweeping that comedian Jon Stewart quipped, "Did Wall Street have any rules before this? Can you just shoot a guy for looking at you wrong?" Despite the considerable merits of Sarbanes-Oxley, no legislation can provide a cure-all for corporate scandal (Figure 10.7 "Sarbanes-Oxley Act of 2002 (SOX)"). As evidence, the scandal by Bernard Madoff that broke in 2008 represented the largest investor fraud ever committed by an individual, estimated to be approximately \$64.5 billion. But in contrast to some previous scandals that resulted in relatively minor punishments for their perpetrators, Madoff was sentenced to 150 years in prison.

Measuring Corporate Social Performance

Kicking Horse Coffee's and Oliberté Shoes' commitment to fair trade offerings illustrates the concept of **social entre-preneurship**, in which a business is created with a goal of bettering both business and society (Schectman, 2010). Firms such as Oliberté exemplify a desire to improve **corporate social performance** (**CSP**)³ in which a commitment to individuals, communities, and the natural environment is valued alongside the goal of creating economic value. Although determining the level of a firm's social responsibility is subjective, this challenge has been addressed in detail by Kinder, Lydenberg and Domini & Co. (KLD), a Boston-based firm that rates firms on a number of stakeholder-related issues with the goal of measuring CSP. KLD conducts ongoing research on social, governance, and environmental performance metrics of publicly traded firms and reports such statistics to institutional investors. The KLD database provides ratings on numerous "strengths" and "concerns" for each firm along a number of dimensions associated with corporate social performance (Figure 10.8 "Measuring Corporate Social Performance"). The results of their assessment are used to develop the Domini social investments fund, which has performed at levels roughly equivalent to the S&P 500.

- 1. Omnibus bill: A proposed law that covers a number of diverse or unrelated topics.
- 2. Social entrepreneurship: Entrepreneurial actions where both economic and social value creation occur.
- 3. Corporate social performance (CSP): The degree to which a firm's actions honor ethical values that respect individuals, communities, and the natural environment.

In the early 2000s, highly publicized fraud at Nortel, Enron and other large international firms revealed significant issues including conflicts of interest by auditors and securities analysts, boardroom failures, and inadequate funding of securities scrutiny. USA passed the Sarbanes-Oxley Act (SOX), followed by Canada's similar regulatory reforms, sometimes called C-SOX.

The Sarbanes-Oxley Act (SOX) was passed in the USA to restore investor confidence in corporate financial behaviour and reporting. As a result of SOX, officers and directors are held liable for accounting misreporting and malfeasance in both criminal and civil courts. SOX rules were designed to address the agency problems that resulted in massive fraud, misuse and expropriation of company funds, SOX provisions are aimed at improving auditor independence and accuracy of financial reports as well as addressing analyst conflicts of interest. Integration of the Canadian and U.S. capital markets along with the pressure to reform corporate governance and increase investor confidence in financial reports resulted in similar regulatory reforms in Canada, known as C-SOX. Amendments to the Ontario Securities Act (OSA) resulted in regulation and rules similar to those of SOX. The Ontario Legislature matched several provisions of SOX through amendments to the Ontario Securities Act via the Ontario Budget Measures Act (Bill 198). Rules and regulations concerning all provinces and jurisdictions of Canada are made through the Canadian Securities Administrators (CSA), Canadian firms are unique due to the Multi-Jurisdictional Disclosure System (MJDS), where each province controls One difference between U.S. and Canadian jurisdictions is that Canadian firms are allowed to list their common shares directly on U.S. exchanges whereas most other firms use ADRs (American depositary receipts).

Figure 10.7: Bill 192 and C-SOX

Assessing the community dimension of CSP is accomplished by assessing community strengths, such as charitable or innovative giving that supports housing, education, or relations with indigenous peoples, as well as charitable efforts worldwide, such as volunteer efforts or in-kind giving. A firm's CSP rating is lowered when a firm is involved in tax controversies or other actions that negatively affect the community, such as plant closings, which can lower local property values.

For several years, *Maclean's* magazine has partnered with Sustainalytics, a global leader in sustainability analysis, to select 50 leaders in corporate social responsibility—companies who know that doing good is just good business. Canada's Top 50 Socially Responsible Companies are selected on the basis of their performance across a broad range of environmental, social, and governance indicators and rank at the top of their industry groups. In 2013, Bank of Montreal was chosen as the best in the banking category, partly based on these factors: (1) BMO's board diversity policy ensures that women represent at least a third of the bank's independent board of directors; (2) equity and debt financing to the



Figure 10.8: Measuring Corporate Social Performance

renewable energy sector amounted to \$3.6 billion in fiscal 2012, one of the highest among Canadian banks for that year; and (3) BMO funds a nationwide financial literacy program that aims to educate 45,000 students on personal finance over three years.

In the United States, the challenge of measuring CSP has been addressed in detail by Kinder, Lydenberg and Domini & Co. (KLD), a Boston-based firm that rates companies on a number of stakeholder-related issues with the goal of measuring CSP. KLD conducts ongoing research on social, governance, and environmental performance metrics of publicly traded firms and reports such statistics to institutional investors. The KLD database provides ratings on numerous "strengths" and "concerns" for each firm along a number of dimensions associated with corporate social performance.

CSP diversity strengths are scored positively by KLD when a company is known for promoting women and minorities, especially for board membership and the CEO position. Employment of the disabled and the presence of family benefits such as child or elder care would also result in a positive score. Diversity concerns include fines or civil penalties in conjunction with an affirmative action or other diversity-related controversy. Lack of representation by women on top management positions—suggesting that a glass ceiling is present at a company—would also negatively impact scoring on this dimension.

The employee relations dimension of CSP gauges potential strengths such as notable union relations, profit sharing and employee stock-option plans, favorable retirement benefits, and positive health and safety programs noted by Canadian occupational health and safety regulations. Employee relations concerns would be evident in poor union relations,




Figure 10.9: Bank of Montreal

as well as fines paid due to violations of health and safety standards. Substantial workforce reductions as well as concerns about adequate funding of pension plans also warrant concern for this dimension.

The environmental dimension records strengths by examining engagement in recycling, preventing pollution, or using alternative energies. KLD would also score a firm positively if profits derived from environmental products or services were a part of the company's business. Environmental concerns such as penalties for hazardous waste, air, water, or other violations or actions such as the production of goods or services that could negatively impact the environment would reduce a firm's CSP score.

Product quality/safety strengths exist when a firm has an established and/or recognized quality program; product quality safety concerns are evident when fines related to product quality and/or safety have been discovered or when a firm has been engaged in questionable marketing practices or paid fines related to antitrust practices or price fixing.

Corporate governance strengths are evident when lower levels of compensation for top management and board members exist, or when the firm owns considerable interest in another company rated favorably by KLD; corporate governance concerns arise when executive compensation is high or when controversies related to accounting, transparency, or political accountability exist.

Strategy at the Movies

Thank You for Smoking

Does smoking cigarettes cause lung cancer? Not necessarily, according to a fictitious lobbying group called the Academy of Tobacco Studies (ATS) depicted in *Thank You for Smoking* (2005), based on Christopher Buckley's acclaimed 1994 novel of the same title. The ATS's ability to rebuff the critics of smoking was provided by a three-headed monster of disinformation: scientist Erhardt Von Grupten Mundt who had been able to delay finding conclusive evidence of the harms of tobacco for thirty years, lawyers drafted from Ivy League institutions to fight against tobacco legislation, and a spin control division led by the smooth-talking Nick Naylor.

The ATS was a promotional powerhouse. In just one week, the ATS and its spin doctor Naylor distracted the American public by proposing a \$50 million campaign against teen smoking, brokered a deal with a major motion picture producer to feature actors and actresses smoking after sex, and bribed a cancer-stricken advertising spokesman to keep

quiet. But after the ATS's transgressions were revealed and cigarette companies were forced to settle a long-standing class-action lawsuit for \$246 billion, the ATS was shut down. Although few organizations promote a product as harmful as cigarettes, the lessons offered in *Thank You for Smoking* have wide application. In particular, the film highlights that choosing between ethical and unethical business practices is not only a moral issue, but it can also determine whether an organization prospers or dies.



Figure 10.10: In Thank You for Smoking, lobbyist Nick Naylor faces the difficult task of making smoking sexy in an era when the health hazards of this practice are well known.

Key Takeaway

The work of Lawrence Kohlberg examines how individuals can progress in their stages of moral
development. Lack of such development by many CEOs led to a number of scandals, as well as
legislation such as the Sarbanes-Oxley Act of 2002 and C-SOX of 2003 that were enacted with the
hope of deterring scandalous behavior in the future. Firms such as KLD provide objective measures of
both positive and negative actions related to corporate social performance.

Exercises

- 1. How would your college or university fare if rated on the dimensions used by KLD?
- 2. Do you believe that executives will become more ethical after legislation such as C-SOX?

References

Kohlberg, L. (1981). Essays in moral development: Vol. 1. The philosophy of moral development. New York, NY: Harper & Row.

PricewaterhouseCoopers. (2004). *Bill 198-Overview*. Retrieved from http://www.pwc.com/en_CA/ca/audit-assurance/publications/bill-198-0904-en.pdf

Rogers Media. (2014). *Canada's top 50 social responsibility programs*. Retrieved from http://www.macleans.ca/canadatop-50-socially-responsible-corporations-2013/

Schectman, J. (2010). Good business. Newsweek, 156, 50.

Taylor, S. (2012, May 14). What C-SOX Means for Canadian Companies. *Resolver Inc.* Retrieved from http://www.resolvergrc.com/blog/internal-control-news/what-c-sox-means-for-canadian-companies/

Wikipedia Organization. (2014). *Nortel*. Retrieved from http://en.wikipedia.org/wiki/Nortel#Criticism_and_controversy

Understanding Thought Patterns: A Key to Corporate Leadership?

Learning Objectives

- 1. Know the three major generational influences that make up the majority of the current workforce and their different perspectives and influences.
- 2. Understand how decision biases may impede effective decision making.

Generational Influences on Work Behavior

Psychologist Kurt Lewin, known as the "founder of social psychology," created a well-known formula B = f(P,E) that states behavior is a function of the person and his or her environment. One powerful environmental influence that can be seen in organizations today is based on generational differences. Currently, four generations of workers (traditionalists, baby boomers, Generation X, Generation Y) coexist in many organizations. The different backgrounds and behaviors create challenges for leading these individuals that often have similar shared experiences within their generation but different sets of values, motivations, and preferences in contrast to other generations (Figure 10.12 "Managing Generational Differences"). Effective management of these four different generations involves a realization of their differences and preferred communication styles (Rathman, 2011).

The generation born between 1925 and 1946 that fought in World War II and lived through the Great Depression are referred to as **traditionalists.** The perseverance of this generation has led journalist Tom Brokaw to dub this group "The Greatest Generation." As a reflection of a generation that was molded by contributions to World War II, members of this generation value personal communication, loyalty, hierarchy, and are resistant to change. In 2012, as a result of various social changes and economic factors, the employment rate for traditionalists (then aged 65 and over) remained at 12 percent, with retirement slowly lowering the actual number in the workplace.

The generation known as **baby boomers**² was born between 1946 and 1964, corresponding with a population "boom" following the end of World War II. This group witnessed Beatlemania, the Quebec Revolution, and Canada's new flag. College and university graduates should be aware that this group currently makes up the majority of the workforce and that boomer managers often view face time as an important contribution to a successful work environment (Fogg, 2008). In addition, a realization that this generation wants to be included in office activities and values recognition is important to achieving cohesiveness between generations. The oldest baby boomers, now 68 in 2014, are reaching traditional retirement age, and this trend will continue and accelerate over the the next decade.

Generation X, born between 1965 and 1980, is marked by an X symbolizing their unknown nature. In contrast to the baby boomer's value on office face time, Gen X members prize flexibility in their jobs and dislike the feeling that

- 1. Traditionalists: The generation born between 1925 and 1946 that fought in World War II and lived through the Great Depression.
- 2. Baby boomers: The generation born between 1946 and 1964, corresponding with a population "boom" following the end of World War II.
- $3. \ \textbf{Generation X:} \ The generation born between 1965 \ and 1980; \ the X \ symbolizes \ the unknown nature of this generation.$




Figure 10.11: Photographer Dorothea Lange's photo Migrant Mother, taken in 1936, embodied the struggles of the traditionalist generation that lived during the Great Depression.

they are being micromanaged (Burk, Olsen, & Messerli, 2011). Because of the desire for independence as well as adaptability associated with this generation, you should try to answer the "What's in it for me?" question to avoid the risk of Gen X members moving on to other employment opportunities.

The generation that followed Generation X, those born after 1980, is known as **Generation Y** 4 or millennials. This generation is highlighted by positive attributes such as the ability to embrace technology. More than previous generations, this group prizes job and life satisfaction highly, so making the workplace an enjoyable environment is key to managing Generation Y.

Wise members of this generation will also be aware of the negative attributes surrounding them. For example, millennials are associated with their "helicopter" parents who are often too comfortably involved in the lives of their children.

4. **Generation Y:** The generation following Generation X; this group is also known as millennials as well as "The Trophy Generation."




Figure 10.12: Managing Generational Differences

For example, such parents have been known to show up to their children's job orientations, often attempting to interfere with other workplace experiences such as pay and promotion discussions that may be unwelcome by older generations. In addition, this generation is viewed as needing more feedback than previous groups. Finally, the trend toward discouraging some competitive activities among individuals in this age group has led millennials to be dubbed "Trophy Kids" by more cynical writers.

Rational Decision Making

Understanding generational differences can provide valuable insight into the perspectives that shape the behaviors of individuals born at different periods of time. But such knowledge does not answer a more fundamental question of

interest to students of strategic management, namely, why do CEOs make bad, unethical, or other questionable decisions with the potential to lead their firms to poor performance or firm failure? Part of the answer lies in the method by which CEOs and other individuals make decisions. Ideally, individuals would make rational decisions for important choices such as buying a car or house, or choosing a career or place to live. The process of rational decision making involves problem identification, establishment and weighing of decision criteria, generation and evaluation of alternatives, selection of the best alternative, decision implementation, and decision evaluation.

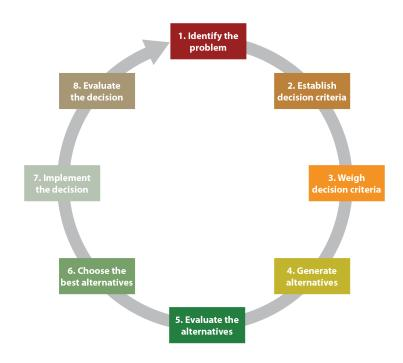


Figure 10.13: Rational Decision-Making Model

While this model provides valuable insights by providing an ideal approach by which to make decisions, there are several problems with this model when applied to many complex decisions. First, many strategic decisions are not presented in obvious ways, and many CEOs may not be aware their firms are having problems until it's too late to create a viable solution. Second, rational decision making assumes that options are clear and that a single best solution exists. Third, rational decision making assumes no time or cost constraints. Fourth, rational decision making assumes accurate information is available. Because of these challenges, some have joked that marriage is one of the least rational decisions a person can make because no one can seek out and pursue every possible alternative—even with all the online dating and social networking services in the world.

Decision Biases

In reality, decision making is not rational because there are limits on our ability to collect and process information. Because of these limitations, Nobel Prize-winner Herbert Simon argued that we can learn more by examining scenarios where individuals deviate from the ideal. These decision biases provide clues to why individuals such as CEOs make decisions that in retrospect often seem very illogical—especially when they lead to actions that damage the firm and its

performance. A number of the most common biases with the potential to affect business decision making are discussed next.

Anchoring and adjustment bias occurs when individuals react to arbitrary or irrelevant numbers when setting financial or other numerical targets. Availability bias occurs when more readily available information is incorrectly assessed to also be more likely. Escalation of commitment bias occurs when individuals continue on a failing c of action even after it becomes clear that this may be a poor path to follow I Daniel State of the State of Fundamental attribution error occurs when good outcomes are attributed to personal characteristics (e.g., intelligence) but undesirable outcomes are attributed to external circumstances (e.g., the weather) Hindsight bias occurs when mistakes seem obvious after they have already occurred Judgments about correlation and causality bias occurs when individuals make inaccurate attributions about the causes of events. Misunderstandings about sampling bias occurs when individuals draw broad conclusions from small sets of observations instead of more reliable sources of information derived from large, randomly drawn samples Overconfidence bias occurs when individuals are more confident in their abilities to predict an event than logic suggests is actually possible. Representativeness and framing bias occurs when the way information is presented alters the decision an individual will make Satisficing occurs when individuals settle for the first acceptable alternative instead of seeking the best possible (optimal) decision

Nobel prize—winner Herbert Simon argued that we can learn much about decision making by examining where we deviate from ideal decisions. We summarize a number of the most common decision biases below.

Figure 10.14: Decision Biases

Anchoring and adjustment bias⁵ occurs when individuals react to arbitrary or irrelevant numbers when setting financial or other numerical targets. For example, it is tempting for university and college graduates to compare their starting salaries at their first career job to the their wages earned at jobs used to fund school. Comparisons to siblings, friends, parents, and others with different majors are also very tempting while being generally irrelevant. Instead, research the average starting salary for your background, experience, and other relevant characteristics to get a true gauge of your current worth in the job market. At the firm performance level, this bias could undermine performance if executives make decisions about the potential value of a merger or acquisition by making comparisons to previous deals rather than based on a realistic and careful study of a move's profit potential (Figure 10.14 "Decision Biases").

The availability bias occurs when more readily available information is incorrectly assessed to also be more likely. For example, research shows that most people think that auto accidents cause more deaths than stomach cancer because auto accidents are reported more in the media than deaths by stomach cancer at a rate of more than 100 to 1. This bias could cause trouble for executives if they focus on readily available information such as their own firm's performance

- 5. Anchoring and adjustment bias: Individuals react to arbitrary or irrelevant numbers when setting financial or other numerical targets.
- 6. Availability bias: Readily available information is incorrectly assessed to also be more likely.

figures but fail to collect meaningful data on their competitors or industry trends that suggest the need for a potential change in strategic direction.

The idea of "throwing good money after bad" illustrates the **bias of escalation of commitment**, when individuals continue on a failing course of action even after it becomes clear that this may be a poor path to follow. This can be regularly seen at Vegas casinos when individuals think the next coin is increasingly likely to hit the jackpot at the slots. The concept of escalation of commitment was chronicled in the 1990 book *Barbarians at the Gate: The Rise and Fall of RJR Nabisco*. The book follows the buyout of RJR Nabisco and the bidding war that took place between then CEO of RJR Nabisco F. Ross Johnson and leverage buyout pioneers Henry Kravis and George Roberts. The result of the bidding war was an extremely high sales price of the company that resulted in significant debt for the new owners.



Figure 10.15: Providing an excellent suggestion to avoid a nonrational escalation of commitment, old school comedian W. C. Fields once advised, "If at first you don't succeed, try, try again. Then quit. There's no point being a damn fool about it."

Fundamental attribution error⁸ occurs when good outcomes are attributed to personal characteristics but undesirable outcomes are attributed to external circumstances. Many professors lament a common scenario that, when a student does well on a test, it's attributed to intelligence. But when a student performs poorly, the result is attributed to an unfair test or lack of adequate teaching based on the professor. In a similar vein, some CEOs are quick to take credit when their firm performs well, but often attribute poor performance to external factors such as the state of the economy.

^{7.} Bias of escalation of commitment: To continue on a failing course of action even after it becomes clear that this may be a poor path to follow.

^{8.} **Fundamental attribution error:** When good outcomes are attributed to personal characteristics (e.g., intelligence), but undesirable outcomes are attributed to external circumstances (e.g., the weather).

Hindsight bias occurs when mistakes seem obvious after they have already occurred. This bias is often seen when second-guessing failed plays on the football field and is so closely associated with watching football games on Sunday that the phrase Monday morning quarterback is a part of our business and sports vernacular. The decline of firms such as Kodak as victims to the increasing popularity of digital cameras may seem obvious in retrospect. It is easy to overlook the poor quality of early digital technology and to dismiss any notion that Kodak executives had good reason not to view this new technology as a significant competitive threat when digital cameras were first introduced to the market.

Judgments about correlation and causality ¹⁰ can lead to problems when individuals make inaccurate attributions about the causes of events. Three things are necessary to determine cause—or why one element affects another. For example, understanding how marketing spending affects firm performance involves (1) correlation (do sales increase when marketing increases), (2) temporal order (does marketing spending occur before sales increase), and (3) ruling out other potential causes (is something else causing sales to increase: better products, more employees, a recession, a competitor having gone bankrupt, etc.). The first two items can be tracked easily, but the third is almost impossible to fully isolate because there are always so many changing factors. In economics, the expression *ceteris paribus* (all things being equal or constant) is the basis of many economic models; unfortunately, the only constant in reality is change. Of course, just because determining causality is difficult and often inconclusive does not mean that firms should be slow to take strategic action. As the old business saying goes, "We know we always waste half of our marketing budget, we just don't know which half."

Misunderstandings about sampling¹¹ may occur when individuals draw broad conclusions from small sets of observations instead of more reliable sources of information derived from large, randomly drawn samples. Many CEOs have been known to make major financial decisions based on their own instincts rather than on careful number crunching.

Overconfidence bias ¹² occurs when individuals are more confident in their abilities to predict an event than logic suggests is actually possible. For example, two-thirds of lawyers in civil cases believe their side will emerge victorious. But as the famed Yankees player/manager Yogi Berra once noted, "It's hard to make predictions, especially about the future." Such overconfidence is common in CEOs that have had success in the past and who often rely on their own intuition rather than on hard data and market research.

Representativeness ¹³ bias occurs when managers use stereotypes of similar occurrences when making judgments or decisions. In some cases, managers may draw from previous experiences to make good decisions when changes in the environment occur. In other cases, representativeness can lead to discriminatory behaviors that may be both unethical and illegal.

Framing ¹⁴ bias occurs when the way information is presented alters the decision an individual makes. Poor framing frequently occurs in companies because employees are often reluctant to bring bad news to CEOs. To avoid an unpleasant message, they might be tempted to frame information in a more positive light than reality, knowing that individuals react differently to news that a glass is half empty versus half full.

Satisficing¹⁵ occurs when individuals settle for the first acceptable alternative instead of seeking the best possible (optimal) decision. While this bias might actually be desirable when others are waiting behind you at a vending machine, research shows that CEOs commonly satisfice with major decisions such as mergers and takeovers.

- 9. Hindsight bias: Mistakes seem obvious after they have already occurred.
- 10. Judgments about correlation and causality: To make inaccurate attributions about the causes of events.
- 11. **Misunderstandings about sampling:** To draw broad conclusions from small sets of observations instead of more reliable sources of information derived from large, randomly drawn samples.
 - 12. Overconfidence bias: To be more confident in your abilities to predict an event than logic suggests is actually possible.
 - 13. Representativeness: Use of stereotypes of similar occurrences when making judgments or decisions.
 - 14. Framing bias: The way information is presented alters the decision an individual makes.
 - 15. Satisficing: To settle for the first acceptable alternative instead of seeking the best possible (optimal) decision.

Key Takeaway

Generational differences provide powerful influences on the mind-set of employees that should be
carefully considered to effectively manage a diverse workforce. Wise managers will also be aware of
the numerous decision biases that could impede effective decision making.

Exercises

- 1. Explain how a specific decision bias mentioned in this chapter led to poor decision making by a firm.
- 2. Are there negative generational tendencies in your age group that you have worked to overcome?

References

Burk, B., Olsen, H., & Messerli, E. 2011, May. Navigating the generation gap in the workplace from the perspective of Generation Y. *Parks & Recreation*, 35–36.

Employment and Social Development Canada. (2014). *Indicators of Well-being in Canada*. Retrieved from http://www4.hrsdc.gc.ca/.3ndic.1t.4r@-eng.jsp?iid=13

Fogg, P. 2008, July 18. When generations collide: Colleges try to prevent age-old culture clashes as four distinct groups meet in the workplace. *Education Digest*, 25–30.

Rathman, V. 2011. Four generations at work. Oil & Gas, 109, 10.

Conclusion

This chapter explains the role of boards of directors in the corporate governance of organizations such as large, publicly traded corporations. Wise boards work to manage the agency problem that creates a conflict of interest between top managers such as CEO and other groups with a stake in the firm. When boards fail to do their duties, numerous scandals may ensue. Corporate scandals became so widespread that new legislation such as the Sarbanes-Oxley Act of 2002 and C-SOX have been developed with the hope of impeding future actions by executives associated with unethical or illegal behavior. Finally, firms should be aware of generational influences as well as other biases that may lead to poor decisions.

Exercises

- 1. Divide your class into four or eight groups, depending on the size of the class. Each group should select a different industry. Find positive and negative examples of corporate social performance based on the dimensions used by KLD.
- 2. This chapter discussed Oliberté shoes. What other opportunities exist to create new organizations that serve both social and financial goals?

Attributions

Figure 10.1:

William Shakespeare Statue, Central Park, NYC by Ahodges7 (http://commons.wikimedia.org/wiki/File:William_Shakespeare_Statue,_Central_Park,_NYC.JPG) is in the Public Domain

Figure 10.2:

Paul Cézanne 222 by The Yorck Project (http://commons.wikimedia.org/wiki/File:Paul_C%C3%A9zanne_222.jpg) is in the Public Domain

Figure 10.3:

Hopital Shriners pour enfants - Canada de Montreal - Site Glen 01 by Jeangagnon (http://commons.wikimedia.org/ wiki/File:Hopital_Shriners_pour_enfants_-_Canada_de_Montreal_-_Site_Glen_01.JPG) used under CC-BY-SA license (http://creativecommons.org/licenses/by-sa/3.0/deed.en) (first); CreativeTools.se - PackshotCreator -Ben&Jerry's Cookie Dough by Creative Tools (http://www.flickr.com/photos/creative_tools/4295718895/) used under CC-BY license (https://creativecommons.org/licenses/by/2.0/) (second); Canada Post RHD by Radagast (http://commons.wikimedia.org/wiki/File:Canada_post_RHD.jpg) is in the Public Domain (third); Nuvola Chadian flag by Antigoni (http://commons.wikimedia.org/wiki/File:Nuvola_Chadian_flag.svg) is in the Public Domain (fourth); Facebook Headquarters Menlo Park Soerfm (http://commons.wikimedia.org/wiki/ detail by File:Facebook_Headquarters_Menlo_Park_detail.jpg) used under CC-BY-SA license (http://creativecommons.org/ licenses/by-sa/3.0/deed.en) (fifth)

Figure 10.4:

Pirate 02 by Raphodon (http://commons.wikimedia.org/wiki/File:Pirate_02.JPG) used under CC-BY-SA license (http://creativecommons.org/licenses/by-sa/3.0/deed.en) (first); Pirate-ship by mystica (http://commons.wikimedia.org/wiki/File:Pirate-ship.svg) is in the Public Domain (second); Chess piece – White knight by MichaelMaggs (http://commons.wikimedia.org/wiki/File:Chess_piece_-_White_knight.JPG) used under CC-BY-SA license (http://creativecommons.org/licenses/by-sa/2.5/deed.en) (third); US Navy 030717-N-9693M-002 A U.S. Army Golden Knight parachute team member turns his parachute in preparation for landing at the U.S. Air and Trade Show by Photographer's Mate 2nd Class Damon J. Moritz (http://commons.wikimedia.org/wiki/File:US_Navy_030717-N-9693M-002_A_U.S._Army_Golden_Knight_parachute_team_member_turns_his_parachute_in_preparation in the Public Domain (fourth); Skull and crossbones by Unknown (http://commons.wikimedia.org/wiki/File:Skull_and_crossbones.svg) is in the Public Domain (fifth); Human-emblem-mail-green-128 by Hucz (http://commons.wikimedia.org/wiki/File:Human-emblem-mail-green-128.png) used under CC-BY-SA license (http://creativecommons.org/licenses/by-sa/2.5/deed.en) (sixth)

Figure 10.5:

New York Police Officer by See-ming Lee (http://commons.wikimedia.org/wiki/File:New_York_Police_Officer.jpg) used under CC-BY-SA license (http://creativecommons.org/licenses/by-sa/2.0/deed.en) (first); Duckie Monster by (https://www.flickr.com/photos/duckiemonster/2219220078/) CC-BY Unknown used under license (https://creativecommons.org/licenses/by/2.0/) (second); 20111013-OC-UNK-0003 - Flickr - USDAgov by U.S. Department Agriculture (http://commons.wikimedia.org/wiki/File:20111013-OC-UNK-0003_-_Flickr_-_USDAgov.jpg) used under CC-BY license (http://creativecommons.org/licenses/by/2.0/deed.en) (third); 3D Judges Gavel by Chris Potter (https://www.flickr.com/photos/86530412@N02/8213432552/) used under CC-BY license (https://creativecommons.org/licenses/by/2.0/) (fourth); Can-vote-stub by Roux (http://commons.wikimedia.org/ wiki/File:Can-vote-stub.svg) used under CC-BY-SA license (http://creativecommons.org/licenses/by-sa/3.0/deed.en) (fifth); Helping the homeless by Ed Yourdon (http://commons.wikimedia.org/wiki/File:Helping_the_homeless.jpg) used under CC-BY-SA license (http://creativecommons.org/licenses/by-sa/2.0/deed.en) (sixth)

Figure 10.6:

Charles Ponzi (August 1920) by Richard Arthur Norton (http://en.wikipedia.org/wiki/File:21rampell.xlarge1.jpg) is in the Public Domain (first); Pyrite Fools Gold Macro 1 by "Jon Zander (Digon3)" (http://commons.wikimedia.org/wiki/File:Pyrite_Fools_Gold_Macro_1.JPG) used under CC-BY-SA license (http://creativecommons.org/licenses/by-sa/3.0/deed.en) (second); SNC-Lavalin, Montreal 2005-09-02 by Gene.arboit (http://commons.wikimedia.org/wiki/File:SNC-Lavalin,_Montreal_2005-09-02.JPG) used under CC-BY-SA license (http://creativecommons.org/licenses/by-sa/3.0/deed.en) (third); Nortel04 by Bjoertvedt (http://commons.wikimedia.org/wiki/File:Nortel04.jpg) used under CC-BY license (http://creativecommons.org/licenses/by/3.0/deed.en) (fourth); Logging (8692551051) by Coconico National Forest (http://commons.wikimedia.org/wiki/File:Logging_(8692551051).jpg) used under CC-BY-SA license (http://creativecommons.org/licenses/by-sa/2.0/deed.en) (fifth); BernardMadoff by U.S. Department of Justice (http://commons.wikimedia.org/wiki/File:BernardMadoff.jpg) is in the Public Domain (sixth)

Figure 10.7:

SarbanesOxley by Adam sk (http://commons.wikimedia.org/wiki/File:SarbanesOxley.jpg) is in the Public Domain (first); CBP Officers seize \$409,000 in Unreported Currency by U.S. Customs and Border Protection (https://www.flickr.com/photos/cbpphotos/11853767103/) CC-BY-SA used under license (https://creativecommons.org/licenses/by-sa/2.0/) (second); Flags-of-usa-and-canada by Makaristos (http://commons.wikimedia.org/wiki/File:Flags-of-usa-and-canada.jpg) is in the Public Domain (third); Budget Debate 2011 **GOP** (http://commons.wikimedia.org/wiki/ (5601686862)by Colorado Senate File:Budget_Debate_2011_(5601686862).jpg) used under CC-BY license (http://creativecommons.org/licenses/by/2.0/ deed.en) (fourth); Piggybanksvg by Googleaseerch (http://commons.wikimedia.org/wiki/File:Piggybanksvg.svg) used under CC-BY-SA license (http://creativecommons.org/licenses/by-sa/3.0/deed.en) (fifth); E-ticker by klip game (http://commons.wikimedia.org/wiki/File:E-ticker.jpg) is in the Public Domain (sixth)

Figure 10.8:

50-60 Chiro 20.09.2008 087 Nousefreak (http://commons.wikimedia.org/wiki/ jaar by File:50-60_jaar_Chiro_20.09.2008_087.jpg) used under CC-BY-SA license (http://creativecommons.org/licenses/bysa/3.0/deed.en) (first); Warning sign font awesome by Dave Gandy (http://commons.wikimedia.org/wiki/ File:Warning_sign_font_awesome.svg) used under CC-BY-SA license (http://creativecommons.org/licenses/by-sa/3.0/ deed.en) (second); Diversity (10314223086) by Oregon Department of Transportation (http://commons.wikimedia.org/ wiki/File:Diversity_(10314223086).jpg) used under CC-BY license (http://creativecommons.org/licenses/by/2.0/ deed.en) (third); Firefighters continue their strike to protect their pensions at Earlham Fire Station, Norwich by Roger Blackwell (https://www.flickr.com/photos/rogerblackwell/14689219208/) used under CC-BY license (https://creativecommons.org/licenses/by/2.0/) (fourth); (Nuclear Grunge Sign - Sepia by Nicolas Raymond (http://freestock.ca/signs_symbols_g43-nuclear_grunge_sign__sepia_p1712.html) used under CC-BY license (https://creativecommons.org/licenses/by/2.0/) (fifth); pocketchange by Cheryl DeWolfe (https://www.flickr.com/photos/triviaqueen/4925033319/) used under CC-BY license (https://creativecommons.org/licenses/by/2.0/) (sixth)

Figure 10.9:

Bank of Montreal Sainte-Catherine-and-Cote-des-Neiges branch by Eastmain (http://commons.wikimedia.org/wiki/File:Bank_of_Montreal_Sainte-Catherine-and-Cote-des-Neiges_branch.jpg) used under CC-BY-SA license (http://creativecommons.org/licenses/by-sa/3.0/deed.en)

Figure 10.10:

CIGARETTE by Fried Dough (https://www.flickr.com/photos/42787780@N04/6447395405/) used under CC-BY license (https://creativecommons.org/licenses/by/2.0/)

Figure 10.11:

Lange-MigrantMother02 by Dorothea Lange (http://en.wikipedia.org/wiki/File:Lange-MigrantMother02.jpg) is in the Public Domain

Figure 10.12:

First man on the moon by -Nightflier (http://commons.wikimedia.org/wiki/File:First_man_on_the_moon.jpg) is in the Public Domain (first); Baby on Back by Elnaz6 (http://commons.wikimedia.org/wiki/File:Baby_on_Back.jpg) used under CC-BY-SA license (http://creativecommons.org/licenses/by-sa/3.0/deed.en) (second); Guitar player by Nat Ch (http://commons.wikimedia.org/wiki/File:Guitar_player.jpg) used under CC-BY license Villa Przykład (http://creativecommons.org/licenses/by/2.0/deed.en) selfie Krazyjordan7 by (http://commons.wikimedia.org/wiki/File:Przyk%C5%82ad_selfie.png) used under CC-BY-SA license (http://creativecommons.org/licenses/by-sa/3.0/deed.en) (fourth)

Figure 10.14:

Cerebral lobes by Unknown (http://commons.wikimedia.org/wiki/File:Cerebral_lobes.png) used under CC-BY-SA license (http://creativecommons.org/licenses/by-sa/3.0/deed.en)

Figure 10.15:

Wcfields36682u cropped by Gabriel VanHelsing (http://wikimediafoundation.org/wiki/File:Wcfields36682u_cropped.jpg) is in the Public Domain

About the Authors

Adapting Author: Janice Edwards



Janice Edwards is a business educator with teaching experience at Centennial College in Scarborough, ON, and College of the Rockies in Cranbrook, BC and Fernie, BC. She has contributed to editing of several textbooks, mainly in adapting U.S. textbooks for use in Canadian schools.

In adapting this textbook, she strived to bring contemporary Canadian content into the text to engage the readers with timely, familiar examples while maintaining the conversational tone of the text.

Contributing Adapting Author: David Try

Original Author: Dave Ketchen



Dave Ketchen serves as Lowder Eminent Scholar and Professor of Management at Auburn University. An award-winning educator, Ketchen has taught Strategic Management, Principles of Management, and Franchising. His research interests include strategic management, entrepreneurship, research methods, and strategic supply-chain management. He has published more than one hundred articles in journals such as Administrative Science Quarterly, Academy of Management Journal, and Strategic Management Journal. He has served on thirteen editorial boards, including those of Academy of Management Review, Strategic Management Journal, and Journal of Management Studies. He has served as associate editor for seven journals, including Academy of Management Journal, Journal of International Business Studies, and Organizational Research Methods. Ketchen serves on the teaching team for the Entrepreneurship Bootcamp for Veterans with Disabilities at Florida State University, has acted as an expert witness, and has assisted a variety of private and public sector entities with strategic planning. He is the former chair of the board of directors for the Alabama Launchpad (a statewide business plan competition) and currently serves on the Steering Committee for the Michelin Development–East Alabama (an entity that provides low-interest loans to fuel job creation).

Original Author: Jeremy Short



Jeremy Short is the Rath Chair in Strategic Management at the University of Oklahoma. His award-winning teaching includes classes such as Principles of Management, Strategic Management, Entrepreneurship, and Management History. Short's research focuses on the determinants of firm and organizational performance. He has published more than fifty articles in such journals as Strategic Management Journal, Organization Science, Personnel Psychology, Organizational Behavior and Human Decision Processes, Academy of Management Learning and Education, and Journal of Management Education, among others. He is an associate editor for the Journal of Management and serves on the editorial board of Organizational Research Methods. He also coauthored the first Harvard Business School case in graphic novel format.

Appendix 1: Mastering Strategic Management Powerpoints

Chapter 1 Chapter 2 Chapter 3 Chapter 4 Chapter 5 Chapter 6 Chapter 7 Chapter 8 Chapter 9 Chapter 10 – Part 1 Chapter 10 – Part 2