

# Introduction to Financial Accounting

by Henry Dauderis & David Annand

**Edited by Athabasca University** 



\*Creative Commons License (CC BY-NC-SA)



# **Champions of Access to Knowledge**



All digital forms of access to our highquality open texts are entirely FREE! All content is reviewed for excellence and is wholly adaptable; custom editions are produced by Lyryx for those adopting Lyryx assessment. Access to the original source files is also open to anyone!



We have been developing superior online formative assessment for more than 15 years. Our questions are continuously adapted with the content and reviewed for quality and sound pedagogy. To enhance learning, students receive immediate personalized feedback. Student grade reports and performance statistics are also provided.



Access to our in-house support team is available 7 days/week to provide prompt resolution to both student and instructor inquiries. In addition, we work one-on-one with instructors to provide a comprehensive system, customized for their course. This can include adapting the text, managing multiple sections, and more!



Additional instructor resources are also freely accessible. Product dependent, these supplements include: full sets of adaptable slides and lecture notes, solutions manuals, and multiple choice question banks with an exam building tool.

# Contact Lyryx Today! info@lyryx.com



# Introduction to Financial Accounting

by Henry Dauderis & David Annand Edited by Athabasca University

Version 2019 — Revision B

#### **BE A CHAMPION OF OER!**

Contribute suggestions for improvements, new content, or errata: A new topic A new example An interesting new question Any other suggestions to improve the material

Contact Lyryx at info@lyryx.com with your ideas.

#### Lyryx Learning Team

Bruce Bauslaugh Peter Chow Nathan Friess Stephanie Keyowski Claude Laflamme Martha Laflamme Jennifer MacKenzie Tamsyn Murnaghan Bogdan Sava Ryan Yee

#### LICENSE



**Creative Commons License (CC BY-NC-SA)**: This text, including the art and illustrations, are available under the Creative Commons license (CC BY-NC-SA), allowing anyone to reuse, revise, remix and redistribute the text.

To view a copy of this license, visit http://creativecommons.org/licenses/by-nc-sa/3.0/

# Table of Contents

Та	ble of	Contents	iii
1	Intro	duction to Financial Accounting	1
	Chap	oter 1 Learning Objectives	1
	Cond	ept Self-Check	1
	1.1	Accounting Defined	3
	1.2	Business Organizations	3
	1.3	Generally Accepted Accounting Principles (GAAP)	5
	1.4	Financial Statements	8
	1.5	Transaction Analysis and Double-entry Accounting	15
	Sum	mary of Chapter 1 Learning Objectives	23
	Discu	ussion Questions	24
	Exer	cises	25
	Prob	lems	38
2	The	Accounting Process	45
	Chap	oter 2 Learning Objectives	45
	Cond	ept Self-Check	45
	2.1	Accounts	46
	2.2	Transaction Analysis Using Accounts	51
	2.3	The Trial Balance	57
	2.4	Using Formal Accounting Records	62
	2.5	The Accounting Cycle	71

	Summary of Chapter 2 Learning Objectives	72
	Discussion Questions	73
	Exercises	74
	Problems	85
3	Financial Accounting and Adjusting Entries	97
	Chapter 3 Learning Objectives	97
	Concept Self-Check	97
	3.1 The Operating Cycle	98
	3.2 Adjusting Entries	104
	3.3 The Adjusted Trial Balance	116
	3.4 Using the Adjusted Trial Balance to Prepare Financial Statements	117
	3.5 The Accounting Cycle	121
	3.6 The Closing Process	122
	Summary of Chapter 3 Learning Objectives	126
	Discussion Questions	128
	Exercises	130
	Problems	140
4	The Classified Balance Sheet and Related Disclosures	151
	Chapter 4 Learning Objectives	151
	Concept Self-Check	151
	4.1 Financial Statement Disclosure Decisions	152
	4.2 Classified Balance Sheet	154
	4.3 Notes to Financial Statements	158
	4.4 Auditor's Report	161
	4.5 Management's Responsibility for Financial Statements	163
	Summary of Chapter 4 Learning Objectives	164

	Discu	ussion Questions	166
	Exer	cises	167
	Prob	lems	173
5	Ассо	ounting for the Sale of Goods	179
	Chap	oter 5 Learning Objectives	179
	Cond	cept Self-Check	179
	5.1	The Basics of Merchandising	181
	5.2	The Purchase and Payment of Merchandise Inventory (Perpetual)	183
	5.3	Merchandise Inventory: Sales and Collection (Perpetual)	186
	5.4	Adjustments to Merchandise Inventory (Perpetual)	189
	5.5	Merchandising Income Statement	193
	5.6	Closing Entries for a Merchandiser	195
	5.7	Appendix A: The Periodic Inventory System	195
	Sum	mary of Chapter 5 Learning Objectives	199
	Discu	ussion Questions	200
	Exer	cises	201
	Prob	lems	206
6	Assi	gning Costs to Merchandise	215
	Chap	oter 6 Learning Objectives	215
	Cond	cept Self-Check	215
	6.1	Inventory Cost Flow Assumptions	216
	6.2	Financial Statement Impact of Different Inventory Cost Flows	229
	6.3	Lower of Cost and Net Realizable Value (LCNRV)	231
	6.4	Estimating the Balance in Merchandise Inventory	233
	6.5	Appendix A: Ratio Analysis—Merchandise Inventory Turnover	237
	6.6	Appendix B: Inventory Cost Flow Assumptions Under the Periodic System	238

	Summary of Chapter 6 Learning Objectives	240
	Discussion Questions	242
	Exercises	243
	Problems	247
7	Cash and Receivables	255
	Chapter 7 Learning Objectives	255
	Concept Self-Check	255
	7.1 Internal Control	256
	7.2 Petty Cash	258
	7.3 Cash Collections and Payments	260
	7.4 Accounts Receivable	269
	7.5 Short-Term Notes Receivable	277
	7.6 Appendix A: Ratio Analysis—Acid Test	279
	7.7 Appendix B: Ratio Analysis—Accounts Receivable Turnover	280
	Summary of Chapter 7 Learning Objectives	281
	Discussion Questions	283
	Exercises	283
	Problems	288
8	Long-lived Assets	297
	Chapter 8 Learning Objectives	297
	Concept Self-Check	297
	8.1 Establishing the Cost of Property, Plant, and Equipment (PPE)	298
	8.2 Depreciation	302
	8.3 Partial Year Depreciation	308
	8.4 Revising Depreciation	308
	8.5 Impairment of Long-lived Assets	312

	8.6	Derecognition of Property, Plant, and Equipment	313
	8.7	Intangible Assets	317
	8.8	Goodwill	320
	8.9	Disclosure	322
	Sum	mary of Chapter 8 Learning Objectives	322
	Discu	ussion Questions	326
	Exer	cises	328
	Prob	lems	334
9	Debt	Financing: Current and Long-term Liabilities	339
	Chap	ter 9 Learning Objectives	339
	Conc	ept Self-Check	339
	9.1	Current versus Long-term Liabilities	340
	9.2	Known Current Liabilities	342
	9.3	Estimated Current Liabilities	346
	9.4	Long-Term Liabilities—Bonds Payable	349
	9.5	Long-term Liabilities—Loans Payable	358
	9.6	Appendix A: Present Value Calculations	360
	9.7	Appendix B: Additional Payroll Transactions	363
	9.8	Appendix C: The Effective Interest Rate Method	367
	Sum	mary of Chapter 9 Learning Objectives	371
	Discu	ussion Questions	372
	Exer	cises	373
	Prob	lems	380
10	Equi	ty Financing	381
	Chap	ter 10 Learning Objectives	381
	Conc	ept Self-Check	381

	10.1 The Corporate Structure	382
	10.2 Recording Share Transactions	388
	10.3 Cash Dividends	393
	10.4 Share Dividends	397
	10.5 Book Value	399
	10.6 Appendix A: Reporting for Multiple Classes of Shares	400
	Summary of Chapter 10 Learning Objectives	401
	Discussion Questions	402
	Exercises	403
	Problems	412
11	The Statement of Cash Flows	417
11		41/
	Chapter 11 Learning Objectives	417
	Concept Self-Check	417
	11.1 Financial Statement Reporting	418
	11.2 Preparing the Statement of Cash Flows	419
	11.3 Interpreting the Statement of Cash Flows	432
	11.4 Appendix A: Putting It All Together: Corporate Financial Statements	433
	11.5 Appendix B: Statement of Cash Flows – Direct Method	439
	11.5.1 Preparing a Statement of Cash Flows: Direct Method	443
	Summary of Chapter 11 Learning Objectives	449
	Discussion Questions	450
	Exercises	450
	Problems	465
12	Financial Statement Analysis	471
	Chapter 12 Learning Objectives	471
	Concept Self-Check	471

	12.1 Introduction to Ratio Analysis	472
	12.2 Liquidity Ratios: Analyzing Short-term Cash Needs	475
	12.3 Profitability Ratios: Analyzing Operating Activities	483
	12.4 Leverage Ratios: Analyzing Financial Structure	487
	12.5 Market Ratios: Analysis of Financial Returns to Investors	490
	12.6 Overall Analysis of Big Dog's Financial Statements	493
	12.7 Horizontal and Vertical Trend Analysis	494
	Summary of Chapter 12 Learning Objectives	499
	Discussion Questions	500
	Exercises	501
	Problems	510
12	Dronziotorching and Dartnershing	513
12	Proprietorships and Partnerships	
	Chapter 13 Learning Objectives	513
	Concept Self-Check	513
	13.1 Proprietorships	514
	13.2 Partnerships	519
	Summary of Chapter 13 Learning Objectives	525
	Discussion Questions	525
	Exercises	526
	Problems	531
Sol	lutions To Discussion Questions	533
501		
	Chapter 1 Solutions	533
	Chapter 2 Solutions	535
	Chapter 3 Solutions	537
	Chapter 4 Solutions	541
	Chapter 5 Solutions	542

Chapter 6 Solutions	 543
Chapter 7 Solutions	 546
Chapter 8 Solutions	 548
Chapter 9 Solutions	 551
Chapter 10 Solutions	 554
Chapter 11 Solutions	 557
Chapter 12 Solutions	 559
Chapter 13 Solutions	 562
Solutions To Exercises	565
Chapter 1 Solutions	 565
Chapter 2 Solutions	 577
Chapter 3 Solutions	 589
Chapter 4 Solutions	 601
Chapter 5 Solutions	 609
Chapter 6 Solutions	 617
Chapter 7 Solutions	 621
Chapter 8 Solutions	 627
Chapter 9 Solutions	 635
Chapter 10 Solutions	 648
Chapter 11 Solutions	 663
Chapter 12 Solutions	 680
Chapter 13 Solutions	 690
Solutions To Problems	701
Chapter 1 Solutions	 701
Chapter 2 Solutions	 706
Chapter 3 Solutions	 723

Chapter 4 Solutions	• • • •	 	 	 746
Chapter 5 Solutions		 	 	 755
Chapter 6 Solutions		 	 	 766
Chapter 7 Solutions		 	 	 775
Chapter 8 Solutions		 	 	 783
Chapter 9 Solutions		 	 	 790
Chapter 10 Solutions		 	 	 792
Chapter 11 Solutions		 	 	 796
Chapter 12 Solutions		 	 	 803
Chapter 13 Solutions		 	 	 806

# **Chapter 1**

## **Introduction to Financial Accounting**

Accounting involves a process of collecting, recording, and reporting a business's economic activities to users. It is often called the language of business because it uses a unique vocabulary to communicate information to decision makers. To understand accounting, we first look at the basic forms of business organizations. The concepts and principles that provide the foundation for financial accounting are then discussed. With an emphasis on the corporate form of business organization, we will examine how we communicate to users of financial information using financial statements. Finally, we will review how financial transactions are analyzed and then reported on financial statements.

# **Chapter 1 Learning Objectives**

- LO1 Define accounting.
- LO2 Identify and describe the forms of business organization.
- LO3 Identify and explain the Generally Accepted Accounting Principles (GAAP).
- LO4 Identify, explain, and prepare the financial statements.
- LO5 Analyze transactions by using the accounting equation.

## **Concept Self-Check**

Use the following as a self-check while working through Chapter 1.

- 1. What is accounting?
- 2. What is the difference between internal and external users of accounting information?
- 3. What is the difference between managerial and financial accounting?
- 4. What is the difference between a business organization and a non-business organization?
- 5. What are the three types of business organizations?
- 6. What is a PAE? A PE?
- 7. What does the term limited liability mean?

- 8. Explain how ethics are involved in the practice of accounting.
- 9. Describe what GAAP refers to.
- 10. Identify and explain the six qualitative characteristics of GAAP.
- 11. Identify and explain at least five of the nine principles that support the GAAP qualitative characteristics.
- 12. How is financial information communicated to external users?
- 13. What are the four financial statements?
- 14. Which financial statement measures financial performance? Financial position?
- 15. What information is provided in the statement of cash flows?
- 16. Explain how retained earnings and dividends are related.
- 17. What are the three primary components of the balance sheet?
- 18. Equity consists of what two components?
- 19. How are assets financed?
- 20. Identify and explain the three types of activities a business engages in.
- 21. What are notes to the financial statements?
- 22. What is the accounting equation?
- 23. What are the distinctions among calendar, interim, and fiscal year ends?

**NOTE:** The purpose of these questions is to prepare you for the concepts introduced in the chapter. Your goal should be to answer each of these questions as you read through the chapter. If, when you complete the chapter, you are unable to answer one or more the Concept Self-Check questions, go back through the content to find the answer(s). Solutions are not provided to these questions.

## **1.1 Accounting Defined**

LO1 – Define accounting. Accounting is the process of identifying, measuring, recording, and communicating an organization's economic activities to users. Users need information for decision making. Internal users of accounting information work for the organization and are responsible for planning, organizing, and operating the entity. The area of accounting known as **managerial** accounting serves the decision-making needs of internal users. External users do not work for the organization and include investors, creditors, labour unions, and customers. **Financial accounting** is the area of accounting that focuses on external reporting and meeting the needs of external users. This book addresses financial accounting. Managerial accounting is covered in other books.

# **1.2 Business Organizations**

LO2 – Identify and describe the forms of business organization. An **organization** is a group of individuals who come together to pursue a common set of goals and objectives. There are two types of business organizations: *business* and *non-business*. A **business organization** sells products and/or services for profit. A **non-business organization**, such as a charity or hospital, exists to meet various societal needs and does not have profit as a goal. All businesses, regardless of type, record, report, and, most importantly, *use* accounting information for making decisions.

This book focuses on business organizations. There are three common forms of business organizations — a *proprietorship*, a *partnership*, and a *corporation*.

#### Proprietorship

A **proprietorship** is a business owned by one person. It is not a separate legal entity, which means that the business and the owner are considered to be the same entity. This means, for example, that from an income tax perspective, the profits of a proprietorship are taxed as part of the owner's personal income tax return. **Unlimited liability** is another characteristic of a sole proprietorship meaning that if the business could not pay its debts, the owner would be responsible even if the business's debts were greater than the owner's personal resources.

#### Partnership

A **partnership** is a business owned by two or more individuals. Like the proprietorship, it is not a separate legal entity and its owners are typically subject to unlimited liability.

4 Introduction to Financial Accounting

#### Corporation

A **corporation** is a business owned by one or more owners. The owners are known as *shareholders*. A **shareholder** owns shares of the corporation. **Shares**<sup>1</sup> are units of ownership in a corporation. For example, if a corporation has 1,000 shares, there may be three shareholders where one has 700 shares, another has 200 shares, and the third has 100 shares. The number of shares held by a shareholder represents how much of the corporation they own. A corporation can have different types of shares; this topic is discussed in a later chapter. When there is only one type of share, it is usually called **common shares**.

A corporation's shares can be privately held or available for public sale. A corporation that holds its shares privately and does not sell them publicly is known as a **private enterprise (PE)**. A corporation that sells its shares publicly, typically on a stock exchange, is called a **publicly accountable enterprise (PAE)**.

Unlike the proprietorship and partnership, a corporation is a separate legal entity. This means, for example, that from an income tax perspective, a corporation files its own tax return. The owners or shareholders of a corporation are not responsible for the corporation's debts so have **limited liability** meaning that the most they can lose is what they invested in the corporation.

In larger corporations, there can be many shareholders. In these cases, shareholders do not manage a corporation but participate indirectly through the election of a **Board of Directors**. The Board of Directors does not participate in the day-to-day management of the corporation but delegates this responsibility to the officers of the corporation. An example of this delegation of responsibility is illustrated in Figure 1.1.

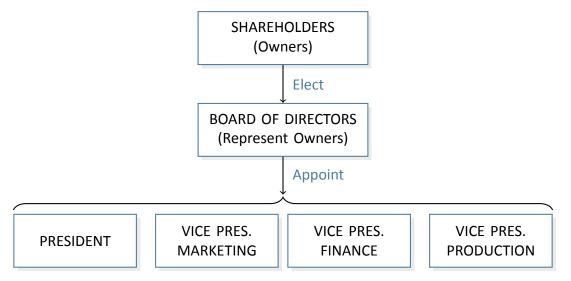


Figure 1.1: Generalized Form of a Corporate Organization

Shareholders usually meet annually to elect a Board of Directors. The Board of Directors meets

<sup>&</sup>lt;sup>1</sup>Shares are also called **stock**.

regularly to review the corporation's operations and to set policies for future operations. Unlike shareholders, directors can be held personally liable if a company fails.

*The focus of these chapters will be on the corporate form of business organization.* The proprietorship and partnership organizations will be discussed in more detail in Chapter 13.



An exploration is available on the Lyryx site. Log into your Lyryx course to run Forms of Organization.

# **1.3 Generally Accepted Accounting Principles (GAAP)**

LO3	-	Ide	ntify
and	exp	lain	the
Gene	erally	/	Ac-
cepte	ed .	Acco	unt-
ing	Р	rinci	ples
(GAA	<b>ν</b> Ρ).		

The goal of accounting is to ensure information provided to decision makers is useful. To be useful, information must be relevant and faithfully represent a business's economic activities. This requires **ethics**, beliefs that help us differentiate right from wrong, in the application of underlying accounting concepts or principles. These underlying accounting concepts or principles are known as **Generally Accepted Accounting Principles (GAAP)**.

GAAP in Canada, as well as in many other countries, is based on International Financial Reporting Standards (IFRS) for publicly accountable enterprises (PAE). IFRS are issued by the **International Accounting Standards Board (IASB)**. The IASB's mandate is to promote the adoption of a single set of global accounting standards through a process of open and transparent discussions among corporations, financial institutions, and accounting firms around the world. Private enterprises (PE) in Canada are permitted to follow either IFRS or **Accounting Standards for Private Enterprises (ASPE)**, a set of less onerous GAAP-based standards developed by the Canadian Accounting Standards Board (AcSB). The **AcSB** is the body that governs accounting standards in Canada. *The focus in this book will be on IFRS for PAEs*<sup>2</sup>.

Accounting practices are guided by GAAP which are comprised of qualitative characteristics and principles. As already stated, relevance and faithful representation are the primary qualitative characteristics. Comparability, verifiability, timeliness, and understandability are additional qualitative characteristics.

Information that possesses the quality of:

- relevance has the ability to make a difference in the decision-making process.
- faithful representation is complete, neutral, and free from error.
- comparability tells users of the information that businesses utilize similar accounting practices.

<sup>&</sup>lt;sup>2</sup>It should be noted, however, that at the introductory level, there are no significant differences in how IFRS and ASPE are applied.

- **verifiability** means that others are able to confirm that the information faithfully represents the economic activities of the business.
- **timeliness** is available to decision makers in time to be useful.
- **understandability** is clear and concise.

Table 1.1 lists the nine principles that support these qualitative characteristics.

Accounting Principle	Explanation/Example
Business entity	Requires that each economic entity maintain separate records.
	Example: A business owner keeps separate accounting records for business transactions and for personal transactions.
Consistency	Requires that a business use the same accounting policies and proce- dures from period to period.
	Example: A business uses a particular inventory costing method. It cannot change to a different inventory costing method in the next accounting period.
Cost	Requires that each economic transaction be based on the actual original cost (also known as historical cost principle).
	Example: The business purchases a delivery truck advertised for \$75,000 and pays \$70,000. The truck must be recorded at the cost of \$70,000, the amount actually paid.
Full disclosure	Requires that accounting information communicate sufficient informa- tion to allow users to make knowledgeable decisions.
	Example: A business is applying to the bank for a \$1,000,000 loan. The business is being sued for \$20,000,000 and it is certain that it will lose. The business must tell the bank about the lawsuit even though the lawsuit has not yet been finalized.
Going concern	Assumes that a business will continue for the foreseeable future.
	Example: All indications are that Business X will continue so it is reported to be a 'going concern'. Business Z is being sued for \$20,000,000 and it is certain that it will lose. The \$20,000,000 loss will force the business to close. Business Z must not only disclose the lawsuit but it must also indicate that there is a 'going concern' issue.
Matching	Requires that financial transactions be reported in the period in which they occurred/were realized.
	Example: Supplies were purchased March 15 for \$700. They will be recorded as an asset on March 15 and then expensed as they are used.
Materiality	Requires a business to apply proper accounting only for items that would affect decisions made by users.
	Example: The business purchases a stapler for \$5 today. Techni- cally, the stapler will last several years so should be recorded as an asset. However, the business will record the \$5 as an expense instead because depreciating a \$5 item will not impact the decisions of financial information.

Accounting Principle	Explanation/Example
Monetary unit	Requires that financial information be communicated in stable units of money.
	Example: Land was purchased in 1940 for \$5,000 Canadian. It is maintained in the accounting records at \$5,000 Canadian and is not adjusted.
Recognition	Requires that revenues be recorded when earned and expenses be recorded when incurred, which is not necessarily when cash is received (in the case of revenues) or paid (in the case of expenses).
	Example: A sale occurred on March 5. The customer received the product on March 5 but will pay for it on April 5. The business records the sale on March 5 when the sale occurred even though the cash is not received until April 5.

#### **Table 1.1: Accounting Principles**

Note: Some of the principles discussed above may be challenging to understand because related concepts have not yet been introduced. Therefore, most of these principles will be discussed again in more detail in a later chapter.

# **1.4 Financial Statements**

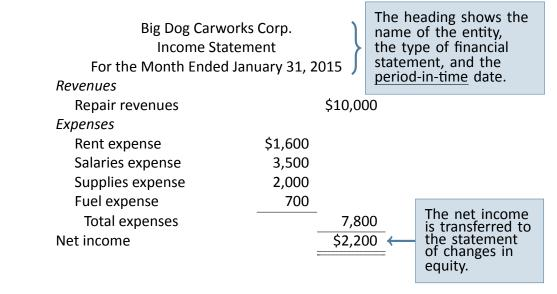
LO4 – Identify, explain, and prepare the financial statements. Recall that financial accounting focuses on communicating information to external users. That information is communicated using *financial statements*. There are four financial statements: the income statement, statement of changes in equity, balance sheet, and statement of cash flows. Each of these is introduced in the following sections using an example based on a fictitious corporate organization called Big Dog Carworks Corp.

#### **The Income Statement**

An **income statement** communicates information about a business's financial performance by summarizing **revenues** less **expenses** over a period of time. Revenues are created when a business provides products or services to a customer in exchange for assets. Assets are resources resulting from past events and from which future economic benefits are expected to result. Examples of assets include cash, equipment, and supplies. Assets will be discussed in more detail later in this chapter. Expenses are the assets that have been used up or the obligations incurred in the course of earning revenues. When revenues are greater than expenses, the difference is called **net income** or **profit**. When expenses are greater than revenue, a **net loss** results.

Consider the following income statement of Big Dog Carworks Corp. (BDCC). This business was started on January 1, 2015 by Bob "Big Dog" Baldwin in order to repair automobiles. All the shares of the corporation are owned by Bob.

At January 31, the income statement shows total revenues of \$10,000 and various expenses totaling \$7,800. Net income, the difference between \$10,000 of revenues and \$7,800 of expenses, equals \$2,200.





An exploration is available on the Lyryx site. Log into your Lyryx course to run Income Statement.

## The Statement of Changes in Equity

The **statement of changes in equity** provides information about how the balances in Share capital and Retained earnings changed during the period. **Share capital** is a heading in the shareholders' equity section of the balance sheet and represents how much shareholders have invested. When shareholders buy shares, they are investing in the business. The number of shares they purchase will determine how much of the corporation they own. The type of ownership unit purchased by Big Dog's shareholders is known as common shares. Other types of shares will be discussed in a later chapter. When a corporation sells its shares to shareholders, the corporation is said to be **issuing shares** to shareholders.

In the statement of changes in equity shown below, Share capital and Retained earnings balances at January 1 are zero because the corporation started the business on that date. During January, Share capital of \$10,000 was issued to shareholders so the January 31 balance is \$10,000.

**Retained earnings** is the sum of all net incomes earned by a corporation over its life, less any distributions of these net incomes to shareholders. Distributions of net income to shareholders are called **dividends**. Shareholders generally have the right to share in dividends according to the

percentage of their ownership interest. To demonstrate the concept of retained earnings, recall that Big Dog has been in business for one month in which \$2,200 of net income was reported. Additionally, \$200 of dividends were distributed, so these are subtracted from retained earnings. Big Dog's retained earnings were therefore \$2,000 at January 31, 2015 as shown in the statement of changes in equity below.

Stateme	Dog Carworks nt of Changes ith Ended Jan	•	The heading shows the name of the entity, the type of financial statement, and the period-in-time date.
	Share	Retained	Total
	Capital	Earnings	Equity
Opening balance	\$-0-	\$-0-	\$-0-
Shares issued	10,000		10,000
Net income		2,200	2,200
Dividends		(200)	(200)
Ending balance	\$10,000	\$2,000	\$12,000
These totals are transferred to the balance sheet at January 31, 2015.			

To demonstrate how retained earnings would appear in the next accounting period, let's assume that Big Dog reported a net income of \$5,000 for February, 2015 and dividends of \$1,000 were given to the shareholder. Based on this information, retained earnings at the end of February would be \$6,000, calculated as the \$2,000 January 31 balance plus the \$5,000 February net income less the \$1,000 February dividend. The balance in retained earnings continues to change over time because of additional net incomes/losses and dividends.



An exploration is available on the Lyryx site. Log into your Lyryx course to run Statement of Changes in Equity.

#### The Balance Sheet

The **balance sheet**, or **statement of financial position**, shows a business's assets, liabilities, and equity at a point in time. The balance sheet of Big Dog Carworks Corp. at January 31, 2015 is shown below.

		Big Dog Carworks Corp. Balance Sheet At January 31, 2015	The heading shows the name of the entity, the type of financial statement, and the point-in-time date.
Assets		Li	abilities
Cash	\$ 3,700	Bank Loan	\$ 6,000
Accounts receivable	2,000	Accounts payable	700
Prepaid insurance	2,400	Unearned revenue	400
Equipment	3,000	Total liabilities	\$ 7,100
Truck	8,000		
			Equity
		Share capital	\$10,000
		Retained earnings	2,000
		Total equity	12,000
Total assets	\$19,100	Total liabilities and e	quity \$19,100
		Total assets (\$19,10 always equal Total (\$7,100) plus Equity	liabilities

#### What Is an Asset?

**Assets** are economic resources that provide future benefits to the business. Examples include cash, accounts receivable, prepaid expenses, equipment, and trucks. **Cash** is coins and currency, usually held in a bank account, and is a financial resource with future benefit because of its purchasing power. **Accounts receivable** represent amounts to be collected in cash in the future for goods sold or services provided to customers on credit. **Prepaid expenses** are assets that are paid in cash in advance and have benefits that apply over future periods. For example, a one-year insurance policy purchased for cash on January 1, 2015 will provide a benefit until December 31, 2015 so is a prepaid asset. The equipment and truck were purchased on January 1, 2015 and will provide benefits for 2015 and beyond so are assets.

#### What Is a Liability?

A **liability** is an obligation to pay an asset in the future. For example, Big Dog's bank loan represents an obligation to repay cash in the future to the bank. **Accounts payable** are obligations to pay a creditor for goods purchased or services rendered. A **creditor** owns the right to receive payment from an individual or business. **Unearned revenue** represents an advance payment of cash from a customer for Big Dog's services or products to be provided in the future. For example, Big Dog collected cash from a customer in advance for a repair to be done in the future.



An exploration is available on the Lyryx site. Log into your Lyryx course to run Balance Sheet.

#### What Is Equity?

**Equity** represents the net assets owned by the owners (the shareholders). **Net assets** are assets minus liabilities. For example, in Big Dog's January 31 balance sheet, net assets are \$12,000, calculated as total assets of \$19,100 minus total liabilities of \$7,100. This means that although there are \$19,100 of assets, only \$12,000 are owned by the shareholders and the balance, \$7,100, are financed by debt. Notice that net assets and total equity are the same value; both are \$12,000. Equity consists of share capital and retained earnings. Share capital represents how much the shareholders have invested in the business. Retained earnings is the sum of all net incomes earned by a corporation over its life, less any dividends distributed to shareholders.

In summary, the balance sheet is represented by the equation: Assets = Liabilities + Equity. Assets are the investments held by a business. The liabilities and equity explain how the assets have been financed, or funded. Assets can be financed through liabilities, also known as **debt**, or equity. Equity represents amounts that are owned by the owners, the shareholders, and consists of share capital and retained earnings. Investments made by shareholders, namely share capital, are used to finance assets and/or pay down liabilities. Additionally, retained earnings, comprised of net income less any dividends, also represent a source of financing.



An exploration is available on the Lyryx site. Log into your Lyryx course to run Account Types.

#### The Statement of Cash Flows (SCF)

Cash is an asset reported on the balance sheet. Ensuring there is sufficient cash to pay expenses and liabilities as they come due is a critical business activity. The **statement of cash flows (SCF)** explains how the balance in cash changed over a period of time by detailing the sources (inflows) and uses (outflows) of cash by type of activity: operating, investing, and financing, as these are the three types of activities a business engages in. **Operating activities** are the day-to-day processes involved in selling products and/or services to generate net income. Examples of operating activities include the purchase and use of supplies, paying employees, fuelling equipment, and renting space for the business. **Investing activities** are the buying of assets needed to generate revenues. For example, when an airline purchases airplanes, it is investing in assets required to help it generate revenue. **Financing activities** are the raising of money needed to invest in assets. Financing can involve issuing share capital (getting money from the owners known as shareholders) or borrowing. Figure 1.2 summarizes the interrelationships among the three types of business activities.

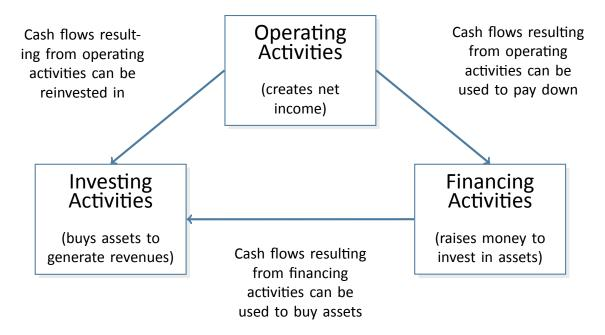


Figure 1.2: Relationships Among the Three Types of Business Activities

The statement of cash flows for Big Dog is shown below.

Big Dog Carworks Corp. Statement of Cash Flows For the Month Ended January 31, 2015	The heading shows the name of the en- tity, the type of finan- cial statement, and the <u>period-in-time</u> date.
Operating activities:	
Net income \$2,200	)
Adjustments:	
Increase in unearned revenues 400	
Increase in accounts payable 700	
Increase in prepaid insurance (2,400)	
Increase in accounts receivable (2,000)	
Net cash used by operating activities	\$(1,100)
Investing activities:	
Purchase of equipment \$(3,000)	
Purchase of truck (3,000)	
Net cash used by investing activities	(6,000)
Financing activities:	
Issued shares \$10,000	)
Borrowed from bank 3,000	)
Payment on bank loan (2,000)	
Paid dividends (200)	
Net cash provided by financing activities	10,800
Net increase in cash	3,700
Cash balance, January 1	-0-
Cash balance, January 31	\$3,700
This agrees with the Cash amount shown on the Balance Sheet at January 31, 2015.	

The statement of cash flows is useful because cash is one of the most important assets of a corporation. Information about expected future cash flows are therefore important for decision makers. For instance, Big Dog's bank manager needs to determine whether the remaining \$6,000 loan can be repaid, and also whether or not to grant a new loan to the corporation if requested. The statement of cash flows helps inform those who make these decisions.

#### **Notes to the Financial Statements**

An essential part of financial statements are the notes that accompany them. These notes are generally located at the end of a set of financial statements. The notes provide greater detail about various amounts shown in the financial statements, or provide non-quantitative information that is useful to users. For example, a note may indicate the estimated useful lives of long-lived assets, or loan repayment terms. Examples of note disclosures will be provided later.



An exploration is available on the Lyryx site. Log into your Lyryx course to run Communicating Through Financial Statements.

# **1.5 Transaction Analysis and Double-entry Accounting**

LO5 – Analyze							
transa	actions						
by	using	the					
accounting							
equation.							

The **accounting equation** is foundational to accounting. It shows that the total assets of a business must always equal the total claims against those assets by creditors and owners. The equation is expressed as:

ASSETS	=	LIABILITIES	+	EQUITY
(economic resources		(creditors' claims		(owners' claims
owned by an entity)		on assets)		on assets)

When financial transactions are recorded, combined effects on assets, liabilities, and equity are always exactly offsetting. This is the reason that the balance sheet always balances.

Each economic exchange is referred to as a **financial transaction** — for example, when an organization exchanges cash for land and buildings. Incurring a liability in return for an asset is also a financial transaction. Instead of paying cash for land and buildings, an organization may borrow money from a financial institution. The company must repay this with cash payments in the future. The accounting equation provides a system for processing and summarizing these sorts of transactions.

Accountants view financial transactions as economic events that change components within the accounting equation. These changes are usually triggered by information contained in **source documents** (such as sales invoices and bills from creditors) that can be verified for accuracy.

The accounting equation can be expanded to include all the items listed on the Balance Sheet of Big Dog at January 31, 2015, as follows:

ASSETS =		LIABILITIE	S ·	+ E	QUITY
Cash + Accounts + Prepaid + Equipment + Truck =	Bank + /	Accounts +	Unearned ·	+ Share	+ Retained
Receivable Insurance	Loan	Payable	Revenue	Capita	Earnings

If one item within the accounting equation is changed, then another item must also be changed to balance it. In this way, the equality of the equation is maintained. For example, if there is an increase in an asset account, then there must be a decrease in another asset or a corresponding increase in a liability or equity account. This equality is the essence of *double-entry accounting*.

The equation itself always remains in balance after each transaction. The operation of doubleentry accounting is illustrated in the following section, which shows 10 transactions of Big Dog Carworks Corp. for January 2015.

	Effect on the Accounting Equation						Equation
Transaction							
Number	Date	Description of Transaction	ASSETS	=	LIABILITIES	+	EQUITY
1	Jan.1	Big Dog Carworks Corp. issued					
		1,000 shares to Bob Baldwin, the					
		owner or shareholder, for \$10,000					
		cash. The asset Cash is increased while					
		the equity item Share Capital is also					
		increased. The impact on the equa-					
		tion is:					
		CASH	+10,000				10.000
2	lan 2	SHARE CAPITAL ····· Big Dog Carworks Corp. borrowed				**	+10,000
2	Jan.2	\$3,000 from the bank and de-					
		posited the cash into the business's					
		bank account.					
		The asset <u>Cash</u> is increased and the					
		liability Bank Loan is also increased.					
		The impact on the equation is: CASH	<b>T3 000</b>				
		BANK LOAN ······			·> +3.000		
3	Jan.2	The corporation purchased \$3,000			, ,,,,,,,,,,,,,,,,,,,,,,,,,,,,,,,,,,,,,		
		of equipment for cash.					
		There is an increase of the asset					
		Equipment and a decrease to an-					
		other asset, <u>Cash</u> . The impact on					
		the equation is:	<b>T3 000</b>				
		EQUIPMENT	-3.000				
4	Jan.2	The corporation purchased a tow	0,000				
		truck for \$8,000, paying \$3,000					
		cash and incurring an additional					
		bank loan for the balance. The asset Cash is decreased while					
		the asset Truck is increased and the					
		liability Bank Loan is also increased.					
		The impact on the equation is:					
		CASH ————————————————————————————————————	-3,000				
			+8,000				
		BANK LOAN ·····			·> +5,000		

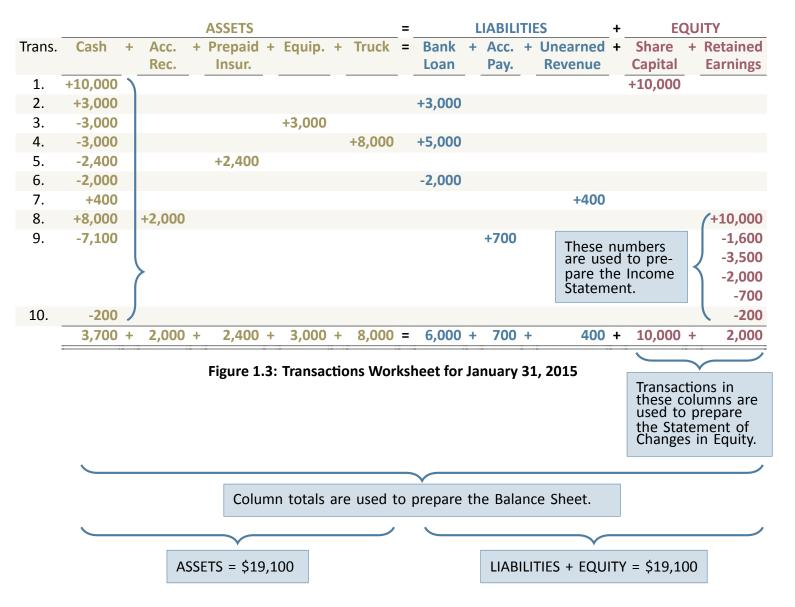
Transaction							1
Number	Date	Description of Transaction	ASSETS	=	LIABILITIES	+	EQUITY
5	Jan.5	-				-	
		for a one-year insurance policy, ef-					
		fective January 1.					
		Here the asset Prepaid Insurance is					
		increased and the asset Cash is de-					
		creased. The impact on the equa-					
		tion is: PREPAID INSURANCE					
		Since the one-year period will not	,				
		be fully used at January 31 when					
		financial statements are prepared,					
		the insurance cost is considered to					
		be an asset at the payment date.					
		The transaction does not affect lia-					
6	Jan.10	bilities or equity. The corporation paid \$2,000 cash to					
		the bank to reduce the loan out-					
		standing. The asset <u>Cash</u> is decreased and					
		there is a decrease in the liability					
		Bank Loan. The impact on the equa-					
		tion is: BANK LOAN			·> -2,000		
			-2,000		-7 -2,000		
7	Jan.15	The corporation received \$400 as	_,				
		an advance payment from a cus-					
		tomer for services to be performed					
		in the future. The asset Cash is increased by \$400					
		and a liability, Unearned Revenue,					
		is also increased since the revenue					
		has not been earned as of January					
		15. It will be earned when the					
		work is performed in the future. At					
		January 31, these amounts are re-					
		payable to customers if the work is					
		not done (and thus a liability). The					
		impact on the equation is:	+400				
		UNEARNED REVENUE ······			> +400		

#### Effect on the Accounting Equation

Transaction			Lincero			6	Equation
Number	Date	Description of Transaction	ASSETS	=	LIABILITIES	+	FOUITY
8		Automobile repairs of \$10,000				•	
Ũ	5411120	were made for a customer; \$8,000					
		of repairs were paid in cash and					
		\$2,000 of repairs will be paid in the					
		future.					
		Cash and Accounts Receivable as-					
		sets of the corporation increase.					
		The repairs are a revenue; rev-					
		enue causes an increase in net in-					
		come and an increase in net income					
		causes an increase in equity. The					
		impact on the equation is:	+8,000				
		ACCOUNTS RECEIVABLE $\longrightarrow$					
		REPAIR REVENUE				••>	+10,000
		This activity increases assets and					ŕ
9	Jan.31	net income. The corporation paid operating ex-					
		penses for the month as follows:					
		\$1,600 for rent; \$3,500 for salaries;					
		and \$2,000 for supplies expense.					
		The \$700 for truck operating ex-					
		penses (e.g., oil, gas) was on credit. There is a decrease in the asset					
		Cash. Expenses cause net income					
		to decrease and a decrease in net					
		income causes equity to decrease.					
		There is an increase in the liability					
		Accounts Payable. The impact on					
		the equation is: RENT EXPENSE					
		SALARIES EXPENSE ······					
		SUPPLIES EXPENSE					
		TRUCK OPERATING EXPENSE		••••		••••	·≻ -700
		CASH					
10	lan 31	Dividends of \$200 were paid in cash			+700		
10	Janist	to the only shareholder, Bob Bald-					
		win. Dividends cause retained earnings					
		to decrease. A decrease in retained					
		earnings will decrease equity. The					
		impact on the equation is:					
		DIVIDENDS ······				••••	→ -200
		CASH ———	→ -200				

Effect on the Accounting Equation

These various transactions can be recorded in the expanded accounting equation as shown below:



Transactions summary:

- 1. Issued share capital for \$10,000 cash.
- 2. Received a bank loan for \$3,000.
- 3. Purchased equipment for \$3,000 cash.
- 4. Purchased a truck for \$8,000; paid \$3,000 cash and incurred a bank loan for the balance.
- 5. Paid \$2,400 for a comprehensive one-year insurance policy effective January 1.
- 6. Paid \$2,000 cash to reduce the bank loan.
- 7. Received \$400 as an advance payment for repair services to be provided over the next two months as follows: \$300 for February, \$100 for March.
- 8. Performed repairs for \$8,000 cash and \$2,000 on credit.
- 9. Paid a total of \$7,100 for operating expenses incurred during the month; also incurred an expense on account for \$700.
- 10. Dividends of \$200 were paid in cash to the only shareholder, Bob Baldwin.

The transactions summarized in Figure 1.3 were used to prepare the financial statements described earlier, and reproduced in Figure 1.4 below.

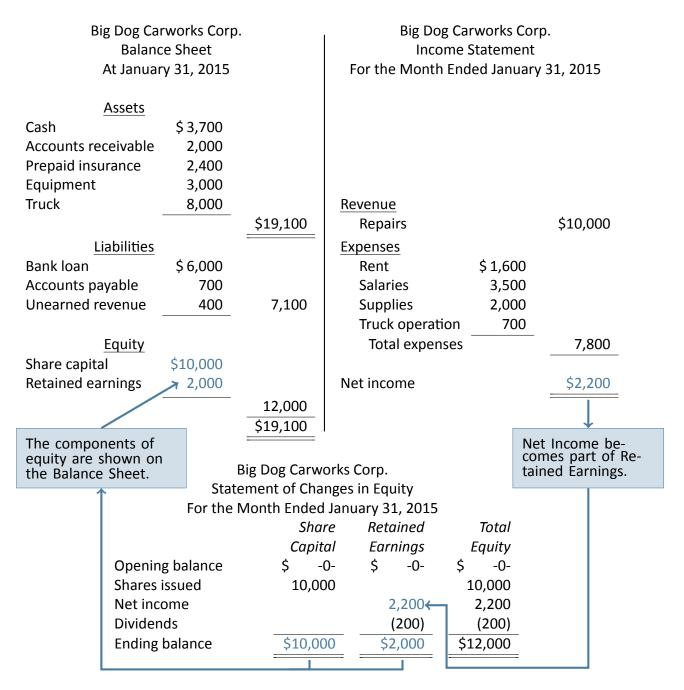


Figure 1.4: Financial Statements of Big Dog Carworks Corp.

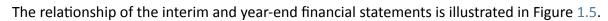
#### **Accounting Time Periods**

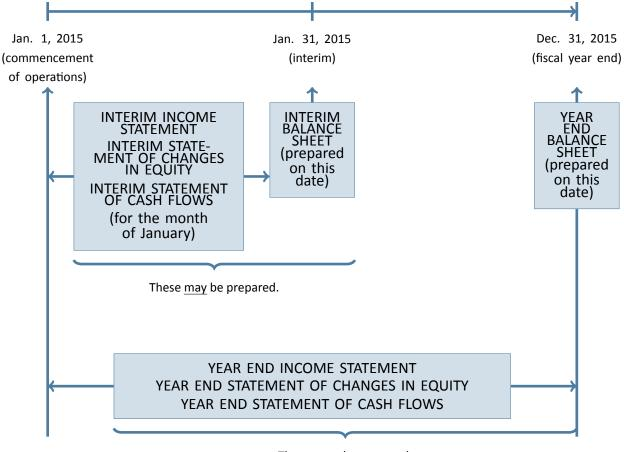
Financial statements are prepared at regular intervals — usually monthly or quarterly — and at the end of each 12-month period. This 12-month period is called the **fiscal year**. The timing of the financial statements is determined by the needs of management and other users of the financial statements. For instance, financial statements may also be required by outside parties, such as bankers and shareholders. However, accounting information must possess the qualitative

characteristic of timeliness — it must be available to decision makers in time to be useful — which is typically a minimum of once every 12 months.

Accounting reports, called the *annual financial statements*, are prepared at the end of each 12month period, which is known as the **year-end** of the entity. Some companies' year-ends do not follow the calendar year (year ending December 31). This may be done so that the fiscal year coincides with their *natural year*. A **natural year** ends when business operations are at a low point. For example, a ski resort may have a fiscal year ending in late spring or early summer when business operations have ceased for the season.

Corporations listed on **stock exchanges** are generally required to prepare **interim financial state-ments**, usually every three months, primarily for the use of shareholders or creditors. Because these types of corporations are large and usually have many owners, users require more up-to-date financial information.





These <u>must</u> be prepared.

Figure 1.5: Relationship of Interim and Year-end Financial Statements



An exploration is available on the Lyryx site. Log into your Lyryx course to run Accounting Equation.

## **Summary of Chapter 1 Learning Objectives**

#### LO1 – Define accounting.

Accounting is the process of identifying, measuring, recording, and communicating an organization's economic activities to users for decision making. Internal users work for the organization while external users do not. Managerial accounting serves the decision-making needs of internal users. Financial accounting focuses on external reporting to meet the needs of external users.

#### LO2 – Identify and describe the forms of business organization.

The three forms of business organizations are a proprietorship, partnership, and corporation.

The following chart summarizes the key characteristics of each form of business organization.

Characteristic	Proprietorship	Partnership	Corporation
Separate legal entity	No	No	Yes
Business income is taxed as part of the business	No <sup>3</sup>	No <sup>4</sup>	Yes
Unlimited liability	Yes	Yes	No
One owner permitted	Yes	No	Yes⁵
Board of Directors	No	No	Yes

#### LO3 – Identify and explain the Generally Accepted Accounting Principles (GAAP).

GAAP followed in Canada by PAEs (Publicly Accountable Enterprises) are based on IFRS (International Financial Reporting Standards). PEs (Private Enterprises) follow GAAP based on ASPE (Accounting Standards for Private Enterprises), a less onerous set of GAAP maintained by the AcSB (Accounting Standards Board). GAAP have qualitative characteristics (relevance, faithful representation, comparability, verifiability, timeliness, and understandability) and principles (business entity, consistency, cost, full disclosure, going concern, matching, materiality, monetary unit, and recognition).

<sup>&</sup>lt;sup>3</sup>Business income is added to the owner's personal income and the owner pays tax on the sum of the two.

<sup>&</sup>lt;sup>4</sup>Business income is added to the owner's personal income and the owner pays tax on the sum of the two. <sup>5</sup>A corporation can have one or more owners.

#### LO4 – Identify, explain, and prepare the financial statements.

The four financial statements are: income statement, statement of changes in equity, balance sheet, and statement of cash flows. The income statement reports financial performance by detailing revenues less expenses to arrive at net income/loss for the period. The statement of changes in equity shows the changes during the period to each of the components of equity: share capital and retained earnings. The balance sheet identifies financial position at a point in time by listing assets, liabilities, and equity. Finally, the statement of cash flows details the sources and uses of cash during the period based on the three business activities: operating, investing, and financing.

#### LO5 – Analyze transactions by using the accounting equation.

The accounting equation, A = L + E, describes the asset investments (the left side of the equation) and the liabilities and equity that financed the assets (the right side of the equation). The accounting equation provides a system for processing and summarizing financial transactions resulting from a business's activities. A financial transaction is an economic exchange between two parties that impacts the accounting equation. The equation must always balance.

## **Discussion Questions**

- 1. What are generally accepted accounting principles (GAAP)?
- 2. When is revenue recognised?
- 3. How does the matching concept more accurately determine the Net Income of a business?
- 4. What are the qualities that accounting information is expected to have? What are the limitations on the disclosure of useful accounting information?
- 5. What are assets?
- 6. To what do the terms *liability* and *equity* refer?
- 7. Explain the term *financial transaction*. Include an example of a financial transaction as part of your explanation.
- 8. Identify the three forms of business organization.
- 9. What is the business entity concept of accounting? Why is it important?
- 10. What is the general purpose of financial statements? Name the four financial statements?

- 11. Each financial statement has a title that consists of the name of the financial statement, the name of the business, and a date line. How is the date line on each of the four financial statements the same or different?
- 12. What is the purpose of an income statement? a balance sheet? How do they interrelate?
- 13. Define the terms *revenue* and *expense*.
- 14. What is net income? What information does it convey?
- 15. What is the purpose of a statement of changes in equity? a statement of cash flows?
- 16. Why are financial statements prepared at regular intervals? Who are the users of these statements?
- 17. What is the accounting equation?
- 18. Explain double-entry accounting.
- 19. What is a year-end? How does the timing of year-end financial statements differ from that of interim financial statements?
- 20. How does a fiscal year differ from a calendar year?

### Exercises

#### EXERCISE 1–1 (LO1,2,3) Matching

Ethics	Managerial accounting
Financial accounting	Partnership
International Financial Reporting Standards	Separate legal entity
Limited liability	Unlimited liability

**Required**: Match each term in the above alphabetized list to the corresponding description below.

- **a.** The owners pay tax on the business's net income.
- **b.** Accounting standards followed by PAEs in Canada.
- **c.** Rules that guide us in interpreting right from wrong.
- **d.** Accounting aimed at communicating information to external users.
- e. Accounting aimed at communicating information to internal users.
- **f.** The business is distinct from its owners.
- **g.** The owner(s) are not responsible for the debts of the business.
- **h.** If the business is unable to pay its debts, the owner(s) are responsible.

#### EXERCISE 1–2 (LO3) Accounting Principles

Business entity	Full disclosure	Materiality
Consistency	Going concern	Monetary unit
Cost	Matching	Recognition

**Required**: Identify whether each of the following situations represents a violation or a correct application of GAAP, and which principle is relevant in each instance.

- **a.** A small storage shed was purchased from a home supply store at a discount sale price of \$5,000 cash. The clerk recorded the asset at \$6,000, which was the regular price.
- **b.** One of the business partners of a small architect firm continually charges the processing of his family vacation photos to the business firm.
- **c.** An owner of a small engineering business, operating as a proprietorship from his home office, also paints and sells watercolour paintings in his spare time. He combines all the transactions in one set of books.
- **d.** ABS Consulting received cash of \$6,000 from a new customer for consulting services that ABS is to provide over the next six months. The transaction was recorded as a credit to revenue.
- e. Tyler Tires, purchased a shop tool for cash of \$20 to replace the one that had broken earlier that day. The tool would be useful for several years, but the transaction was recorded as a debit to shop supplies expense instead of to shop equipment (asset).
- **f.** Embassy Lighting, a small company operating in Canada, sold some merchandise to a customer in California and deposited cash of \$5,000 US. The bookkeeper recorded it as a credit to revenue of \$7,250 CAD, which was the Canadian equivalent currency at that time.
- **g.** An owner of a small car repair shop purchased shop supplies for cash of \$2,200, which will be used over the next six months. The transaction was recorded as a debit to shop supplies (asset) and will be expensed as they are used.
- **h.** At the end of each year, a business owner looks at his estimated net income for the year and decides which depreciation method he will use in an effort to reduce his business income taxes to the lowest amount possible.
- i. XYZ is in deep financial trouble and recently was able to obtain some badly needed cash from an investor who was interested in becoming an equity partner. However, a few days ago, the investor unexpectedly changed the terms of his cash investment in XYZ company from the proposed equity partnership to a long-term loan. XYZ does not disclose this to their bank, who they recently applied to for an increase in their overdraft line-of-credit.

EXER	CISE 1–3	(LO4)	Calculating Missing Amo		Amounts
	Assets	=	Liabilities	+	Equity
a.	50,000	=	20,000	+	?
b.	10,000	=	?	+	1,000
c.	?	=	15,000	+	80,000

**Required**: Calculate the missing amounts in **a**, **b**, and **c** above. Additionally, answer each of the questions in **d** and **e** below.

**d.** Assets are financed by debt and equity. The greatest percentage of debt financing is reflected in **a**, **b**, or **c**?

e. The greatest percentage of equity financing is reflected in a, b, or c?

#### EXERCISE 1–4 (LO4) Calculating Missing Amounts

**Required**: Calculate the missing amounts for companies A to E.

	A	В	С	D	Ε
Cash	\$3,000	\$1,000	\$?	\$6 <i>,</i> 000	\$2 <i>,</i> 500
Equipment	8,000	6,000	4,000	7,000	?
Accounts Payable	4,000	?	1,500	3,000	4,500
Share Capital	2,000	3,000	3,000	4,000	500
Retained Earnings	?	1,000	500	?	1,000

#### EXERCISE 1–5 (LO4) Calculating Missing Amounts

	Assets	=	Liabilities	+	Equity
Balance, Jan. 1, 2015	\$50,000		\$40,000		?
Balance, Dec. 31, 2015	40,000		20,000		?

**Required**: Using the information above, calculate net income under each of the following assumptions.

- **a.** During 2015, no share capital was issued and no dividends were declared.
- **b.** During 2015, no share capital was issued and dividends of \$5,000 were declared.

- c. During 2015, share capital of \$12,000 was issued and no dividends were declared.
- d. During 2015, share capital of \$8,000 was issued and \$12,000 of dividends were declared.

#### EXERCISE 1–6 (LO4) Identifying Assets, Liabilities, Equity Items

Ι.

m.

о.

p.

q.

**Required**: Indicate whether each of the following is an asset (A), liability (L), or an equity (E) item.

Retained Earnings

Interest Expense

Prepaid Insurance

- **a.** Accounts Payable
- Dividends k. Interest Receivable
- **b.** Accounts Receivable
- Bank Loan Payable c. d. Building
- Interest Revenue n. Interest Payable

- Cash e.
- f. Share Capital
- g. Loan Payable
- **h.** Office Supplies
- i. Prepaid Insurance
- j. Utilities Expense
- Insurance Expense r. Insurance Revenue s.
- Machinery t.

#### EXERCISE 1–7 (LO4) **Calculating Financial Statement Components**

The following information is taken from the records of Jasper Inc. at January 31, 2015, after its first month of operations. Assume no dividends were declared in January.

Cash	\$33,000	Equipment	\$30,000
Accounts Receivable	82,000	Bank Loan	15,000
Unused Supplies	2,000	Accounts Payable	27,000
Land	25,000	Share Capital	?
Building	70,000	Net Income	40,000

#### Required:

- a. Calculate total assets.
- **b.** Calculate total liabilities.
- c. Calculate share capital.
- d. Calculate retained earnings.
- e. Calculate total equity.

EXERCISE 1–8	(LO4)	Net Income, Shares Issued
--------------	-------	---------------------------

Accounts Receivable	\$4,000	Miscellaneous Expense	\$ 2,500
Accounts Payable	5,000	Office Supplies Expense	1,000
Cash	1,000	Service Revenue	20,000
Equipment	8,000	Share Capital	?
Insurance Expense	1,500	Wages Expense	9,000

**Required**: Using the alphabetized information above for EDW Inc. after its first month of operations, complete the income statement, statement of changes in equity, and balance sheet using the templates provided below.

EDW Inc. Income Stater Month Ended Marc Revenues Service Revenue	ment	\$	Month	EDW Inc. ent of Change Ended March Share Capital	n 31, 2015 Retained Earnings	Total Equity
Expenses Wages Expense	\$		Opening Balance Shares Issued	\$	\$	\$
Miscellaneous Expense	Ŧ		Net Income			
Insurance Expense			Ending Balance	\$	\$	\$
Office Supplies Expense		<u> </u>				
Net Income		\$				
		EDW Balance March 3	e Sheet			
Assets			Liabili	ties		
Cash Accounts Receivable	\$	Acc	ounts Payable		\$	
Equipment			Equi			
		Ret	re Capital ained Earnings al Equity	\$	-	
Total Assets	\$		iabilities and Equity		\$	

#### EXERCISE 1–9 (LO4) Net Income, Dividends

Accounts Receivable	\$17,000	Machinery	\$14,000
Accounts Payable	3,000	Note Payable	18,000
Advertising Expense	5,000	Retained Earnings	6,000
Cash	9,000	Salaries Expense	64,000
Dividends	2,000	Service Revenue	81,000
Insurance Expense	7,000	Share Capital	10,000

**Required**: Algonquin Inc. began operations on August 1, 2013. After its second year, Algonquin Inc.'s accounting system showed the information above. During the second year, no additional shares were issued. Complete the income statement, statement of changes in equity, and balance sheet using the templates provided below.

Algonquin Inc. Income Statement Year Ended July 31, 20			Algonquin Ir nent of Change r Ended July 3	es in Equity	
Revenues Service Revenue Expenses	\$	Opening Balance	Share Capital \$ 10,000	Retained Earnings \$6,000	Total Equity \$ 16,000
Advertising Expense \$ Insurance Expense Salaries Expense		Net Income Dividends Ending Balance	\$	\$	\$
Net Income	\$			<u></u>	<u></u>
		Algonquin Inc. Balance Sheet July 31, 2015			
Assets			oilities		
Cash	\$	Accounts Payable	\$		
Accounts Receivable		Note Payable		— .	
Machinery		Total Liabilities		\$	
			juity		
		Share Capital Retained Earnings	\$		
		Total Equity			
Total Assets	\$	Total Liabilities and Equity		\$	
	_	-			

EXERCISE 1–10 (LO4) Net Income, Dividends, Shares Issued Vatch video

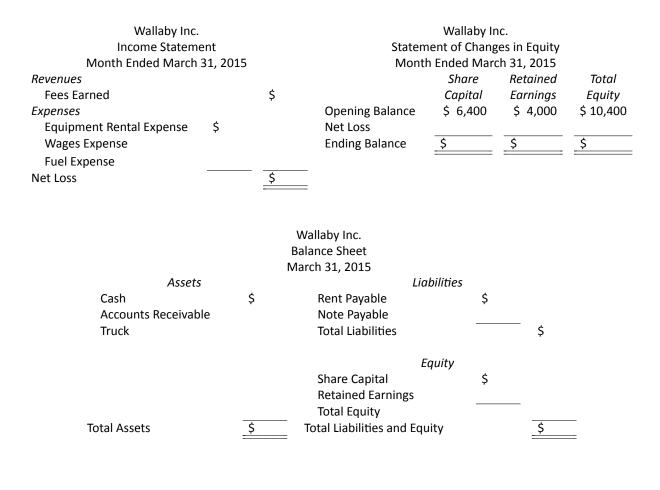
**Required**: Refer to EXERCISE 1-9. Use the same information EXCEPT assume that during the second year, additional shares were issued for cash of \$3,000. Complete the income statement, statement of changes in equity, and balance sheet using the templates provided below.

\$	Sta Opening Balance Shares Issued	tement of Chang	es in Equity	Total Equity \$
\$	Net Income Dividends Ending Balance	\$	\$	\$
Ba	lance Sheet ly 31, 2015			
		Ş		
	Total Liabilities		\$	
		Equity		
	Share Capital Retained Earnings	\$		
To		uity	\$	
	\$Alg Ba Ju	\$ Copening Balance Shares Issued Net Income Dividends Ending Balance Algonquin Inc. Balance Sheet July 31, 2015 Accounts Payable Note Payable Total Liabilities Share Capital Retained Earnings Total Equity	Statement of Change Year Ended July 3 Share         \$       Capital         Qpening Balance       \$         Shares Issued Net Income Dividends       \$         \$       Ending Balance         \$       Elabilities         Algonquin Inc.       Balance Sheet         July 31, 2015       Liabilities         Liabilities       Elabilities         Accounts Payable       \$         Total Liabilities       Equity         Share Capital       \$         Retained Earnings	\$       Capital       Earnings         \$       \$       \$

#### EXERCISE 1–11 (LO4) Net Loss

Accounts Receivable	\$1,600	Rent Payable	\$2,500
Cash	6,000	Retained Earnings	4,000
Equipment Rental Expense	9,400	Share Capital	6,400
Fees Earned	12,000	Truck	22,000
Fuel Expense	500	Wages Expense	3,400
Note Payable	18,000		

**Required**: Wallaby Inc. began operations on February 1, 2014. After its second month, Wallaby Inc.'s accounting system showed the information above. During the second month, no dividends were declared and no additional shares were issued. Complete the income statement, statement of changes in equity, and balance sheet using the templates provided below.



#### EXERCISE 1–12 (LO4) Correcting Financial Statements

A junior bookkeeper of Adams Ltd. prepared the following incorrect financial statements at the end of its first month of operations.

Adams Ltd.						
Income Statemer	nt					
For the Month Ended Janua	ary 31, 201	15				
Service Revenue		\$3,335				
Expenses						
Accounts Payable	\$300					
Land	1,000					
Miscellaneous Expenses	335	1,635				
Net Income		\$1,700				

Balance Sheet							
Assets		Liabilities and Equity					
Cash	\$1,000	Rent Expense	\$300				
Repairs Expense	500	Share Capital	3,000				
Salaries Expense	1,000	Retained Earnings	1,700				
Building	2,500						
	\$5,000		\$5,000				

**Required**: Prepare a corrected income statement, statement of changes in equity, and balance sheet.

#### EXERCISE 1–13 (LO4) Income Statement

Below are the December 31, 2015, year-end accounts balances for Mitch's Architects Ltd. This is the business's second year of operations.

Cash	\$23,000	Share capital	\$ 30,400
Accounts receivable	24,000	Retained earnings	5,000
Office supplies inventory	2,000	Consulting fees earned	150,000
Prepaid insurance	7,000	Office rent expense	60,000
Truck	40,000	Salaries and benefits expense	40,000
Office equipment	15,000	Utilities expense	12,000
Accounts payable	30,000	Insurance expense	5,000
Unearned consulting fees	15,000	Supplies and postage expense	2,400

Additional information:

- **a.** Included in the share capital account balance was an additional \$10,000 of shares issued during the current year just ended.
- **b.** Included in the retained earnings account balance was dividends paid to the shareholders of \$1,000 during the current year just ended.

**Required**: Use these accounts to prepare an income statement similar to the example illustrated in Section 1.4.

**Required**: Using the data in EXERCISE 1–13, prepare a statement of changes in equity similar to the example illustrated in Section 1.4.

#### EXERCISE 1–15 (LO4) Balance Sheet

**Required**: Using the data in EXERCISE 1–13, prepare a balance sheet similar to the example illustrated in Section 1.4.

#### EXERCISE 1–16 (LO4) Financial Statements with Errors

Below are the May 31, 2015, year-end financial statements for Gillespie Corp., prepared by a summer student. There were no share capital transactions in the year just ended.

Gillespie Corp. Income Statement For the Year Ended May 31, 2015

#### Revenues

Service revenue	\$382,000
Unearned service revenue	25,000
Rent revenue	90,000
Expenses	
Warehouse rent expense	100,000
Prepaid advertising	17,000
Salaries and benefits expense	110,000
Dividends	10,000
Utilities expense	42,000
Insurance expense	15,000
Shop supplies expense	6,000
Net income	\$197,000

Gillespie Corp.						
Statement of Changes in Equity						
At May 31, 2015						

	Share	Retained	Total
	Capital	Earnings	Equity
Opening balance	\$5 <i>,</i> 000	\$140,000	\$145,000
Net income		197,000	197,000
Ending balance	\$5,000	\$337,000	\$342,000

#### Gillespie Corp. Balance Sheet For the Year Ended May 31, 2015

Assets		Liabilities		
Cash	\$ 50,000	Accounts payable	\$130,000	
Accounts receivable	85,000			
Office equipment	45,000	Total liabilities		\$130,000
Building	240,000	Equity		
Shop supplies	52,000	Share capital	\$ 5,000	
		Retained earnings	337,000	
		Total equity		342,000
Total assets	\$472,000	Total liabilities and equity		\$472,000

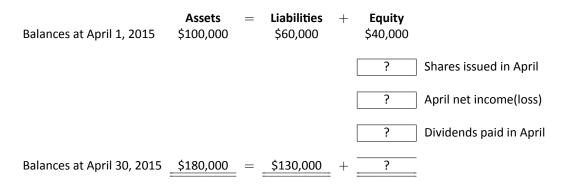
**Required**: Using the data above, prepare a corrected set of financial statements similar to the examples illustrated in Section 1.4.

#### EXERCISE 1–17 (LO4) Determining Missing Financial Information

**Required**: Complete the following calculations for each individual company:

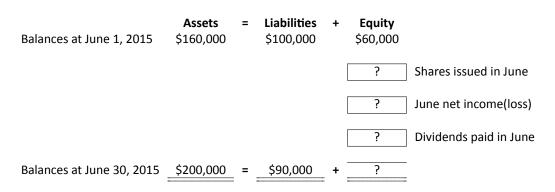
- **a.** If ColourMePink Ltd. has a retained earnings opening balance of \$50,000 at the beginning of the year, and an ending balance of \$40,000 at the end of the year, what would be the net income/loss, if dividends paid were \$20,000?
- b. If ForksAndSpoons Ltd. has net income of \$150,000, dividends paid of \$40,000 and a retained earnings ending balance of \$130,000, what would be the retained earnings opening balance?
- **c.** If CupsAndSaucers Ltd. has a retained earnings opening balance of \$75,000 at the beginning of the year, and an ending balance of \$40,000 at the end of the year, what would be the dividends paid, if the net loss was \$35,000?

#### EXERCISE 1–18 (LO4,5) Equity – What Causes it to Change



**Required**: Using the information provided above, calculate the net income or net loss realized during April under each of the following independent assumptions.

- **a.** No shares were issued in April and no dividends were paid.
- **b.** \$50,000 of shares were issued in April and no dividends were paid.
- c. No shares were issued in April and \$4,000 of dividends were paid in April.



#### EXERCISE 1–19 (LO4,5) Equity – What Causes it to Change

**Required**: Using the information provided above, calculate the dividends paid in June under each of the following independent assumptions.

- **a.** In June no shares were issued and a \$70,000 net income was earned.
- **b.** \$40,000 of shares were issued in June and a \$90,000 net income was earned.
- c. In June \$130,000 of shares were issued and an \$80,000 net loss was realized.

#### EXERCISE 1–20 (LO5) Impact of Transactions on the Accounting Equation

The following list shows the various ways in which the accounting equation might be affected by financial transactions.

	Assets	=	Liabilities	+	Equity
1.	(+)				(+)
2.	(+)		(+)		
3.	(+)(-)				
4.	(-)				(-)
5.	(-)		(-)		
6.			(+)		(-)
7.			(-)		(+)
8.			(+)(-)		
9.					(+)(-)

**Required**: Match one of the above to each of the following financial transactions. If the description below does not represent a financial transaction, indicate 'NT' for 'No Transaction'. The first one is done as an example.

а.	3	Purchased a truck for cash.
b		Issued share capital for cash.
с.		Incurred a bank loan as payment for equipment.
d		Made a deposit for electricity service to be provided to the company in the
		future.
e.		Paid rent expense.
f		Signed a new union contract that provides for increased wages in the future.
g		Wrote a letter of complaint to the prime minister about a mail strike and hired
		a messenger service to deliver letters
h.		Received a collect telegram from the prime minister; paid the messenger.
i		Billed customers for services performed.
j		Made a cash payment to satisfy an outstanding obligation.
k		Received a payment of cash in satisfaction of an amount owed by a customer.
I		Collected cash from a customer for services rendered.
m		Paid cash for truck operation expenses.
n		Made a monthly payment on the bank loan; this payment included a payment
		on part of the loan and also an amount of interest expense. ( <i>Hint</i> : This
		transaction affects more than two parts of the accounting equation.)
о.		Issued shares in the company to pay off a loan.

## Problems

#### PROBLEM 1–1 (LO4,5) Preparing Financial Statements

Following are the asset, liability, and equity items of Dumont Inc. at January 31, 2015, after its first month of operations.

ASSETS		=	LIABILITIES		+	EQUITY	
Cash	\$1,300		Bank Loan	\$8,000	_	Share Capital	\$2,000
Accounts Receivable	2,400		Accounts Payable	1,000	_	Service Revenue	7,500
Prepaid Expenses	550				_	Advertising Expense	500
Unused Supplies	750					Commissions Expense	720
Truck	9,000					Insurance Expense	50
						Interest Expense	80
						Rent Expense	400
						Supplies Expense	100
						Telephone Expense	150
						Wages Expense	2,500

#### Required:

- 1. Prepare an income statement and statement of changes in equity for Dumont's first month ended January 31, 2015.
- 2. Prepare a balance sheet at January 31, 2015.

#### PROBLEM 1–2 (LO4) Preparing Financial Statements

Laberge Sheathing Inc. began operations on January 1, 2015. The office manager, inexperienced in accounting, prepared the following statement for the business's most recent month ended August 31, 2015.

Laberge Sheathing Inc.								
Financial Statement								
Month Ended August 31, 2015								
\$400	Accounts Payable	\$7 <i>,</i> 800						
3,800	Share Capital	3,200						
100	Service Revenue	2,000						
8,700	<b>Retained Earnings</b>	4,000						
300								
500								
475								
125								
2,600								
\$17,000		\$17,000						
	Financial Sta nth Ended Au \$400 3,800 100 8,700 300 500 475 125 2,600	Financial Statement nth Ended August 31, 2015 \$400 Accounts Payable 3,800 Share Capital 100 Service Revenue 8,700 Retained Earnings 300 500 475 125 2,600						

#### Required:

- 1. Prepare an income statement and statement of changes in equity for the month ended August 31, 2015, and a balance sheet at August 31, 2015. No shares were issued in August.
- 2. Using the information from the balance sheet completed in Part 1, calculate the percentage of assets financed by equity.

## PROBLEM 1–3 (LO5) Transaction Analysis 🕨 Watch video

The following transactions of Larson Services Inc. occurred during August 2015, its first month of operations.

- Aug. 1 Issued share capital for \$3,000 cash
  - 1 Borrowed \$10,000 cash from the bank
  - 1 Paid \$8,000 cash for a used truck
  - 3 Signed a contract with a customer to do a \$15,000 job beginning in November
  - 4 Paid \$600 for a one-year truck insurance policy effective August 1
  - 5 Collected fees of \$2,000 for work to be performed in September
  - 7 Billed a client \$5,000 for services performed today
  - 9 Paid \$250 for supplies purchased and used today
  - 12 Purchased \$500 of supplies on credit
  - 15 Collected \$1,000 of the amount billed August 7
  - 16 Paid \$200 for advertising in The News that ran the first two weeks of August
  - 20 Paid \$250 of the amount owing regarding the credit purchase of August 12
  - 25 Paid the following expenses: rent for August, \$350; salaries, \$2,150; telephone, \$50; truck operation, \$250
  - 28 Called clients for payment of the balances owing from August 7
  - 31 Billed a client \$6,000 for services performed today
  - 31 \$500 of the amount collected on August 5 has been earned as of today

#### Required:

1. Create a table like the one below by copying the headings shown.

ASSETS		=	LIABILITIES			+	EQUITY			
Acct.	Ppd.	Unused		Bar	k	Acct.	Unearned	_	Share	Retained
Cash + Rec. +	<b>Exp.</b> +	Supplies	+ Truck	= Loa	<u>n</u> +	Pay.	+ Revenue	_ +	Capital +	Earnings

- 2. Use additions and subtractions in the table created in Part 1 to show the effects of the August transactions. For non-transactions that do not impact the accounting equation items (such as August 3), indicate 'NE' for 'No Effect'.
- 3. Total each column and prove the accounting equation balances.

## PROBLEM 1–4 (LO4) Preparing Financial Statements Watch video

**Required**: Refer to your answer for Problem 1–3. Prepare an income statement and a statement of changes in equity for the month ended August 31, 2015. Label the revenue earned as Fees Earned. Prepare a balance sheet at August 31, 2015.

#### PROBLEM 1–5 (LO5) Transaction Analysis and Table

The following transactions occurred for Olivier Bondar Ltd., an restaurant management consulting service, during May, 2016:

- May 1 Received a cheque in the amount of \$5,000 from TUV Restaurant Ltd., for a restaurant food cleanliness assessment to be conducted in June.
- May 1 Paid \$5,000 for office rent for the month of May.
- May 2 Purchased office supplies for \$3,000 on account.
- May 3 Completed a consultation project for McDanny's Restaurant and billed them \$27,000 for the work.
- May 4 Purchased a laptop computer for \$3,000 in exchange for a note payable due in 45 days.
- May 5 Olivier Bondar was a little short on cash, so the manager made an application for a bank loan in the amount of \$20,000. It is expected that the bank will make their decision regarding the loan next week.
- May 6 Received an invoice from the utilities company for electricity in the amount of \$300.
- May 10 Bank approved the loan and deposited \$20,000 into Olivier Bondar's bank account. First loan payment is due on June 10.
- May 11 Paid for several invoices outstanding from April for goods and services received for a total of \$8,000. The breakdown of the invoice costs are: telephone expense \$500; advertising expense \$3,000; office furniture \$2,000; office supplies \$2,500.
- May 13 Paid employee salaries owing from May 1 to May 13 in the amount of \$3,000.
- May 14 Completed consulting work for a U.S. client and invoiced \$18,000 US (US funds). The Canadian equivalent is \$25,000 CAD.
- May 15 Received \$25,000 cash for work done and invoiced in April.
- May 18 Hired a new employee who will begin work on May 25. Salary will be \$2,500 every two weeks.
- May 21 Placed an order request for new shelving for the office. Catalogue price is \$2,500.
- May 27 Paid employee salaries owing from May 14 to May 27 in the amount of \$3,500.
- May 29 The bookkeeper was going to be away for two weeks, so the June rent of \$5,000 was paid.
- May 31 Reimbursed \$50 in cash to an employee for use of his personal vehicle for company business on May 20.
- May 31 Shelving unit ordered on May 21 was delivered and installed. Total cost was \$3,000, including labour.

**Required**: Create a table with the following column headings and opening balances. Below the opening balance, number each row from 1 to 18:

	Cash	Accounts	Office	Prepaid	Equipment	Office	Accounts	Note/Loan	Unearned	Share	Retained
		receivable	supplies	expenses		furniture	payable	payable	revenue	capital	earnings
Open	+10,000	+25,000	+2,000	0	+25,000	+15,000	+35,000	0	0	+8,000	+34,000
Bal											
1											
2											
3											
4											
5											
6											
7											
8											
9											
10											
11											
12											
13											
14											
15											
16											
17											
18											
Bal											

Using the table as shown in Figure 1.3 of the text, complete the table for the 18 items listed in May and total each column. If any of the items are not to be recorded, leave the row blank.

#### PROBLEM 1–6 (LO5) Transaction Analysis and Table

**Required**: Using the data from the table in PROBLEM 1–5, prepare the balance sheet as at May 31, 2016.

# **Chapter 2**

## **The Accounting Process**

Chapter 2 looks more closely at asset, liability, and equity accounts and how they are affected by double-entry accounting, namely, debits and credits. The transactions introduced in Chapter 1 for Big Dog Carworks Corp. are used to explain debit and credit analysis. The preparation of a trial balance will be introduced. Additionally, this chapter will demonstrate how transactions are recorded in a general journal and posted to a general ledger. Finally, the concept of the accounting cycle is presented.

## **Chapter 2 Learning Objectives**

LO1 – Describe asset, liability, and equity accounts, identifying the effect of debits and credits on each.

- LO2 Analyze transactions using double-entry accounting.
- LO3 Prepare a trial balance and explain its use.
- LO4 Record transactions in a general journal and post in a general ledger.
- LO5 Define the accounting cycle.

## **Concept Self-Check**

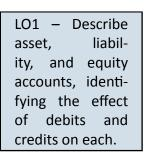
Use the following as a self-check while working through Chapter 2.

- 1. What is an asset?
- 2. What is a liability?
- 3. What are the different types of equity accounts?
- 4. What is retained earnings?
- 5. How are retained earnings and revenues related?
- 6. Why are T-accounts used in accounting?
- 7. How do debits and credits impact the T-account?
- 8. What is a chart of accounts?

- 9. Are increases in equity recorded as a debit or credit?
- 10. Are decreases in equity recorded as a debit or credit?
- 11. Does issuing shares and revenues cause equity to increase or decrease?
- 12. Are increases in the share capital account recorded as a debit or credit?
- 13. Are increases in revenue accounts recorded as debits or credits?
- 14. Do dividends and expenses cause equity to increase or decrease?
- 15. Are increases in the dividend account recorded as a debit or credit?
- 16. Are increases in expense accounts recorded as debits or credits?
- 17. How is a trial balance useful?
- 18. What is the difference between a general journal and a general ledger?
- 19. Explain the posting process.
- 20. What is the accounting cycle?

**NOTE:** The purpose of these questions is to prepare you for the concepts introduced in the chapter. Your goal should be to answer each of these questions as you read through the chapter. If, when you complete the chapter, you are unable to answer one or more the Concept Self-Check questions, go back through the content to find the answer(s). Solutions are not provided to these questions.

## 2.1 Accounts



Chapter 1 reviewed the analysis of financial transactions and the resulting impact on the accounting equation. We now expand that discussion by introducing the way transaction is recorded in an *account*. An **account** accumulates detailed information regarding the increases and decreases in a specific asset, liability, or equity item. Accounts are maintained in a **ledger** also referred to as the **books**. We now review and expand our understanding of asset, liability, and equity accounts.

#### **Asset Accounts**

Recall that assets are resources that have future economic benefits for the business. The primary purpose of assets is that they be used in day-to-day operating activities in order to generate revenue either directly or indirectly. A separate account is established for each asset. Examples of asset accounts are reviewed below.

- **Cash** has future purchasing power. Coins, currency, cheques, and bank account balances are examples of cash.
- Accounts receivable occur when products or services are sold on account or on credit. When a sale occurs on account or on credit, the customer has not paid cash but promises to pay in the future.
- Notes receivable are a promise to pay an amount on a specific future date plus a predetermined amount of interest.
- Office supplies are supplies to be used in the future. If the supplies are used before the end of the accounting period, they are an expense instead of an asset.
- Merchandise inventory are items to be sold in the future.
- **Prepaid insurance** represents an amount paid in advance for insurance. The prepaid insurance will be used in the future.
- **Prepaid rent** represents an amount paid in advance for rent. The prepaid rent will be used in the future.
- Land cost must be in a separate account from any building that might be on the land. Land is used over future periods.
- **Buildings** indirectly help a business generate revenue over future accounting periods since they provide space for day-to-day operating activities.

#### **Liability Accounts**

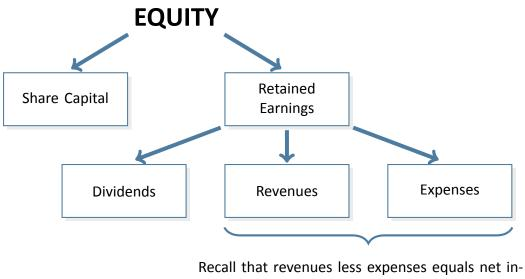
As explained in Chapter 1, a liability is an obligation to pay for an asset in the future. The primary purpose of liabilities is to finance investing activities that include the purchase of assets like land, buildings, and equipment. Liabilities are also used to finance operating activities involving, for example, accounts payable, unearned revenues, and wages payable. A separate account is created for each liability. Examples of liability accounts are reviewed below.

- Accounts payable are debts owed to creditors for goods purchased or services received as a result of day-to-day operating activities. An example of a service received on credit might be a plumber billing the business for a repair.
- Wages payable are wages owed to employees for work performed.
- Short-term notes payable are a debt owed to a bank or other creditor that is normally paid within one year. Notes payable are different than accounts payable in that notes involve interest.
- Long-term notes payable are a debt owed to a bank or other creditor that is normally paid beyond one year. Like short-term notes, long-term notes involve interest.

• **Unearned revenues** are payments received in advance of the product or service being provided. In other words, the business owes a customer the product/service.

#### **Equity Accounts**

Chapter 1 explained that equity represents the net assets owned by the owners of a business. In a corporation, the owners are called shareholders. Equity is traditionally one of the more challenging concepts to understand in introductory financial accounting. The difficulty stems from there being different types of equity accounts: share capital, retained earnings, dividends, revenues, and expenses. Share capital represents the investments made by owners into the business and causes equity to increase. Retained earnings is the sum of all net incomes earned over the life of the corporation to date, less any dividends distributed to shareholders over the same time period. Therefore, the Retained Earnings account includes revenues, which cause equity to increase, along with expenses and dividends, which cause equity to decrease. Figure 2.1 summarizes equity accounts.



count but is the result of subtracting expenses from revenues.

Figure 2.1: Composition of Equity Accounts

#### **T-accounts**

A simplified account, called a **T-account**, is often used as a teaching/learning tool to show increases and decreases in an account. It is called a T-account because it resembles the letter *T*. As shown in the T-account below, the left side records **debit** entries and the right side records **credit** entries.

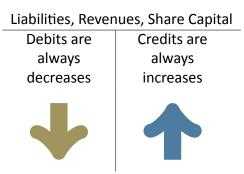
# Account Name

Debit	Cieuit
(always on left)	(always on right)

The *type* of account determines whether an increase or a decrease in a particular transaction is represented by a debit or credit. For financial transactions that affect *assets, dividends,* and *expenses,* increases are recorded by debits and decreases by credits. This guideline is shown in the following T-account.



For financial transactions that affect *liabilities, share capital*, and *revenues*, increases are recorded by credits and decreases by debits, as follows:



Another way to illustrate the debit and credit rules is based on the accounting equation. Remember that dividends, expenses, revenues, and share capital are equity accounts.

	Assets	=	Liabilities	+	Equity
Increases are recorded as:	Debits		Credits		Credits <sup>1</sup>
Decreases are recorded as:	Credits		Debits		Debits <sup>2</sup>

<sup>1</sup>Revenues and the issuance of Share Capital are equity accounts. They cause equity to increase so increases in these account types are recorded as credits.

<sup>&</sup>lt;sup>2</sup>Expenses, and Dividends are equity accounts. They cause equity to decrease. Decreases in equity are always recorded as debits so as expenses and dividends are realized, they are debited.

The following summary shows how debits and credits are used to record increases and decreases in various types of accounts.

ASSETS	LIABILITIES
DIVIDENDS	SHARE CAPITAL
EXPENSES	REVENUE
Increases are DEBITED.	Increases are CREDITED.
Decreases are CREDITED.	Decreases are DEBITED.

This summary will be used in a later section to illustrate the recording of debits and credits regarding the transactions of Big Dog Carworks Corp. introduced in Chapter 1.



An exploration is available on the Lyryx site. Log into your Lyryx course to run Account Types.

The **account balance** is determined by adding and subtracting the increases and decreases in an account. Two assumed examples are presented below.

C	Cash			Accounts Payable				
10,000	3,000			70	0	5,000		
3,000	3,000							
400	2,400					4,300	Balance	
8,000	2,000							
	7,100							
	200							
Balance 3,700								

The \$3,700 debit balance in the Cash account was calculated by adding all the debits and subtracting the sum of the credits. The \$3,700 is recorded on the debit side of the T-account because the debits are greater than the credits. In Accounts Payable, the balance is a \$4,300 credit calculated by subtracting the debits from the credits.

Notice that Cash shows a debit balance while Accounts Payable shows a credit balance. The Cash account is an asset so its *normal balance* is a debit. A **normal balance** is the side on which increases occur. Accounts Payable is a liability and because liabilities increase with credits, the normal balance in Accounts Payable is a credit as shown in the T-account above.



An exploration is available on the Lyryx site. Log into your Lyryx course to run Account Balances.

	es Expense	
100	1,600	
1,000	900	
1,500	300	
2,800	1,290	
	The Constant	
Office Salar	ins Expense	
	1,400	
Office Salar	1,400 700	i -
Office Salar	1,400	Í.
Office Salar	1,400 700	ĺ.

An exploration is available on the Lyryx site. Log into your Lyryx course to run Normal Balance.

#### **Chart of Accounts**

A business will create a list of accounts called a **chart of accounts** where each account is assigned both a name and a number. A common practice is to have the accounts arranged in a manner that is compatible with the order of their use in financial statements. For instance, Asset accounts begin with the digit '1', Liability accounts with the digit '2'. Each business will have a unique chart of accounts that corresponds to its specific needs. Big Dog Carworks Corp. uses the following numbering system for its accounts:

100-199	Asset accounts
200-299	Liability accounts
300-399	Share capital, retained earnings, and dividend accounts
500-599	Revenue accounts
600-699	Expense accounts



An exploration is available on the Lyryx site. Log into your Lyryx course to run Account Numbers.

## 2.2 Transaction Analysis Using Accounts

LO2 – Analyze transactions using double-entry accounting. In Chapter 1, transactions for Big Dog Carworks Corp. were analyzed to determine the change in each item of the accounting equation. In this next section, these same transactions will be used to demonstrate double-entry accounting. **Double-entry accounting** means each transaction is recorded in at least two accounts where the total debits ALWAYS equal the total credits. As a result of double-entry accounting, the sum of all the debit balance accounts in the ledger must equal the sum of all the credit balance accounts. The rule that debits = credits is rooted in the accounting equation:

	ASSETS	=	LIABILITIES	+	EQUITY <sup>3</sup>
Increases are:	Debits		Credits		Credits
Decreases are:	Credits		Debits		Debits

#### Illustrative Problem—Double-Entry Accounting and the Use of Accounts

In this section, the following debit and credit summary will be used to record the transactions of Big Dog Carworks Corp. into T-accounts.

<sup>&</sup>lt;sup>3</sup>The issuance of share capital and revenues cause equity to increase; as indicated above, increases in equity are recorded as credits. Dividends and expenses cause equity to decrease; decreases in equity are recorded as debits.

ASSETS	LIABILITIES
DIVIDENDS	SHARE CAPITAL
EXPENSES	REVENUE
Increases are DEBITED.	Increases are CREDITED.
Decreases are CREDITED.	Decreases are DEBITED.

#### Transaction 1

Jan. 1 – Big Dog Carworks Corp. issued 1,000 shares to Bob Baldwin, a shareholder, for a total of \$10,000 cash.

Analysis:

	Ca	sh
Debit: An asset account, Cash, is increased resulting in a debit.	→10,000	

Credit: Share Capital, an equity account, is increased resulting in a credit.\*

Share Capital

\*Note: An alternate analysis would be that the issuance of shares causes equity to increase and increases in equity are always recorded as a credit.

#### Transaction 2

Jan. 2 – Borrowed \$3,000 from the bank.

#### Analysis:

Cash Debit: An asset account, Cash, is increased resulting in a debit.  $\rightarrow$  3,000

Credit: A liability account, Bank Loan, is increased resulting in a credit.

#### Transaction 3

Jan. 3 – Equipment is purchased for \$3,000 cash.

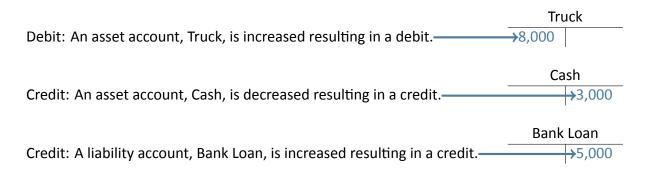
Analysis:

	Equipment
Debit: One asset is acquired in exchange for another asset. An asset account, Equipment, is increased resulting in a debit.	→3,000
Credit: The account, Cash, also an asset, is decreased resulting in a credit	Cash →3,000

#### **Transaction 4**

Jan. 3 – A truck was purchased for \$8,000; Big Dog paid \$3,000 cash and incurred a \$5,000 bank loan for the balance.

#### Analysis:



*Note: Transaction 4 involves one debit and two credits. Notice that the total debit of \$8,000 equals the total credits of \$8,000 which satisfies the double-entry accounting rule requiring that debits ALWAYS equal credits.* 

#### **Transaction 5**

Jan. 5 – Big Dog Carworks Corp. paid \$2,400 cash for a one-year insurance policy, effective January 1.

#### Analysis:

	Prepaid Insurance
Debit: An asset account, Prepaid Insurance, is increased resulting in a debit. Because the insurance provides future benefit, it is recorded as an asset until it is used.	→2,400
	Cash
Credit: Payment of the insurance results in a decrease in the asset account, Cash, resulting in a credit.	→2,400

#### **Transaction 6**

Jan. 10 – The corporation paid \$2,000 cash to reduce the bank loan.

Analysis:

	Bank Loan
Debit: This payment decreases the liability, Bank Loan, resulting in a debit.	→2,000
	Cash
Credit: The payment also decreases the asset, Cash, resulting in a credit.	→2,000

#### Transaction 7

Jan. 15 – The corporation received an advance payment of \$400 for repair services to be performed as follows: \$300 in February and \$100 in March.

#### Analysis:

	С	ash
Debit: An asset, Cash, is increased at the time the cash is received resulting in a debit.	→400	
	Unearn	ed Repair
		venue
Credit: Since the revenue relating to this cash receipt is not earned as of		
this date, a liability account, Unearned Repair Revenue, is credited		
because Big Dog 'owes' the customer \$400 of work.		→400

#### **Transaction 8**

Jan. 31 – A total of \$10,000 of automotive repair services is performed for a customer who paid \$8,000 cash. The remaining \$2,000 will be paid in 30 days.

#### Analysis:

	Cash
Debit: An asset, Cash, is increased resulting in a debit.	→8,000
	Accounts
	Receivable
Debit: An asset, Accounts Receivable, is increased resulting in a debit.	→2,000
	Repair Revenue
Credit: An equity, Repair Revenue, is increased resulting in a credit.	>10,000

#### Transaction 9

Jan. 31 – Operating expenses of \$7,100 were paid in cash: Rent expense, \$1,600; salaries expense, \$3,500; and supplies expense of \$2,000. \$700 for truck operating expenses (e.g., oil, gas) were incurred on credit.

Analysis:

	Rent Expense
Debit: This transaction increases four expense accounts resulting in a debit to each.	→1,600
	Salaries Expense
	→3,500
	Supplies Expense
	→2,000
	Truck Operating
	Expense
	→700
Note: Each expense is recorded in an individual account.	
	Cash
Credit: An asset, Cash, is decreased resulting in a credit.	→7,100

Credit: A liability, Accounts Payable, is increased resulting in a credit.  $\rightarrow$ 700

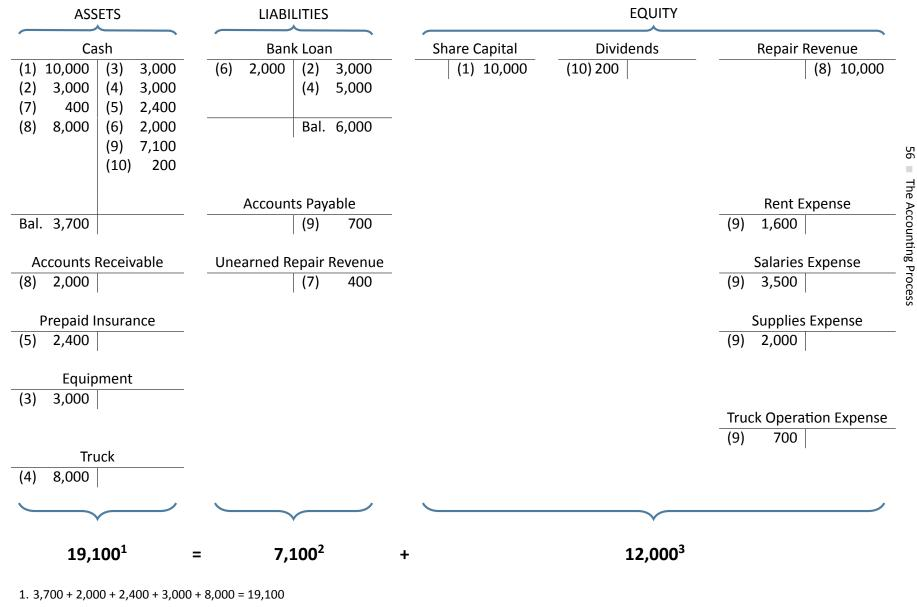
#### Transaction 10

Jan. 31 – Dividends of \$200 were paid in cash to the only shareholder, Bob Baldwin.

Analysis:

	Dividends
Debit: Dividends, an equity account, is increased resulting in a debit.	→200
Note: An alternate analysis would be that dividends cause equity to decrea decreases in equity are always recorded as a debit.	ase and that
	Cash
Credit: An asset, Cash is decreased resulting in a credit.	→200

After the January transactions of Big Dog Carworks Corp. have been recorded in the T-accounts, each account is totalled and the difference between the debit balance and the credit balance is calculated, as shown in the following diagram. The numbers in parentheses refer to the transaction numbers used in the preceding section. To prove that the accounting equation is in balance, the account balances for each of assets, liabilities, and equity are added. Notice that total assets of \$19,100 equal the sum of total liabilities of \$7,100 plus equity of \$12,000.



2. 6,000 + 700 + 400 = 7,100

3. 10,000 - 200 + 10,000 - 1,600 - 3,500 - 2,000 - 700 = 12,000



An exploration is available on the Lyryx site. Log into your Lyryx course to run Analyzing Transactions.

# 2.3 The Trial Balance

LO3 – Prepare a trial balance and explain its use. To help prove that the accounting equation is in balance, a trial balance is normally prepared instead of the T-account listing shown in the previous section. A **trial balance** is an internal document that lists all the account balances at a point in time. The total debits must equal total credits on the trial balance. The form and content of a trial balance is illustrated below, using the account numbers, account names, and account balances of Big Dog Carworks Corp. at January 31, 2015. Assume that the account numbers are those assigned by the business.

> Big Dog Carworks Corp. Trial Balance At January 31, 2015

Acct. No.	Account	Debit	Credit
101	Cash	\$3,700	
110	Accounts receivable	2,000	
161	Prepaid insurance	2,400	
183	Equipment	3,000	
184	Truck	8,000	
201	Bank loan		\$6,000
210	Accounts payable		700
247	Unearned revenue		400
320	Share capital		10,000
330	Dividends	200	
450	Repair revenue		10,000
654	Rent expense	1,600	
656	Salaries expense	3,500	
668	Supplies expense	2,000	
670	Truck operation expense	700	
		\$27,100	\$27,100

Double-entry accounting requires that debits equal credits. The trial balance establishes that this equality exists for Big Dog but it does not ensure that each item has been recorded in the proper account. Neither does the trial balance ensure that all items that should have been entered have been entered. In addition, a transaction may be recorded twice. Any or all of these errors could occur and the trial balance would still balance. Nevertheless, a trial balance provides a useful mathematical check before preparing financial statements.

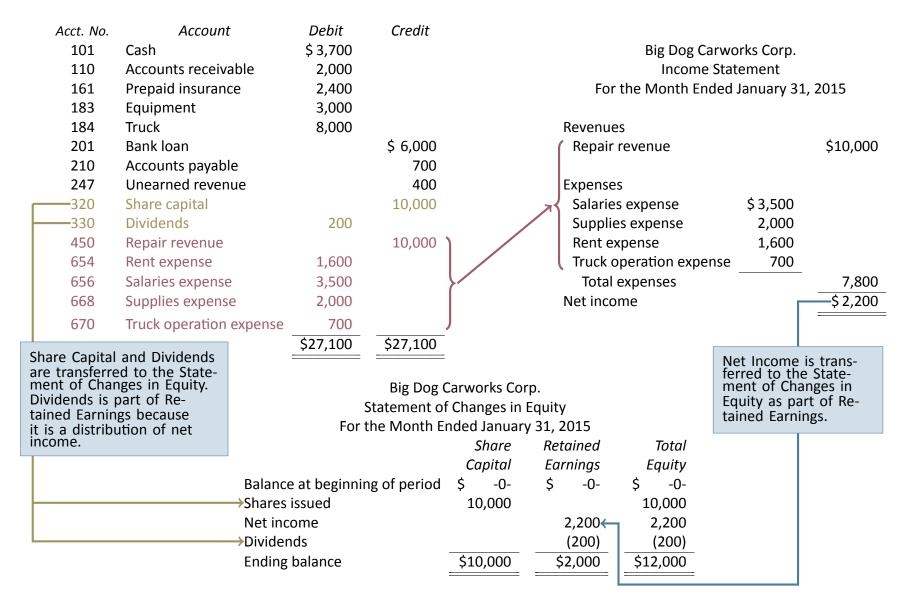


An exploration is available on the Lyryx site. Log into your Lyryx course to run Trial Balance.

# **Preparation of Financial Statements**

Financial statements for the one-month period ended January 31, 2015 can now be prepared from the trial balance figures. First, an income statement is prepared.

## Big Dog Carworks Corp. Trial Balance At January 31, 2015



The asset and liability accounts from the trial balance and the ending balances for share capital and retained earnings on the statement of changes in equity are used to prepare the balance sheet.

Big Dog Carworks Corp.

**Trial Balance** At January 31, 2015 Assets Cash \$3,700 Credit 2,000 Debit Accounts receivable Acct. No. Account \$3,700 Prepaid insurance 2,400 101 Cash Accounts receivable 2,000 Equipment 3,000 110 **Prepaid** insurance 2,400 Truck 8,000 161 183 Equipment 3,000 Total assets \$19,100 184 Truck 8,000 \$6,000 Liabilities 201 Bank loan \$6,000 Accounts payable Bank loan 210 700 Unearned revenue Accounts payable 247 400 700 Unearned repair revenue 320 Share capital 10,000 400 330 Dividends 200 Total liabilities \$7,100 10,000 450 Repair revenue 1,600 Equity 654 Rent expense 656 Share capital Salaries expense 3,500 \$10,000 **Retained earnings** Supplies expense 2,000 2,000 668 Truck operation expense Total equity 12,000 670 700 \$19,100 \$27,100 \$27,100 Total liabilities and equity These accounts are used to prepare the Balance Sheet. The Share Capital and Retained Earnings balances are transferred to the Balance Sheet from the Statement of Changes in Equity

# The Accounting Process

60

Big Dog Carworks Corp. Balance Sheet

At January 31, 2015

**NOTE:** Pay attention to the links between financial statements.

*The income statement is linked to the statement of changes in equity:* Revenues and expenses are reported on the income statement to show the details of net income. Because net income causes equity to change, it is then reported on the statement of changes in equity.

**The statement of changes in equity is linked to the balance sheet:** The statement of changes in equity shows the details of how equity changed during the accounting period. The balances for share capital and retained earnings that appear on the statement of changes in equity are transferred to the equity section of the balance sheet.

The balance sheet SUMMARIZES equity by showing only account balances for share capital and retained earnings. To obtain the details regarding these equity accounts, we must look at the income statement and the statement of changes in equity.

# 2.4 Using Formal Accounting Records

LO4 – Record transactions in a general journal and post in a general ledger. The preceding analysis of financial transactions used T-accounts to record debits and credits. T-accounts will continue to be used for illustrative purposes throughout this book. In actual practice, financial transactions are recorded in a general journal.

A **general journal**, or just **journal**, is a document that is used to chronologically record a business's debit and credit transactions (see Figure 2.2). It is often referred to as the *book of original entry*. **Journalizing** is the process of recording a financial transaction in the journal. The resulting debit and credit entry recorded in the journal is called a **journal entry**.

A **general ledger**, or just **ledger**, is a record that contains all of a business's accounts. **Posting** is the process of transferring amounts from the journal to the matching ledger accounts. Because amounts recorded in the journal eventually end up in a ledger account, the ledger is sometimes referred to as a *book of final entry*.

# **Recording Transactions in the General Journal**

Each transaction is first recorded in the journal. The January transactions of Big Dog Carworks Corp. are recorded in its journal as shown in Figure 2.2. The journalizing procedure follows these steps (refer to Figure 2.2 for corresponding numbers):

- 1. The year is recorded at the top and the month is entered on the first line of page 1. This information is repeated only on each new journal page used to record transactions.
- 2. The date of the first transaction is entered in the second column, on the first line. The day of each transaction is always recorded in this second column.
- 3. The name of the account to be debited is entered in the description column on the first line. By convention, accounts to be debited are usually recorded before accounts to be credited. The column titled 'F' (for Folio) indicates the number given to the account in the General Ledger. For example, the account number for Cash is 101. The amount of the debit is recorded in the debit column. A dash is often used by accountants in place of .00.
- 4. The name of the account to be credited is on the second line of the description column and is indented about one centimetre into the column. Accounts to be credited are always indented in this way in the journal. The amount of the credit is recorded in the credit column. Again, a dash may be used in place of .00.
- 5. An explanation of the transaction is entered in the description column on the next line. It is not indented.

6. A line is usually skipped after each journal entry to separate individual journal entries and the date of the next entry recorded. It is unnecessary to repeat the month if it is unchanged from that recorded at the top of the page.

1

3— 4—

5— 6—

This entry tells us to:

- Post \$10,000 to the debit side of the Cash account (increasing Cash by \$10,000), and

- Post \$10,000 to the credit side of the Share Capital account (increasing this account by \$10,000).

		GENERAL JOURNAL			Page 1
Date		Description	F	Debit	Credit
2015					
Jan.	1	Cash	101	10000-	
Jun.	$\uparrow$	Share Capital	320	10000	10000
		To record the issuance of share cap			10000
		To record the issuance of share cap			
$\longrightarrow$	2	Cash	101	3000-	
$\longrightarrow$	2	Bank Loan	201	5000	3000
$\longrightarrow$		To record receipt of a bank loan.	201		5000
$\rightarrow$		to record receipt of a bullk loan.			
- í	2	Equipment	183	3000-	
	2	Cash	101	5000	3000
		To record the purchase of equipme	1 11		5000
		To record the parchase of equipme			
	3	Truck	184	8000-	
		Bank Loan	201		5000
		Cash	101		3000
		To record the purchase of a tow tru			5000
		cash and incurred additional bank l			
			oan.		
	5	Prepaid Insurance	161	2400-	
	5	Cash	101	2400	2400
		To record payment for a one-year in		olicy	2400
		to record payment for a one year in		oncy.	
-	10	Bank Loan	201	2000-	
		Cash	101	2000	2000
		To record payment on bank loan.	101		2000
-	15	Cash	101	400-	
		Unearned Repair Revenue			400
		To record receipt of payment for se		performed:	
		\$300 for February, \$100 for March.			
		,,,,,			
-	31	Cash	101	8000-	
		Accounts Receivable	110	2000-	
		Repair Revenue	450		10000
		To record repaid revenue earned in			
f	31	Rent Expense	654	1600-	
		Salaries Expense	656	3500-	
		Supplies Expense	668	2000-	
		Truck Operation Expense	670	700-	
		Cash	101		7100
		Accounts Payable	210		700
		To record cash payment of expense		nonth.	
		. ,			
	31	Dividends	330	200-	
		Cash	101		200
		To record distribution of dividends.			

Figure 2.2: General Journal Transactions for BDCC in January

Most of Big Dog's entries have one debit and credit. An entry can also have more than one debit

or credit, in which case it is referred to as a **compound entry**. The entry dated January 3 is an example of a compound entry.

# **Posting Transactions to the General Ledger**

The **ledger account** is a formal variation of the T-account. The ledger accounts shown in Figure 2.3 are similar to what is used in electronic/digital accounting programs. Ledger accounts are kept in the general ledger. Debits and credits recorded in the journal are posted to appropriate ledger accounts so that the details and balance for each account can be found easily. Figure 2.3 uses the first transaction of Big Dog Carworks Corp. to illustrate how to post amounts and record other information.

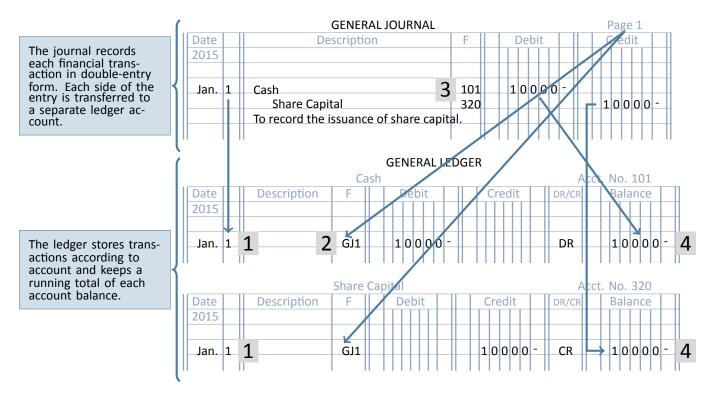


Figure 2.3: Illustration of a Transaction Posted to Two Accounts in the General Ledger

- 1. The date and amount are posted to the appropriate ledger account. Here the entry debiting Cash is posted from the journal to the Cash ledger account. The entry crediting Share Capital is then posted from the journal to the Share Capital ledger account.
- 2. The journal page number is recorded in the folio (F) column of each ledger account as a cross reference. In this case, the posting has been made from general journal page 1; the reference is recorded as GJ1.
- 3. The appropriate ledger account number is recorded in the folio (F) column of the journal to indicate the posting has been made to that particular account. Here the entry debiting Cash

has been posted to Account No. 101. The entry crediting Share Capital has been posted to Account No. 320.

4. After posting the entry, a balance is calculated in the Balance column. A notation is recorded in the column to the left of the Balance column indicating whether the balance is a debit or credit. A brief description can be entered in the Description column but this is generally not necessary since the journal includes a detailed description for each journal entry.

This manual process of recording, posting, summarizing, and preparing financial statements is cumbersome and time-consuming. In virtually all businesses, the use of accounting software automates much of the process. In this and subsequent chapters, either the T-account or the ledger account can be used in working through exercises and problems. Both formats are used to explain and illustrate concepts in subsequent chapters.



An exploration is available on the Lyryx site. Log into your Lyryx course to run Journalizing Transactions.

# **Special Journals and Subledgers**

The general journal and the general ledger each act as a single all-purpose document where all the company's transactions are recorded and posted over the life of the company.

As was shown in Figure 2.2, various transactions are recorded to a general journal chronologically by date as they occurred. When companies engage in certain same-type, high-frequency transactions such as credit purchases and sales on account, special journals are often created in order to separately track information about these types of transactions. Typical special journals that companies often use are a sales journal, cash receipts journal, purchases journal and a cash disbursements journal. There can be others, depending on the business a company is involved in. The general journal continues to be used to record any transactions not posted to any of the special journals, such as:

- correcting entries
- adjusting entries
- closing entries

An example of a special journal for credit sales is shown below.

Credit Sales Journal										S1
Accounts Hardware Lighting								Plumbing	GST	
Date	Billing #	Customer	Ref	Re	ceivable		Sales	Sales	Sales	Payable
					Debit		Credit	Credit	Credit	Credit
2017										
Sept 1	17001	Hardy	AR5	\$	25,000	\$	1,500		\$ 22,250	\$ 1,250
Sept 5	17002	Smith	AR1		2,260			\$ 2,147		113
Sept 6	17003	Bergeron	AR4		8,000		5,000	1,000	1,600	400
Sept 7	17004	Douglas	AR3		16,000				15,200	800
Sept 8	17005	Hardy	AR5		115,000		16,000	45,000	48,250	5,750
Sept 11	17006	White	AR2		10,000			5,000	4,500	500
Totals				\$	176,260	\$	22,500	\$53,147	\$ 91,800	\$ 8,813-
GL accou	nt				110		410	414	418	280

Figure 2.4: Sales Journal – records credit sales

Posted monthly to the general ledger

For simplicity, the cost of goods sold is excluded from this sales journal and will be covered in chapter five of this course. The sales journal provides a quick overview of the total credit sales for the month as well as various sub-groupings of credit sales such as by product sold, GST, and customers.

The sales journal can also be expanded to include credit sales returns, and the purchases journal to include purchases returns and allowances for each accounting month. Note that purchase discounts would be recorded in the cash disbursements journal because the discount is usually claimed at the time of the cash payment to the supplier/creditor. This is also the case with sales discounts from customers which would be recorded in the cash receipts journal at the time the cash, net of the sales discount, is received. Any cash sales returns would be recorded in the cash disbursements journal.

Recall from Figure 2.3 that with accounting records that comprise only a general journal and general ledger, each transaction recorded in the general journal was posted to the general ledger. With special journals, such as the sales journal, their *monthly* totals are posted to the general ledger instead. For larger companies, these journals can be summarized and posted more frequently, such as weekly or daily, if needed.

Below are examples of other typical special journals such as a purchases journal, cash receipts journal, cash disbursements journal and the general journal. Note the different sub-groupings in each one and consider how these would be useful for managing the company's business.

#### 68 The Accounting Process

Credit Purchases Journal									
Accounts Hardware Lighting Plumbing									
Date	Invoice #	Creditor	Ref	Payable	Purchases	Purchases	Purchases	Recv	
				Credit	Debit	Debit	Debit	Debit	
2017									
Sept 1	B253	Better and Sons	AP6	\$ 60,000			\$ 57,000	\$ 3,000	
Sept 5	2008	Northward Suppliers	AP2	160,000	\$ 152,000			8,000	
Sept 6	15043	Lighting Always	AP4	18,000		\$ 17,100		900	
Sept 7	RC18	VeriSure Mfg	AP1	24,000			22,800	1,200	
Sept 8	1102	Pearl Lighting	AP3	5,000	2,000	2,750		250	
Sept 11	EF-1603	Arnold Consolidated	AP5	1,600			1,520	80	
Totals				\$268,600	\$ 154,000	\$ 19,850	\$ 81,320	\$13,430	
GL account 210 510 514 518							180		

	Cash Receipts Journal										CR1
	Sales Accounts				Cash	C	SST				
Date	Billing #	Customer	Ref	Cash	Dis	count	Re	ceivable	Sales	Pa	yable
				Debit	Debit			Credit	Credit	C	edit
2017											
Sept 1	17001	Hardy	AR5	\$12,000	\$	120	\$	12,120			
Sept 6	CS1	Cash sale	CS1	1,500					\$1,425	\$	75
Sept 8	17003	Bergeron	AR4	2,000				2,000			
Sept 11	17004	Douglas	AR3	20,000				20,000			
Sept 12	17005	Cash sale	CS2	3,250					3,088		163
Sept 13	17006	White	AR2	5,000				5,000			
Totals				\$43,750	\$	120	\$	39,120	\$4,513	\$	238
GL account 102 402 110				410		280					

# Figure 2.6: Cash Receipts Journal – records all cash receipts

Cash Disbursements Journal								CD1	
Date	Chq #	Payee	Ref	Cash	Di	rchase scount entory)	Accounts Payable	Other Disb	Desc
				Credit	C	Credit	Debit	Debit	
2017									
Sept 1	101	General Lighting Ltd.	AP22	\$14,775	\$	225	\$ 15,000		
Sept 2	102	John Bremner	SAL1	1,600				\$ 1,600	Salary exp.
Sept 11	103	Lighting Always	AP4	4,200			4,200		
Sept 12	104	VeriSure Mfg	AP1	22,500		225	22,725		
Sept 13	105	Receiver General	AP 14	14,000				14,000	GST Aug
Sept 14	106	City of Edmonton	AP18	5,500				5,500	Property Tax
Totals				\$62,575	\$	450	\$ 41,925	\$21,100	
GL accou	nt			102		104	210	various	


Figure 2.7: Cash Disbursements Journal – records all cash disbursements

General Journal							
Date	Account/Explanation	PR	Debit	Credit			
Sept 30, 2017	Bank service charges expense	520	25				
	Cash	102		25			
	Bank reconciliation for August						
Sept 30, 2017	Depreciation expense	530	3,500				
	Accumulated depreciation	118		3,500			
	Depreciation for September						
Totals			3,525	3,525			

Figure 2.8: General Journal – records all other entries including adjustments, corrections, and closing entries

Each account that exists in the general journal must be represented by a corresponding account in the general ledger. As previously stated, each entry from the general journal is posted directly to the general ledger, if no other special journals or subledgers exist. If there are several hundreds or thousands of accounts receivable transactions for many different customers during a month, this detail cannot be easily summarized in meaningful ways. This may be fine for very small companies, but most companies need certain types of transactions sub-groupings, such as for accounts receivable, accounts payable and inventory. For this reason, subsidiary ledgers or subledgers are used to accomplish this. Subledgers typically include accounts receivable sub-grouped by customer, accounts payable by supplier, and inventory by inventory item. Monthly totals from the special journals continue to be posted to the general ledger, which now acts as a **control account** to its related subledger. It is critical that the subledgers always balance to their respective general ledger control account, hence the name *control account*.

Below is an example of how a special journal, such as a sales journal is posted to the subledgers and general ledger.



Note how the general ledger can now be posted using the monthly totals from the sales journal instead of by individual transaction. Each line item within the sales journal is now posted on a daily basis directly to the subledger by customer instead, and balanced to the accounts receivable control balance in the general ledger. The subledger enables the company to quickly determine which customers owe money and details about those amounts.

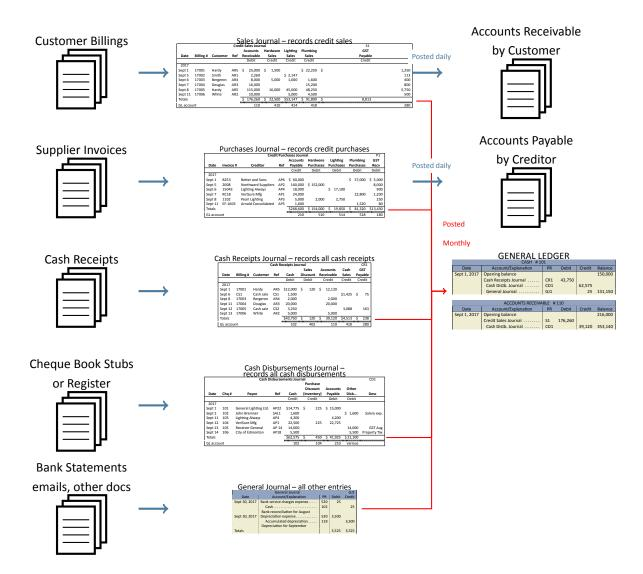
At one time, recording transactions to the various journals and ledgers was all done manually as illustrated above. Today, accounting software makes this process easy and efficient. Data for each transaction is entered into the various data fields within the software transaction record. Once the transaction entry has been input and saved, the software automatically posts the data to any special journals, subledgers and general ledger. At any time, the accountant can easily obtain summary or detailed reports including a trial balance, accounts receivable by customer, accounts payable by creditor, inventory by inventory item, and so on.

Below is a flowchart that illustrates the flow of the information for a manual system from the source documents to the special journals, the subledgers and to the general ledger. This illustration also helps to give a sense of how the data would flow using accounting software.

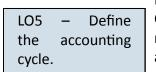
#### SOURCE DOCUMENTS

#### SPECIAL JOURNALS

#### SUBLEDGERS



# 2.5 The Accounting Cycle



In the preceding sections, the January transactions of Big Dog Carworks Corp. were used to demonstrate the steps performed to convert economic data into financial information. This conversion was carried out in accordance with the basic double-entry accounting model. These steps are summarized in Figure 2.9.

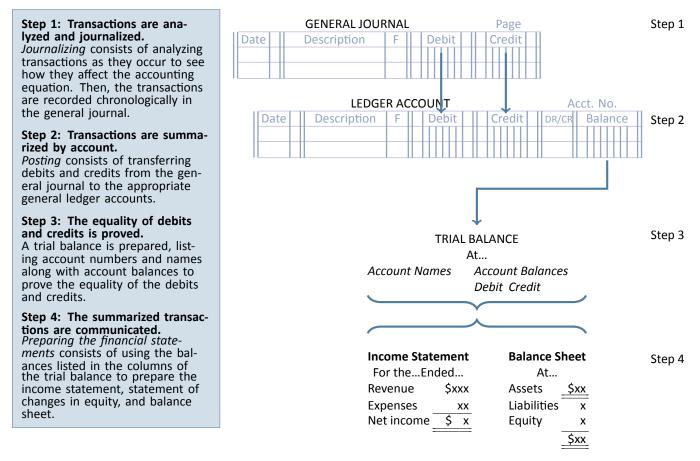


Figure 2.9: Illustrating the Steps in the Accounting Cycle

The sequence just described, beginning with the journalising of the transactions and ending with the communication of financial information in financial statements, is commonly referred to as the **accounting cycle**. There are additional steps involved in the accounting cycle and these will be introduced in Chapter 3.

# **Summary of Chapter 2 Learning Objectives**

# LO1 – Describe asset, liability, and equity accounts, identifying the effect of debits and credits on each.

Assets are resources that have future economic benefits such as cash, receivables, prepaids, and machinery. Increases in assets are recorded as debits and decreases as credits. Liabilities represent an obligation to pay an asset in the future and include payables and unearned revenues. Increases in liabilities are recorded as credits and decreases as debits. Equity represents the net assets owned by the owners and includes share capital, dividends, revenues, and expenses. Increases in equity, caused by the issuance of shares and revenues, are recorded as credits, and

decreases in equity, caused by dividends and expenses, are recorded as debits. The following summary can be used to show how debits and credits impact the types of accounts.

# LO2 – Analyze transactions using double-entry accounting.

Double-entry accounting requires that each transaction be recorded in at least two accounts where the total debits always equal the total credits. The double-entry accounting rule is rooted in the accounting equation: Assets = Liabilities + Equity.

# LO3 – Prepare a trial balance and explain its use.

To help prove the accounting equation is in balance, a trial balance is prepared. The trial balance is an internal document that lists all the account balances at a point in time. The total debits must equal total credits on the trial balance. The trial balance is used in the preparation of financial statements.

# LO4 – Record transactions in a general journal and post in a general ledger.

The recording of financial transactions was introduced in this chapter using T-accounts, an illustrative tool. A business actually records transactions in a general journal, a document which chronologically lists each debit and credit journal entry. To summarize the debit and credit entries by account, the entries in the general journal are posted (or transferred) to the general ledger. The account balances in the general ledger are used to prepare the trial balance.

# LO5 – Define the accounting cycle.

Analyzing transactions, journalizing them in the general journal, posting from the general journal into the general ledger, preparing the trial balance, and generating financial statements are steps followed each accounting period. These steps form the core of the accounting cycle. Additional steps involved in the accounting cycle will be introduced in Chapter 3.

# **Discussion Questions**

- 1. Why is the use of a transactions worksheet impractical in actual practice?
- 2. What is an 'account'? How are debits and credits used to record transactions?
- 3. Some tend to associate "good" and "bad" or "increase" and "decrease" with credits and debits. Is this a valid association? Explain.

- 4. The pattern of recording increases as debits and decreases as credits is common to asset and expense accounts. Provide an example.
- 5. The pattern of recording increases and credits and decreases as debits is common to liabilities, equity, and revenue accounts. Provide an example.
- 6. Summarise the rules for using debits and credits to record assets, expenses, liabilities, equity, and revenues.
- 7. What is a Trial Balance? Why is it prepared?
- 8. How is a Trial Balance used to prepare financial statements?
- 9. A General Journal is often called a book of original entry. Why?
- 10. The positioning of a debit-credit entry in the General Journal is similar in some respects to instructions written in a computer program. Explain, using an example.
- 11. What is a General Ledger? Why is it prepared?
- 12. What is a Chart of Accounts? How are the accounts generally arranged and why?
- 13. List the steps in the accounting cycle.

# **Exercises**

## EXERCISE 2–1 (LO1) Accounts

Below is a list of various accounts:

a.	b.		
		Unearned consulting fees	Vehicles
		Prepaid insurance	Depreciation expense
		Office supplies	Interest income
		Notes receivable	Interest expense
		Insurance fee revenue	Furniture
		Unearned insurance fee revenue	Utilities payable
		Salary and benefits expense	Unearned rent revenue
		Small tools and supplies	Retained earnings
		Service fees earned	Salaries and benefits payable
		Service fees revenue	Compensation expense
		Notes payable	Interest earned
		Buildings	Meals and mileage expense
		Rent payable	Unearned service fees
		Share capital	Equipment

## Required:

- a. Identify each account as either an asset (A), liability (L), equity (E), revenue (R), or expense (E).
- **b.** Identify whether the normal balance of each account is a debit (DR) or credit (CR).

#### EXERCISE 2–2 (LO1) Accounts

**Required**: Using the list from EXERCISE 2–1, identify if a debit or credit is needed to decrease the normal balance of each account.

### EXERCISE 2–3 (LO2)

**Required**: Record the debit and credit for each of the following transactions (transaction 1 is done for you):

	Assets		Liabilities		Equity	
	Debit	Credit	Debit	Credit	Debit	Credit
	(increase)	(decrease)	(decrease)	(increase)	(decrease)	(increase)
1. Purchased a \$10,000 truck on credit.	10,000			10,000		
2. Borrowed \$5,000 cash from the bank.						
3. Paid \$2,000 of the bank loan in cash.						
4. Paid \$600 in advance for a one-year						
insurance policy.						
5. Received \$500 in advance from a						
renter for next month's rental of						
office space.						
		•				

## EXERCISE 2–4 (LO2)

**Required**: Record the debit and credit in the appropriate account for each of the following transactions (transaction 1 is done for you):

	Debit	Credit
1. Issued share capital for cash.	Cash	Share Capital
2. Purchased equipment on credit.		
3. Paid for a one-year insurance policy.		
<ol><li>Billed a customer for repairs completed today.</li></ol>		
5. Paid this month's rent.		
<ol><li>Collected the amount billed in transaction 4 above.</li></ol>		
<ol><li>Collected cash for repairs completed today.</li></ol>		
8. Paid for the equipment purchased in transaction 2 above.		
9. Signed a union contract.		
10. Collected cash for repairs to be made for customers next month.		
11. Transferred this month's portion of prepaid insurance that was		
used to Insurance Expense.		

## EXERCISE 2–5 (LO2) Using T-accounts

Below are various transactions for the month of August, 2016, for BOLA Co. This is their first month of operations.

- 1. Issued share capital in exchange for \$3,000 cash.
- 2. Received an invoice from the utilities company for electricity in the amount of \$200.
- 3. Bank approved a loan and deposited \$10,000 into the company's bank account.

- 4. Paid employee salaries in the amount of \$2,000.
- 5. Received repair services worth \$5,000 from a supplier in exchange for a note due in thirty days.
- 6. Completed service work for a European customer. Invoiced \$8,000 EURO (European funds). The Canadian currency equivalent is \$12,000 CAD. (hint: Recall the monetary unit principle.)
- 7. Completed \$7,000 of service work for a customer on account.
- 8. Purchased \$1,000 of equipment, paying cash.
- 9. Received \$8,000 EURO (\$12,000 CAD) cash for service work done regarding item (6).
- 10. Rent of \$5,000 cash was paid for the current month's rent.
- 11. Made a payment of \$1,500 cash as a loan payment regarding item (3). The payment covered \$150 for interest expense and the balance of the cash payment was to reduce the loan balance owing.
- 12. Reimbursed \$25 in cash to an employee for use of his personal vehicle for company business for a business trip earlier that day.
- 13. Received a cash of \$5,000 regarding the service work for item (7).
- 14. Vehicle worth \$30,000 purchased in exchange for \$10,000 cash and \$20,000 note due in six months.
- 15. Paid the full amount of the utilities invoice regarding item (2).
- 16. Purchased \$3,000 of furniture on account.
- 17. Completed \$2,000 of service work for a customer and collected cash.
- 18. Received a cheque in the amount of \$2,000 from a customer for service work to be done in two months.
- 19. Purchased office supplies for \$3,000 on account.
- 20. Completed a project for a customer and billed them \$8,000 for the service work.
- 21. Purchased a laptop computer for \$2,500 in exchange for a note payable.
- 22. September rent of \$5,000 was paid two weeks in advance, on August 15.

**Required**: Create a separate T-account for each asset, liability, equity, revenue and expense account affected by the transactions above. Record the various transactions debits and credits into the applicable T-account (similar to the two T-accounts shown in Section 2.1, under the heading T-accounts, for Cash and Accounts payable). Calculate and record the ending balance for each T-account. (Hint: Include the reference to the transaction number for each item in the T-accounts, to make it easier to review later, if the accounts contain any errors.)

#### EXERCISE 2–6 (LO3) Preparing a Trial Balance

**Required**: Using the T-accounts prepared in EXERCISE 2–5, prepare an August 31, 2016, trial balance for the company based on the balances in the T-accounts.

#### EXERCISE 2–7 (LO3) Preparing Financial Statements


**Required**: Using the trial balance in EXERCISE 2–6, prepare the August 31, 2016, income statement, statement of changes in equity and the balance sheet for the company based on the balances in the T-accounts.

# EXERCISE 2–8 (LO2) Watch video

**Required**: Post the following transactions to the appropriate accounts:

- (1) Issued share capital for \$5,000 cash (posted as an example).
- (2) Paid \$900 in advance for three months' rent, \$300 for each month.
- (3) Billed \$1,500 to customers for repairs completed today.
- (4) Purchased on credit \$2,000 of supplies to be used next month.
- (5) Borrowed \$7,500 from the bank.
- (6) Collected \$500 for the amount billed in transaction (3).
- (7) Received a \$200 bill for electricity used to date (the bill will be paid next month).
- (8) Repaid \$2,500 of the bank loan.
- (9) Used \$800 of the supplies purchased in transaction (4).
- (10) Paid \$2,000 for the supplies purchased in transaction (4).
- (11) Recorded the use of one month of the rent paid for in transaction (2).

Exercises 79



## EXERCISE 2–9 (LO3)

The following Trial Balance was prepared from the books of Cross Corporation at its year-end, December 31, 2015. After the company's bookkeeper left, the office staff was unable to balance the accounts or place them in their proper order. Individual account balances are correct, but debits may be incorrectly recorded as credits and vice-versa.

Account Title	Account	Balances
	Debits	Credits
Cash	\$120,400	
Commissions Earned	5,000	
Share Capital		\$170,000
Accounts Payable	30,000	
Insurance Expense	100	
Land		8,000
Building		120,000
Rent Expense		1,000
Accounts Receivable		26,000
Unused Supplies	6,000	
Supplies Expense		300
Loan Payable		80,000
Salaries Expense		3,000
Telephone Expense	200	
Totals	\$161,700	\$408,300

**Required**: Prepare a corrected Trial Balance showing the accounts in proper order and balances in the correct column. List expenses in alphabetical order. Total the columns and ensure total debits equal total credits.

# EXERCISE 2–10 (LO4) Watch video

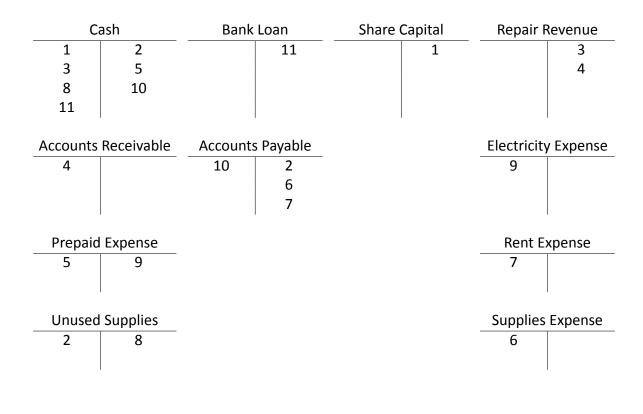
**Required**: Prepare journal entries for each of the following transactions:

- (a) Issued share capital for \$3,000 cash.
- (b) Purchased \$2,000 of equipment on credit.
- (c) Paid \$400 cash for this month's rent.
- (d) Purchased on credit \$4,000 of supplies to be used next month.
- (e) Billed \$2,500 to customers for repairs made to date.
- (f) Paid cash for one-half of the amount owing in transaction (d).
- (g) Collected \$500 of the amount billed in transaction (e).
- (h) Sold one-half of the equipment purchased in transaction 2 above for \$1,000 in cash.

## EXERCISE 2–11 (LO2,4)

**Required**: Prepare the journal entries and likely descriptions of the eleven transactions that were posted to the following General Ledger accounts for the month ended January 31, 2015. Do not include amounts. For instance, the first entry would be:

	General Journal								
Date	Account/Explanation	PR	Debit	Credit					
	Cash		XX	xx					



#### EXERCISE 2–12 (LO2,3,4)

The following journal entries were prepared for Elgert Corporation for its first month of operation, January 2015.

General Journal							
Date	Account/Explanation	PR	Debit	Credit			
Jan. 1	Cash		10,000	10,000			
5	Rent Expense Cash To record the payment of rent for the month.		200	200			
9	Unused Supplies Cash To record the purchase of supplies.		4,000	4,000			
11	Cash Service Revenue To record service revenue earned.		1,300	1,300			
28	Truck Operation Expense         Accounts Payable         To record truck repairs.		450	450			
30	Salaries Expense Cash To record payment of salaries for the month.		1,800	1,800			
31	Accounts Receivable Service Revenue To record service revenue earned during the month.		1,600	1,600			
31	Supplies Expense Unused Supplies To record supplies used during the month.		200	200			

## Required:

- a. Prepare necessary General Ledger T-accounts and post the transactions.
- **b.** Prepare a Trial Balance at January 31, 2015.
- **c.** Prepare an Income Statement and Statement of Changes in Equity for the month ended January 31, 2015 and a Balance Sheet at January 31, 2015.

## EXERCISE 2–13 (LO4) Correcting Errors in Journal Entries

Below are transactions that contain errors in the journal entry.

1. Received an invoice from a supplier for advertising in the amount of \$150.

General Journal								
Date	Account/Explanation	PR	Debit	Credit				
	Advertising expense		1,500					
	Cash			1,500				

2. Paid employee salaries in the amount of \$2,200.

General Journal							
Date	Account/Explanation	PR	Debit	Credit			
	Cash		2,200				
	Salaries expense			2,200			

3. Received repair services worth \$1,500 from a supplier in exchange for a note due in sixty days.

General Journal							
Date	Account/Explanation	PR	Debit	Credit			
	Prepaid repairs		1,500				
	Note payable			1,500			

4. Completed service work for a British customer. Invoiced \$5,000 GBP (British pounds Sterling funds). The Canadian currency equivalent is \$8,400 CAD. (Hint: Recall the monetary unit principle.)

General Journal							
Date	Account/Explanation	PR	Debit	Credit			
	Accounts receivable		5,000				
	Revenue			5,000			

5. Rent of \$5,000 cash was paid for the current month's rent.

	General Journal								
Date	Account/Explanation	PR	Debit	Credit					
	Cash		500						
	Rent expense			500					

6. Received a cheque in the amount of \$4,000 from a customer for service work to be started in three months.

	General Journal							
Date	Account/Explanation	PR	Debit	Credit				
	Cash		4,000					
	Revenue			4,000				

7. Completed a project for a customer and billed them \$8,000 for the service work.

	General Journal								
Date	Account/Explanation	PR	Debit	Credit					
	Accounts payable		8,000						
	Revenue			8,000					

8. Rent of \$10,000 for the next six months was paid in advance.

	General Journal								
Date	Account/Explanation	PR	Debit	Credit					
	Rent expense		10,000						
	Cash			10,000					

**Required**: Record the correcting journal entries. (Hint: One method is to reverse the incorrect entry and record the correct entry and a second method is to record the correcting amounts to the applicable accounts only.)

# **Problems**

#### PROBLEM 2–1 (LO3)

The following account balances are taken from the records of Fox Creek Service Limited at October 31, 2015 after its first year of operation:

Accounts Payable	\$9,000	Insurance Expense	\$ 500
Accounts Receivable	6,000	Repair Revenue	19,000
Advertising Expense	dvertising Expense 2,200 Supplies Expense		800
Bank Loan	5,000	Telephone Expense	250
Cash	1,000	Truck	9,000
Share Capital	2,000	Truck Operation	
Commissions Expense	4,500	Expense	1,250
Equipment	7,000	Wages Expense	4,000
		Wages Payable	1,500

#### Required:

- 1. Prepare a Trial Balance at October 31, 2015.
- 2. Prepare an Income Statement and Statement of Changes in Equity for the year ended October 31, 2015.
- 3. Prepare a Balance Sheet at October 31, 2015.

#### PROBLEM 2–2 (LO1,2,3,4)

The following ledger accounts were prepared for Davidson Tool Rentals Corporation during the first month of operation ending May 31, 2015. No journal entries were prepared in support of the amounts recorded in the ledger accounts.

	Cash		101	Αссοι	ints Pa	ayable	210	Sh	are Ca	pital	320	Servi	ce Reve	nue	470	
May 1	5,000	May 11	1,000	May 22	600	May 11	1,000			May 1	5,000			May 5	3,000	
6	2,000	16	500			23	150							6	2,000	
10	1,500	20	300			24	1,100							18	2,500	
15	1,200	22	600													
21	800	28	400									Advert	ising Ex	pense	610	
		29	3,500									May 31	250			
Accour	nts Rece	eivable	110									Commis	sions E	kpense	615	
May 5	3,000	May 10	1,500									May 24	1,100			
18	2,500	15	1,200													
												Ren	it Expen	se	654	
Prepai	id Adve	rtising	160									May 28	400			
May 16	500	May 31	250													
												Salar	ies Expe	ense	656	
Unus	sed Sup	plies	173									May 29	3,500			
May 20	300	May 30	100													
												Suppl	ies Expe	ense	668	
Ec	quipmer	nt	183									May 30	100			
May 11	2,000	May 21	800													
												Teleph	one Exp	pense	669	
												May 23	150			

#### Required:

- 1. Reconstruct the transactions that occurred during the month and prepare journal entries to record these transactions, including appropriate descriptions. Include accounts numbers (Folio) using the Chart of Accounts provided. Calculate the balance in each account.
- 2. Total the transactions in each T-account above. Prepare a Trial Balance in proper order (list assets, liabilities, equity, revenue, then expenses) at May 31, 2015.

## PROBLEM 2–3 (LO1,2,4)

The following balances appeared in the General Ledger of Fenton Table Rentals Corporation at April 1, 2015.

Cash	\$1,400	Accounts Payable	\$2,000
Accounts Receivable	3,600	Share Capital	4,350
Prepaid Rent	1,000		
Unused Supplies	350		

The following transactions occurred during April:

- (a) Collected \$2,000 cash owed by a customer.
- (b) Billed \$3,000 to customers for tables rented to date.
- (c) Paid the following expenses: advertising, \$300; salaries, \$2,000; telephone, \$100.
- (d) Paid half of the accounts payable owing at April 1.
- (e) Received a \$500 bill for April truck repair expenses.
- (f) Collected \$2,500 owed by a customer.
- (g) Billed \$1,500 to customers for tables rented to date.
- (h) Transferred \$500 of prepaid rent to rent expense.
- (i) Counted \$200 of supplies on hand at April 30; recorded the amount used as an expense.

**Required**: Prepare journal entries to record the April transactions.

#### PROBLEM 2-4 (LO1,2,4)

The following transactions occurred in Thorn Accounting Services Inc. during August 2015, its first month of operation.

- Aug. 1 Issued share capital for \$3,000 cash.
  - 1 Borrowed \$10,000 cash from the bank.
  - 1 Paid \$8,000 cash for a used truck.
  - 4 Paid \$600 for a one-year truck insurance policy effective August 1.
  - 5 Collected \$2,000 fees in cash from a client for work performed today (recorded as Fees Earned).
  - 7 Billed \$5,000 fees to clients for services performed to date (recorded as Fees Earned).
  - 9 Paid \$250 for supplies used to date.
  - 12 Purchased \$500 of supplies on credit (recorded as Unused Supplies).
  - 15 Collected \$1,000 of the amount billed on August 7.
  - 16 Paid \$200 for advertising in The News during the first two weeks of August.
  - 20 Paid half of the amount owing for the supplies purchased on August 12.
  - 25 Paid cash for the following expenses: rent for August, \$350; salaries, \$2,150; telephone, \$50; truck repairs, \$250.
  - 28 Called clients for payment of the balance owing from August 7.
  - 29 Billed \$6,000 of fees to clients for services performed to date (recorded as Fees Earned).
  - 31 Transferred the amount of August's truck insurance (\$50) to Insurance Expense.
  - 31 Counted \$100 of supplies still on hand (recorded the amount used as Supplies Expense).

**Required**: Prepare journal entries to record the August transactions.

# PROBLEM 2–5 (LO4) Challenge Question – Errors in the Trial Balance

Below is the trial balance for Cushio Corp. which contains a number of errors:

Trial Balance				
At August 31, 2016				
	Incorrect			
	Debit	Credit		
Cash	\$102,000			
Accounts receivable	59,730			
Prepaid expenses	2,000			
Office supplies inventory	5,500			
Equipment	115,000			
Accounts payable		\$ 74 <i>,</i> 500		
Unearned revenue		50,000		
Share capital		25,000		
Retained earnings		50,500		
Revenue		245,000		
Repairs expense	1,000			
Rent expense	25,000			
Advertising expense	24,500			
Salaries expense	115,000			
	\$449,730	\$445,000		

Cushio Corp.

The following errors were discovered:

- 1. Cushio collected \$5,000 from a customer and posted a debit to Cash but did not post a credit entry to accounts receivable.
- 2. Cushio completed service work for a customer for \$5,000 and debited accounts receivable but credited unearned revenue.
- 3. Cushio received cash of \$583 from a customer as payment on account and debited cash for \$583, but incorrectly credited accounts receivable for \$853.
- 4. Cushio did not post an invoice of \$500 received for repairs.
- 5. Cushio purchased equipment for \$5,000 on account and posted the transaction as a debit to accounts payable and a credit to equipment.
- 6. Cushio purchased advertising services for cash of \$6,000 that will be published in the newspapers over the next six months. This transaction was posted as a debit to advertising expense and a credit to cash for \$6,000.

Required: Prepare a corrected trial balance. (Hint: Using T-accounts would be helpful.)

# PROBLEM 2–6 (LO4) Challenge Question – Transactions, Trial Balance, and Financial Statements

Stellar Services Ltd. is an engineering firm that provides electrical engineering consulting services to various clients. Below are the account balances in its General Ledger as at December 31, 2015 which is its first month of operations. All accounts have normal balances as explained in the text.

Stellar Services Ltd. Trial Balance At December 31, 2015

Accounts payable Accounts receivable Cash	\$115,000 85,000 150,000
Building/warehouse	
Equipment	45,000
Furniture	15,000
Land	-
Notes payable	20,000
Office equipment	-
Office supplies	7,000
Prepaid expenses	-
Repairs expense	500
Retained earnings	90,000
Salaries expense	32,000
Service revenue	25,000
Share capital	108,000
Unearned service revenue	-
Utilities expense	4,500
Vehicle	19,000

Listed below are activities for Stellar Services Ltd. for the month of January, 2016:

- a. Stellar ordered \$3,500 in new software from a software supplier. It will be paid when it is ready to install in three weeks.
- b. Paid \$12,000 for a two-year insurance policy to begin February 1, 2016.
- c. Paid one half of the outstanding accounts payable.
- d. Hired a new employee who will start up February 1, 2016. His salary will be \$2,500 every two weeks.

- e. Received cash of \$200,000 from a client for a \$1,000,000 consulting contract. Work will commence in April.
- f. Booked a conference room at a hotel for a presentation to potential customers scheduled for February 15. The \$600 rental fee will be paid February 1.
- g. Met with a client's lawyer about a fire that destroyed a portion of the client's building. The client is planning to sue Stellar for \$300,000 based on some previous consulting services Stellar provided to the client.
- h. Completed four electrical inspections today on credit for \$3,000 each.
- i. Collected from two of the credit customers from item 8.
- j. Received \$20,000 from a client in partial payment for services to be provided next year.
- k. Borrowed \$150,000 from their bank by signing a note payable due on August 31, 2017.
- I. John Stellar invested \$30,000 cash and engineering equipment with a fair value of \$10,000 in exchange for capital shares.
- m. Stellar rented some additional office space and paid \$18,000 for the next six month's rent.
- n. Purchased land and a small warehouse for \$50,000 cash and a long-term note payable for the balance. The land was valued at \$250,000 and the warehouse at \$60,000.
- o. Signed an agreement with a supplier for equipment rental for a special project to begin on February 23, 2016. A deposit for \$300 is to be paid on February 1.
- p. Completed \$30,000 of services for a client which is payable in 30 days.
- q. Purchased \$8,000 of equipment for \$5,000 cash and a trade-in of some old equipment that originally was recorded at \$3,000.
- r. Paid \$1,000 in cash dividends.
- s. Refunded the client \$2,000 due to a complaint about the consulting services provided in item 16.
- t. Paid salaries of \$35,000.
- u. Received a bill for water and electricity in the amount of \$1,800 for January, which will be paid on February 15.
- v. Purchased some office equipment for \$5,000 and office supplies for \$2,000 on account.
- w. Placed an order with a supplier for \$10,000 of drafting supplies to be delivered February 10. This must be paid by February 25.

#### Required:

- 1. Prepare all required journal entries for January.
- 2. Prepare the income statement, the statement of changes in equity and the balance sheet as at January 31, 2016. (Hint: Using T-accounts would be helpful.)

#### PROBLEM 2–7 (LO4) Special Journals and Subledgers

The following are selected transactions from December, 2017 for Readem & Weep Sad Books Co. Ltd., who purchases and sells books for a profit.

**Required:** Complete the schedule based on the information in Section 2.4, Special Journals and Subledgers from this chapter. If a transaction has no applicable subledger, leave answer blank.

Journals		Subledgers	
Sales	S	Accounts Receivable A	١R
Purchases	Р	Accounts Payable A	١P
Cash Receipts	CR	Merchandise Inventory N	/1
Cash Disbursements	CD		
General Journal	GJ		

Date	Transaction	Journal	Subledger
Dec 1	Issued shares to the company's founder for cash		
1	Issued a cheque for rent to the building owner		
2	Purchased 100 books on credit from the publisher		
4	Borrowed money from bank (i.e. a note payable)		
5	Purchased office furniture on account		
6	Return 5 books to the publisher due to missing pages		
12	Sold 20 books to Fred's Cigar Store on account (credit)		
13	Paid cash for a two-year insurance policy effective immediately		
15	Paid cash for some office supplies		
19	Issued a cheque to the bank for the note payable interest		
20	Hired an employee and paid her first week's salary in cash		
22	Sold 10 books for cash		
27	Fred's Cigar Store returned five of the books purchased earlier and the amount		
	owing was adjusted (accounts receivable)		
27	Received cash from Fred's Cigar Store for amount owing		
28	Found an error in the accounting records and recorded a correcting entry		
29	Received cash from a customer for 100 books. 50% of the books will be sent im-		
	mediately and the remained to be sent in January		
30	A cheque was issued for rent for January, 2018		
30	Dividends were paid in cash to the company founder		

Listed below are transactions for the first month of operations for Harmand Ltd., a consulting company who provides engineering consulting services and also sells vintage model airplanes (cost of goods sold ignored for simplicity).

- June 1 Purchased equipment on credit from Bradley & Co., \$12,000.
  - 2 Billed consulting services completed for Cooper Co., Invoice #17001 for \$8,000.
  - 3 Issued cheque #601 to LRS Properties Ltd., for office rent for June, \$3,500.
  - 4 Purchased office supplies from Office Supplies Ltd., cheque #602 for \$1,240.
  - 6 Sold five vintage model airplanes to Mr. F. Scott on account, Invoice #17002 for \$2,500 each.
  - 7 Sold one vintage model airplane as a cash sale, \$2,000.
  - 8 Received cash from Cooper Co., for Invoice #17001 for \$7,920. Cooper was entitled to an early payment discount of \$80 because they paid their account within 10 days of being billed.
  - 9 Paid salary for one employee, cheque #603 for \$1,400.
  - 10 Received an invoice from the Daily Gazette for advertising, payable in 30 days; \$1,200.
  - 10 Paid 20% of the June 1 equipment purchase; cheque #604.
  - 11 Received a cheque for \$5,000 from Fort Robbins Bridge Builders Ltd., for consulting work that will begin July 1;
  - 14 Borrowed \$10,000 from the bank as a loan.
  - 18 Issued a receipt for \$5,000 for cash payment from F. Scott as a partial payment of their account.
  - 22 Issued 500 additional shares to owner and shareholder for \$5,000 cash.
  - 23 Paid utilities bill from last month to HTC Power Corp., cheque #605 for \$350.
  - 25 Billed \$35,000 of consulting services rendered to Boyzee Villages Corp. Invoice #17003.
  - 28 Paid Daily Gazette amount owing early and received a discount of \$12, reducing payment to \$1,188, cheque #606.
  - 29 Paid \$200 in dividends to Bill Sloan, owner and sole shareholder, cheque #607.
  - 30 Paid \$1,000 to pay the interest owing to date of \$30 (interest expense) and reduce the bank loan for the balance, cheque #608.
  - 30 Paid salary for employee up to date, cheque #609 for \$1,600.
  - 30 Corrected an error in the payment to the bank. Interest expense should be \$35 and \$965 to reduce the bank loan.

### **Required:**

1. Prepare a sales journal, purchases journal, cash receipts journal, cash disbursements journal, and general journal as shown below. Record the June transactions into these journals. (Ignore GST and account codes for simplicity.)

			Cree	dit Sales Journ	al			S1
				Accounts	Consulting Services	Vintage Model		
Date	Billing #	Customer	Ref	Receivable	Revenue	Plane Sales	Other	Desc
				Debit	Credit	Credit		
Totals				L				

### 94 The Accounting Process

			Cred	it Purchases	Journal			P1
				Accounts	Equipment	Advertising	Other	
Date	Invoice #	Creditor	Ref	Payable	Purchases	Expense	Purchases	Desc
				Credit	Debit	Debit	Debit	
Totals				<u></u>				

	Cash Receipts Journal									
	Sales Accounts Cash									
Date	Billing #	Customer	Ref	Cash	Discount	Receivable	Sales	Other	Desc	
				Debit	Debit	Credit	Credit	Credit		
Totals										

			Cash	Disburse	ments Jouri	nal		CD1
					Purchase	Accounts	Other	
Date	Chq #	Payee	Ref	Cash	Discount	Payable	Disbursements	Desc
				Credit	Credit	Debit	Debit	
Totals								

	General Journal			GJ1
Date	Account/Explanation	PR	Debit	Credit
Totals				

2. Prepare an accounts receivable subledger, accounts payable subledger, and a general ledger as shown below. Post the journals from part 1 to the subledgers and general ledger as shown in Section 2.4 of this chapter. You will need to create multiple Accounts Receivable and Accounts Payable subledgers, as well as general ledgers.

Accounts Receivable Subledger								
:								
Ref	Debit	Credit	Balance					
	:	:						

Accounts Payable Subledger								
Name	:							
Date	Ref	Debit	Credit	Balance				

General Ledger								
Name:								
Date	Ref	Debit	Credit	Balance				

- 3. Prepare a trial balance from the general ledger accounts. Use the format shown in Section 2.3 of this chapter. Ensure that the trial balance debits equal the credits and that the subledgers balance to their respective accounts receivable and accounts payable control accounts.
- 4. Prepare an income statement, statement of changes in equity and a balance sheet as at June 30, 20XX. Use the format shown in Section 2.3 of this chapter.

# **Chapter 3**

# **Financial Accounting and Adjusting Entries**

Chapters 1 and 2 described the recording and reporting of economic transactions in detail. However, the account balances used to prepare the financial statements in these previous chapters did not necessarily reflect correct amounts. Chapter 3 introduces the concept of adjusting entries and how these satisfy the matching principle, ensuring revenues and expenses are reported in the correct accounting period. The preparation of an adjusted trial balance is discussed, as well as its use in completing financial statements. At the end of the accounting period, after financial statements have been prepared, it is necessary to close temporary accounts to retained earnings. This process is introduced in this chapter, as is the preparation of a post-closing trial balance. The accounting cycle, the steps performed each accounting period that result in financial statements, is also reviewed.

# **Chapter 3 Learning Objectives**

LO1 – Explain how the timeliness, matching, and recognition GAAP require the recording of adjusting entries.

LO2 – Explain the use of and prepare the adjusting entries required for prepaid expenses, depreciation, unearned revenues, accrued revenues, and accrued expenses.

- LO3 Prepare an adjusted trial balance and explain its use.
- LO4 Use an adjusted trial balance to prepare financial statements.
- LO5 Identify and explain the steps in the accounting cycle.
- LO6 Explain the use of and prepare closing entries and a post-closing trial balance.

# **Concept Self-Check**

Use the following as a self-check while working through Chapter 3.

- 1. What is the GAAP principle of timeliness?
- 2. What is the GAAP principle of matching?
- 3. What is the GAAP principle of revenue recognition?
- 4. What are adjusting entries and when are they journalized?

- 5. What are the five types of adjustments?
- 6. Why is an adjusted trial balance prepared?
- 7. How is the unadjusted trial balance different from the adjusted trial balance?
- 8. What are the four closing entries and why are they journalized?
- 9. Why is the Dividends account not closed to the income summary?
- 10. When is a post-closing trial balance prepared?
- 11. How is a post-closing trial balance different from an adjusted trial balance?

**NOTE:** The purpose of these questions is to prepare you for the concepts introduced in the chapter. Your goal should be to answer each of these questions as you read through the chapter. If, when you complete the chapter, you are unable to answer one or more the Concept Self-Check questions, go back through the content to find the answer(s). Solutions are not provided to these questions.

# 3.1 The Operating Cycle

L01	-	Explain
how	the	timeli-
ness,	ma	atching,
and	reco	gnition
GAAP	)	require
the	re	cording
of	a	djusting
entrie	es.	

Financial transactions occur continuously during an accounting period as part of a sequence of operating activities. For Big Dog Carworks Corp., this sequence of operating activities takes the following form:

- 1. Operations begin with some cash on hand.
- 2. Cash is used to purchase supplies and to pay expenses.
- 3. Revenue is earned as repair services are completed for customers.
- 4. Cash is collected from customers.

This cash-to-cash sequence of transactions is commonly referred to as an **operating cycle** and is illustrated in Figure 3.1.

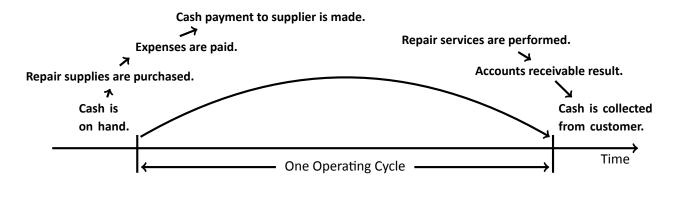


Figure 3.1: One Operating Cycle

Depending on the type of business, an operating cycle can vary in duration from short, such as one week (e.g., a grocery store) to much longer, such as one year (e.g., a car dealership). Therefore, an annual accounting period could involve multiple operating cycles as shown in Figure 3.2.

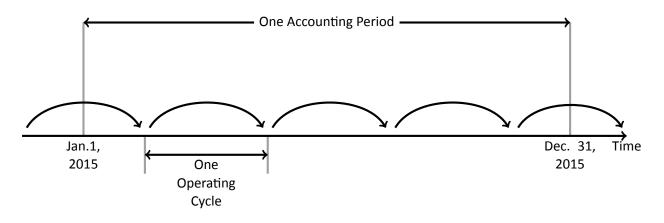


Figure 3.2: Operating Cycles Within an Annual Accounting Period

Notice that not all of the operating cycles in Figure 3.2 are completed within the accounting period. Since financial statements are prepared at specific time intervals to meet the GAAP requirement of timeliness, it is necessary to consider how to record and report transactions related to the accounting period's incomplete operating cycles. Two GAAP requirements — recognition and matching — provide guidance in this area, and are the topic of the next sections.

# **Recognition Principle in More Detail**

GAAP provide guidance about when an economic activity should be recognized in financial statements. An economic activity is recognized when it meets two criteria:

- 1. it is probable that any future economic benefit associated with the item will flow to the business; and
- 2. it has a value that can be measured with reliability.

# **Revenue Recognition Illustrated**

**Revenue recognition** is the process of recording revenue in the accounting period in which it was earned; this is not necessarily when cash is received. Most corporations assume that revenue has been earned at an objectively-determined point in the accounting cycle. For instance, it is often convenient to recognize revenue at the point when a sales invoice has been sent to a customer and the related goods have been received or services performed. This point can occur before receipt of cash from a customer, creating an asset called *Accounts Receivable* and resulting in the following entry:

	General Journal			
Date	Account/Explanation	PR	Debit	Credit
	Accounts Receivable		XX	
	Revenue			XX
	To record revenue earned on account.			

When cash payment is later received, the asset *Accounts Receivable* is exchanged for the asset *Cash* and the following entry is made:

	General Journal						
Date	Account/Explanation	PR	Debit	Credit			
	Cash Accounts Receivable To record cash received from credit cus- tomer.		XX	xx			

Revenue is recognized in the first entry (the credit to revenue), prior to the receipt of cash. The second entry has no effect on revenue.

When cash is received at the same time that revenue is recognized, the following entry is made:

	General Journal						
Date	Account/Explanation	PR	Debit	Credit			
	Cash		XX				
	Revenue			XX			
	To record cash received from customer.						

When a cash deposit or advance payment is obtained *before* revenue is earned, a liability called Unearned Revenue is recorded as follows:

General Journal					
Date	Account/Explanation	PR	Debit	Credit	
	Cash		XX	xx	
	To record cash received from customer for				
	work to be done in the future.				

Revenue is *not* recognized until the services have been performed. At that time, the following entry is made:

General Journal					
DateAccount/ExplanationPRDebitCredit					
	Unearned Revenue		XX		
	Revenue			XX	
	To record the earned portion of Unearned				
	Revenue.				

The preceding entry reduces the unearned revenue account by the amount of revenue earned.

The matching of revenue to a particular time period, regardless of when cash is received, is an example of *accrual accounting*. **Accrual accounting** is the process of recognizing revenues when earned and expenses when incurred regardless of when cash is exchanged; it forms the basis of GAAP. Recognition of expenses is discussed in the next section.

### **Expense Recognition Illustrated**

In a business, costs are incurred continuously. To review, a cost is recorded as an *asset* if it will be incurred in producing revenue in future accounting periods. A cost is recorded as an *expense* if it will be used or consumed during the current period to earn revenue. This distinction between types of cost outlays is illustrated in Figure 3.3.

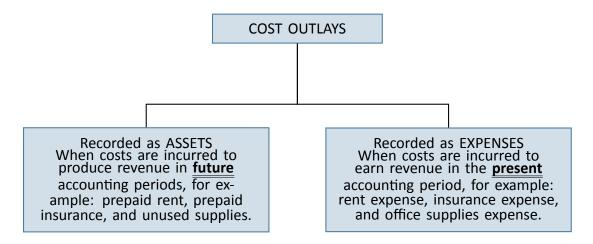


Figure 3.3: The Interrelationship Between Assets and Expense

In the previous section regarding revenue recognition, journal entries illustrated three scenarios where *revenue* was recognized before, at the same time as, and after cash was received. Similarly, expenses can be incurred before, at the same time as, or after cash is paid out. An example of when expenses are incurred before cash is paid occurs when the utilities expense for January is not paid until February. In this case, an *account payable* is created in January as follows:

	General Journal					
Date	Account/Explanation	PR	Debit	Credit		
	Utilities Expense Accounts Payable (or Utilities Payable) To record January utilities expense to be paid in February.		XX	xx		

The utilities expense is reported in the January income statement.

When the January utilities are paid in February, the following is recorded:

	General Journal					
Date	Account/Explanation	PR	Debit	Credit		
	Accounts Payable (or Utilities Payable) Cash		XX	xx		

The preceding entry has no effect on expenses reported on the February income statement.

Expenses can also be recorded at the same time that cash is paid. For example, if salaries for January are paid on January 31, the entry on January 31 is:

General Journal					
Date	Account/Explanation	PR	Debit	Credit	
	Salaries Expense		XX		
	Cash			XX	
	To record payment of January salaries.				

As a result of this entry, salaries expense is reported on the January income statement when cash is paid.

Finally, a cash payment can be made **before** the expense is incurred, such as insurance paid in advance. A prepayment of insurance creates an asset *Prepaid Insurance* and is recorded as:

	General Journal					
Date Account/Explanation PR Debit Credit						
	Prepaid Insurance Cash To record payment of insurance in ad- vance.		XX	xx		

As the prepaid insurance is used, it is appropriate to report an expense on the income statement by recording the following entry:

General Journal					
Date	Account/Explanation	PR	Debit	Credit	
	Insurance Expense		XX		
	Prepaid Insurance			XX	
	To record the use of Prepaid Insurance.				

The preceding examples illustrate how to *match* expenses to the appropriate accounting period. The **matching principle** requires that expenses be reported in the same period as the revenues they helped generate. That is, expenses are reported on the income statement: a) when related revenue is recognized, or b) during the appropriate time period, regardless of when cash is paid.

To ensure the recognition and matching of revenues and expenses to the correct accounting period, account balances must be reviewed and adjusted prior to the preparation of financial statements. This is the topic of the next section.

# **3.2 Adjusting Entries**

LO2 – Explain the use of and the prepare adjusting entries required for preexpenses, paid depreciation, unearned revenues, accrued revenues, and accrued expenses.

At the end of an accounting period, before financial statements can be prepared, the accounts must be reviewed for potential adjustments. This review is done by using the *unadjusted trial balance*. The **unadjusted trial balance** is a trial balance where the accounts have not yet been adjusted. The trial balance of Big Dog Carworks Corp. at January 31 was prepared in Chapter 2 and appears in Figure 3.4 below. It is an unadjusted trial balance because the accounts have not yet been updated for adjustments. We will use this trial balance to illustrate how adjustments are identified and recorded.

Big Dog Carworks Corp.
Unadjusted Trial Balance
At January 31, 2015

Acct.	Account	Debit	Credit
101	Cash	\$3,700	
110	Accounts receivable	2,000	
161	Prepaid insurance	2,400	
183	Equipment	3,000	
184	Truck	8,000	
201	Bank loan		\$6,000
210	Accounts payable		700
247	Unearned revenue		400
320	Share capital		10,000
330	Dividends	200	
450	Repair revenue		10,000
654	Rent expense	1,600	
656	Salaries expense	3,500	
668	Supplies expense	2,000	
670	Truck operation expense	700	
		\$27,100	\$27,100

Figure 3.4: Unadjusted Trial Balance of Big Dog Carworks Corp. at January 31, 2015

Adjustments are recorded with *adjusting entries*. The purpose of **adjusting entries** is to ensure both the balance sheet and the income statement faithfully represent the account balances for the accounting period. Adjusting entries help satisfy the matching principle. There are five types of adjusting entries as shown in Figure 3.5, each of which will be discussed in the following sections.



1. An **accrued revenue** is a revenue that has been earned but has not been collected or recorded.

2. An **accrued expense** is an expense that has been incurred but has not yet been paid or recorded.

### Figure 3.5: Five Types of Adjusting Entries

# **Adjusting Prepaid Asset Accounts**

An asset or liability account requiring adjustment at the end of an accounting period is referred to as a **mixed account** because it includes both a balance sheet portion and an income statement portion. The income statement portion must be removed from the account by an adjusting entry.

Refer to Figure 3.4 which shows an unadjusted balance in prepaid insurance of \$2,400. Recall from Chapter 2 that Big Dog paid for a 12-month insurance policy that went into effect on January 1 (transaction 5).

The unadjusted trial balance shows the following balance in the Prepaid Insurance account:	The balance resulte the journal entry be recorded:	ed when elow was
Prepaid Insurance	Prepaid Insurance	2,400
2,400	Cash	2,400

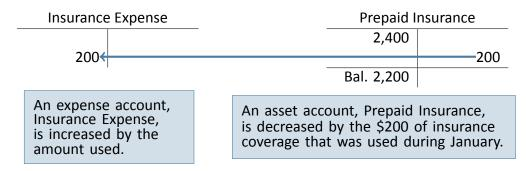
At January 31, one month or \$200 of the policy has expired (been used up) calculated as \$2,400/12 months = \$200.

The adjusting entry on January 31 to transfer \$200 out of prepaid insurance and into insurance expense is:

General Journal					
Date Account/Explanation PR Debit Credit					
Jan 31	Insurance Expense		200		
	Prepaid Insurance			200	
	To adjust for the use of one month of Pre-				
	paid Insurance.				

As shown below, the balance remaining in the Prepaid Insurance account is \$2,200 after the adjusting entry is posted. The \$2,200 balance represents the unexpired asset that will benefit future

periods, namely, the 11 months from February to December, 2015. The \$200 transferred out of prepaid insurance is posted as a debit to the Insurance Expense account to show how much insurance has been used during January.



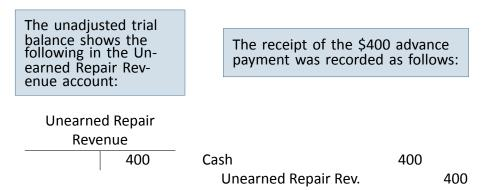
If the adjustment was not recorded, assets on the balance sheet would be overstated by \$200 and expenses would be understated by the same amount on the income statement.



An exploration is available on the Lyryx site. Log into your Lyryx course to run Prepaid Expenses.

# **Adjusting Unearned Liability Accounts**

On January 15, Big Dog received a \$400 cash payment in advance of services being performed.



This advance payment was originally recorded as unearned, since the cash was received **before** repair services were performed. At January 31, \$300 of the \$400 unearned amount has been earned. Therefore, \$300 must be transferred from unearned repair revenue into repair revenue. The adjusting entry at January 31 is:

	General Journal					
Date Account/Explanation PR Debit Cred				Credit		
Jan 31	Unearned Repair Revenue		300			
	Repair Revenue			300		
	To adjust for repair revenue earned.					

Unearne	ed Repair		
Reve	enue	Repair F	Revenue
	400		10,000
300-			→300
	Bal. 100		Bal. 10,300
A liability a Unearned F enue, is de the \$300 ac	Repair Rev- creased by	A revenue a Repair Reve increased b adjustment.	nue, is y the \$300

After posting the adjustment, the \$100 remaining balance in unearned repair revenue (\$400 – \$300) represents the amount at the end of January that will be earned in the future.

If the adjustment was not recorded, unearned repair revenue would be overstated (too high) by \$300 causing liabilities on the balance sheet to be overstated. Additionally, revenue would be understated (too low) by \$300 on the income statement if the adjustment was not recorded.



An exploration is available on the Lyryx site. Log into your Lyryx course to run Unearned Revenues.

# **Adjusting Plant and Equipment Accounts**

Plant and equipment assets, also known as long-lived assets, are expected to help generate revenues over the current and future accounting periods because they are used to produce goods, supply services, or used for administrative purposes. The truck and equipment purchased by Big Dog Carworks Corp. in January are examples of plant and equipment assets that provide economic benefits for more than one accounting period. Because plant and equipment assets are useful for more than one accounting period, their cost must be spread over the time they are used. This is done to satisfy the matching principle. For example, the \$100,000 cost of a machine expected to be used over five years is not expensed entirely in the year of purchase because this would cause expenses to be overstated in Year 1 and understated in Years 2, 3, 4, and 5. Therefore, the \$100,000 cost must be spread over the asset's five-year life.

The process of allocating the cost of a plant and equipment asset over the period of time it is expected to be used is called **depreciation**. The amount of depreciation is calculated using the actual cost and an estimate of the asset's *useful life* and *residual value*. The **useful life** of a plant and equipment asset is an estimate of how long it will actually be used by the business regardless of how long the asset is expected to last. For example, a car might have a manufacturer's suggested life of 10 years but a business may have a policy of keeping cars for only 2 years. The useful life for depreciation purposes would therefore be 2 years and not 10 years. The **residual value** is an estimate of what the plant and equipment asset will be sold for when it is no longer used by a business. Residual value can be zero. There are different formulas for calculating depreciation. We will use the **straight-line method of depreciation**:

# Cost — Estimated Residual Value Estimated Useful Life

The cost less estimated residual value is the total **depreciable cost** of the asset. The straight-line method allocates the depreciable cost equally over the asset's estimated useful life. When recording depreciation expense, our initial instinct is to debit depreciation expense and credit the Plant and Equipment asset account in the same way prepaids were adjusted with a debit to an expense and a credit to the Prepaid asset account. However, crediting the Plant and Equipment asset account is incorrect. Instead, a *contra account* called *accumulated depreciation* must be credited. A **contra account** is an account that is related to another account and typically has an opposite normal balance that is subtracted from the balance of its related account on the financial statements. **Accumulated depreciation** records the amount of the asset's cost that has been expensed since it was put into use. Accumulated depreciation has a normal credit balance that is subtracted from a Plant and Equipment asset account on the balance sheet.

Initially, the concept of crediting Accumulated Depreciation may be confusing because of how we learned to adjust prepaids (debit an expense and credit the prepaid). Remember that prepaids actually get used up and disappear over time. The Plant and Equipment asset account is not credited because, unlike a prepaid, a truck or building does not get used up and disappear. The goal in recording depreciation is to match the cost of the asset to the revenues it helped generate. For example, a \$50,000 truck that is expected to be used by a business for 4 years will have its cost spread over 4 years. After 4 years, the asset will likely be sold (journal entries related to the sale of plant and equipment assets are discussed in Chapter 8).

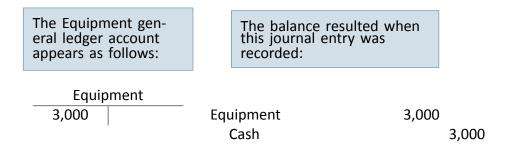
	General Journal				
Date	Account/Explanation	PR	Debit	Credit	
	Depreciation Expense		XX		
	Accumulated Depreciation			XX	
	To adjust for depreciation.				

The adjusting journal entry to record depreciation is:

Subtracting the accumulated depreciation account balance from the Plant and Equipment asset account balance equals the **carrying amount** or **net book value** of the plant and equipment asset that is reported on the balance sheet.

Let's work through two examples to demonstrate depreciation adjustments. Big Dog Carworks Corp.'s January 31, 2015 unadjusted trial balance showed the following two plant and equipment assets:

Big Dog Carworks Corp. Unadjusted Trial Balance At January 31, 2015 Acct. Account Debit Credit 183 Equipment 3,000 184 Truck 8,000 The equipment was purchased for \$3,000.




The equipment was recorded as a plant and equipment asset because it has an estimated useful life greater than 1 year. Assume its actual useful life is 10 years (120 months) and the equipment is estimated to be worth \$0 at the end of its useful life (residual value of \$0).

 $\frac{\text{Cost} - \text{Estimated Residual Value}}{\text{Estimated Useful Life}} = \frac{\$3,000 - \$0}{120 \text{ months}} = \$25/\text{month}$ 

**Note that depreciation is always rounded to the nearest whole dollar.** This is because depreciation is based on estimates — an estimated residual value and an estimated useful life; it is not exact. The following adjusting journal entry is made on January 31:

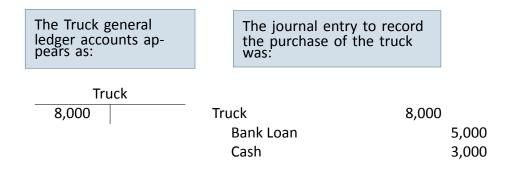
	General Journal				
Date	Account/Explanation	PR	Debit	Credit	
Jan 31	Depreciation Expense, Equipment		25		
	Accumulated Depreciation, Equipment			25	
	To adjust for one month of depreciation				
	on the equipment.				

When the adjusting entry is posted, the accounts appear as follows:



For financial statement reporting, the asset and contra asset accounts are combined. The net book value of the equipment on the balance sheet is shown as \$2,975 (\$3,000 – \$25).

BDCC also shows a truck for \$8,000 on the January 31, 2015 unadjusted trial balance.



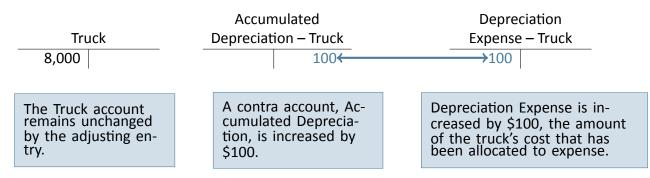
Assume the truck has an estimated useful life of 80 months and a zero estimated residual value. At January 31, one month of the truck cost has expired since it was put into operation in January. Using the straight-line method, depreciation is calculated as:

 $\frac{\text{Cost} - \text{Estimated Residual Value}}{\text{Estimated Useful Life}} = \frac{\$8,000 - \$0}{80 \text{ months}} = \$100/\text{month}$ 

The adjusting entry recorded on January 31 is:

	General Journal				
Date	Account/Explanation	PR	Debit	Credit	
Jan 31	Depreciation Expense, Truck Accumulated Depreciation, Truck To adjust for one month of depreciation on the truck.		100	100	

When the adjusting entry is posted, the accounts appear as follows:



For financial statement reporting, the asset and contra asset accounts are combined. The net book value of the truck on the balance sheet is shown as \$7,900 (\$8,000 – \$100).

If depreciation adjustments are not recorded, assets on the balance sheet would be overstated. Additionally, expenses would be understated on the income statement causing net income to be overstated. If net income is overstated, retained earnings on the balance sheet would also be overstated. It is important to note that land is a long-lived asset. However, it is *not depreciated* because it does not get used up over time. Therefore, land is often referred to as a non-depreciable asset.



An exploration is available on the Lyryx site. Log into your Lyryx course to run Depreciation.

# **Adjusting for Accrued Revenues**

Accrued revenues are revenues that have been earned but not yet collected or recorded. For example, a bank has numerous notes receivable. Interest is earned on the notes receivable as time passes. At the end of an accounting period, there would be notes receivable where the interest has been earned but not collected or recorded. The adjusting entry for accrued revenues is:

	General Journal				
Date	Account/Explanation	PR	Debit	Credit	
	Receivable		XXX		
	Revenue			XXX	
	To adjust for accrued revenue.				

For Big Dog Carworks Corp., assume that on January 31, \$400 of repair work was completed for a client but it had not yet been collected or recorded. BDCC must record the following adjusting entry:

General Journal				
Date	Account/Explanation	PR	Debit	Credit
Jan 31	Accounts Receivable		400	
	Repair Revenue			400
	To adjust for accrued revenue.			

Accounts Receivable	Repair Revenue
2,000	10,300
400	→400
Bal. 2,400	Bal. 10,700
An asset account, Ac- counts Receivable, is increased by the ac- crued amount.	An income statement account, Repair Revenue, is increased by the \$400 of accrued revenue.

If the adjustment was not recorded, assets on the balance sheet would be understated by \$400 and revenues would be understated by the same amount on the income statement.



An exploration is available on the Lyryx site. Log into your Lyryx course to run Accrued Revenues.

# **Adjusting for Accrued Expenses**

Accrued expenses are expenses that have been incurred but not yet paid or recorded. For example, a utility bill received at the end of the accounting period is likely not payable for 2–3 weeks. Utilities for the period have been used but have not yet been paid or recorded. The adjusting entry for accrued expenses is:

	General Journal				
Date	Account/Explanation	PR	Debit	Credit	
	Expense		XXX	xxx	

# **Accruing Interest Expense**

For Big Dog Carworks Corp., the January 31, 2015 unadjusted trial balance shows a \$6,000 bank loan balance. Assume it is a 4%, 60-day bank loan<sup>1</sup>. It was dated January 3 which means that on January 31, 28 days of interest have accrued (January 31 less January 3 = 28 days) as shown in Figure 3.6.

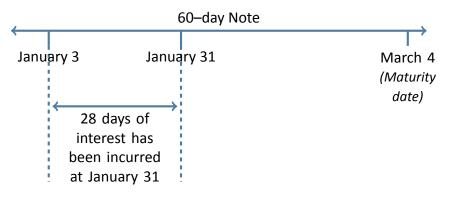


Figure 3.6: Interest Incurred During an Accounting Period

The formula for calculating interest when the term is expressed in days is:

$$\label{eq:Interest} \text{Interest} = \text{Principal} \times \text{Interest rate} \times \frac{\text{Elapsed time in days}}{365}$$

The interest expense accrued at January 31 is calculated as:

Interest = \$6,000  $\times$  0.04  $\times$   $\frac{28}{365}$  = \$18 (rounded to nearest whole dollar)

<sup>&</sup>lt;sup>1</sup>The maturity date is March 4, 2015 calculated as: January 31 less January 3 = 28 days + 28 days in February = 56 days + 4 days = March 4.

Interest is normally expressed as an annual rate. Therefore, the 28 days must be divided by the 365 days in a year. Normally all interest calculations in this textbook are rounded to two decimal places. However, for simplicity of demonstrations in this chapter, we will round to the nearest whole dollar.

BDCC's adjusting entry on January 31 is:

	General Journal				
Date	Account/Explanation	PR	Debit	Credit	
Jan 31	Interest Expense		18		
	Interest Payable			18	
	To adjust for accrued interest; \$6,000 X				
	4% X 28/365 = \$18.41 (rounded to \$18 for				
	illustrative purposes in this chapter).				

This adjusting entry enables BDCC to include the interest expense on the January income statement even though the payment has not yet been made. The entry creates a payable that will be reported as a liability on the balance sheet at January 31.

When the adjusting entry is posted, the accounts appear as:



On February 28, interest will again be accrued and recorded as:

General Journal				
Date	Account/Explanation	PR	Debit	Credit
Feb 28	Interest Expense		18	
	Interest Payable			18
	To adjust for accrued interest; \$6,000 X			
	4% X 28/365 = \$18.41 (rounded to \$18 for			
	illustrative purposes in this chapter).			

On March 4 when the bank loan matures, Big Dog will pay the interest and principal and record the following entry:

### 114 Financial Accounting and Adjusting Entries

	General Journal					
Date	Account/Explanation	PR	Debit	Credit		
Mar 4	Interest Expense		3			
	Interest Payable		36			
	Bank Loan		6,000			
	Cash			6039		
	To record payment of the bank loan and					
	interest; interest expense for March is					
	\$6,000 X 4% X 4/365 = \$2.63 (rounded to					
	\$3 for illustrative purposes in this chapter).					

The \$36 debit to interest payable will cause the Interest Payable account to go to zero since the liability no longer exists once the cash is paid. Notice that the total interest expense recorded on the bank loan was 39 - 18 expensed in January, 18 expensed in February, and 3 expensed in March. The interest expense was matched to the life of the bank loan.

# Accruing Income Tax Expense

Another adjustment that is required for Big Dog Carworks Corp. involves the recording of corporate income taxes. In most jurisdictions, a corporation is taxed as an entity separate from its shareholders. For simplicity, assume BDCC's income tax due for January 2015 is \$500. The adjusting entry is at January 31:

	General Journal			
Date	Account/Explanation	PR	Debit	Credit
Jan 31	Income Tax Expense		500	
	Income Tax Payable			500
	To adjust for January accrued income tax.			

When the adjusting entry is posted, the accounts appear as follows:



The above adjusting entry enables the company to match the income tax expense accrued in January to the income earned during the same month.

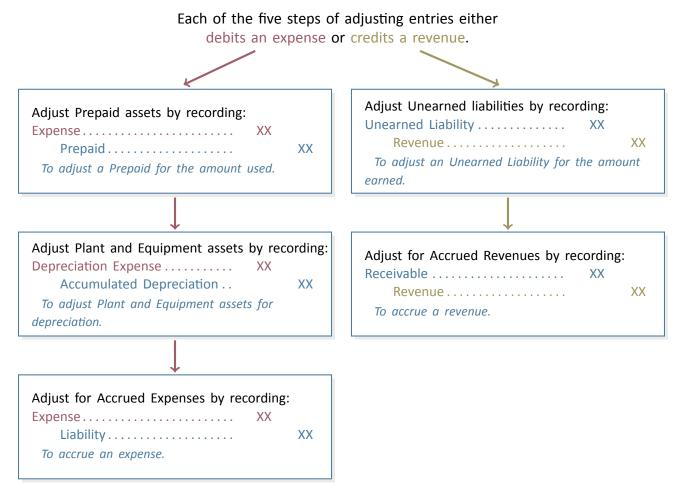


An exploration is available on the Lyryx site. Log into your Lyryx course to run Accrued Expenses.



An exploration is available on the Lyryx site. Log into your Lyryx course to run Collection/Payment of Accrual Adjustments in the Next Accounting Period.

The five types of adjustments discussed in the previous paragraphs are summarized in Figure 3.7.



- 1. An accrued revenue is a revenue that has been earned but has not yet been collected or recorded.
- 2. An accrued expense is an expense that has been incurred but has not yet been paid or recorded.

### Figure 3.7: Summary of the Five Types of Adjusting Entries

# 3.3 The Adjusted Trial Balance

LO3 – Prepare an adjusted trial balance and explain its use. In the last section, adjusting entries were recorded and posted. As a result, some account balances reported on the January 31, 2015 unadjusted trial balance in Figure 2 have changed. Recall that an unadjusted trial balance reports account balances *before* adjusting entries have been recorded and posted. An **adjusted trial balance** reports account balances *after* adjusting entries have been recorded and posted. Figure 3.8 shows the adjusted trial balance for BDCC at January 31, 2015.

In Chapters 1 and 2, the preparation of financial statements was demonstrated using BDCC's *unadjusted* trial balance. We now know that an adjusted trial balance must be used to prepare financial statements.

Big Dog Carworks Corp.

Adjusted Trial Balan	•			
At January 31, 201	5			
	Account Balance			
Account	Debit	Credit		
Cash	\$3,700			
Accounts receivable	2,400			
Prepaid insurance	2,200			
Equipment	3,000			
Accumulated depreciation – equipment		\$25		
Truck	8,000			
Accumulated depreciation – truck		100		
Bank loan		6,000		
Accounts payable		700		
Interest payable		18		
Unearned repair revenue		100		
Income tax payable		500		
Share capital		10,000		
Dividends	200			
Repair revenue		10,700		
Depreciation expense – equipment	25			
Depreciation expense – truck	100			
Rent expense	1,600			
Insurance expense	200			
Interest expense	18			
Salaries expense	3,500			
Supplies expense	2,000			
Truck operation expense	700			
Income tax expense	500			
Total debits and credits	\$28,143	\$28,143		

### Figure 3.8: BDCC's January 31, 2015 Adjusted Trial Balance



An exploration is available on the Lyryx site. Log into your Lyryx course to run Adjusted Trial Balance.

# **3.4 Using the Adjusted Trial Balance to Prepare Financial State**ments

LO4 -	Use an
adjusted	trial
balance	to pre-
pare	financial
statemer	nts.

In the last section, we saw that the adjusted trial balance is prepared after journalizing and posting the adjusting entries. This section shows how financial statements are prepared using the adjusted trial balance.

Big Dog Carworks Corp.
Adjusted Trial Balance
January 31, 2015

Account	Debit	Credit	
Cash	\$3,700		Asset accounts, liability ac-
Accounts receivable	2,400		counts, and the equity ac-
Prepaid insurance	2,200		counts from the statement
Equipment	3,000		of changes in equity are
Accumulated depreciation – equipment		\$    25	used to prepare the balance
Truck	8,000		sheet.
Accumulated depreciation – truck		100	1
Bank loan		6,000	
Accounts payable		700	
Interest payable		18	
Unearned repair revenue		100	Share capital, dividends,
Income tax payable		500	and the net income/loss
Share capital		10,000	from the income statement
Dividends	200		are used to prepare the
Repair revenue		10,700	statement of changes in
Depreciation expense – equipment	25		equity.
Depreciation expense – truck	100		Î
Rent expense	1,600		Revenue and expense ac-
Insurance expense	200		counts are used to prepare
Interest expense	18		the income statement.
Salaries expense	3,500		
Supplies expense	2,000		
Truck operation expense	700		
Income tax expense	500		J
Total debits and credits	\$28,143	\$28,143	

# Figure 3.9: BDCC's January 31, 2015 Adjusted Trial Balance and Links Among Financial Statements

The income statement is prepared first, followed by the statement of changes in equity as shown below.

## Big Dog Carworks Corp. Adjusted Trial Balance At January 31, 2015

Account	Debit	Credit						
Cash	\$ 3,700			Big	g Dog Carwork	s Corp.		
Accounts receivable	2,400		Income Statement					
Prepaid insurance	2,200			For the Me	onth Ended Ja	nuary 31, 20	015	
Equipment	3,000							
Accum. dep. – equipment		\$ 25	(	Revenues				
Truck	8,000			Repair revenue			\$10,700	
Accum. dep. – truck		100						
Bank loan		6,000		Expenses				
Accounts payable		700		Salaries expense		\$3,500		
Interest payable		18		Supplies expense		2,000		
Unearned revenue		100		Rent expense		1,600		
Income tax payable		500	N	Truck operation ex	pense	700		
Share capital		10,000	/	Income tax expense	se	500		
Dividends	200		/	Insurance expense		200		
Repair revenue		10,700	) / L	Dep. expense – tru	uck	100		
Dep. expense – equipment	25			Dep. expense – eq	Juipment	25		
Dep. expense – truck	100			Interest expense		18	_	
Rent expense	1,600		/	Total expenses			8,643	
Insurance expense	200		U U	Net income			\$2,057	
Interest expense	18		ſ			Γ		
Salaries expense	3,500				Carworks Cor		Net income is trans- ferred to the Statem	ent of
Supplies expense	2,000			Statement	of Changes in	Equity	Changes in Equity as	s part
Truck operation expense	700			For the Month	Ended January	y 31, 2015	of retained earnings	•
Income tax expense	500	•	)			L		
	\$28,143	\$28,143			Share	Retained	Total	
					capital	earnings	equity	
Share capital and dividends are t	rans-		Balance a	at beginning of period	\$ -0-	\$ -0-	\$ -0-	
ferred to the Statement of Chang Equity. Dividends is part of retain			Shares is:	sued	10,000		10,000	
earnings because it is a distributi	on of		Dividend	S		(200)	(200)	
net income.			Net incor	ne		2,057	← 2,057	
			Balance a	at end of period	\$10,000	\$1,857	\$11,857	
						-		

# 3.4. Using the Adjusted Trial Balance to Prepare Financial Statements = 119

The balance sheet can be prepared once the statement of changes in equity is complete.

These accounts are used t			Big Dog Carworks Co Balance Sheet	rp.		
0 0	works Corp. alance		At January 31, 2015			
At Januar	y 31, 2015		Assets			
			Cash	\$ 3,700		
Account	Debit	Credit	Accounts receivable	2,400		
Cash	\$ 3,700		Prepaid insurance	2,200		
Accounts receivable	2,400		Equipment \$3,00			
Prepaid insurance	2,200			25 2,975		
Equipment	3,000		Truck \$8,00			
Accum. dep. – equipment		\$ 25	Less: Accum. dep. 10			
Truck	8,000		Total assets	\$19,175		
Accum. dep. – truck		100				
Bank loan		6,000	Liabilities			
Accounts payable		700	Bank loan	\$ 6,000		
Interest payable		18	Accounts payable	700		
Unearned revenue		100	Interest payable	18		
Income tax payable		500	Unearned repair revenue	100		
Share capital		10,000	Income tax payable	500		
Dividends	200		Total liabilities	\$7,318		
Repair revenue		10,700				
Dep. expense – equipmer	nt 25		Equity			
Dep. expense – truck	100		Share capital \$10,00	00 🔪		
Rent expense	1,600		Retained earnings 1,85	57 ∫		
Insurance expense	200		Total equity	11,857		
Interest expense	18		Total liabilities and equity	\$19,175		
Salaries expense	3,500					
Supplies expense	2,000		The share capital and retained ear	aings		
Truck operation expense	700		balances are transferred to the bal	ance		
Income tax expense	500		sheet from the statement of chang	es in		
	\$28,143	\$28,143	equity.			

Notice how accumulated depreciation is shown on the balance sheet.

100	1,500	
1,800	900	
1,500	300	
2,800	1,290	
2,300		
Office Salar	ies Expense	
	es Esperae 1,400	
Office Salar	1,400 700	
Office Salar	1,400	
Office Salar	1,400 700	

An exploration is available on the Lyryx site. Log into your Lyryx course to run Adjustments and Financial Statements.

# 3.5 The Accounting Cycle

LO5	<ul> <li>Identify</li> </ul>
and	explain
the	steps in
the	accounting
cycle	

The concept of the accounting cycle was introduced in Chapter 2. The accounting cycle consists of the steps followed each accounting period to prepare financial statements. These eight steps are:

Step 1: Transactions are analyzed and recorded in the general journal

*Step 2: The journal entries in the general journal are posted to accounts in the general ledger* 

Step 3: An unadjusted trial balance is prepared to ensure total debits equal total credits

Step 4: The unadjusted account balances are analyzed and adjusting entries are journalized in the general journal and posted to the general ledger

Step 5: An adjusted trial balance is prepared to prove the equality of debits and credits

Step 6: The adjusted trial balance is used to prepare financial statements

Step 7: Closing entries are journalized and posted

Step 8: Prepare a post-closing trial balance

Steps 1 through 6 were introduced in this and the preceding chapters. Steps 7 and 8 are discussed in the next section.



An exploration is available on the Lyryx site. Log into your Lyryx course to run Reviewing the Accounting Cycle.

# **3.6 The Closing Process**

LO6 – Explain the use of and prepare closing entries and a postclosing trial balance. At the end of a fiscal year, after financial statements have been prepared, the revenue, expense, and dividend account balances must be zeroed so that they can begin to accumulate amounts belonging to the new fiscal year. To accomplish this, *closing entries* are journalized and posted. **Closing entries** transfer each revenue and expense account balance, as well as any balance in the Dividend account, into retained earnings. Revenues, expenses, and dividends are therefore referred to as **temporary accounts** because their balances are zeroed at the end of each accounting period. Balance sheet accounts, such as retained earnings, are **permanent accounts** because they have a continuing balance from one fiscal year to the next. The closing process transfers temporary account balances into a permanent account, namely retained earnings. The four entries in the closing process are detailed below.

### Entry 1: Close the revenue accounts to the income summary account

A single compound closing entry is used to transfer revenue account balances to the *income summary account*. The **income summary** is a checkpoint: once all revenue and expense account balances are transferred/closed to the income summary, the balance in the Income Summary account must be equal to the net income/loss reported on the income statement. If not, the revenues and expenses were not closed correctly.

### Entry 2: Close the expense accounts to the Income Summary account

The expense accounts are closed in one compound closing journal entry to the Income Summary account. All expense accounts with a debit balance are credited to bring them to zero. Their balances are transferred to the Income Summary account as an offsetting debit.

After entries 1 and 2 above are posted to the Income Summary account, the balance in the income summary must be compared to the net income/loss reported on the income statement. If the income summary balance does not match the net income/loss reported on the income statement, the revenues and/or expenses were not closed correctly.

### Entry 3: Close the income summary to retained earnings

The Income Summary account is closed to the Retained Earnings account. This procedure transfers the balance in the income summary to retained earnings. Again, the amount closed from the income summary to retained earnings must always equal the net income/loss as reported on the income statement.

Note that the Dividend account is **not** closed to the Income Summary account because dividends is not an income statement account. The dividend account is closed in Entry 4.

### Entry 4: Close dividends to retained earnings

The Dividend account is closed to the Retained Earnings account. This results in transferring the balance in dividends, a temporary account, to retained earnings, a permanent account.

The balance in the Income Summary account is transferred to retained earnings because the net income (or net loss) belongs to the shareholders. The closing entries for Big Dog Carworks Corp. are shown in Figure 3.10.

	GENERAL JOURNAL			Page 1
Date	Description	F	Debit Credi	
2015				
	Closing Entries			
Jan. 31	Repair Revenue		10700-	
	Income Summary			10700-
	To close the revenue account balance	·		
	Income Summary		8643-	
	Depreciation expense – equipmer	nt		2 5 -
	Depreciation expense – truck			100-
	Income tax expense		500-	
	Insurance expense			200-
	Interest expense			18-
	Rent expense			1600-
	Salaries expense			3500-
	Supplies expense			2000-
	Truck operation expense			700-
	To close expense account balances.			
	Income Summary		2057-	
	Retained earnings			2057-
	To close income summary to retained	earning	gs	
	Retained Earnings		200-	
	Dividends			200-
	To close dividends to retained earning	gs. 📗		

**Figure 3.10: Closing Entries** 

# Posting the Closing Entries to the General Ledger

When entries 1 and 2 are posted to the general ledger, the balances in all revenue and expense accounts are transferred to the Income Summary account. The transfer of these balances is shown in Figure 3.11. Notice that a zero balance results for each revenue and expense account after the closing entries are posted, and there is a \$2,057 credit balance in the income summary. The income summary balance agrees to the net income reported on the income statement.

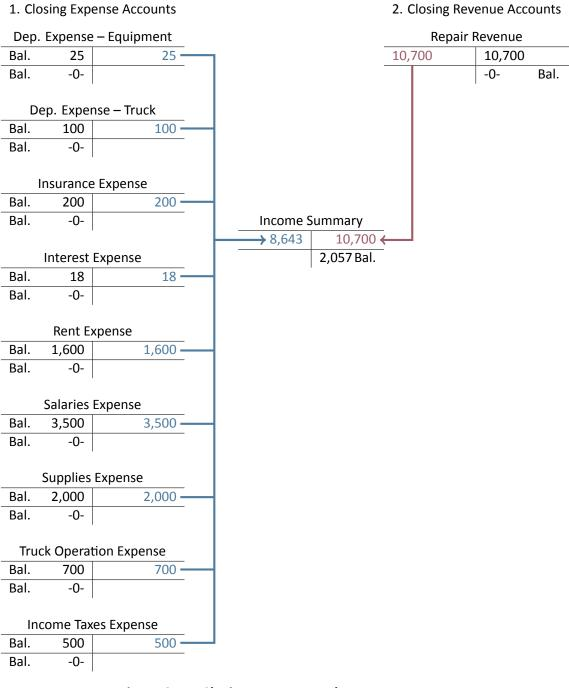


Figure 3.11: Closing Revenue and Expense Accounts

When the income summary is closed to retained earnings in the third closing entry, the \$2,057 credit balance in the income summary account is transferred into retained earnings as shown in Figure 3.12. As a result, the income summary is left with a zero balance.

### 3. Closing the Income Summary Account

Income Summary			
	8,643	10,700	
	- 2,057	2,057	Bal.
Bal.	-0-		
		-	

Figure 3.12: Closing the Income Summary Account

This example demonstrated closing entries when there was a net income. When there is a net loss, the Income Summary account will have a debit balance after revenues and expenses have been closed. To close the Income Summary account when there is a net loss, the following closing entry is required:

	General Journal			
Date	Account/Explanation	PR	Debit	Credit
	Retained Earnings		XX	хх
	To close the net loss, a debit balance in the income summary, to retained earnings.			

Finally, when dividends is closed to retained earnings in the fourth closing entry, the \$200 debit balance in the Dividends account is transferred into retained earnings as shown in Figure 3.13. After the closing entry is posted, the Dividends account is left with a zero balance and retained earnings is left with a credit balance of \$1,857. Notice that the \$1,857 must agree to the retained earnings balance calculated on the statement of changes in equity.

4. Closing the Dividends Account

Dividends			Retained	Earnings		
	200	200 -		→ 200	2,057	
Bal.	-0-				1,857	Bal.

Figure 3.13:	<b>Closing the Dividends Account</b>
--------------	--------------------------------------

Store Suppl		
100	1,500	
1,000	900	
1.500	300	
2,800	1,290	
2,300		
Office Salar	ies Expense	
	1,400	
Office Salar	1,400 700	
Office Salar	1,400	
Office Salar	1,400 700	

An exploration is available on the Lyryx site. Log into your Lyryx course to run Closing Entries.

# The Post–Closing Trial Balance

A **post-closing trial balance** is prepared immediately following the posting of closing entries. The purpose is to ensure that the debits and credits in the general ledger are equal and that all temporary accounts have been closed. The post-closing trial balance for Big Dog Carworks Corp. appears below.

Big Dog Carworks Corp.

Post-Closing Trial Bala	ance		
January 31, 2015			
Account	Debit	Credit	
Cash	\$ 3,700		
Accounts receivable	2,400		
Prepaid insurance	2,200		
Equipment	3,000		
Accumulated depreciation – equipment		\$25	
Truck	8,000		
Accumulated depreciation – truck		100	Only permanent
Bank loan		6,000	accounts remain.
Accounts payable		700	
Interest payable		18	
Unearned repair revenue		100	
Income taxes payable		500	
Share capital		10,000	
Retained earnings		1,857	
Total debits and credits	\$19,300	\$19,300	

# Note that only balance sheet accounts, the permanent accounts, have balances and are carried forward to the next accounting year. All temporary accounts begin the new fiscal year with a zero balance, so they can be used to accumulate amounts belonging to the new time period.



An exploration is available on the Lyryx site. Log into your Lyryx course to run Closing Errors.

# **Summary of Chapter 3 Learning Objectives**

# LO1 – Explain how the timeliness, matching, and recognition GAAP require the recording of adjusting entries.

Financial statements must be prepared in a timely manner, at minimum, once per fiscal year. For statements to reflect activities accurately, revenues and expenses must be recognized and reported in the appropriate accounting period. In order to achieve this type of matching, adjusting entries need to be prepared. LO2 – Explain the use of and prepare the adjusting entries required for prepaid expenses, depreciation, unearned revenues, accrued revenues, and accrued expenses.

Adjusting entries are prepared at the end of an accounting period. They allocate revenues and expenses to the appropriate accounting period regardless of when cash was received/paid. The five types of adjustments are:

Expense	XX		Ree
Prepaid		XX	
To adjust prepaid for the amount used/ex	pired.		T
Depreciation Expense	ХХ		Exp
Accumulated Depreciation		XX	
To allocate the cost of a plan or equipmen	nt		T
asset over its useful life.			
Unearned Revenue	ХХ		
Revenue		ХХ	
To adjust unearned amounts for amount	earne	d.	

Receivable	XX	
Revenue		ΧХ
To adjust for accrued revenue.		
Expense	ХХ	
Payable		XX
To adjust for accrued expense.		

# LO3 – Prepare an adjusted trial balance and explain its use.

The adjusted trial balance is prepared using the account balances in the general ledger after adjusting entries have been posted. Debits must equal credits. The adjusted trial balance is used to prepare the financial statements.

# LO4 – Use an adjusted trial balance to prepare financial statements.

Financial statements are prepared based on adjusted account balances.

# LO5 – Identify and explain the steps in the accounting cycle.

The steps in the accounting cycle are followed each accounting period in the recording and reporting of financial transactions. The steps are:

- 1. Transactions are analyzed and recorded in the general journal.
- 2. The journal entries in the general journal are posted to accounts in the general ledger.
- 3. An unadjusted trial balance is prepared to ensure total debits equal total credits.

- 4. The unadjusted account balances are analyzed, and adjusting entries are journalized in the general journal and posted to the general ledger.
- 5. An adjusted trial balance is prepared to prove the equality of debits and credits.
- 6. The adjusted trial balance is used to prepare financial statements.
- 7. Closing entries are journalized and posted.
- 8. Prepare a post-closing trial balance.

# LO6 – Explain the use of and prepare closing entries and a post-closing trial balance.

After the financial statements have been prepared, the temporary account balances (revenues, expenses, and dividends) are transferred to retained earnings, a permanent account, via closing entries. The result is that the temporary accounts will have a zero balance and will be ready to accumulate transactions for the next accounting period. The four closing entries are:

Revenue Income Summary To close each revenue to the income su	XX			
Income Summary	XX			
Income Summary	XX	OR	Retained EarningsXXIncome SummaryTo close a net loss in income summary to retained earnings.	xx
Retained Earnings Dividends To close dividends to retained earnings	XX XX 5.			

The post-closing trial balance is prepared after the closing entries have been posted to the general ledger. The post-closing trial balance will contain only permanent accounts because all the temporary accounts have been closed.

# **Discussion Questions**

1. Explain the sequence of financial transactions that occur continuously during an accounting time period. What is this sequence of activities called?

- 2. Do you have to wait until the operating cycle is complete before you can measure income using the accrual basis of accounting?
- 3. What is the relationship between the matching concept and accrual accounting? Are revenues matched to expenses, or are expenses matched to revenues? Does it matter one way or the other?
- 4. What is the impact of the going concern concept on accrual accounting?
- 5. Identify three different categories of expenses.
- 6. What are adjusting entries and why are they required?
- 7. Why are asset accounts like Prepaid Insurance adjusted? How are they adjusted?
- 8. How are plant and equipment asset accounts adjusted? Is the procedure similar to the adjustment of other asset and liability accounts at the end of an accounting period?
- 9. What is a *contra account* and why is it used?
- 10. How are liability accounts like Unearned Repair Revenue adjusted?
- 11. Explain the term *accruals*. Give examples of items that accrue.
- 12. Why is an adjusted trial balance prepared?
- 13. How is the adjusted trial balance used to prepare financial statements?
- 14. List the eight steps in the accounting cycle.
- 15. Which steps in the accounting cycle occur continuously throughout the accounting period?
- 16. Which steps in the accounting cycle occur only at the end of the accounting period? Explain how they differ from the other steps.
- 17. Give examples of revenue, expense, asset, and liability adjustments.
- 18. In general, income statement accounts accumulate amounts for a time period not exceeding one year. Why is this done?
- 19. Identify which types of general ledger accounts are temporary and which are permanent.
- 20. What is the income summary account and what is its purpose?
- 21. What is a post-closing trial balance and why is it prepared?

## **Exercises**

#### EXERCISE 3–1 (LO1,2) Adjusting Entries

The following are account balances of Graham Corporation:

Account Title	Amount in Unadjusted Trial Balance	Balance after Adjustment
Interest Receivable	\$ -0-	\$110
Prepaid Insurance	1,800	600
Interest Payable	-0-	90
Salaries Payable	-0-	450
Unearned Rent	700	200

#### Required:

- a. Enter the unadjusted balance for each account in the following T-accounts: Interest Receivable, Prepaid Insurance, Interest Payable, Salaries Payable, Unearned Rent, Interest Earned, Rent Earned, Insurance Expense, Interest Expense, and Salaries Expense.
- **b.** Reconstruct the adjusting entry that must have been recorded for each account.
- **c.** Post these adjusting entries and agree ending balances in each T-account to the adjusted balances above.
- d. List revenue and expense amounts for the period.

#### EXERCISE 3–2 (LO1,2) Adjusting Entries

The trial balance of Lauer Corporation at December 31, 2015 follows, before and after the posting of adjusting entries.

	Trial B	alance	Adjus	tments	-	isted alance
	Dr.	Cr.	Dr.	Cr.	Dr.	Cr.
Cash	\$4,000				\$4,000	
Accounts Receivable	5,000				5,000	
Prepaid Insurance	3,600				3,300	
Prepaid Rent	1,000				500	
Truck	6,000				6,000	
Accumulated Depreciation		\$-0-				\$1,500
Accounts Payable		7,000				7,400
Salaries Payable						1,000
Unearned Rent		1,200				600
Share Capital		2,700				2,700
Revenue		25,000				25,000
Rent Earned						600
Advertising Expense	700				700	
Commissions Expense	2,000				2,000	
Depreciation Expense					1,500	
Insurance Expense					300	
Interest Expense	100				500	
Rent Expense	5,500				6,000	
Salaries Expense	8,000				9,000	
Totals	\$35,900	\$35,900			\$38,800	\$38,800

### Required:

- **a.** Indicate in the "Adjustments" column the debit or credit difference between the unadjusted trial balance and the adjusted trial balance.
- **b.** Prepare in general journal format the adjusting entries that have been recorded. Include descriptions.

### EXERCISE 3–3 (LO1,2) Adjusting Entries

The following data are taken from an unadjusted trial balance at December 31, 2015:

Prepaid Rent	\$	600
Office Supplies		700
Income Taxes Payable		-0-
Unearned Commissions	1	L,500
Salaries Expense	5	5,000

Additional Information:

- (a) The prepaid rent consisted of a payment for three months' rent at \$200 per month for December 2015, January 2016, and February 2016.
- (b) Office supplies on hand at December 31, 2015 amounted to \$300.
- (c) The estimated income taxes for 2015 are \$5,000.
- (d) All but \$500 in the Unearned Commissions account has been earned in 2015.
- (e) Salaries for the last three days of December amounting to \$300 have not yet been recorded.

#### Required:

- a. Prepare all necessary adjusting entries in general journal format.
- **b.** Calculate the cumulative financial impact on assets, liabilities, equity, revenue and expense if these adjusting entries are not made.

#### EXERCISE 3–4 (LO1,2) Adjusting Entries

The following are general ledger accounts extracted from the records of Bernard Inc. at December 31, 2015, its year-end ('Bal' = unadjusted balance):

Prepaid Advertising	Accounts Payable	Share Capital
Bal. 1,000 500	Bal. 15,00	I
	20	
	10	
Unused Supplies	40	
Bal. 750 400	80	
	Colorios Dovoblo	Advertising Expense
Fauinment	Salaries Payable	500
Equipment Bal. 21,750	70	0
Bal. 21,750	Unearned Subscriptions	Commissions Expense
Acc. Dep'n – Equipment	5,000 Bal. 10,00	
Bal. 1,500	3,000   Bal. 10,00	0 000
250		Dep'n Expense – Equipment
		250
		Maintenance Expense
		200
		Salaries Expense
		Bal. 9,500
		700
		Supplies Expense
		Bal. 2,500
		400
		Telephone Expense
		100
		Utilities Expense
		400

**Required**: Prepare in general journal format the adjusting entries that were posted. Include plausible descriptions/narratives for each adjustment.

### EXERCISE 3–5 (LO1,2) Adjusting Entries

The following unadjusted accounts are extracted from the general ledger of A Corp. at December 31, 2015:

Truc	k	Depreciation Expense – Truck		Acc. Dep	o'n – Truck
10,000		1,300			1,300

Additional Information: The truck was purchased January 1, 2015. It has an estimated useful life of 4 years.

**Required**: Prepare the needed adjusting entry at December 31, 2015.

#### EXERCISE 3–6 (LO1,2) Adjusting Entries

The following unadjusted accounts are taken from the records of B Corp. at December 31, 2015:

Bank LoanInterest ExpenseInterest Payable12,0001,100100

Additional Information: The bank loan was received on January 1, 2015. It bears interest at 10 per cent.

**Required**: Prepare the adjusting entry at December 31, 2015.

### EXERCISE 3–7 (LO1,2) Adjusting Entries

The following general ledger accounts and additional information are taken from the records of Wolfe Corporation at the end of its fiscal year, December 31, 2015.

Cash	101	Unused Supplies	173	Advertising Exp.	610
Bal. 2,700		Bal. 700		Bal. 200	
Accounts Receivable Bal. 2,000	110	Share Capital Bal.	<i>320</i> 3,800	Salaries Expense Bal. 4,500	656
Prepaid Insurance Bal. 1,200	161	Repair Revenue Bal.	450 7,750	Telephone ExpenseBal.250	669

### Additional Information:

- (a) The prepaid insurance is for a one-year policy, effective July 1, 2015.
- (b) A physical count indicated that \$500 of supplies is still on hand.

(c) A \$50 December telephone bill has been received but not yet recorded.

**Required**: Record all necessary adjusting entries in general journal format.

#### EXERCISE 3–8 (LO2) Adjusting Entries

Below are descriptions of various monthly adjusting entries:

- 1. Adjusting entry for revenue earned but not yet billed to the customer.
- 2. Adjusting entry for cash received from a customer for revenue not yet earned.
- 3. Adjusting entry for revenue earned that was originally received as cash in advance in the previous month.
- 4. Adjusting entry for services received from a supplier, but not yet paid.
- 5. Adjusting entry for cash paid to a supplier for repair services not yet received.
- 6. Adjusting entry for repair services received that was originally paid as cash in advance to the supplier in the previous month.
- 7. Adjusting entry for salaries earned by employees, but not yet paid.
- 8. Adjusting entry for annual depreciation expense for equipment.

**Required**: For each description above, identify the likely journal entry debit and credit account.

#### EXERCISE 3–9 (LO2) Adjusting Entries

Turner Empire Co. employs 65 employees. The employees are paid every Monday for work done from the previous Monday to the end-of-business on Friday, or a 5-day work week. Each employee earns \$80 per day.

#### Required:

- 1. Calculate the total weekly payroll cost and the salary adjustment at March 31, 2016.
- 2. Prepare the adjusting entry at March 31, 2016.
- 3. Prepare the subsequent cash entry on April 4, 2016.

#### EXERCISE 3–10 (LO1,2,3) Adjusting Entries

Below is a trial balance for Quertin Quick Fix Ltd. at October 31, 2016 with three sets of debit/credit columns. The first set is before the October month-end adjusting entries, and the third column is after the October month-end adjusting entries.

	Trial	Quick Fix Ltd. Balance per 31, 2016				
	Unadjusted <sup>·</sup>	Trial Balance	Adjust	tments	Adjusted Tr	ial Balance
	Debit	Credit	Debit	Credit	Debit	Credit
Accounts payable		\$225,000				\$225,500
Accounts receivable	\$325,000				\$395,000	
Accrued salaries payable		5,000				9,500
Accumulated depreciation, equipment	1,500					2,500
Advertising expense	1,500				1,500	
Cash	80,000				118,700	
Depreciation expense	800				1,800	
Equipment	150,000				150,000	
Land	150,000				150,000	
Maintenance service expenses	1,000				1,000	
Notes payable		210,000				210,000
Office supplies	5,000				5,000	
Prepaid advertising expenses	15,000				16,300	
Rent expense	14,000				14,000	
Retained earnings		37,800				37,800
Salaries expense	45,000				49,500	
Service revenue		300,000				370,000
Share capital		10,000				10,000
Unearned service revenue		10,000				50,000
Utilities expense	12,000				12,500	
	\$799,300	\$799,300			\$915,300	\$915,300

**Required**: Determine the differences for all the account balances and identify the most likely adjusting entries that would have been recorded in October to correspond to these differences.

#### EXERCISE 3–11 (LO3) Prepare an Adjusted Trial Balance

After Bernard Inc. completed its first year of operations on December 31, 2015, the following adjusted account balances appeared in the general ledger.

Exercises 137

Prepaid Advertising	Accounts Payable	Share Capital
1,000	13,250	8,000
Supplies		Subscription Revenue
750		5,000
Equipment	Salaries Payable	Advertising Expense
21,750	700	500
Acc. Dep'n – Equipment	Unearned Subscriptions	Commissions Expense
1,500	10,000	800
		Dep'n Expense – Equipment
		250
		Maintenance Expense
		200
		Salaries Expense
		10,200
		Supplies Expense
		2,500
		Telephone Expense
		100
		Utilities Expense
		400

**Required**:Prepare an adjusted trial balance at December 31, 2015.

### EXERCISE 3–12 (LO6) Closing Entries

Below is the adjusted trial balance for Quefort Ltd. as at September 30, 2016:

	Debit	Credit
Accounts payable		\$ 23,250
Accounts receivable	\$106,800	
Accrued salaries payable		8,700
Accumulated depreciation, building		200
Accumulated depreciation, equipment		3,200
Advertising expense	4,050	
Building	111,000	
Cash	87,300	
Cash dividends	5,000	
Depreciation expense	2,380	
Equipment	15,000	
Income tax expense	4,500	
Income taxes payable		4,500
Insurance expense	3,700	
Interest expense	150	
Interest payable		150
Repair expense	7,800	
Notes payable		30,000
Office supplies	1,800	
Prepaid insurance expense	12,790	
Rent expense	22,500	
Retained earnings		65,470
Salaries expense	41,700	
Service revenue		276,000
Share capital		1,500
Shop supplies expense	750	
Unearned service revenue		37,500
Utilities expense	23,250	
	\$450,470	\$450,470

**Required**: Prepare the closing entries.

#### EXERCISE 3–13 (LO6) Prepare Closing Entries and a Post-Closing Trial Balance

The following alphabetized adjusted trial balance information is available for Willis Inc. at December 31, 2015. Assume all accounts have normal balances.

Accounts Payable	\$ 4,400
Accounts Receivable	3,600
Accumulated Depreciation – Machinery	2,800
Accumulated Depreciation – Warehouse	8,000
Bank Loan	47,600
Cash	12,000
Commissions Earned	20,000
Depreciation Expense – Machinery	900
Depreciation Expense – Warehouse	1,200
Dividends	14,000
Insurance Expense	1,800
Interest Expense	2,365
Interest Payable	1,200
Land	15,000
Machinery	20,000
Retained Earnings	36,000
Salaries Expense	33,475
Salaries Payable	1,970
Share Capital	52,100
Subscriptions Revenue	17,630
Supplies	2,500
Supplies Expense	15,800
Unearned Fees	800
Utilities Expense	2,860
Warehouse	67,000

**Required**: Prepare closing entries and a post-closing trial balance.

## Problems

#### PROBLEM 3–1 (LO1,2) Adjusting Entries

The following unrelated accounts are extracted from the records of Meekins Limited at December 31, its fiscal year-end:

		Balance	
		Unadjusted	Adjusted
(a)	Prepaid Rent	\$ 900	\$ 600
(b)	Wages Payable	500	700
(c)	Income Taxes Payable	-0-	1,000
(d)	Unearned Commissions Revenue	4,000	3,000
(e)	Other Unearned Revenue	25,000	20,000
(f)	Advertising Expense	5,000	3,500
(g)	Depreciation Expense – Equipment	-0-	500
(h)	Supplies Expense	850	625
(i)	Truck Operation Expense	4,000	4,500

**Required**: For each of the above unrelated accounts, prepare the most likely adjusting entry including plausible description/narrative.

# PROBLEM 3–2 (LO1,2) Adjusting Entries Watch video

The unadjusted trial balance of Lukas Films Corporation includes the following account balances at December 31, 2015, its fiscal year-end. Assume all accounts have normal debit or credit balances as applicable.

Prepaid Rent	\$ 1,500
Unused Supplies	-0-
Equipment	2,400
Unearned Advertising Revenue	1,000
Insurance Expense	900
Supplies Expense	600
Telephone Expense	825
Wages Expense	15,000

The following information applies at December 31:

- a. A physical count of supplies indicates that \$100 of supplies have not yet been used at December 31.
- b. A \$75 telephone bill for December has been received but not recorded.
- c. One day of wages amounting to \$125 remains unpaid and unrecorded at December 31; the amount will be included with the first Friday payment in January.
- d. The equipment was purchased December 1; it is expected to last 2 years. No depreciation has yet been recorded.
- e. The prepaid rent is for three months: December 2015, January 2016, and February 2016.
- f. Half of the unearned advertising has been earned at December 31.
- g. The \$900 balance in Insurance Expense is for a one-year policy, effective August 1, 2015.

**Required**: Prepare all necessary adjusting entries at December 31, 2015. Descriptions are not needed.

#### PROBLEM 3–3 (LO1,2) Adjusting Entries

The unadjusted trial balance of Mighty Fine Services Inc. includes the following account balances at December 31, 2015, its fiscal year-end. No adjustments have been recorded. Assume all accounts have normal debit or credit balances.

Notes Receivable	\$10,000
Prepaid Rent	-0-
Prepaid Insurance	600
Unused Supplies	500
Bank Loan	5,000
Subscription Revenue	9,000
Rent Expense	3,900
Truck Operation Expense	4,000

The following information applies to the fiscal year-end:

- (a) Accrued interest of \$250 has not yet been recorded on the Notes Receivable.
- (b) The \$600 prepaid insurance is for a one-year policy, effective September 1, 2015.
- (c) A physical count indicates that \$300 of supplies is still on hand at December 31.
- (d) Interest on the bank loan is paid on the fifteenth day of each month; the unrecorded interest for the last 15 days of December amounts to \$25.

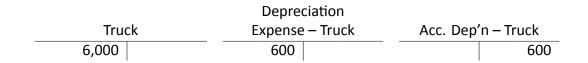
- (e) The Subscription Revenue account consists of one \$9,000 cash receipt for a 6-month subscription to the corporation's Computer Trends report; the subscription period began December 1, 2015.
- (f) Three days of salary amounting to \$300 remain unpaid and unrecorded at December 31.
- (g) The rent expense account should reflect 12 months of rent. The monthly rent expense is \$300.
- (h) A bill for December truck operation expense has not yet been received; an amount of \$400 is owed.

**Required**: Prepare all necessary adjusting entries at December 31, 2015. Descriptions are not needed.

#### PROBLEM 3–4 (LO1,2) Adjusting Entries

The following accounts are taken from the records of Bill Pitt Corp. at the end of its first 12 months of operations ended December 31, 2015, prior to any adjustments.

In addition to the balances in each set of accounts, additional data are provided for adjustment purposes if applicable. Treat each set of accounts independently of the others.



(a) Additional information: The truck was purchased July 1; it has an estimated useful life of 4 years.

CashUnearned RentRent Earned600-0-600

(b) Additional information: A part of the office was sublet during the entire 12 months for \$50 per month.

 Unused Supplies
 Supplies Expense

 1,250

(c) Additional information: A physical inventory indicated \$300 of supplies still on hand at December 31.

Prepaid Rent		Rent Ex	pense
1,200		4,400	

(d) Additional information: The monthly rent is \$400.

Wages ExpenseWages Payable6,000-0-

(e) Additional information: Unrecorded wages at December 31 amount to \$250.

Ban	Bank Loan Inte		Interest Payable
	8,000	600	100

(f) Additional information: The bank loan bears interest at 10 per cent. The money was borrowed on January 1, 2015.

Cash		Utilities Exp	Utilities Expense		Utilities Payable	
	1,000	1,200			200	

(g) Additional information: The December bill has not yet been received or any accrual made; the amount owing at December 31 is estimated to be another \$150.

CashPrepaid InsuranceInsurance Expense1,200600600

(h) Additional information: A \$1,200 one-year insurance policy had been purchased effective February 1, 2015; there is no other insurance policy in effect.

Unearned Rent Revenue Rent Earned -0-

(i) Additional information: The Unearned Rent Revenue balance applies to three months: November 2015, December 2015, and January 2016. \$600 of the \$900 has been earned as at December 31, 2015.

Cash	Other Unearned Revenue	Commissions Earned	
25,200	-0-	25,200	

(j) Additional information: \$2,000 of the total \$25,200 balance in commission revenue has not been earned at December 31, 2015.

**Required**: Prepare all necessary adjusting entries. Include descriptions/narratives.

#### PROBLEM 3–5 (LO1,2,3) Adjusting Accounts

Roth Contractors Corporation was incorporated on December 1, 2015 and had the following transactions during December:

#### Part A

- (a) Issued share capital for \$5,000 cash.
- (b) Paid \$1,200 for three months' rent: December 2015; January and February 2016.
- (c) Purchased a used truck for \$10,000 on credit (recorded as an account payable).
- (d) Purchased \$1,000 of supplies on credit. These are expected to be used during the month (recorded as expense).
- (e) Paid \$1,800 for a one-year truck insurance policy, effective December 1.
- (f) Billed a customer \$4,500 for work completed to date.
- (g) Collected \$800 for work completed to date.
- (h) Paid the following expenses: advertising, \$350; interest, \$100; telephone, \$75; truck operation, \$425; wages, \$2,500.
- (i) Collected \$2,000 of the amount billed in (f) above.
- (j) Billed customers \$6,500 for work completed to date.
- (k) Signed a \$9,000 contract for work to be performed in January.
- (I) Paid the following expenses: advertising, \$200; interest, \$150; truck operation, \$375; wages, \$2,500.
- (m) Collected a \$2,000 advance on work to be done in January (the policy of the corporation is to record such advances as revenue at the time they are received).
- (n) Received a bill for \$100 for electricity used during the month (recorded as utilities expense).

#### Required:

 Open general ledger T-accounts for the following: Cash (101), Accounts Receivable (110), Prepaid Insurance (161), Prepaid Rent (162), Truck (184), Accounts Payable (210), Share Capital (320), Repair Revenue (450), Advertising Expense (610), Interest Expense (632), Supplies Expense (668), Telephone Expense (669), Truck Operation Expense (670), Utilities Expense (676), and Wages Expense (677).

- 2. Prepare journal entries to record the December transactions. Descriptions are not needed.
- 3. Post the entries to general ledger T-accounts.

#### Part B

At December 31, the following information is made available for the preparation of adjusting entries.

- (o) One month of the Prepaid Insurance has expired.
- (p) The December portion of the December 1 rent payment has expired.
- (q) A physical count indicates that \$350 of supplies is still on hand.
- (r) The amount collected in transaction (m) is unearned at December 31.
- (s) Three days of wages for December 29, 30, and 31 are unpaid; the unpaid amount of \$1,500 will be included in the first Friday wages payment in January.
- (t) The truck has an estimated useful life of 4 years.

#### Required:

- 4. Open additional general ledger T-accounts for the following: Supplies (173), Accumulated Depreciation Truck (194), Wages Payable (237), Unearned Revenue (249), Depreciation Expense Truck (624), Insurance Expense (631), and Rent Expense (654).
- 5. Prepare all necessary adjusting entries. Omit descriptions.
- 6. Post the entries to general ledger T-accounts and calculate balances.
- 7. Prepare an adjusted trial balance at December 31, 2015.

#### PROBLEM 3–6 (LO6) Closing Accounts

#### Required:

- 1. Using the adjusted trial balance answer from Problem 3–5, journalize the appropriate closing entries (create additional accounts if required).
- 2. Prepare a post-closing trial balance.

### PROBLEM 3–7 (LO1,2,3,4,5,6) Comprehensive Accounting Cycle Review Problem

The unadjusted trial balance of Packer Corporation showed the following balances at the end of its first 12-month fiscal year ended August 31, 2015:

	Balance		
	Debits	Credits	
Cash	\$12,000		
Accounts Receivable	3,600		
Prepaid Insurance	-0-		
Supplies	2,500		
Land	15,000		
Building	60,000		
Furniture	3,000		
Equipment	20,000		
Accumulated Depreciation – Building		\$-0-	
Accumulated Depreciation – Equipment		-0-	
Accumulated Depreciation – Furniture		-0-	
Accounts Payable		4,400	
Salaries Payable		-0-	
Interest Payable		-0-	
Unearned Commissions Revenue		1,200	
Unearned Subscriptions Revenue		800	
Bank Loan		47,600	
Share Capital		52,100	
Retained Earnings		-0-	
Income Summary		-0-	
Commissions Earned		37,900	
Subscriptions Revenue		32,700	
Advertising Expense	4,300		
Depreciation Expense – Building	-0-		
Depreciation Expense – Equipment	-0-		
Depreciation Expense – Furniture	-0-		
Insurance Expense	1,800		
Interest Expense	2,365		
Salaries Expense	33,475		
Supplies Expense	15,800		
Utilities Expense	2,860		
Totals	\$176,700	\$176,700	

At the end of August, the following additional information is available:

(a) The company's insurance coverage is provided by a single comprehensive 12-month policy

that began on March 1, 2015.

- (b) Supplies on hand total \$2,850.
- (c) The building has an estimated useful life of 50 years.
- (d) The furniture has an estimated useful life of ten years.
- (e) The equipment has an estimated useful life of 20 years.
- (f) Interest of \$208 on the bank loan for the month of August will be paid on September 1, when the regular \$350 payment is made.
- (g) A review of the unadjusted balance in the unearned commissions revenue account indicates the unearned balance should be \$450.
- (h) A review of the unadjusted balance in the subscription revenue account reveals that \$2,000 has not been earned.
- (i) Salaries that have been earned by employees in August but are not due to be paid to them until the next payday (in September) amount to \$325.

#### Required:

- 1. Set up necessary general ledger T-accounts and record their unadjusted balances. Create and assign account numbers that you deem appropriate.
- 2. Prepare the adjusting entries. Descriptions are not needed.
- 3. Post the adjusting entries to the general ledger T-accounts and calculate balances.
- 4. Prepare an adjusted trial balance at August 31, 2015.
- 5. Prepare an income statement and balance sheet.
- 6. Prepare and post the closing entries.
- 7. Prepare a post-closing trial balance.

#### PROBLEM 3–8 (LO1,2,3) Challenge Question – Adjusting Entries

Below is an unadjusted trial balance for Smith and Smith Co., at June 30, 2016.

### Smith and Smith Co. Unadjusted Trial Balance At June 30, 2016

At Julie 50, 2016	, Debit	Credit
Cash	\$ 50,400	Create
Accounts receivable	25,000	
Shop supplies	1,500	
Prepaid insurance expense	4,500	
Prepaid advertising expense	2,000	
Prepaid rent expense	2,000	
Building	74,000	
Accumulated depreciation, building	74,000	\$ -
Equipment	10,000	Ŷ
Accumulated depreciation, equipment	10,000	2,000
Accounts payable		12,000
Accrued salaries payable		15,500
Interest payable		-
Income taxes payable		_
Notes payable		20,000
Unearned service revenue		30,000
Share capital		1,000
Retained earnings		24,900
Service revenue		125,000
Salaries expense	22,000	
Insurance expense	, _	
Interest expense	_	
Shop supplies expense	200	
Advertising expense	2,200	
Depreciation expense	1,400	
Maintenance service expense	5,200	
Rent expense	20,000	
Income tax expense	-	
Utilities expense	12,000	
	\$230,400	\$230,400

Additional information for June not yet recorded:

- a. Unbilled and uncollected work to June 30 totals \$45,000.
- b. An analysis of prepaid advertising shows that \$500 of the balance was consumed.
- c. A shop supplies count on June 30 shows that \$1,200 are on hand.
- d. Equipment has an estimated useful life of ten years and an estimated residual value of \$500.

- e. The records show that fifty percent of the work, for a \$10,000 fee received in advance from a customer and recorded last month, is now completed.
- f. Salaries of \$5,800 for employees for work done to the end of June has not been paid.
- g. Utilities invoice for services to June 22 totals \$3,500.
- h. Accrued revenues of \$7,800 previously recorded to accounts receivable were collected.
- i. A building was purchased at the end of May. Its estimated useful life is fifty years and has an estimated residual value of \$10,000.
- j. Rent expense of \$5,000 cash for July has been paid and recorded directly to rent expense.
- k. Interest for the 6% note payable has not yet been recorded for June.
- I. Income taxes of \$3,000 is owing but not yet paid.
- m. Unrecorded and uncollected service revenue of \$9,000 has been earned.
- n. A two year, \$1,800 insurance policy was purchased on June 1 and recorded to prepaid insurance expense.
- o. The prior balance in the unadjusted prepaid insurance account (excluding the insurance in item n. above), shows that \$300 of that balance is not yet used.

#### Required:

- 1. Prepare the adjusting and correcting entries for June.
- 2. Prepare an adjusted trial balance at June 30, 2016.

#### PROBLEM 3–9 (LO4) Challenge Question – Preparation of Financial Statements

Using the adjusted trial balance in PROBLEM 3–8 above:

**Required**: Prepare an income statement, statement of changes in equity and a balance sheet as at June 30, 2016. (Hint: For the balance sheet, also include a subtotal for each asset's book value).

#### PROBLEM 3–10 (LO6) Closing Entries and Post-Closing Trial Balance

**Required**: Using the adjusted trial balance in PROBLEM 3–8 above:

- a. Assuming that June 30, 2016, is the year-end, prepare the closing journal entries.
- b. Prepare a post-closing trial balance at June 30, 2016.

# **Chapter 4**

## The Classified Balance Sheet and Related Disclosures

Chapters 1 through 3 discussed and illustrated the steps in the accounting cycle. They also discussed the concepts, assumptions, and procedures that provide a framework for financial accounting as a whole. Chapter 4 expands upon the content and presentation of financial statements. It reinforces what has been learned in previous chapters and introduces the classification or grouping of accounts on the balance sheet. Chapter 4 expands on notes to the financial statements, the auditor's report, and the management's responsibility report which are all integral to meeting disclosure requirements.

## **Chapter 4 Learning Objectives**

LO1 – Explain the importance of and challenges related to basic financial statement disclosure.

LO2 – Explain and prepare a classified balance sheet.

LO3 – Explain the purpose and content of notes to financial statements.

LO4 – Explain the purpose and content of the auditor's report.

LO5 – Explain the purpose and content of the report that describes management's responsibility for financial statements.

## **Concept Self-Check**

Use the following as a self-check while working through Chapter 4.

- 1. What shapes and limits an accountant's measurement of wealth?
- 2. Are financial statements primarily intended for internal or external users?
- 3. What is a classified balance sheet?
- 4. What are the classifications within a classified balance sheet?
- 5. What are current assets?
- 6. What are non-current assets?
- 7. What are current liabilities?

- 8. What are long-term liabilities?
- 9. What is the current-portion of a long-term liability?
- 10. What is the purpose and content of the notes to the financial statements?
- 11. What is the purpose and content of the auditor's report?
- 12. What is the purpose and content of the report that describes management's responsibility for financial statements?

**NOTE:** The purpose of these questions is to prepare you for the concepts introduced in the chapter. Your goal should be to answer each of these questions as you read through the chapter. If, when you complete the chapter, you are unable to answer one or more the Concept Self-Check questions, go back through the content to find the answer(s). Solutions are not provided to these questions.

## 4.1 Financial Statement Disclosure Decisions

LO1 – Explain the
importance of
and challenges
related to basic
financial state-
ment disclosure.

Financial statements communicate information, with a focus on the needs of financial statement users such as a company's investors and creditors. Accounting information should make it easier for management to allocate resources and for shareholders to evaluate management. A key objective of financial statements is to fairly present the entity's economic resources, obligations, equity, and financial performance.

Fulfilling these objectives is challenging. Accountants must make a number of subjective decisions about how to apply generally accepted accounting principles. For example, they must decide how to measure wealth and how to apply recognition criteria. They must also make practical costbenefit decisions about how much information is useful to disclose. Some of these decisions are discussed in the following section.

## **Making Accounting Measurements**

Economists often define wealth as an increase or decrease in the entity's ability to purchase goods and services. Accountants use a more specific measurement — they consider only increases and decreases resulting from actual transactions. If a transaction has not taken place, they do not record a change in wealth.

The accountant's measurement of wealth is shaped and limited by the generally accepted accounting principles introduced and discussed in Chapter 1, including cost, the monetary unit, the business entity, timeliness, recognition, and going concern. These principles mean that accountants record transactions in one currency (for example, dollars). They assume the monetary currency retains its purchasing power. Changes in market values of assets are generally not recorded. The entity is expected to continue operating into the foreseeable future.

Economists, on the other hand, do recognize changes in market value. For example, if an entity purchased land for \$100,000 that subsequently increased in value to \$125,000, economists would recognize a \$25,000 increase in wealth. International Financial Reporting Standards generally do not recognize this increase until the entity actually disposes of the asset; accountants would continue to value the land at its \$100,000 purchase cost. This practice is based on the application of the cost principle, which is a part of GAAP.

Economic wealth is also affected by changes in the purchasing power of the dollar. For example, if the entity has cash of \$50,000 at the beginning of a time period and purchasing power drops by 10% because of inflation, the entity has lost wealth because the \$50,000 can purchase only \$45,000 of goods and services. Conversely, the entity gains wealth if purchasing power increases by 10%. In this case, the same \$50,000 can purchase \$55,000 worth of goods and services. However, accountants do not record any changes because the monetary unit principle assumes that the currency unit is a stable measure.

## **Qualities of Accounting Information**

Financial statements are focused primarily on the needs of external users. To provide information to these users, accountants make cost-benefit judgments. They use materiality considerations to decide how particular items of information should be recorded and disclosed. For example, if the costs associated with financial information preparation are too high or if an amount is not sufficiently large or important, a business might implement a materiality policy for various types of asset purchases to guide how such costs are to be recorded. For example, a business might have a materiality policy for the purchase of office equipment whereby anything costing \$100 or less is expensed immediately instead of recorded as an asset. In this type of situation, purchases of \$100 or less are recorded as an expense instead of an asset to avoid having to record depreciation expense, a cost-benefit consideration that will not impact decisions made by external users of the business's financial statements.

Accountants must also make decisions based on whether information is useful. Is it comparable to prior periods? Is it verifiable? Is it presented with clarity and conciseness to make it understandable? Readers' perception of the usefulness of accounting information is determined by how well those who prepare financial statements address these qualitative considerations.

## 4.2 Classified Balance Sheet

LO2 – Explain and prepare a classified balance sheet. The accounting cycle and double-entry accounting have been the focus of the preceding chapters. This chapter focuses on the presentation of financial statements, including how financial information is *classified* (the way accounts are grouped) and what is disclosed.

A common order for the presentation of financial statements is:

- 1. Income statement
- 2. Statement of changes in equity
- 3. Balance sheet
- 4. Statement of cash flows
- 5. Notes to the financial statements

In addition, the financial statements are often accompanied by an auditor's report and a statement entitled "Management's Responsibility for Financial Statements." Each of these items will be discussed below. Financial statement information must be disclosed for the most recent year with the prior year for comparison.

Because external users of financial statements have no access to the entity's accounting records, it is important that financial statements be organized in a manner that is easy to understand. Thus, financial data are grouped into useful, similar categories within *classified financial statements*, as discussed below.

## **The Classified Balance Sheet**

A **classified balance sheet** organizes the asset and liability accounts into categories. The previous chapters used an **unclassified balance sheet** which included only three broad account groupings: assets, liabilities, and equity. The classification of asset and liability accounts into meaningful categories is designed to facilitate the analysis of balance sheet information by external users. Assets and liabilities are classified as either *current* or *non-current*. Another common term for *non-current* is *long-term*. Non-current assets, also referred to as long-term assets, can be classified further into *long-term investments*; *property, plant and equipment*; and *intangible assets*. The asset and liability classifications are summarized below:

#### Assets

#### Liabilities

Non-current or long-term assets:

Non-current or long-term liabilities

Long-term investments

Property, plant and equipment (PPE)

Intangible assets

### **Current Assets**

**Current assets** are those resources that the entity expects to convert to cash, or to consume during the next year or within the operating cycle of the entity, whichever is longer. Examples of current assets include:

- cash, comprising paper currency and coins, deposits at banks, cheques, and money orders.
- short-term investments, the investment of cash that will not be needed immediately, in short-term, interest-bearing notes that are easily convertible into cash.
- accounts receivable that are due to be collected within one year.
- notes receivable, usually formalized account receivables written promises to pay specified amounts with interest, and due to be collected within one year.
- merchandise inventory that is expected to be sold within one year.

The current asset category also includes accounts whose future benefits are expected to expire in a short period of time. These are not expected to be converted into cash, and include:

- prepaid expenses that will expire within the next year, usually consisting of advance payments for insurance, rent, and other similar items.
- supplies on hand at the end of an accounting year that will be used during the next year.

On the balance sheet, current assets are normally reported before non-current assets. They are listed by decreasing levels of **liquidity** — their ability to be converted into cash. Therefore, cash appears first under the current asset heading since it is already liquid.

### **Non-current Assets**

**Non-current assets** are assets that will be useful for more than one year; they are sometimes referred to as **long-lived assets**. Non-current assets include property, plant, and equipment (PPE) items used in the operations of the business. Some examples of PPE are: a) land, b) buildings, c) equipment, and d) motor vehicles such as trucks.

Other types of non-current assets include long-term investments and intangible assets. **Long-term investments** are held for more than one year or the operating cycle and include long-term notes receivable and investments in shares and bonds. **Intangible assets** are resources that do not have a physical form and whose value comes from the rights held by the owner. They are used over the long term to produce or sell products and services and include copyrights, patents, trademarks, and franchises.

## **Current Liabilities**

**Current liabilities** are obligations that must be paid within the next 12 months or within the entity's next operating cycle, whichever is longer. They are shown first in the liabilities section of the balance sheet and listed in order of their due dates, with any bank loans shown first. Examples of current liabilities include:

- bank loans (or notes payable) that are payable on demand or due within the next 12 months
- accounts payable
- accrued liabilities such as interest payable and wages payable
- unearned revenue
- the current portion of long-term liabilities
- income taxes payable.

The **current portion of a long-term liability** is the principal amount of a long-term liability that is to be paid within the next 12 months. For example, assume a \$24,000 note payable issued on January 1, 2015 where principal is repaid at the rate of \$1,000 per month over two years. The current portion of this note on the January 31, 2015 balance sheet would be \$12,000 (calculated as 12 months X \$1,000/month). The remaining principal would be reported on the balance sheet as a long-term liability.

## **Non-Current or Long-Term Liabilities**

**Non-current liabilities**, also referred to as long-term liabilities, are borrowings that do not require repayment for more than one year, such as the long-term portion of a bank loan or a mortgage. A **mortgage** is a liability that is secured by real estate.

## Equity

The equity section of the classified balance sheet consists of two major accounts: share capital and retained earnings.

The following illustrates the presentation of Big Dog Carworks Corp.'s classified balance sheet after several years of operation.

Big Dog Carworks Corp. Balance Sheet						
		At D	ecembe	er 31, 2018		
Asse	ts			Liabil	ties	
	2018	20	)17		2018	2017
Current assets				Current liabilities		
Cash	\$ 10,800	\$12	2,000	Borrowings (Note 5)	\$ 39,000	\$82,250
Accounts receivable	26,000	24	1,000	Accounts payable	24,000	22,000
Merchandise inventories	120,000	100	),000	Income taxes payable	15,000	10,000
Prepaid expenses	1,200		570	Total current liabilities	\$ 78,000	\$114,250
Total current assets	\$158,000	\$136	5,570			
Property, plant, and						
equipment (Note 4)	126,645	10	),430			
Î				Long-term liabilities		
				Borrowings (Note 5)	163,145	-0-
Notes are included at the	he end of th	е		Total liabilities	\$241,145	\$114,250
financial statements. Among other pur- poses, they provide details about a par- ticular category on the balance sheet or				Equi	ty	
income statement.	bulunce she			Share capital (Note 6)	\$11,000	\$ 11,000
				Retained earnings	32,500	21,750
				Total equity	43,500	32,750
Total assets	\$284,645	\$147	7,000	Total liabilities and equity	\$284,645	\$147,000
	-	-			-	-

The balance sheet can be presented in the **account form** balance sheet, as shown above where liabilities and equities are presented to the right of the assets. An alternative is the **report form** balance sheet where liabilities and equity are presented below the assets.

## **The Classified Income Statement**

Recall that the income statement summarizes a company's revenues less expenses over a period of time. An income statement for BDCC was presented in Chapter 1 as copied below.

Big Dog Carworks Corp. Income Statement					
For the Month Ende	d January 31	, 2015			
Revenues					
Repair revenues		\$10,000			
Expenses					
Rent expense	\$1,600				
Salaries expense	3,500				
Supplies expense	2,000				
Fuel expense	700				
Total expenses		7,800			
Net income		\$2,200			

The format used above was sufficient to disclose relevant financial information for Big Dog's simple start-up operations. Like the classified balance sheet, an income statement can be classified as well as prepared with comparative information. The classified income statement will be discussed in detail in Chapter 5.

Regardless of the type of financial statement, any items that are *material* must be disclosed separately so users will not otherwise be misled. Materiality is a matter for judgment. Office supplies of \$2,000 per month used by BDCC in January 2015 might be a material amount and therefore disclosed as a separate item on the income statement for the month ended January 31, 2015. If annual revenues grew to \$1 million, \$2,000 per month for supplies might be considered immaterial. These expenditures would then be grouped with other similar items and disclosed as a single amount.



An exploration is available on the Lyryx site. Log into your Lyryx course to run Classified Balance Sheets.

## 4.3 Notes to Financial Statements

LO3	-	Expl	ain		
the		purpo	ose		
and	con	tent	of		
notes	to	finan	cial		
state	statements.				

As an integral part of its financial statements, a company provides *notes* to the financial statements. In accordance with the disclosure principle, **notes to the financial statements** provide relevant details that are not included in the body of the financial statements. For instance, details about property, plant, and equipment are shown in Note 4 in the following sample notes to the financial statements. The notes help external users understand and analyze the financial statements.

Although a detailed discussion of disclosures that might be included as part of the notes is beyond the scope of an introductory financial accounting course, a simplified example of note disclosure is shown below for Big Dog Carworks Corp.

Big Dog Carworks Corp.

Notes to the Financial Statements For the Year Ended December 31, 2018

- 1. Nature of operations The principal activity of Big Dog Carworks Corp. is the servicing and repair of vehicles.
- 2. General information and statement of compliance with IFRS

Big Dog Carworks Corp. is a limited liability company incorporated and domiciled in Canada. Its registered office and principal place of business is 123 Fox Street, Owlseye, Alberta, T1K OL1, Canada. Big Dog Carworks Corp.'s shares are listed on the Toronto Stock Exchange.

The financial statements of Big Dog Carworks Inc. have been prepared in accordance with International Financial Reporting Standards (IFRS) as issued the International Accounting Standards Boards (IASB).

The financial statements for the year ended December 31, 2018 were approved and authorised for issue by the board of directors on March 17, 2019.

#### 3. Summary of accounting policies

The financial statements have been prepared using the significant accounting policies and measurement bases summarized below.

(a) Revenue

Revenue arises from the rendering of service. It is measured by reference to the fair value of consideration received or receivable.

(b) Operating expenses

Operating expenses are recognized in the income statement upon utilization of the service or at the date of their origin.

(c) Borrowing costs

Borrowing costs directly attributable to the acquisition, construction, or production of property, plant, and equipment are capitalized during the period of time that is necessary to complete and prepare the asset for its intended use or sale. Other borrowing costs are expensed in the period in which they are incurred and reported as interest expense.

(d) Property, plant, and equipment

Land held for use in production or administration is stated at cost. Other property, plant, and equipment are initially recognized at acquisition cost plus any costs directly attributable to bringing the assets to the locations and conditions necessary to be employed in operations. They are subsequently measured using the cost model: cost less subsequent depreciation.

Depreciation is recognized on a straight-line basis to write down the cost, net of estimated residual value. The following useful lives are applied:

Buildings: 25 years Equipment: 10 years Truck: 5 years

Residual value estimates and estimates of useful life are updated at least annually.

(e) Income taxes

Current income tax liabilities comprise those obligations to fiscal authorities relating to the current or prior reporting periods that are unpaid at the reporting date. Calculation of current taxes is based on tax rates and tax laws that have been enacted or substantively enacted by the end of the reporting period.

(f) Share capital

Share capital represents the nominal value of shares that have been issued.

(g) Estimation uncertainty

When preparing the financial statements, management undertakes a number of judgments, estimates, and assumptions about the recognition and measurement of assets, liabilities, income, and expenses. Information about estimates and assumptions that have the most significant effect on recognition and measurement of assets, liabilities, income, and expenses is provided below. Actual results may be substantially different.

4. Property, plant, and equipment

Details of the company's property, plant, and equipment and their carrying amounts at December 31 are as follows:

			2018			2017
	Land	Building	Equip.	Truck	Total	Total
Gross Carrying Amount						
Balance, January 1	\$-0-	\$-0-	\$3,000	\$8,000	\$ 11,000	\$11,000
Additions	30,000	90,000			120,000	
Balance, January 31	30,000	90,000	3,000	8,000	131,000	11,000
Depreciation						
Balance, January 1		-0-	90	480	570	285
Depreciation for year		3,500	45	240	3,785	285
Balance, December 31		3,500	135	720	4,355	570
Carrying Amount						
December 31	\$30,000	\$86,500	\$2,865	\$7,280	\$126,645	\$ 10,430
					These amou to the amou shown in the tion of BDCC sheet.	nt of PPE e assets sec-

#### 5. Borrowings

Borrowings include the following financial liabilities measured at cost:

	Current		Non-Current	
	2018	2017	2018	2017
Demand bank loan	\$ 20,000	\$ 52,250	\$ -0-	\$ -0-
Subordinated shareholder loan	13,762	30,000	-0-	-0-
Mortgage	5,238	-0-	163,145	-0-
Total carrying amount	\$39,000	\$82,250	\$163,145	\$ -0-

The bank loan is due on demand and bears interest at 6% per year. It is secured by accounts receivable and inventories of the company.

The shareholder loan is due on demand, non-interest bearing, and unsecured.

The mortgage is payable to First Bank of Capitalville. It bears interest at 5% per year and is amortized over 25 years. Monthly payments including interest are \$960. It is secured by land and buildings owned by the company. The terms of the mortgage will be re-negotiated in 2021.

6. Share capital

The share capital of Big Dog Carworks Corp. consists of fully-paid common shares with a stated value of \$1 each. All shares are eligible to receive dividends, have their capital repaid, and represent one vote at the annual shareholders' meeting. There were no shares issued during 2017 or 2018.

## 4.4 Auditor's Report

LO4 – Explain the purpose and content of the auditor's report. Financial statements are often accompanied by an auditor's report. An **audit** is an external examination of a company's financial statement information and its system of *internal controls*.

**Internal controls** are the processes instituted by management of a company to direct, monitor, and measure the accomplishment of its objectives. This includes the prevention and detection of fraud and error. An audit seeks not certainty, but reasonable assurance that the financial statement information is not materially misstated.

The auditor's report is a structured statement issued by an independent examiner, usually a professional accountant, who is contracted by the company to report the audit's findings to the company's board of directors. An audit report provides some assurance to present and potential investors and creditors that the company's financial statements are trustworthy. Therefore, it is a useful means to reduce the risk of their financial decisions.

An example of an unqualified auditor's report for BDCC is shown below, along with a brief description of each component. Put in simple terms, an **unqualified auditor's report** indicates that the financial statements are truthful and a **qualified auditor's report** is one that indicates the financial statements are not or may not be truthful.

#### 162 The Classified Balance Sheet and Related Disclosures

The auditor's independence from the company is stated.	INDEPENDENT AUDITOR'S REPORT
The audit report is addressed to the board.	The Board of Directors of Big Dog Carworks Corp. Owiseye, Alberta
The audited information is de- scribed.	I have audited the accompanying financial statements of Big Dog Carworks Corp., which comprise the balance sheet as at December 31, 2018, the in- come statement, statement of changes in equity, and statement of cash flows for the year then ended, and a summary of significant accounting policies and other explanatory information.
	Management Responsibility for the Financial Statements
	Management is responsible for the preparation and fair presentation of
Management's responsibilities are described.	these financial statements in accordance with Canadian generally accepted accounting principles, and for such internal control as management deter- mines is necessary to enable the preparation of financial statements that are free from material misstatement, whether due to fraud or error.
	Auditor's Responsibility
The auditor's responsibilities	My responsibility is to express an opinion on the financial statements based on my audit. I conducted my audit in accordance with Canadian generally
and the audit standards are de- scribed.	accepted auditing standards. Those standards require that I comply with ethical requirements, and plan and perform the audit to obtain reasonable assurance about whether the financial statements are free from materia
	misstatement.
	An audit involves performing procedures to obtain audit evidence about the amounts and disclosures in the financial statements. The procedures selected depend on the auditor's judgement, including assessment of the risks of material misstatement of the financial statements, whether due to fraud or error. In making those risk assessments, the auditor considers in-
The audit procedures are de- scribed in general terms.	ternal control relevant to the entity's preparation and fair presentation of the financial statements in order to design audit procedures that are ap- propriate in the circumstances, but not for the purpose of expressing ar
	opinion on the effectiveness of the entity's internal control. An audit also includes evaluation of the appropriateness of accounting policies used and the reasonableness of accounting estimates made by management, as well as evaluating the overall presentation of the financial statement.
A conclusion about the adequacy of audit evidence is stated.	I believe that the audit evidence I have obtained is sufficient and appropriate to provide a basis for my audit opinion.
	Opinion
An opinion is expressed about the financial statement informa- tion.	In my opinion, the financial statements present fairly, in all material aspects, the financial position of Big Dog Carworks Corp. as at December 31, 2018, and its financial performance and its cash flows for the year then ended in accordance with Canadian generally accepted accounting principles.
The report is signed by the audi- tor and dated.	(signed) H. K. Walker, CPA March 15, 2019 Anywhereville, AB

## 4.5 Management's Responsibility for Financial Statements

LO5 – Explain the purpose and content of the report that describes management's responsibility for financial statements. The final piece of information often included with the annual financial statements is a statement describing management's responsibility for the accurate preparation and presentation of financial statements. This statement underscores the division of duties involved with the publication of financial statements. Management is responsible for preparing the financial statements, including estimates that underlie the accounting numbers. An example of an estimate is the useful life of long-lived assets in calculating depreciation.

The independent auditor is responsible for examining the financial statement information as prepared by management, including the reasonableness of estimates, and then expressing an opinion on their accuracy. In some cases, the auditor may assist management with aspects of financial statement preparation. For instance, the auditor may provide guidance on how a new accounting standard will affect financial statement presentation or other information disclosure. Ultimately, however, the preparation of financial statements is management's responsibility.

An example of a statement describing management's responsibility for the preparation and presentation of annual financial statements is shown below.

MANAGEMENT'S RESPONSIBILITY FOR FINANCIAL STATEMENTS

Management's responsibility for all aspects of financial statement presentation and disclosure is expressly stated.

Management's responsibility for estimates used and maintenance of internal controls is acknowledged. The accompanying financial statements of the company are the responsibility of management. The financial statements were prepared by management in accordance with accounting principles generally accepted in Canada, applied on a consistent basis, and conform in all material respects with International Accounting Standards. The significant accounting policies, which management believes are appropriate for the company, are described in Note 3 to the financial statements.

Management is responsible for the integrity and objectivity of the financial statements. Estimates are necessary in the preparation of these statements and, based on careful judgements, have been properly reflected. Management has established systems of internal control that are designed to provide reasonable assurance that assets are safeguarded from loss or unauthorized use, and to produce reliable accounting records for the preparation of financial information. The board of directors' and audit committee's respective roles are explained.

Management acknowledges its obligation to oversee all aspects of the company's operations in a legal and ethical manner.

The officer responsible for the financial affairs of the company signs and dates the statement.

The board of directors is responsible for ensuring that management fulfills its responsibilities for financial reporting and internal control. The audit committee of the board, which is comprised solely of directors who are not employees of the company, is appointed by the board of directors annually. The audit committee of the board meets regularly with financial management of the company and with the shareholders' independent auditor to discuss internal controls, audit matters, including audit scope and auditor remuneration, and financial reporting issues. The independent shareholders' auditor has unrestricted access to the audit committee. The audit committee reviews the annual financial statements and reporting to the board, and makes recommendations with respect to their acceptance. The audit committee also makes recommendations to the board with respect to the appointment and remuneration of the company's auditor.

Management recognizes its responsibility for conducting the company's affairs in compliance with established financial standards and applicable laws, and maintains proper standards of conduct for its activities.

(signed) Bill Brown II, Chief Financial Officer March 3, 2019

## **Summary of Chapter 4 Learning Objectives**

## LO1 – Explain the importance of and challenges related to basic financial statement disclosure.

The objective of financial statements is to communicate information to meet the needs of external users. In addition to recording and reporting verifiable financial information, accountants make decisions regarding how to measure transactions. Applying GAAP can present challenges when judgment must be applied as in the case of cost-benefit decisions and materiality.

## LO2 – Explain and prepare a classified balance sheet.

A classified balance sheet groups assets and liabilities as follows:

bilities
nt or long-term liabilities
_

Current assets are those that are used within one year or one operating cycle, whichever is longer, and include cash, accounts receivables, and supplies. Non-current assets are used beyond one year or one operating cycle. There are three types of non-current assets: property, plant, and equipment (PPE), long-term investments, and intangible assets. Long-term investments include investments in shares and bonds. Intangible assets are rights held by the owner and do not have a physical substance; they include copyrights, patents, franchises, and trademarks. Current liabilities must be paid within one year or one operating cycle. Income statements are also classified (discussed in Chapter 5).

## LO3 – Explain the purpose and content of notes to financial statements.

In accordance with the GAAP principle of full disclosure, relevant details not contained in the body of financial statements are included in the accompanying notes to financial statements. Notes would include a summary of accounting policies, details regarding property, plant, and equipment assets, and specifics about liabilities such as the interest rates and repayment terms.

## LO4 – Explain the purpose and content of the auditor's report.

An audit as it relates to the auditor's report is an external examination of a company's financial statement information and its system of internal controls. Internal controls are the processes instituted by management of a company to direct, monitor, and measure the accomplishment of its objectives including the prevention and detection of fraud and error. The auditor's report provides some assurance that the financial statements are trustworthy. In simple terms, an unqualified auditor's report indicates that the financial statements are truthful and a qualified auditor's report is one that indicates the financial statements are not or may not be truthful.

# LO5 – Explain the purpose and content of the report that describes management's responsibility for financial statements.

This report makes a statement describing management's responsibility for the accurate preparation and presentation of financial statements.

## **Discussion Questions**

Refer to the Big Dog Carworks Corp. financial statements for the year ended December 31, 2018 and other information included in this chapter to answer the following questions.

- 1. Identify the economic resources of Big Dog Carworks Corp. in its financial statements.
- 2. What comprise the financial statements of BDCC?
- 3. Why does BDCC prepare financial statements?
- 4. From the balance sheet at December 31, 2018 extract the appropriate amounts to complete the following accounting equation:

 $\mathsf{ASSETS} = \mathsf{LIABILITIES} + \mathsf{EQUITY}$ 

- 5. If ASSETS LIABILITIES = NET ASSETS, how much is net assets at December 31, 2018? Is net assets synonymous with equity?
- 6. What types of assets are reported by Big Dog Carworks Corp.? What types of liabilities?
- 7. What kind of assumptions is made by Big Dog Carworks Corp. about asset capitalisation? Over what periods of time are assets being amortized?
- 8. What adjustments might management make to the financial information when preparing the annual financial statements? Consider the following categories:
  - **a.** Current asset accounts.
  - **b.** Non-current asset accounts.
  - c. Current liability accounts.
  - d. Non-current liability accounts.

Indicate several examples in each category. Use the BDCC balance sheet and notes 3 and 5 for ideas.

9. What are the advantages of using a classified balance sheet? Why are current accounts shown before non-current ones on BDCC's balance sheet?

- 10. How does Big Dog Carworks Corp. make it easier to compare information from one time period to another?
- 11. Who is the auditor of BDCC? What does the auditor's report tell you about BDCC's financial statements? Does it raise any concerns?
- 12. What does the auditor's report indicate about the application of generally accepted accounting principles in BDCC's financial statements?
- 13. What is BDCC management's responsibility with respect to the company's financial statements? Do the financial statements belong to management? the auditor? the board of directors? shareholders?

## **Exercises**

## EXERCISE 4–1 (LO2) Classified Balance Sheet Watch video

The following accounts and account balances are taken from the records of Joyes Enterprises Ltd. at December 31, 2016, its fiscal year-end.

	Dr.	Cr.
Accounts Receivable	\$8,000	
Accounts Payable		\$7,000
Accumulated Depreciation – Buildings		1,000
Accumulated Depreciation – Equipment		4,000
Bank Loan (due 2017)		5000
Buildings	25,000	
Cash	2,000	
Dividends Declared	1,000	
Equipment	20,000	
Income Tax Payable		3,000
Land	5,000	
Merchandise Inventory	19,000	
Mortgage Payable (due 2019)		5,000
Prepaid Insurance	1,000	
Share Capital		48,000
Retained Earnings, Jan. 1 2016	-0-	2,000
Totals	\$81,000	\$75,000
Net Income	-0-	6,000
Totals	-0-	-0-

#### **Required**:

- a. Using the above information, prepare a classified balance sheet.
- b. Does Joyes Enterprises Ltd. have sufficient resources to meet its obligations in the upcoming year?
- c. Calculate the proportion of shareholders' to creditors' claims on the assets of Joyes.

#### EXERCISE 4–2 (LO2,3) Classified Balance Sheet

The following balance sheet was prepared for Abbey Limited:

		Abbey	Limited		
		Balanc	ce Sheet		
		As at Noven	nber 30, 2015		
Assets Liabilities					
Current			Current		
Cash	\$1,000		Accounts Payable	\$5,600	
Accounts Receivable	6,000		Notes Payable (due 2016)	2,000	
Building	12,000		Bank Loan (due 2022)	1,000	
Merchandise Inventory	3,000		Total Current Liabilities		\$8,600
Total Current Assets	Total Current Assets \$22,000				
Non-current			Non-current		
Short-Term Investments	3,000		Mortgage Payable (due 2023)	7,000	
Equipment	1,500		Retained Earnings	1,000	
Unused Office Supplies	100		Salaries Payable	250	
Truck	1,350		Total Non-current Liabilities		8,250
Total Non-current Assets		5,950	Total Liabilities		16,850
			Equity		
			Share Capital		11,100
Total Assets		\$27,950	Total Liabilities and Assets		\$27,950

# امما المعنية مراما

#### Required:

- a. Identify the errors that exist in the balance sheet of Abbey Limited and why you consider this information incorrect.
- **b.** Prepare a corrected, classified balance sheet.
- c. Based on the balance sheet categories, what additional information should be disclosed in the notes to the financial statements?

#### EXERCISE 4–3 (LO2,3) Accounts Classifications

Below are various accounts:

Land used in the normal course of	Accrued salaries payable
business operations	
Notes payable, due in four months	Prepaid advertising
Truck	Advertising expense
Land held for investment	Unearned revenue
Copyright	Service revenue
Accounts payable	Cash
Cash dividends	Mortgage payable, due in fifteen years
Building	Mortgage payable, due in six months
Furniture	Share capital
Accounts receivable, from customer	Shop supplies
sales	
Franchise	Accumulated depreciation, building
Utilities expense	Depreciation expense
Utilities payable	Office supplies

**Required**: Classify each account as one of the following:

- 1. current asset
- 2. long-term investment
- 3. property, plant and equipment
- 4. intangible asset
- 5. current liability
- 6. long-term liability
- 7. equity
- 8. not reported on the balance sheet

#### EXERCISE 4–4 (LO2) Preparing Closing Entries, Balance Sheet and Post-closing Trial balance

Below are the December 31, 2016, year-end accounts balances for Abled Appliance Repair Ltd. This is the business's third year of operations.

#### 170 The Classified Balance Sheet and Related Disclosures

Cash	\$80,000
Accounts receivable	66,000
Office supplies inventory	2,000
Prepaid insurance	5,000
Land	20,000
Office equipment	10,000
Accumulated depreciation, office equip-	2,000
mentAccounts payable	35,000
	,
Unearned consulting fees	10,000

Share capital	\$1,000
Retained earnings	116,600
Revenue	35,000
Rent expense	3,000
Salaries expense	8,000
Utilities expense	500
Travel expense	1,500
Insurance expense	600
Supplies and postage expense	3,000

#### Required:

- **a.** Prepare the closing entries.
- **b.** Prepare a classified balance sheet.
- **c.** Prepare a post-closing trial balance.

#### EXERCISE 4–5 (LO2) Classified Balance Sheet

Below is the post-closing trial balance for Mystery Company Ltd. All accounts have normal balances.

#### Mystery Company Ltd. Trial Balance November 30, 2016

Accounts payable	\$ 95,960
Accounts receivable	99,520
Accrued salaries payable	58,580
Accumulated depreciation, building	43,530
Accumulated depreciation, vehicle	8,650
Building	270,000
Cash	150,650
Copyright	51,600
Current portion of long-term debt	72,000
Income taxes payable	32,500
Interest payable	12,000
Notes payable, due 2025	145,000
Office supplies	1,300
Prepaid insurance expense	10,000
Prepaid rent expense	12,000
Retained earnings	74,850
Share capital	??
Unearned revenue	150,000
Vehicle	108,000

**Required**: Prepare a classified balance sheet.

#### EXERCISE 4–6 (LO2) Classified Balance Sheet

Below is the adjusted trial balance for Hitalle Heights Corp. All accounts have normal balances.

### Hitalle Heights Corp. Trial Balance May 31, 2016

Accounts payable Accounts receivable Accrued salaries and benefits payable Accumulated depreciation, furniture Cash Cash dividends Depreciation expense Furniture Income tax expense Income taxes payable Insurance expense Interest expense Interest payable Land Bank loan payable (long-term) Shop supplies Prepaid insurance expense Rent expense	<ul> <li>\$ 13,020</li> <li>59,808</li> <li>4,872</li> <li>1,792</li> <li>8,888</li> <li>2,800</li> <li>1,333</li> <li>8,400</li> <li>2,520</li> <li>3,320</li> <li>2,072</li> <li>84</li> <li>224</li> <li>58,048</li> <li>16,800</li> <li>1,008</li> <li>7,162</li> <li>12,600</li> </ul>
·	
•	
-	-
Bank loan payable (long-term)	16,800
	1,008
Prepaid insurance expense	7,162
Rent expense	12,600
Travel expense	840
Retained earnings	192 <i>,</i> 355
Revenue	94,000
Salaries expense	23,352
Share capital	840
Shop supplies expense	420
Franchise	155,868
Unearned revenue	21,000
Utilities expense	3,020

Additional information:

The bank loan will be reduced by \$5,200 next year.

There were 200 additional shares issued during the year for \$200.

**Required**: Prepare a classified balance sheet and a statement of changes in equity for May 31, 2016.

## **Problems**

#### PROBLEM 4–1 (LO2) Classified Balance Sheet

The following list of accounts is taken from the records of the Norman Company Ltd. at December 31, 2015:

_ /
Balance
\$125
138
400
250
400
140
115
280
110
18
12
214
14
70

Required: Prepare a classified balance sheet.

#### PROBLEM 4–2 (LO2) Classified Balance Sheet

The following adjusted trial balance has been extracted from the records of Dark Edge Sports Inc. at December 31, 2015, its second fiscal year-end.

174	The Classified Balance Sheet and Related Disclosures
-----	--

	Account Balances	
	Dr.	Cr.
Accounts Payable		\$8,350
Accounts Receivable	\$18,700	
Accumulated Depreciation – Equipment		2,000
Advertising Expense	7,200	
Bank Loan, due May 31, 2016		10,000
Cash	1,500	
Depreciation Expense	1,100	
Dividends	600	
Equipment	12,500	
Income Taxes Expense	2,300	
Income Taxes Payable		4,600
Insurance Expense	1,200	
Interest and Bank Charges Expense	1,300	
Prepaid Insurance	1,300	
Prepaid Rent	600	
Retained Earnings		2,000
Rent Expense	17,950	
Revenue		80,000
Salaries Expense	39,000	
Share Capital		3,000
Telephone Expense	1,100	
Utilities Expense	3,600	
Totals	\$109,950	\$109,950

Note: No shares were issued during 2015.

#### Required:

- 1. Calculate net income for year ended December 31, 2015.
- 2. Prepare a statement of changes in equity for the year ended December 31, 2015.
- 3. Prepare a classified balance sheet at December 31, 2015.
- 4. By what amounts do total current liabilities exceed total current assets at December 31, 2015?
- 5. Assume a \$5,000 bank loan is received, payable in six months. Will this improve the negative working capital situation calculated in (4) above? Calculate the effect on your answer to (4) above?
- 6. As the bank manager, what questions might you raise regarding the loan?

#### PROBLEM 4–3 (LO2) Closing Entries and Financial Statements

Below is the adjusted trial balance with accounts in alphabetical order for MayBee Services Ltd. All accounts have normal balances.

MayBee Services Ltd. Trial Balance At June 30, 2016

Accounts payable	\$ 32 <i>,</i> 550
Accounts receivable	149,520
Accrued salaries payable	12,180
Accumulated depreciation, building	280
Accumulated depreciation, equipment	4,480
Advertising expense	5,670
Building	145,400
Cash	122,220
Cash dividends	7,000
Depreciation expense	3,332
Equipment	21,000
Income tax expense	6,300
Income taxes payable	6,300
Insurance expense	5,180
Interest expense	210
Interest payable	210
Notes payable, due 2018	42,000
Office supplies	2,520
Prepaid insurance expense	17,906
Rent expense	31,500
Repairs expense	10,920
Retained earnings	343,058
Revenue	135,000
Salaries expense	58,380
Share capital	2,100
Shop supplies expense	1,050
Trademark	10,000
Unearned revenue	52,500
Utilities expense	32,550

Additional Information: For the note payable, its account balance will be reduced by \$14,000 as at June 30, 2017.

#### Required:

- 1. Prepare the closing entries.
- 2. Prepare a classified balance sheet.
- 3. Prepare a post-closing trial balance.

#### PROBLEM 4–4 (LO2) Challenge Question – Closing Entries and Financial Statements

Below is the unadjusted trial balance with accounts in alphabetical order for Jennette Ltd. All accounts have normal balances.

#### Jennette Ltd. Unadjusted Trial Balance At September 30, 2016

Accounts payable	\$ 39,983
Accounts receivable	321,468
Accrued salaries payable	21,909
Accumulated depreciation, building	9,632
Accumulated depreciation, vehicle	602
Advertising expense	12,191
Building	312,610
Cash	262,773
Cash dividends	15,050
Copyright	21,500
Depreciation expense	7,164
Income tax expense	13,545
Income taxes payable	13,545
Insurance expense	11,137 452
Interest expense	_
Interest payable	4,730
Mortgage payable, due 2019	90,300
Office supplies	5,418
Prepaid insurance expense	8,498
Rent expense	67,725
Repairs expense	23,478
Retained earnings	737,575
Revenue	290,250
Salaries expense	155,517
Share capital	4,515
Shop supplies expense	2,259
Unearned revenue	112,875
Utilities expense	39,981
Vehicle	45,150

Additional information:

Adjustments not yet recorded are:

- 1. Revenue earned but not yet billed is \$20,000.
- 2. Depreciation expense for the vehicle is \$3,000.
- 3. The building's estimated residual value is \$100,000 and its estimated useful life is 25 years.
- 4. Salaries not yet paid are \$2,500.

- 5. Revenue that was paid in cash as an advance of \$50,000 is now earned.
- 6. Rent for October 2016 of \$5,150 was paid and recorded to rent expense.
- 7. One-half of the prepaid insurance is has now been used.

Mortgage payments for the next fiscal year will total \$36,000, which includes interest expense of \$6,000.

#### **Required**:

- 1. Update all the account balances with appropriate adjusting entries based on the six missing adjustments above. (Hint: Use a trial balance format with adjusting entry columns.)
- 2. Prepare an adjusted trial balance.
- 3. Prepare a classified balance sheet.

# **Chapter 5**

## Accounting for the Sale of Goods

To this point, examples of business operations have involved the sale of services. This chapter introduces business operations based on the purchase and resale of goods. For example, Canadian Tire and Walmart each purchase and resell goods — such businesses are known as merchandisers. The accounting transactions for merchandising companies differ from those of service-based businesses. Chapter 5 covers accounting for transactions of sales of goods on credit and related cash collections by merchandising firms, and transactions involving purchases and payments for goods sold in the normal course of business activities.

## **Chapter 5 Learning Objectives**

LO1 – Describe merchandising and explain the financial statement components of sales, cost of goods sold, merchandise inventory, and gross profit; differentiate between the perpetual and periodic inventory systems.

- LO2 Analyze and record purchase transactions for a merchandiser.
- LO3 Analyze and record sales transactions for a merchandiser.
- LO4 Record adjustments to merchandise inventory.
- LO5 Explain and prepare a classified multiple-step income statement for a merchandiser.
- LO6 Explain the closing process for a merchandiser.

LO7 – Explain and identify the entries regarding purchase and sales transactions in a periodic inventory system.

## **Concept Self-Check**

Use the following questions as a self-check while working through Chapter 5.

- 1. What is gross profit and how is it calculated?
- 2. How is a merchandiser different from a service company?
- 3. What is a perpetual inventory system?
- 4. How is the purchase of merchandise inventory on credit recorded in a perpetual system?

- 5. How is a purchase return recorded in a perpetual system?
- 6. What does the credit term of "1/15, n30" mean?
- 7. How is a purchase discount recorded in a perpetual system?
- 8. How is the sale of merchandise inventory on credit recorded in a perpetual system?
- 9. How is a sales return that is restored to inventory recorded versus a sales return that is not restored to inventory (assuming a perpetual inventory system)?
- 10. What is a sales discount and how is it recorded in a perpetual inventory system?
- 11. Why does merchandise inventory need to be adjusted at the end of the accounting period and how is this done in a perpetual inventory system?
- 12. What types of transactions affect merchandise inventory in a perpetual inventory system?
- 13. How are the closing entries for a merchandiser using a perpetual inventory system different than for a service company?
- 14. When reporting expenses on an income statement, how is the function of an expense reported versus the nature of an expense?
- 15. On a classified multiple-step income statement, what is reported under the heading 'Other revenues and expenses' and why?
- 16. What is the periodic inventory system?
- 17. How is cost of goods sold calculated under the periodic inventory system?

**NOTE:** The purpose of these questions is to prepare you for the concepts introduced in the chapter. Your goal should be to answer each of these questions as you read through the chapter. If, when you complete the chapter, you are unable to answer one or more the Concept Self-Check questions, go back through the content to find the answer(s). Solutions are not provided to these questions.

## 5.1 The Basics of Merchandising

LO1 – Describe merchandising and explain financial the statement components of sales, cost of goods merchansold, dise inventory, and gross profit; differentiate between the perpetual and invenperiodic tory systems.

A merchandising company, or merchandiser, differs in several basic ways from a company that provides services. First, a merchandiser purchases and then sells goods whereas a service company sells services. For example, a car dealership is a merchandiser that sells cars while an airline is a service company that sells air travel. Because merchandising involves the purchase and then the resale of goods, an expense called cost of goods sold results. Cost of goods sold is the cost of the actual goods sold. For example, the cost of goods sold for a car dealership would be the cost of the cars purchased from manufacturers and then resold to customers. A service company does not have an expense called cost of goods sold since it does not sell goods. Because a merchandiser has cost of goods sold expense and a service business does not, the income statement for a merchandiser includes different details. A merchandising income statement highlights cost of goods sold by showing the difference between sales revenue and cost of goods sold called gross profit or gross margin. The basic income statement differences between a service business and a merchandiser are illustrated in Figure 5.1.

Service Company	Merchandising Company
Revenues	Sales
	Less: Cost of Goods Sold
	Equals: Gross Profit
Less: Expenses	Less: Expenses
Equals: Net Income	Equals: Net Income

#### Figure 5.1: Differences Between the Income Statements of Service and Merchandising Companies

Assume that Excel Cars Corporation decides to go into the business of buying used vehicles from a supplier and reselling these to customers. If Excel purchases a vehicle for \$3,000 and then sells it for \$4,000, the gross profit would be \$1,000, as follows:

Sales	\$ 4,000
Cost of Goods Sold	3,000
Gross Profit	\$ 1,000

The word "gross" is used by accountants to indicate that other expenses incurred in running the business must still be deducted from this amount before net income is calculated. In other words, gross profit represents the amount of sales revenue that remains to pay expenses after the cost of the goods sold is deducted.

A **gross profit percentage** can be calculated to express the relationship of gross profit to sales. The sale of the vehicle that cost \$3,000 results in a 25% gross profit percentage (\$1,000/4,000). That is, for every \$1 of sales, the company has \$.25 left to cover other expenses after deducting cost of goods sold. Readers of financial statements use this percentage as a means to evaluate the performance of one company against other companies in the same industry, or in the same company from year to year. Small fluctuations in the gross profit percentage can have significant effects on the financial performance of a company because the amount of sales and cost of goods sold are often very large in comparison to other income statement items.

Another difference between a service company and a merchandiser relates to the balance sheet. A merchandiser purchases goods for resale. Goods held for resale by a merchandiser are called **merchandise inventory** and are reported as an asset on the balance sheet. A service company would not normally have merchandise inventory.

## **Inventory Systems**

There are two types of ways in which inventory is managed: perpetual inventory system or periodic inventory system. In a **perpetual inventory system**, the merchandise inventory account and cost of goods sold account are updated immediately when transactions occur. In a perpetual system, as merchandise inventory is purchased, it is debited to the merchandise inventory account. As inventory is sold to customers, the cost of the inventory sold is removed from the merchandise inventory account and debited to the cost of goods sold account. A perpetual system means that account balances are known on a real-time basis. This chapter focuses on the perpetual system.

Some businesses still use a **periodic inventory system** in which the purchase of merchandise inventory is debited to a temporary account called Purchases. At the end of the accounting period, inventory is counted (known as a **physical count**) and the merchandise inventory account is updated and cost of goods sold is calculated. In a periodic inventory system, the real-time balances in merchandise inventory and cost of goods sold are not known. It should be noted that even in a perpetual system a physical count must be performed at the end of the accounting period to record differences between the actual inventory on hand and the account balance. The entry to record this difference is discussed later in this chapter. The periodic system is discussed in greater detail in the appendix to this chapter.



An exploration is available on the Lyryx site. Log into your Lyryx course to run Using the Information – Gross Profit Ratio.

# 5.2 The Purchase and Payment of Merchandise Inventory (Perpetual)

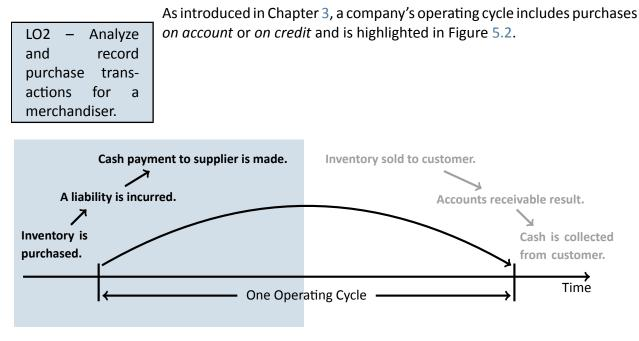


Figure 5.2: Purchase and Payment Portion of the Operating Cycle

## **Recording the Purchase of Merchandise Inventory (Perpetual)**

When merchandise inventory is purchased, the cost is recorded in a Merchandise Inventory general ledger account. An account payable results when the merchandise inventory is acquired but will not be paid in cash until a later date. For example, recall the vehicle purchased on account by Excel for \$3,000. The journal entry and general ledger T-account effects would be as follows.

	General Journal					
Date	Account/Explanation	PR	Debit	Credit		
	Merchandise Inventory		3,000			
	Accounts Payable			3,000		
	To record the purchase of merchandise in-					
	ventory on account.					

In addition to the purchase of merchandise inventory, there are other activities that affect the Merchandise Inventory account. For instance, merchandise may occasionally be returned to a supplier or damaged in transit, or discounts may be earned for prompt cash payment. These transactions result in the reduction of amounts due to the supplier and the costs of inventory. The purchase of merchandise inventory may also involve the payment of transportation and handling

costs. These are all costs necessary to prepare inventory for sale, and all such costs are included in the Merchandise Inventory account. These costs are discussed in the following sections.

## **Purchase Returns and Allowances (Perpetual)**

Assume that the vehicle purchased by Excel turned out to be the wrong colour. The supplier was contacted and agreed to reduce the price by \$300 to \$2,700. This is an example of a **purchase returns and allowances** adjustment. The amount of the allowance, or reduction, is recorded as a credit to the Merchandise Inventory account, as follows:

	General Journal					
Date	Account/Explanation	PR	Debit	Credit		
	Accounts Payable		300			
	Merchandise Inventory			300		
	To record purchase allowance; incorrect					
	colour.					

Note that the cost of the vehicle has been reduced to \$2,700 (\$3,000 - 300) as has the amount owing to the supplier. Again, the perpetual inventory system records changes in the Merchandise Inventory account each time a relevant transaction occurs.

## **Purchase Discounts (Perpetual)**

**Purchase discounts** affect the purchase price of merchandise if payment is made within a time period specified in the supplier's invoice. For example, if the terms on the \$3,000 invoice for one vehicle received by Excel indicates "1/15, n45", this means that the \$3,000 must be paid within 45 days ('n' = net). However, if cash payment is made by Excel within 15 days, the purchase price will be reduced by 1%.

Assuming the amount is paid within 15 days, the supplier's terms entitle Excel to deduct \$27 [(\$3,000 - \$300) = \$2,700 x 1% = \$27]. The payment to the supplier would be recorded as:

	General Journal					
Date	Account/Explanation	PR	Debit	Credit		
	Accounts Payable		2,700			
	Merchandise Inventory			27		
	Cash			2,673		
	To record payment on account within the					
	discount period.					

The cost of the vehicle in Excel's inventory records is now \$2,673 (\$3,000 - 300 - 27). If payment is made after the discount period, \$2,700 of cash is paid and the entry would be:

#### 5.2. The Purchase and Payment of Merchandise Inventory (Perpetual) 185

General Journal					
Date	Account/Explanation	PR	Debit	Credit	
	Accounts Payable		2,700		
	Cash			2,700	
	To record payment of account; no pur-				
	chase discount applied.				

*Trade discounts* are similar to purchase discounts. A supplier advertises a **list price** which is the normal selling price of its goods to merchandisers. **Trade discounts** are given by suppliers to merchandisers that buy a large quantity of goods. For instance, assume a supplier offers a 10% trade discount on purchases of 1,000 units or more where the list price is \$1/unit. If Beta Merchandiser Corp. buys 1,000 units on account, the entry in Beta's records would be:

	General Journal					
Date	Account/Explanation	PR	Debit	Credit		
	Merchandise Inventory Accounts Payable To record purchase on account; 10% trade discount (\$1,000 – 10% = \$900).		900	900		

Note that the net amount (list price less trade discount) is recorded.

## **Transportation**

Costs to transport goods from the supplier to the seller must also be considered when recording the cost of merchandise inventory. The shipping terms on the invoice identify the point at which ownership of the inventory transfers from the supplier to the purchaser. When the terms are **FOB shipping point**, ownership transfers at the 'shipping point' so the purchaser is responsible for transportation costs. **FOB destination** indicates that ownership transfers at the 'destination point' so the seller is responsible for transportation costs. FOB is the abbreviation for "free on board."

Assume that Excel's supplier sells with terms of FOB shipping point indicating that transportation costs are Excel's responsibility. If the cost of shipping is \$125 and this amount was paid in cash to the truck driver at time of delivery, the entry would be:

	General Journal					
Date	Account/Explanation	PR	Debit	Credit		
	Merchandise Inventory		125	125		

The cost of the vehicle in the Excel Merchandise Inventory account is now \$2,798 (calculated as \$3,000 original cost - \$300 allowance - \$27 discount + \$125 shipping). It is important to note that

Excel's transportation costs to deliver goods to customers are recorded as *delivery expenses* and *do not* affect the Merchandise Inventory account.

The next section describes how the sale of merchandise is recorded as well as the related costs of items sold.



An exploration is available on the Lyryx site. Log into your Lyryx course to run Purchases.

## 5.3 Merchandise Inventory: Sales and Collection (Perpetual)

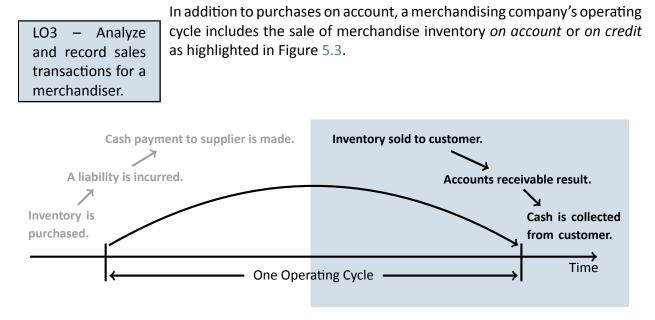


Figure 5.3: Sales and Collection Portion of the Operating Cycle

There are some slight recording differences when revenue is earned in a merchandising company. These are discussed below.

## **Recording the Sale of Merchandise Inventory (Perpetual)**

The sale of merchandise inventory is recorded with two entries:

- 1. recording the sale by debiting Cash or Accounts Receivable and crediting Sales, and
- 2. recording the cost of the sale by debiting Cost of Goods Sold and crediting Merchandise Inventory.

Assume the vehicle purchased by Excel is sold for \$4,000 on account. Recall that the cost of this vehicle in the Excel Merchandise Inventory account is \$2,798, as shown below.

	General Journal					
Date	Account/Explanation	PR	Debit	Credit		
	Accounts Receivable Sales To record the sale of merchandise on ac- count.		4,000	4,000		

The entries to record the sale of the merchandise inventory are:

	General Journal					
Date	Account/Explanation	PR	Debit	Credit		
	Cost of Goods Sold		2,798			
	Merchandise Inventory			2,798		
	To record the cost of the sale.					

The first entry records the sales revenue. The second entry is required to reduce the Merchandise Inventory account and transfer the cost of the inventory sold to the Cost of Goods Sold account. The second entry ensures that both the Merchandise Inventory account and Cost of Goods Sold account are up to date.

### **Sales Returns and Allowances**

When merchandise inventory that has been sold is returned to the merchandiser by the customer, a **sales return and allowance** is recorded. For example, assume some damage occurs to the merchandise inventory sold by Excel while it is being delivered to the customer. Excel gives the customer a *sales allowance* by agreeing to reduce the amount owing by \$100. The entry is:

	General Journal					
Date	Account/Explanation	PR	Debit	Credit		
	Sales Returns and Allowances		100			
	Accounts Receivable			100		
	To record allowance for damage to mer-					
	chandise inventory during delivery.					

Accounts receivable is credited because the original sale was made on account and has not yet been paid. The amount owing from the customer is reduced to \$3,900. If the \$3,900 had already been paid, a credit would be made to Cash and \$100 refunded to the customer. The Sales Returns and Allowances account is a contra revenue account and is therefore **deducted** from Sales when preparing the income statement.

If goods are returned by a customer, a *sales return* occurs. The related sales and cost of goods sold recorded on the income statement are reversed and the goods are returned to inventory. For

example, assume Max Corporation sells a plastic container for \$3 that it purchased for \$1. The dual entry at the time of sale would be:

General Journal				
Date	Account/Explanation	PR	Debit	Credit
	Accounts Receivable		3	
	Sales			3
	To record sale on credit.			

General Journal				
Date	Account/Explanation	PR	Debit	Credit
	Cost of Goods Sold		1	
	Merchandise Inventory			1
	To record the cost of the sale.			

If the customer returns the container and the merchandise is restored to inventory, the dual journal entry would be:

General Journal				
Date	Account/Explanation	PR	Debit	Credit
	Sales Returns and Allowances		3	
	Accounts Receivable			3
	To record sales return.			

General Journal				
Date	Account/Explanation	PR	Debit	Credit
	Merchandise Inventory		1	
	Cost of Goods Sold			1
	To record sales return being restored to in-			
	ventory.			

The use of a contra account to record sales returns and allowances permits management to track the amount of returned and damaged items.

### **Sales Discounts**

Another contra revenue account, **Sales Discounts**, records reductions in sales amounts when a customer pays within a certain time period. For example, assume Excel Cars Corporation offers sales terms of "2/10, n30." This means that the amount owed must be paid by the customer within 30 days ('n' = net); however, if the customer chooses to pay within 10 days, a 2% discount may be deducted from the amount owing.

Consider the sale of the vehicle for 3,900 (4,000 less the 100 allowance for damage). Payment within 10 days entitles the customer to a 78 discount ( $3,900 \times 2\% = 78$ ). If payment is made

within the discount period, Excel receives \$3,822 cash (\$3,900 - 78) and prepares the following entry:

General Journal					
Date	Account/Explanation	PR	Debit	Credit	
	Cash		3,822		
	Sales Discounts		78		
	Accounts Receivable			3,900	
	To record payment on account and sales				
	discount applied.				

This entry reduces the accounts receivable amount to zero which is the desired result. If payment is not made within the discount period, the customer pays the full amount owing of \$3,900.

As was the case for Sales Returns and Allowances, the balance in the Sales Discounts account is deducted from Sales on the income statement to arrive at Net Sales. Merchandisers often report only the net sales amount on the income statement. Details from sales returns and allowances, and sales discounts, are often omitted because they are immaterial in amount relative to total sales. However, as already stated, separate general ledger accounts for each of sales returns and allowances, and sales discounts, are useful in helping management identify potential problems that require investigation.



An exploration is available on the Lyryx site. Log into your Lyryx course to run Gross Profit.



An exploration is available on the Lyryx site. Log into your Lyryx course to run Sales.

## 5.4 Adjustments to Merchandise Inventory (Perpetual)

LO4 – Record adjustments to merchandise inventory. To verify that the actual amount of merchandise inventory on hand is consistent with the balance recorded in the accounting records, a physical inventory count must be performed at the end of the accounting period. When a physical count of inventory is conducted, the costs attached to these inventory items are totalled. This total is compared to the Merchandise Inventory account balance in the general ledger. Any discrepancy is called **shrinkage**. Theft and deterioration of merchandise inventory are the most common causes of shrinkage.

The adjusting entry to record shrinkage is:

190 Accounting for the Sale of Goods

	General Journal				
Date	Account/Explanation	PR	Debit	Credit	
	Cost of Goods Sold		XX		
	Merchandise Inventory			XX	
	To adjust for shrinkage.				

## **Summary of Merchandising Transactions**

As the preceding sections have illustrated, there are a number of entries which are unique to a merchandiser. These are summarized below (assume all transactions were on account):

#### (a) To record the purchase of merchandise inventory from a supplier:

	General Journal				
Date	Account/Explanation	PR	Debit	Credit	
	Merchandise Inventory		XX	xx	

#### (b) To record purchase return and allowances:

	General Journal				
Date	Account/Explanation	PR	Debit	Credit	
	Accounts Payable Merchandise Inventory		XX	xx	

#### (c) To record purchase discounts:

General Journal				
Date	Account/Explanation	PR	Debit	Credit
	Accounts Payable Merchandise Inventory		XX	xx

#### (d) To record shipping costs from supplier to merchandiser:

	General Journal				
Date	Account/Explanation	PR	Debit	Credit	
	Merchandise Inventory		XX		
	Accounts Payable			XX	

(e) To record sale of merchandise inventory and cost of the sale:

#### 5.4. Adjustments to Merchandise Inventory (Perpetual) 191

	General Journal				
Date	Account/Explanation	PR	Debit	Credit	
	Accounts Receivable		XX		
	Sales			XX	

#### AND

	General Journal				
Date	Account/Explanation	PR	Debit	Credit	
	Cost of Goods Sold Merchandise Inventory		XX	ХХ	

#### (f) To record sales returns restored to inventory:

	General Journal				
Date	Account/Explanation	PR	Debit	Credit	
	Sales Returns and Allowances		XX		
	Accounts Receivable			XX	

#### AND

	General Journal			
Date	Account/Explanation	PR	Debit	Credit
	Merchandise Inventory Cost of Goods Sold		XX	ХХ

## (g) To record sales returns and allowances (where returns are not restored to inventory):

	General Journal			
Date	Account/Explanation	PR	Debit	Credit
	Sales Returns and Allowances		XX	хх

#### (h) To record discounts:

	General Journal				
Date	Account/Explanation	PR	Debit	Credit	
	Sales Discounts		XX		
	Cash		XX		
	Accounts Receivable			XX	

## (i) To record adjustment for shrinkage at the end of the accounting period:

	General Journal			
Date	Account/Explanation	PR	Debit	Credit
	Cost of Goods Sold Merchandise Inventory		XX	хх

The effect of these transactions on each of merchandise inventory and cost of goods sold is depicted below:

Merchandise Inventory (MI)		Cost of Goods So	d (COGS)
(a) Purchase of MI	(b) Purchase Ret. & Allow.	(e) Cost of MI Sold	(f) Cost of sales returns restored to
(d) Shipping Costs	(c) Purchase Discounts	(i) Shrinkage Adjustment	inventory
(f) Sales Return (when restored to inventory)	(e) Sale of MI		
	(i) Shrinkage Adjustment		
Adjusted Balance Reported		Adjusted Balance Reported	
on the Balance Sheet		on the Income Statement	



An exploration is available on the Lyryx site. Log into your Lyryx course to run Merchandising Adjusting Entry.

## 5.5 Merchandising Income Statement

LO5 – Explain and prepare a classified multiplestep income statement for a merchandiser.

Businesses are required to show expenses on the income statement based on either the *nature* or the *function* of the expense. The **nature of an ex**pense is determined by its basic characteristics (what it is). For example, when expenses are listed on the income statement as interest, depreciation, income tax, or wages, this identifies the nature of each expense. In contrast, the **function of an expense** describes the grouping of expenses based on their purpose (what they relate to). For example, an income statement that shows cost of goods sold, selling expenses, and general and administrative expenses has grouped expenses by their function. When expenses are grouped by function, additional information must be disclosed to show the nature of expenses within each group. The full disclosure principle is the generally accepted accounting principle that requires financial statements to report all relevant information about the operations and financial position of the entity. Information that is relevant but not included in the body of the statements is provided in the notes to the financial statements.

A merchandising income statement can be prepared in different formats. For this course, only one format will be introduced — the classified multiple-step format. This format is generally used for internal reporting because of the detail it includes. An example of a classified multiple-step income statement is shown below using assumed data for XYZ Inc. for its month ended December 31, 2015.

#### XYZ Inc. Income Statement Month Ended December 31. 2015

	ei 51, 2015		
Sales			\$100,000
Less: Sales discounts		\$1,000	
Sales returns and allowances		500	1,500
Net sales			\$98,500
Cost of goods sold			50,000
Gross profit from sales			\$48,500
Operating expenses:			
Selling expenses:			
Sales salaries expense	\$11,000		
Rent expense, selling space	9,000		
Advertising expense	5,000		
Depreciation expense, store equipment	3,000		
Total selling expenses		\$28,000	
General and administrative expenses:			
Office salaries expense	\$9,000		
Rent expense, office space	3,000		
Office supplies expense	1,500		
Depreciation expense, office equipment	1,000		
Insurance expense	1,000		
Total general and administrative expenses		15,500	
Total operating expenses			43,500
Income from operations			\$5,000
Other revenues and expenses:			
Rent revenue		\$12,000	
Interest expense		1,500	10,500
Income before tax			\$15,500
Income tax expense			3,000
Net income			\$12,500

Notice that the classified multiple-step income statement shows expenses by both function and nature. The broad categories that show expenses by function include operating expenses, selling expenses, and general and administrative expenses. Within each category, the nature of expenses is disclosed including sales salaries, advertising, depreciation, supplies, and insurance. Notice that Rent Expense has been divided between two groupings because it applies to more than one category or function.

The normal operating activity for XYZ Inc. is merchandising. Revenues and expenses that are not part of normal operating activities are listed under Other Revenues and Expenses. XYZ Inc. shows Rent Revenue under Other Revenues and Expenses because this type of revenue is not part of its merchandising operations. Interest earned, dividends earned, and gains on the sale of property, plant, and equipment are other examples of revenues not related to merchandising operations. XYZ Inc. deducts Interest Expense under Other Revenues and Expenses. Interest expense does not result from operating activities; it is a financing activity because it is associated with the borrowing of money. Another example of a non-operating expense is losses on the sale of property, plant, and equipment. Income tax expense is a government requirement so it is shown separately. Notice that income tax expense follows the subtotal 'Income before tax'.

## 5.6 Closing Entries for a Merchandiser

LO6 –	Explain		
the	closing		
process	for a		
merchandiser.			

The process of recording closing entries for service companies was illustrated in Chapter 3. The closing procedure for merchandising companies is the same as for service companies — all income statement accounts are transferred to the Income Summary account, the Income Summary is closed to Retained Earnings, and Dividends are closed to Retained Earnings.

When preparing closing entries for a merchandiser, the income statement accounts unique for merchandisers need to be considered — Sales, Sales Discounts, Sales Returns and Allowances, and Cost of Goods Sold. Sales is a revenue account so has a normal credit balance. To close Sales, it must be debited with a corresponding credit to the income summary. Sales Discounts and Sales Returns and Allowances are both contra revenue accounts so each has a normal debit balance. Cost of Goods Sold has a normal debit balance because it is an expense. To close these debit balance accounts, a credit is required with a corresponding debit to the income summary.



An exploration is available on the Lyryx site. Log into your Lyryx course to run Closing Entries.

## 5.7 Appendix A: The Periodic Inventory System

LO7 – Explain and identify the entries regarding purchase and sales transactions in a periodic inventory system. The perpetual inventory system maintains a continuous, real-time balance in both Merchandise Inventory, a balance sheet account, and Cost of Goods Sold, an income statement account. As a result, the Merchandise inventory general ledger account balance should always equal the value of physical inventory on hand at any point in time. Additionally, the Cost of Goods Sold general ledger account balance should always equal the total cost of merchandise inventory sold for the accounting period. The accounts should perpetually agree; hence the name. An alternate system is considered below, called the *periodic* inventory system.

### **Description of the Periodic Inventory System**

The periodic inventory system does not maintain a constantly-updated merchandise inventory balance. Instead, ending inventory is determined by a physical count and valued at the end of an accounting period. The change in inventory is recorded only periodically. Additionally, a Cost of Goods Sold account is not maintained in a periodic system. Instead, cost of goods sold is calculated at the end of the accounting period.

When goods are purchased using the periodic inventory system, the cost of merchandise is recorded

in a **Purchases** account in the general ledger, rather than in the Merchandise Inventory account as is done under the perpetual inventory system. The Purchases account is an income statement account that accumulates the cost of merchandise acquired for resale.

General Journal				
Date	Account/Explanation	PR	Debit	Credit
	Purchases		XX	xx

The journal entry, assuming a purchase of merchandise on credit, is:

## **Purchase Returns and Allowances (Periodic)**

Under the periodic inventory system, any purchase returns or purchase allowances are accumulated in a separate account called **Purchase Returns and Allowances**, an income statement account, and recorded as:

General Journal				
Date	Account/Explanation	PR	Debit	Credit
	Accounts Payable Purchase Returns and Allowances		XX	ХХ

Purchase Returns and Allowances is a contra expense account and the balance is deducted from Purchases when calculating cost of goods sold on the income statement.

## **Purchase Discounts (Periodic)**

Another contra expense account, **Purchase Discounts**, accumulates reductions in the purchase price of merchandise if payment is made within a time period specified in the supplier's invoice and recorded as:

	General Journal			
Date	Account/Explanation	PR	Debit	Credit
	Accounts Payable Purchase Discounts		XX	xx

## **Transportation (Periodic)**

Under the periodic inventory system, an income statement account called **Transportation-in** is used to accumulate transportation or freight charges on merchandise purchased for resale. The

Transportation-in account is used in calculating the cost of goods sold on the income statement. It is recorded as:

	General Journal				
Date	Account/Explanation	PR	Debit	Credit	
	Transportation-In		XX		
	Cash or Accounts Payable			XX	

At the end of the accounting period, cost of goods sold must be calculated which requires that the balance in Merchandise Inventory be determined. To determine the end of the period balance in Merchandise Inventory, a physical count of inventory is performed. The total value of the inventory as identified by the physical count becomes the ending balance in Merchandise Inventory. Cost of goods sold can then be calculated as follows:

Beginning Balance of Merchandise Inventory	XX
Plus: Net Cost of Goods Purchased*	XX
Less: Ending Balance of Merchandise Inventory	XX
Equals: Cost of Goods Sold	XX

\*Net Cost of Goods Purchased is calculated as:

Purchases	XX
Less: Purchase Returns and Allowances	XX
Less: Purchase Discounts	XX
Equals: Net Purchases	XX
Add: Transportation-In	XX
Equals: Net Cost of Goods Purchased	XX

## **Closing Entries (Periodic)**

In the perpetual inventory system, the Merchandise Inventory account is continuously updated and is adjusted at the end of the accounting period based on a physical inventory count. In the periodic inventory system, the balance in Merchandise Inventory does not change during the accounting period. As a result, at the end of the accounting period, the balance in Merchandise Inventory in a periodic system is the beginning balance. In order for the Merchandise Inventory account to reflect the ending balance as determined by the physical inventory count, the beginning inventory balance must be removed by crediting Merchandise Inventory, and the ending inventory balance entered by debiting it. This is accomplished as part of the closing process. Closing entries for a merchandiser that uses a periodic inventory system are illustrated below using the adjusted trial balance information for Norva Inc.

Norva Inc. Adjusted Trial Balance At December 31, 2015			
	Debits	Credits	
Cash	\$15,000		
Merchandise inventory	1,000		
Accounts payable		\$ 5,000	
Common shares		8,000	
Dividends	500		
Retained earnings		3,500	
Sales		13,400	
Sales discounts	200		
Purchases	5,000		
Purchase returns & allowances		800	
Salaries expense	7,000		
Advertising expense	2,000		
Totals	\$30,700	\$30,700	

Other information: The ending balance in merchandise inventory is \$2,000 based on a physical count.

Step 1: Close debit balance income statement accounts plus beginning merchandise inventory:

Income Summary	15,200		
Merchandise Inventory		1,000	
Sales Discounts		200	
Purchases		5,000	
Salaries Expense		7,000	
Advertising Expense		2,000	
Step 2: Close credit balance inc accounts plus ending merchance Merchandise Inventory Sales	lise inventory: 2,000 13,400		
Purchase Returns & Allowances Income Summary	800	16,200	
Step 3: Close income summary to retained earnings: Income Summary 1,000			
Retained Earnings		1,000	
Step 4: Close dividends to retained earnings:Retained Earnings500			

500

When the closing entries above are posted and a post-closing trial balance prepared as shown below, notice that the Merchandise Inventory account reflects the correct balance based on the physical inventory count.

Dividends

Norva Inc. Adjusted Trial Balance At December 31, 2015			
	Debits	Credits	
Cash	\$15,000		
Merchandise inventory	2,000		
Accounts payable		\$ 5,000	
Common shares		8,000	
Retained earnings		4,000	
Totals	\$17,000	\$17,000	



An exploration is available on the Lyryx site. Log into your Lyryx course to run Journalizing Merchandise Transactions.



An exploration is available on the Lyryx site. Log into your Lyryx course to run Income Statement and Closing Entries.

## **Summary of Chapter 5 Learning Objectives**

# LO1 – Describe merchandising and explain the financial statement components of sales, cost of goods sold, merchandise inventory, and gross profit; differentiate between the perpetual and periodic inventory systems.

Merchandisers buy and resell products. Merchandise inventory, an asset, is purchased from suppliers and resold to customers to generate sales revenue. The cost of the merchandise inventory sold is an expense called cost of goods sold. The profit realized on the sale of merchandise inventory before considering any other expenses is called gross profit. Gross profit may be expressed as a dollar amount or as a percentage. To track merchandise inventory and cost of goods sold in real time, a perpetual inventory system is used; the balance in each of Merchandise Inventory and Cost of Goods Sold is always up-to-date. In a periodic inventory system, a physical count of the inventory must be performed in order to determine the balance in Merchandise Inventory and Cost of Goods Sold.

## LO2 – Analyze and record purchase transactions for a merchandiser.

In a perpetual inventory system, a merchandiser debits Merchandise Inventory regarding the purchase of merchandise for resale from a supplier. Any purchase returns and allowances or purchase discounts are credited to Merchandise Inventory as they occur to keep the accounts up-to-date.

## LO3 – Analyze and record sales transactions for a merchandiser.

In a perpetual inventory system, a merchandiser records two entries at the time of sale: one to record the sale and a second to record the cost of the sale. Sales returns that are returned to inventory also require two entries: one to reverse the sale by debiting a sales returns and allowances account and a second to restore the merchandise to inventory by debiting Merchandise Inventory and crediting Cost of Goods Sold. Sales returns not restored to inventory as well as sales allowances are recorded with one entry: debit sales returns and allowances and credit cash or accounts receivable. Sales discounts are recorded when a credit customer submits their payment within the discount period specified.

### LO4 – Record adjustments to merchandise inventory.

A physical count of merchandise inventory is performed and the total compared to the general ledger balance of Merchandise Inventory. Discrepancies are recorded as an adjusting entry that debits cost of goods sold and credits Merchandise Inventory.

## LO5 – Explain and prepare a classified multiple-step income statement for a merchandiser.

A classified multiple-step income statement for a merchandiser is for internal use because of the detail provided. Sales, less sales returns and allowances and sales discounts, results in net sales. Net sales less cost of goods sold equals gross profit. Expenses are shown based on both their function and nature. The functional or group headings are: operating expenses, selling expenses, and general and administrative expenses. Within each grouping, the nature of expenses is detailed including: depreciation, salaries, advertising, wages, and insurance. A specific expense can be divided between groupings.

## LO6 – Explain the closing process for a merchandiser.

The steps in preparing closing entries for a merchandiser are the same as for a service company. The difference is that a merchandiser will need to close income statement accounts unique to merchandising such as: Sales, Sales Returns and Allowances, Sales Discounts, and Cost of Goods Sold.

# LO7 – Explain and identify the entries regarding purchase and sales transactions in a periodic inventory system.

A periodic inventory system maintains a Merchandise Inventory account but does not have a Cost of Goods Sold account. The Merchandise Inventory account is updated at the end of the accounting period as a result of a physical inventory count. Because a merchandiser using a period system does not use a Merchandise Inventory account to record purchase or sales transactions during the accounting period, it maintains accounts that are different than under a perpetual system, namely, Purchases, Purchase Returns and Allowances, Purchase Discounts, and Transportation-in.

## **Discussion Questions**

- 1. How does the income statement prepared for a company that sells goods differ from that prepared for a service business?
- 2. How is gross profit calculated? What relationships do the gross profit and gross profit percentage calculations express? Explain, using an example.
- 3. What are some common types of transactions that are recorded in the merchandise Inventory account?
- 4. Contrast and explain the sales and collection cycle and the purchase and payment cycle.

- 5. What contra accounts are used in conjunction with sales? What are their functions?
- 6. (Appendix) Compare the perpetual and periodic inventory systems. What are some advantages of each?

# **Exercises**

## EXERCISE 5–1 (LO1)

Consider the following information of Jones Corporation over four years:

	2014	2013	2012	2011
Sales	\$10,000	\$9,000	\$?	\$7 <i>,</i> 000
Cost of Goods Sold	?	6,840	6,160	?
Gross Profit	2,500	?	1,840	?
Gross Profit Percentage	?	?	?	22%

## Required:

- a. Calculate the missing amounts for each year.
- b. What does this information indicate about the company?

# EXERCISE 5–2 (LO2)

Reber Corp. uses the perpetual inventory system. Its transactions during July 2015 are as follows:

- July 6 Purchased \$600 of merchandise on account from Hobson Corporation for terms 1/10, net 30.
  - 9 Returned \$200 of defective merchandise.
  - 15 Paid the amount owing to Hobson.

**Required**: Prepare journal entries to record the above transactions for Reber Corp.

Horne Inc. and Sperling Renovations Ltd. both sell goods and use the perpetual inventory system. Horne Inc. had \$3,000 of merchandise inventory at the start of its fiscal year, January 1, 2015. During the 2015, Horne Inc. had the following transactions:

- May 5 Horne sold \$4,000 of merchandise on account to Sperling Renovations Ltd., terms 2/10, net 30. Cost of merchandise to Horne from its supplier was \$2,500.
  - 7 Sperling returned \$500 of merchandise received in error which Horne returned to inventory; Horne issued a credit memo. Cost of merchandise to Horne was \$300.
  - 15 Horne received the amount due from Sperling Renovations Ltd.

A physical count and valuation of Horne's Merchandise Inventory at May 31, the fiscal year-end, showed \$700 of goods on hand.

**Required**: Prepare journal entries to record the above transactions and adjustment:

- **a.** In the records of Horne Inc.
- **b.** In the records of Sperling Renovations Ltd.

# EXERCISE 5–4 (LO2,3) Recording Purchase and Sales Transactions

Below are transactions for March, 2016 for AngieJ Ltd.:

- March 1 Purchased \$25,000 of merchandise on account for terms 2/10, n30.
- March 3 Sold merchandise to a customer for \$5,000 for terms 1/10, n30. (Cost \$2,600)
- March 4 Customer from March 3 returned \$200 of some unsuitable goods which were returned to inventory. (Cost \$100)
- March 5 Purchased \$15,000 of merchandise from a supplier for cash and arranged for shipping, fob shipping point.
- March 6 Paid \$200 for shipping on the March 5 purchase.
- March 7 Contacted the supplier from March 5 regarding \$2,000 of merchandise with some minor damages. Supplier agreed to reduce the price and offered an allowance of \$500 cash, which was accepted.
- March 8 Sold \$25,000 of merchandise for terms 1.5/10, n30. (Cost \$13,000). Agreed to pay shipping costs for the goods sold to the customer.
- March 9 Shipped the goods sold on March 8 to customer, fob destination for \$500 cash. (Hint: Shipping costs paid to ship merchandise sold to a customer is an operating expense.)
- March 11 Paid for fifty percent of the March 1 purchase to the supplier.
- March 13 Collected the account owing from the customer from March 3.
- March 15 Purchased office supplies on account for \$540 for terms 1/10, n30.
- March 18 Ordered merchandise inventory from a supplier totalling \$15,000. Goods to be shipped on April 10, fob shipping point.
- March 20 Collected \$6,010 cash from an account owing from two months ago. The early payment discount had expired.

March 25 Paid for the March 15 purchase.
March 27 Sold \$12,500 of merchandise inventory for cash (Cost \$5,000).
March 31 Paid the remaining of the amount owing from the March 1 purchase.

**Required**: Prepare the journal entries, if any, for AngieJ Ltd.

#### EXERCISE 5–5 (LO2,3) Recording Purchase and Sales Transactions

Below are the April, 2016 sales for Beautort Corp.

- April 1 Purchased \$15,000 of merchandise for cash. April 3 Sold merchandise to a customer for \$8,000 cash. (Cost \$4,600) Purchased \$10,000 of merchandise from a supplier for terms 1/10, n30. April 5 Returned \$2,000 of damaged merchandise inventory from April 5 back to the supplier. April 7 Supplier will repair the items and return them to their own inventory. April 8 Sold \$8,000 of merchandise for terms 2/10, n30. (Cost \$4,000). Agreed to pay shipping costs for the goods sold to the customer. April 9 Shipped the goods sold on April 8 to customer, fob shipping point for \$500 cash. (Hint: Shipping costs paid to ship merchandise sold to a customer is not an inventory cost.) Customer from April 3 returned \$1,000 of unsuitable goods which were returned to April 10 inventory. (Cost \$400). Amount paid was refunded. April 10 Agreed to give customer from April 8 sale a sales allowance of \$200. Purchased inventory on account for \$22,000 for terms 1/10, n30. April 12 April 15 Paid amount owing for purchases on April 5. April 16 Paid \$600 for shipping on the April 12 purchase. April 18 Collected \$5,000 cash, net of discount, for the customer account owing from April 8. April 27 Paid for the April 12 purchase.
- April 27 Sold \$20,000 of merchandise inventory for cash (Cost \$10,000).

**Required**: Prepare the journal entries, if any, for Beautort Corp. Round final entry amounts to the nearest whole dollar.

# EXERCISE 5–6 (LO5) Watch video

The following information is taken from the records of Smith Corp. for the year ended June 30, 2015:

204 Accounting for the Sale of Goods

Advertising Expense	\$ 1,500
Commissions Expense	4,000
Cost of Goods Sold	50,000
Delivery Expense	500
Depreciation Expense – Equipment	500
Insurance Expense	1,000
Office Salaries Expense	3,000
Rent Expense – Office	1,000
Rent Expense – Store	1,500
Sales Salaries Expense	2,000
Sales	72,000
Sales Returns and Allowances	2,000

### Required:

- **a.** Prepare a classified multi-step income statement for the year ended June 30, 2015. Assume an income tax rate of 20%.
- **b.** Compute the gross profit percentage, rounding to two decimal places.

### EXERCISE 5–7 (LO4) Calculating Inventory and Cost of Goods Sold

Below is a table that contains two important calculations that link together to determine net income/(loss):

Inventory, opening balance	\$ 10,000	\$ 53 <i>,</i> 000	?	168,540	50,562
Plus: purchases	30,000	?	1,685,400	?	?
Total goods available for sale	?	212,000	2,247,200	?	657,306
Less: ending inventory	15,000	?	842,700	556,180	100,000
Cost of goods sold	?	132,500	?	?	?
Sales	?	240,000	1,600,000	900,000	?
Less: cost of goods sold	?	?	?	?	?
Gross profit	30,000	?	?	276,400	142,694
Less: operating expenses	12,000	?	275,000	?	?
Net income/(loss)	?	43,900	?	26,400	(2,306)
Gross profit/sales (%)	?	?	?	?	?

**Required**: Calculate the missing account balances using the relationships between these accounts. Percentage can be rounded to the nearest two decimal places.

# EXERCISE 5–8 (LO6) Watch video

Refer to the information in EXERCISE 5–6.

#### Required:

- **a.** Prepare all closing entries. Assume cash dividends totalling \$2,000 were declared during the year and recorded as a debit to Dividends Declared and a credit to Cash.
- **b.** Calculate the June 30, 2015 post-closing balance in Retained Earnings assuming a beginning balance of \$18,000.

#### EXERCISE 5–9 (LO7 Appendix)

Consider the information for each of the following four companies.

	Α	В	С	D
Opening Inventory	\$?	\$ 184	\$ 112	\$ 750
Purchases	1415	?	840	5,860
Transportation-In	25	6	15	?
Cost of Goods Available for Sale	1,940	534	?	6,620
Ending Inventory	340	200	135	?
Cost of Goods Sold	?	?	?	5,740

Required: Calculate the missing amounts.

### EXERCISE 5–10 (LO7 Appendix)

The following data pertain to Pauling Inc.

Opening Inventory	\$ 375
Purchases	2930
Purchases Discounts	5
Purchases Returns and Allowances	20
Transportation-In	105

Ending inventory amounts to \$440.

Required: Calculate cost of goods sold.

### EXERCISE 5–11 (LO7 Appendix)

The following information is taken from the records of four different companies in the same industry:

	Α	В	С	D	
Sales	\$300	\$150	\$?	\$90	
Opening Inventory	?	40	40	12	
Purchases	240	?	?	63	
Cost of Goods Available for Sale	320	?	190	?	
Ending Inventory	?	(60)	(60)	(15)	
Cost of Goods Sold	?	100	130	60	
Gross Profit	\$100	\$?	\$ 65	\$?	
Gross Profit percentage	?	?	?	?	

## Required:

- a. Calculate the missing amounts.
- b. Which company seems to be performing best? Why?

# **Problems**

### PROBLEM 5-1 (LO1,2,3,4)

Salem Corp. was incorporated on July 2, 2015 to operate a merchandising business. It uses the perpetual inventory system. All its sales are on account with terms: 2/10, n30. Its transactions during July 2015 are as follows:

- July 2 Issued share capital for \$5,000 cash.
  - 2 Purchased \$3,500 merchandise on account from Blic Pens Ltd. for terms 2/10, n30.
  - 2 Sold \$2,000 of merchandise on account to Spellman Chair Rentals Inc. (Cost to Salem: \$1,200).
  - 3 Paid Sayer Holdings Corp. \$500 for July rent.
  - 5 Paid Easton Furniture Ltd. \$1,000 for equipment.
  - 8 Collected \$200 for a cash sale made today to Ethan Matthews Furniture Ltd. (Cost: \$120).

- 8 Purchased \$2,000 merchandise on account from Shaw Distributors Inc. for terms 2/15, n30.
- 9 Received the amount due from Spellman Chair Rentals Inc. for the July 2 sale.
- 10 Paid Blic Pens Ltd. for the July 2 purchase.
- 10 Purchased \$200 of merchandise on account from Peel Products Inc. for terms n30.
- 15 Sold \$2,000 of merchandise on account to Eagle Products Corp. (Cost: \$1,300).
- 15 Purchased \$1,500 of merchandise on account from Bevan Door Inc. for terms 2/10, n30.
- 15 Received a memo from Shaw Distributors Inc. to reduce accounts payable by \$100 for defective merchandise included in the July 8 purchase.
- 16 Eagle Products Corp. returned \$200 of defective merchandise which was scrapped (Cost to Salem: \$150).
- 20 Sold \$3,500 of merchandise on account to Aspen Promotions Ltd. (Cost: \$2,700).
- 20 Paid Shaw Distributors Inc. for half the purchase made July 8.
- 24 Received half the amount due from Eagle Products Corp. in partial payment for the July 15 sale.
- 24 Paid Bevan Doors Ltd. for the purchase made July 15.
- 26 Sold \$600 merchandise on account to Longbeach Sales Ltd. (Cost: \$400).
- 26 Purchased \$800 of merchandise on account from Silverman Co. for terms 2/10, n30.
- 31 Paid Speedy Transport Co. \$350 for transportation to Salem's warehouse during the month (all purchases are fob shipping point).

#### **Required**:

- 1. Prepare journal entries to record the July transactions. Include general ledger account numbers and a brief description.
- 2. Calculate the unadjusted ending balance in merchandise inventory.
- 3. Assume the merchandise inventory is counted at July 31 and assigned a total cost of \$2,400. Prepare the July 31 adjusting entry.

#### PROBLEM 5–2 (LO1,5,6)

The following closing entries were prepared for Whirlybird Products Inc. at December 31, 2015, the end of its fiscal year.

#### 208 Accounting for the Sale of Goods

General Journal				
Date	Account/Explanation	PR	Debit	Credit
Dec. 31	Sales		37,800	
	Income Summary			37,800
31	Income Summary		32,800	
	Cost of Goods Sold			26,800
	Sales Returns and Allowances			690
	Sales Discounts			310
	Salaries Expenses			5,000
31	Income Summary		5,000	
	Retained Earnings			5,000

Required: Calculate gross profit.

# PROBLEM 5–3 (LO1,5,6)

The following alphabetized adjusted trial balance has been extracted from the records of Acme Automotive Inc. at December 31, 2015, its third fiscal year-end. All accounts have a normal balance.

Accounts Payable	9,000
Accounts Receivable	15,000
Accumulated Depreciation – Equipment	36,000
Advertising Expense	14,000
Bank Loan	14,000
Cash	2,000
Commissions Expense	29,000
Cost of Goods Sold	126,000
Delivery Expense	14,800
Depreciation Expense	12,000
Dividends	11,000
Equipment	120,000
Income Taxes Expense	4,200
Income Taxes Payable	4,200
Insurance Expense	10,400
Interest Expense	840
Merchandise Inventory	26,000
Office Supplies Expense	3,100
Rent Expense	32,400
Rent Revenue	19,200
Retained Earnings	12,440
Sales	310,000
Sales Discounts	1,300
Sales Returns and Allowances	2,900

Sales Salaries Expense	26,400
Share Capital	70,000
Supplies	3,200
Telephone Expense	1,800
Utilities Expense	4,200
Wages Expense – Office	14,300

#### Required:

- 1. Prepare a classified multi-step income statement and statement of changes in equity for the year ended December 31, 2015. Assume 40% of the Rent Expense is allocated to general and administrative expenses with the remainder allocated to selling expenses. Additionally, assume that \$20,000 of shares were issued during the year ended December 31, 2015.
- 2. Prepare closing entries.

#### PROBLEM 5–4 (LO1,2,3,4) Challenge Question – Pulling It All Together

Calculating Purchases, Inventory Shrinkage, Net Sales, Cost Goods Sold, Gross Profit, and Net Income/(Loss)

The information below is a summary of the merchandise inventory and sales transactions for 2016.

Total cost of purchases	\$250,000
Total sales	580,000
Purchases shipping costs	500
Merchandise inventory, opening balance	55,000
Purchase discounts	3,500
Sales discounts	200
Total sales returns to inventory	100
Merchandise inventory, closing GL balance	90,000
Merchandise inventory, physical inventory count	88,500
Sales allowances	600
Operating expenses	250,000
Sales returns	200
Purchase returns and allowances	200
Net purchases	?
Inventory shrinkage adjustment amount	?
Cost of goods sold	?
Net sales	?
Gross profit	?
Net income/(loss)	?
Gross profit ratio	?

**Required**: Calculate and fill in the blanks. (Hint: Refer to the merchandising company illustration in Section 5.1 and the T-account summary illustrations for inventory and cost of goods sold at the end of Section 5.4.)

# PROBLEM 5–5 (LO1,2,3,5,6) Preparing a Classified Multiple-step Income Statement and Closing Entries

Below is the adjusted trial balance presented in alphabetical order for Turret Retail Ltd., for 2016. Their year-end is December 31.

# Turret Retail Ltd. Trial Balance At December 31, 2016

Accounts payable	<i>.</i>	\$ 31,250
Accounts receivable	\$140,000	12.000
Accrued salaries and benefits payable		12,000
Accumulated depreciation, furniture Cash	21,000	4,300
Cash dividends	10,000	
Cost of goods sold	240,000	
Bank loan payable (long-term)	240,000	40,320
Depreciation expense	3,200	40,520
Copyright	20,000	
Furniture	20,000	
Income tax expense	2,028	
Income taxes payable	2,020	8,000
Insurance expense	5,000	0,000
Interest expense	200	
Interest payable		550
Land	140,000	
Merchandise inventory	120,000	
Prepaid insurance expense	6,000	
Rent expense	30,240	
Rental income		6,000
Retained earnings		307,748
Salaries expense	57,000	
Sales		360,000
Sales discounts	3,600	
Sales returns and allowances	9,600	
Share capital		20,000
Shop supplies expense	2,400	
Shop supplies expense	1,000	
Travel expense	2,100	
Unearned revenue		50,500
Utilities expense	7,300	
	- <u>6040 660</u>	6040.000
	\$840,668	\$840,668

## Required:

1. Prepare a classified multiple-step income statement in good form, reporting operating expenses by nature, for the year ended December 31, 2016.

- 2. Prepare the closing entries for the year-ended December 31, 2016.
- 3. Calculate the gross profit ratio to two decimal places and comment on what this ratio means.

# PROBLEM 5–6 (LO1,2,3,4,5) Challenge Question – Preparing Adjusting Entries and a Classified Multiple-step Income Statement

Below are the unadjusted accounts balances for Yuba Yabi Enterprises Ltd., for the year ended March 31, 2017. All account balances are normal. Yuba Yabi's business involves selling frozen food to restaurants as well as providing consulting services to assist restaurant businesses with their daily operations.

Yuba Yabi Enterprises Ltd.
Unadjusted Trial Balance
March 31, 2017

Accounts payable	68,750
Accounts receivable	308,000
Accrued salaries and benefits payable	26,400
Accumulated depreciation, furniture	9 <i>,</i> 460
Cash	46,200
Cash dividends	22,000
Cost of goods sold	528 <i>,</i> 000
Advertising expense	9,900
Bank loan payable (long-term)	88,704
Depreciation expense	7,040
Copyright	44,000
Franchise	66,000
Furniture	44,000
Income tax expense	-
Income taxes payable	17,600
Insurance expense	11,000
Interest expense	440
Interest payable	1,210
Land	308,000
Merchandise inventory	264,000
Prepaid insurance expense	13,200
Prepaid advertising expense	8,800
Rent expense	66,528
Rental income	13,200
Retained earnings	265,364
Salaries expense	125,400
Sales	792,000
Sales discounts	7,920
Sales returns and allowances	21,120
Service revenue	495,000
Share capital	44,000
Shop supplies	8,360
Shop supplies expense	2,200
Travel expense	4,620
Unearned service revenue	111,100
Utilities expense	16,060

Additional information:

The following are adjusting entries that have not yet been recorded:

214 Accounting for the Sale of Goods

Accrued salaries	\$12,000
Accrued interest on the bank loan	5,600
Inventory shrinkage	7,800
Prepaid insurance expense	5,000 has expired
Prepaid advertising expense	no change
Unearned revenue	30,000 has been earned
Income tax rate	30%

# Required:

- 1. Update the affected accounts by the adjustments, if any. Round all adjustments to the nearest whole dollar.
- 2. Prepare a classified multiple-step income statement in good form for the year ended March 31, 2017.

# **Chapter 6**

# **Assigning Costs to Merchandise**

Recording transactions related to the purchase and sale of merchandise inventory was introduced and discussed in Chapter 5. This chapter reviews how the cost of goods sold is calculated using various inventory cost flow assumptions. Additionally, issues related to merchandise inventory that remains on hand at the end of an accounting period are also explored.

# **Chapter 6 Learning Objectives**

LO1 – Calculate cost of goods sold and merchandise inventory using specific identification, first-in first-out (FIFO), and weighted average cost flow assumptions — perpetual.

LO2 – Explain the impact on financial statements of inventory cost flows and errors.

LO3 – Explain and calculate lower of cost and net realizable value inventory adjustments.

LO4 – Estimate merchandise inventory using the gross profit method and the retail inventory method.

LO5 – Explain and calculate merchandise inventory turnover.

LO6 – Calculate cost of goods sold and merchandise inventory using specific identification, first-in first-out (FIFO), and weighted average cost flow assumptions — periodic.

# **Concept Self-Check**

Use the following as a self-check while working through Chapter 6

- 1. What three inventory cost flow assumptions can be used in perpetual inventory systems?
- 2. What impact does the use of different inventory cost flow assumptions have on financial statements?
- 3. What is the meaning of the term *lower of cost and net realizable value*, and how is it calculated?
- 4. What is the effect on net income of an error in ending inventory values?
- 5. What methods are used to estimate ending inventory?
- 6. What ratio can be used to evaluate the liquidity of merchandise inventory?

7. What inventory cost flow assumptions can be used in a periodic inventory system?

**NOTE:** The purpose of these questions is to prepare you for the concepts introduced in the chapter. Your goal should be to answer each of these questions as you read through the chapter. If, when you complete the chapter, you are unable to answer one or more the Concept Self-Check questions, go back through the content to find the answer(s). Solutions are not provided to these questions.

# 6.1 Inventory Cost Flow Assumptions

LO1 – Calculate cost of goods sold and merchandise inventory using specific identification, first in first-out (FIFO), and weighted average cost flow assumptions – perpetual. Determining the cost of each unit of inventory, and thus the total cost of ending inventory on the balance sheet, can be challenging. Why? We know from Chapter 5 that the cost of inventory can be affected by discounts, returns, transportation costs, and shrinkage. Additionally, the purchase cost of an inventory item can be different from one purchase to the next. For example, the cost of coffee beans could be \$5.00 a kilo in October and \$7.00 a kilo in November. Finally, some types of inventory flow into and out of the warehouse in a specific sequence, while others do not. For example, milk would need to be managed so that the oldest milk is sold first. In contrast, a car dealership has no control over which vehicles are sold because customers make specific choices based on what is available. So how is the cost of a unit in merchandise inventory determined? There are several methods that can be used. Each method may result in a different cost, as described in the following sections.

Assume a company sells only one product and uses the perpetual inventory system. It has no beginning inventory at June 1, 2015. The company purchased five units during June as shown in Figure 6.1.

	Purchase Transaction						
Date	Number of units	Price per unit					
June 1	1	\$1					
5	1	2					
7	1	3					
21	1	4					
28	1	5					
	5	\$15					

Figure 6.1: June Purchases and Purchase Price per Unit

At June 28, there are 5 units in inventory with a total cost of \$15 (\$1 + \$2 + \$3 + \$4 + \$5). Assume four units are sold June 30 for \$10 each on account. The cost of the four units sold could be

determined based on identifying the cost associated with the specific units sold. For example, a car dealership tracks the cost of each vehicle purchased and sold. Alternatively, a business that sells perishable items would want the oldest units to move out of inventory first to minimize spoilage. Finally, if large quantities of low dollar value items are in inventory, such as pencils or hammers, an average cost might be used to calculate cost of goods sold. A business may choose one of three methods to calculate cost of goods and the resulting ending inventory based on an assumed flow. These methods are: specific identification, FIFO, and weighted average, and are discussed in the next sections.

# **Specific Identification**

Under **specific identification**, each inventory item that is sold is matched with its purchase cost. This method is most practical when inventory consists of relatively few, expensive items, particularly when individual units can be identified with serial numbers — for example, motor vehicles.

Assume the four units sold on June 30 are those purchased on June 1, 5, 7, and 28. The fourth unit purchased on June 21 remains in ending inventory. Cost of goods sold would total \$11 (\$1 + \$2 + \$3 + \$5). Sales would total \$40 (4 @ \$10). As a result, gross profit would be \$29 (\$40 - 11). Ending inventory would be \$4, the cost of the unit purchased on June 21.

The general ledger T-accounts for Merchandise Inventory and Cost of Goods Sold would show:





The entry to record the June 30 sale on account would be:

	General Journal								
Date	Account/Explanation	Debit	Credit						
	Accounts Receivable		40						
	Sales			40					
	To record the sale of merchandise on ac-								
	count.								
	Cost of Goods Sold		11						
	Merchandise Inventory			11					
	To record the cost of the sale.								

It is not possible to use specific identification when inventory consists of a large number of similar, inexpensive items that cannot be easily differentiated. Consequently, a method of assigning costs to inventory items based on an **assumed** flow of goods can be adopted. Two such generally accepted methods, known as cost flow assumptions, are discussed next.

# The First-in, First-out (FIFO) Cost Flow Assumption

**First-in, first-out (FIFO)** assumes that the first goods purchased are the first ones sold. A FIFO cost flow assumption makes sense when inventory consists of perishable items such as groceries and other time-sensitive goods.

Using the information from the previous example, the first four units purchased are assumed to be the first four units sold under FIFO. The cost of the four units sold is \$10 (\$1 + \$2 + \$3 + \$4). Sales still equal \$40, so gross profit under FIFO is \$30 (\$40 - \$10). The cost of the one remaining unit in ending inventory would be the cost of the fifth unit purchased (\$5).

The general ledger T-accounts for Merchandise Inventory and Cost of Goods Sold as illustrated in Figure 6.3 would show:



Figure 6.3: Cost of Goods Sold using FIFO

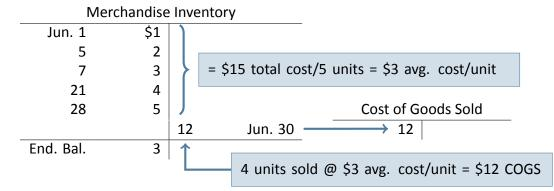
The entry to record the sale would be:

	General Journal								
Date	Account/Explanation	PR	Debit	Credit					
	Accounts Receivable Sales To record the sale of merchandise on ac- count.		40	40					
	Cost of Goods Sold Merchandise Inventory To record the cost of the sale.		10	10					

# The Weighted Average Cost Flow Assumption

A **weighted average** cost flow is assumed when goods purchased on different dates are mixed with each other. The weighted average cost assumption is popular in practice because it is easy to calculate. It is also suitable when inventory is held in common storage facilities — for example, when several crude oil shipments are stored in one large holding tank. To calculate a weighted average, the total cost of all purchases of a particular inventory type is divided by the number of units purchased.

To calculate the weighted average cost in our example, the purchase prices for all five units are totaled (\$1 + \$2 + \$3 + \$4 + \$5 = \$15) and divided by the total number of units purchased (5). The weighted average cost for each unit is \$3 (\$15/5). The weighted average cost of goods sold would be \$12 (4 units @ \$3). Sales still equal \$40 resulting in a gross profit under weighted average of \$28 (\$40 - \$12). The cost of the one remaining unit in ending inventory is \$3.



The general ledger T-accounts for Merchandise Inventory and Cost of Goods Sold are:

Figure 6.4: Cost of Goods Sold using Weighted Average

The entry to record the sale would be:

	General Journal									
Date	Account/Explanation	PR	Debit	Credit						
	Accounts Receivable Sales To record the sale of merchandise on ac- count.		40	40						
	Cost of Goods Sold Merchandise Inventory To record the cost of the sale.		12	12						

# **Cost Flow Assumptions: A Comprehensive Example**

Recall that under the perpetual inventory system, cost of goods sold is calculated and recorded in the accounting system at the time when sales are recorded. In our simplified example, all sales

occurred on June 30 after all inventory had been purchased. In reality, the purchase and sale of merchandise is continuous. To demonstrate the calculations when purchases and sales occur continuously throughout the accounting period, let's review a more comprehensive example.

Assume the same example as above, except that sales of units occur as follows during June:

Date	Number of Units Sold
June 3	1
8	1
23	1
29	1

To help with the calculation of cost of goods sold, an *inventory record card* will be used to track the individual transactions. This card records information about purchases such as the date, number of units purchased, and purchase cost per unit. It also records cost of goods sold information: the date of sale, number of units sold, and the cost of each unit sold. Finally, the card records the balance of units on hand, the cost of each unit held, and the total cost of the units on hand. A partially-completed inventory record card is shown in Figure 6.5 below:

	Purchases/Shipping Costs/			Cos	st of Goods S	old/				
	(Purch	ase Returns/	Discounts)	(Ret	urns to Inver	ntory)	Balance in Inventory			
Date	Units	Cost/Unit	Total \$	Units	Cost/Unit	Total \$	Units	Cost/Unit	Total \$	
June 1	1—						→1			
3				1←			→0			
5	1						1			
7	1						2			
8				1			1			
21	1						2			
23				1			1			
28	1						2			
29				1			<b>_1</b>			
		<u> </u>	En	ding Inv	entory is 1 ι	ınit.				

Figure 6.5: Inventory Record Card

In Figure 6.5, the inventory at the end of the accounting period is one unit. This is the number of units on hand according to the accounting records. A *physical* inventory count must still be done, generally at the end of the fiscal year, to verify the quantities actually on hand. As discussed in Chapter 5, any discrepancies identified by the physical inventory count are adjusted for as shrinkage.

As purchases and sales are made, costs are assigned to the goods using the chosen cost flow assumption. This information is used to calculate the cost of goods sold amount for each sales

transaction at the time of sale. These costs will vary depending on the inventory cost flow assumption used. As we will see in the next sections, the cost of sales may also vary depending on *when* sales occur.

### **Comprehensive Example—Specific Identification**

To apply specific identification, we need information about which units were sold on each date. Assume that specific units were sold as detailed below.

Date of Sale	Specific Units Sold
June 3	The unit sold on June 3 was purchased on June 1
8	The unit sold on June 8 was purchased on June 7
23	The unit sold on June 23 was purchased on June 5
29	The unit sold on June 29 was purchased on June 28

Using the information above to apply specific identification, the resulting inventory record card appears in Figure 6.6.

	Purch	nases/Shippir	ng Costs/	Co	st of Goods S	old/			
	(Purchase Returns/Discounts)			(Ret	urns to Invei	ntory)	Bal	ance in Invei	ntory
Date	Units	Cost/Unit	Total \$	Units	Cost/Unit	Total \$	Units	Cost/Unit	Total \$
June 1	1	\$1	\$1				1	\$1	\$1
3				1	\$1	\$1	0	\$0	\$0
5	1	\$2	\$2				1	\$2	\$2
7	1	\$3	\$3				2	→1@\$2 →1@\$3	\$5
8				1	\$3	\$3	1	\$2	<b>\$</b> 2
21	1	\$4	\$4				2	→1@\$2 →1@\$4	\$6
23				1	\$2	\$2	1	\$4	\$4
28	1	\$5	\$5				2	→1@\$4 →1@\$5	\$9
29				1	\$5	\$5	1	\$4	\$4

#### Figure 6.6: Inventory Record Card using Specific Identification

Notice in Figure 6.7 that the number of units sold plus the units in ending inventory equals the total units that were available for sale. This will always be true regardless of which inventory cost flow method is used.

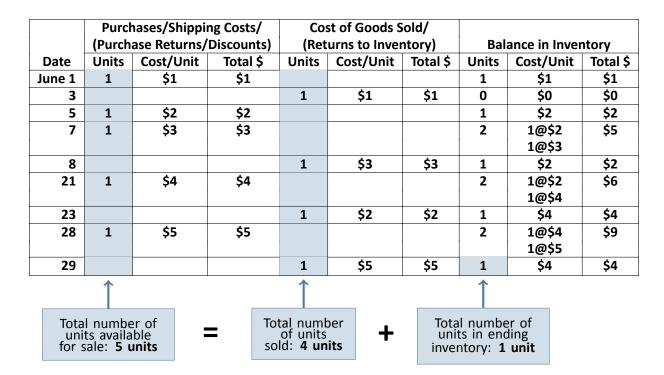


Figure 6.7: Total Units Sold plus Total Units in Ending Inventory equals Total Units Available for Sale

	Purchases/Shipping Costs/			Co	st of Goods S	Sold/			
	(Purch	ase Returns	/Discounts)	(Ret	(Returns to Inventory)			ance in Inv	ventory
Date	Units	Cost/Unit	Total \$	Units	Cost/Unit	Total \$	Units	Cost/Uni	t Total \$
June 1	1	\$1	\$1				1	\$1	\$1
3				1	\$1	\$1	0	\$0	\$0
5	1	\$2	\$2				1	\$2	\$2
7	1	\$3	\$3				2	1@\$2	\$5
								1@\$3	
8				1	\$3	\$3	1	\$2	\$2
21	1	\$4	\$4				2	1@\$2	\$6
								1@\$4	
23				1	\$2	\$2	1	\$4	\$4
28	1	\$5	\$5				2	1@\$4	\$9
								1@\$5	
29				1	\$5	\$5	1	\$4	\$4
			1			1			1
		£	Total cost of goods availab for sale: <b>\$1</b>	le	=	Total cost of goods sold: <b>\$11</b>		+	Total cost of ending inventory: S

Figure 6.8: Total Cost of Goods Sold plus Total Cost of Units in Ending Inventory equals Total Cost of Goods Available for Sale (Specific Identification)

Figure 6.8 highlights the relationship in which total cost of goods sold plus total cost of ending inventory equals total cost of goods available for sale. This relationship will always be true for each of specific identification, FIFO, and weighted average.



An exploration is available on the Lyryx site. Log into your Lyryx course to run Specific Identification.

## **Comprehensive Example—FIFO (Perpetual)**

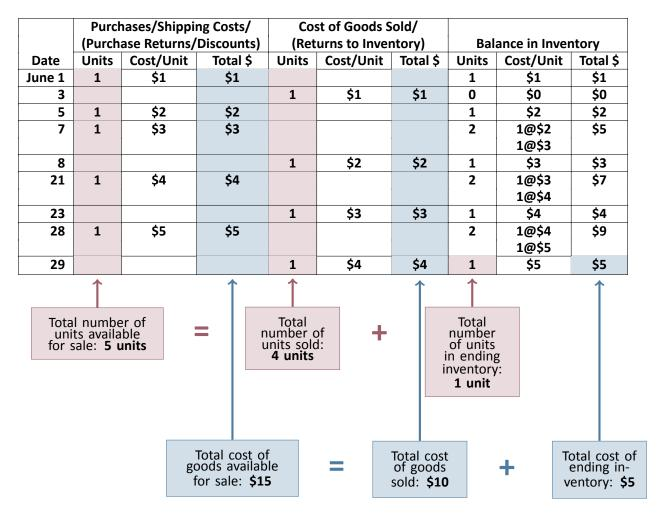
	Purchases/Shipping Costs/ (Purchase Returns/Discounts)				Cost of Goods Sold/ (Returns to Inventory)			Balance in Inventory		
Date	Units	Cost/Unit	Total \$	Units	Cost/Unit	Total \$	Units	Cost/Unit	Total \$	
June 1	1	\$1	\$1				1	\$1	\$1	
3				1	\$1	\$1	0	\$0	\$0	
5	1	\$2	\$2				1	\$2	\$2	
7	1	\$3	\$3				2	1@\$2	\$5	
								1@\$3		
8				1	\$2	\$2	1	\$3	\$3	
21	1	\$4	\$4				2	1@\$3	\$7	
								1@\$4		
23				1	\$3	\$3	1	\$4	\$4	
28	1	\$5	\$5				2	1@\$4	\$9	
								1@\$5		
29				1	\$4	\$4	1	\$5	\$5	

Using the same information, we now apply the FIFO cost flow assumption as shown in Figure 6.9.

Figure 6.9: Inventory Record Card using FIFO (Perpetual)

When calculating the cost of the units sold in FIFO, the oldest unit in inventory will always be the first unit removed. For example, in Figure 6.9, on June 8, one unit is sold when the previous balance in inventory consisted of 2 units: 1 unit purchased on June 5 that cost \$2 and 1 unit purchased on June 7 that cost \$3. Because the unit costing \$2 was in inventory first (before the June 7 unit costing \$3), the cost assigned to the unit sold on June 8 is \$2. Under FIFO, the first units into inventory are assumed to be the first units removed from inventory when calculating cost of goods sold. Therefore, under FIFO, ending inventory will always be the most recent units purchased. In Figure 6.9, there is one unit in ending inventory and it is assigned the \$5 cost of the most recent purchase which was made on June 28.

The information in Figure 6.9 is repeated in Figure 6.10 to reinforce that goods available for sale equals the sum of goods sold and ending inventory.



# Figure 6.10: Total Goods Sold plus Ending Inventory equals Total Goods Available for Sale (FIFO Perpetual)



An exploration is available on the Lyryx site. Log into your Lyryx course to run FIFO Perpetual.

# Comprehensive Example—Weighted Average (Perpetual)

The inventory record card transactions using weighted average costing are detailed in Figure 6.11. For consistency, all weighted average calculations will be rounded to two decimal places. When a perpetual inventory system is used, the weighted average is calculated each time a purchase is made. For example, after the June 7 purchase, the balance in inventory is 2 units with a total cost of \$5.00 (1 unit at \$2.00 + 1 unit at \$3.00) resulting in an average cost per unit of \$2.50 (\$5.00 ÷ 2 units = \$2.50). When a sale occurs, the cost of the sale is based on the most recent average cost per unit. For example, the cost of the sale on June 3 uses the \$1.00 average cost per unit from June 1 while the cost of the sale on June 8 uses the \$2.50 average cost per unit from June 7.

	Purch	nases/Shippi	ng Costs/	Co	st of Goods S	old/				Calculating AvgCost/Unit		st/Unit		
	(Purch	ase Returns/	Discounts)	(Ret	urns to Inver	ntory)	B	alance in Invent	ory			Total		AvgCost/
Date	Units	Cost/Unit	Total \$	Units	Cost/Unit	Total \$	Units	AvgCost/Unit	Total \$	Total \$	÷	Units	=	Unit
June 1	1	\$1	\$1				1	\$1.00	\$1.00	\$1.00	÷	1	=	\$1.00/unit
3				1	\$1.00	\$1.00	0	\$0.00	\$0.00	\$0.00	÷	0	=	\$0.00/unit
5	1	\$2	\$2				1	\$2.00	\$2.00	\$2.00	÷	1	=	\$2.00/unit
7	1	\$3	\$3				2	\$2.50	\$5.00	\$5.00	÷	2	=	\$2.50/unit
8				1	\$2.50	\$2.50	1	\$2.50	\$2.50	\$2.50	÷	1	=	\$2.50/unit
21	1	\$4	\$4				2	\$3.25	\$6.50	\$6.50	÷	2	=	\$3.25/unit
23				1	\$3.25	\$3.25	1	\$3.25	\$3.25	\$3.25	÷	1	=	\$3.25/unit
28	1	\$5	\$5				2	\$4.13*	\$8.25	\$8.25	÷	2	=	\$4.13*/unit
29				1	\$4.13	\$4.13	1	\$4.12	\$4.12	\$4.12	÷	1	=	\$4.12/unit

\* Rounded

Figure 6.11: Inventory Record Card using Weighted Average Costing (Perpetual)

A common error made by students when applying weighted average occurs when the unit costs are rounded. For example, on June 28, the average cost per unit is rounded to \$4.13 ( $\$8.25 \div 2$  units = \$4.125/unit rounded to \$4.13). On June 29, the cost of the unit sold is \$4.13, the June 28 average cost per unit. Care must be taken to recognize that the total remaining balance in inventory after the June 29 sale is \$4.12, calculated as the June 28 ending inventory total dollar amount of \$8.25 less the June 29 total cost of goods sold of \$4.13. Students will often incorrectly use the average cost per unit, in this case \$4.13, to calculate the ending inventory balance. Remember that the cost of goods sold plus the balance in inventory must equal the goods available for sale as highlighted in Figure 6.12.

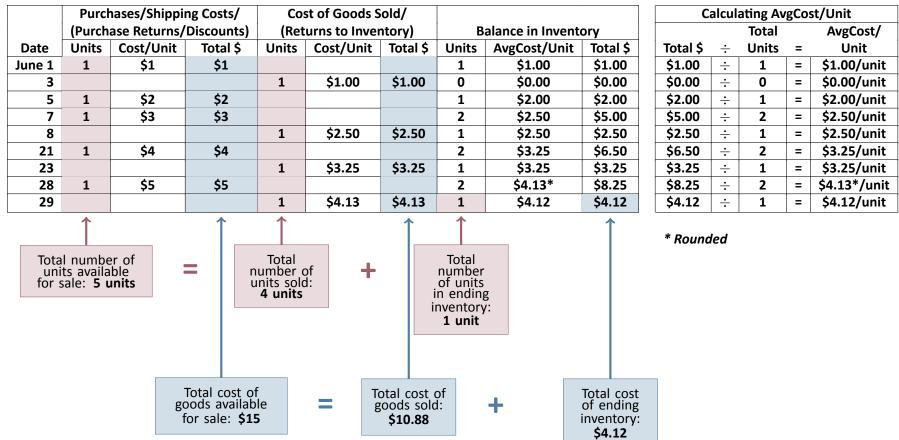


Figure 6.12: Total Goods Sold plus Ending Inventory equals Total Goods Available for Sale (Weighted Average Perpetual)



An exploration is available on the Lyryx site. Log into your Lyryx course to run Weighted Average Perpetual.

Figure 6.13 compares the results of the three cost flow methods. Goods available for sale, units sold, and units in ending inventory are the same regardless of which method is used. Because each cost flow method allocates the cost of goods available for sale in a particular way, the cost of goods sold and ending inventory values are different for each method.

Cost Flow Assumption	Total Cost of Goods Available for Sale	Total Units Available for Sale	Total Cost of Goods Sold	Total Units Sold	Total Cost of Ending Inventory	Total Units in Ending Inventory
Specific Identification	\$15.00	5	11.00	4	4.00	1
FIFO	15.00	5	10.00	4	5.00	1
Weighted Average	15.00	5	10.88	4	4.12	1

### Figure 6.13: Comparing Specific Identification, FIFO, and Weighted Average

#### **Journal Entries**

In Chapter 5 the journal entries to record the sale of merchandise were introduced. Chapter 5 showed how the dollar value included in these journal entries is determined. We now know that the information in the inventory record is used to prepare the journal entries in the general journal. For example, the credit sale on June 23 using weighted average costing would be recorded as follows (refer to Figure 6.13).

	General Journal								
Date	Account/Explanation	PR	Debit	Credit					
	Accounts Receivable Sales To record credit sale at a selling price of \$10 per unit.		10.00	10.00					
	Cost of Goods Sold Merchandise Inventory To record the cost of the sale.		3.25	3.25					

Perpetual inventory incorporates an internal control feature that is lost under the periodic inventory method. Losses resulting from theft and error can easily be determined when the actual quantity of goods on hand is counted and compared with the quantities shown in the inventory records as being on hand. It may seem that this advantage is offset by the time and expense required to continuously update inventory records, particularly where there are thousands of different items of various sizes on hand. However, computerization makes this record keeping easier and less expensive because the inventory accounting system can be tied in to the sales system so that inventory is updated whenever a sale is recorded.

# **Inventory Record Card**

In a company such as a large drugstore or hardware chain, inventory consists of thousands of different products. For businesses that carry large volumes of many inventory types, the general ledger merchandise inventory account contains only summarized transactions of the purchases and sales. The detailed transactions for each type of inventory would be recorded in the underlying inventory record cards. The inventory record card is an example of a *subsidiary ledger*, more commonly called a *subledger*. The **merchandise inventory subledger** provides a detailed listing of type, amount, and total cost of all types of inventory held at a particular point in time. The sum of the balances on each inventory record card in the subledger would always equal the ending amount recorded in the Merchandise Inventory general ledger account. So a subledger contains the detail for each product in inventory while the general ledger account shows only a summary. In this way, the general ledger information is streamlined while allowing for detail to be available through the subledger. There are other types of subledgers: the accounts receivable subledger and the accounts payable subledger. These will be introduced in a subsequent chapter.

# 6.2 Financial Statement Impact of Different Inventory Cost Flows

LO2	– Explain					
the	impact	of				
inventory cost						
flows	and err	ors.				

When purchase costs are increasing, as in a period of inflation (or decreasing, as in a period of deflation), each cost flow assumption results in a different value for cost of goods sold and the resulting ending inventory, gross profit, and net income.

Using information from the preceding comprehensive example, the effects of each cost flow assumption on net income and ending inventory are shown in Figure 6.14.

	Spec.		Wtd.
	Ident.	FIFO	Avg.
Sales	\$ 40.00	\$ 40.00	\$ 40.00
Cost of goods sold	11.00	10.00	10.88
Gross profit and net income	\$ 29.00	\$ 30.00	\$ 29.12
Ending inventory (on the balance sheet)	\$ 4.00	\$ 5.00	\$ 4.12

### Figure 6.14: Effects of Different Cost Flow Assumptions

FIFO *maximizes* net income and ending inventory amounts when costs are rising. FIFO *minimizes* net income and ending inventory amounts when purchase costs are decreasing.

Because different cost flow assumptions can affect the financial statements, GAAP requires that the assumption adopted by a company be disclosed in its financial statements (full disclosure principle). Additionally, GAAP requires that once a method is adopted, it be used every accounting

period thereafter (consistency principle) unless there is a justifiable reason to change. A business that has a variety of inventory items may choose a different cost flow assumption for each item. For example, Walmart might use weighted average to account for its sporting goods items and specific identification for each of its various major appliances.

# **Effect of Inventory Errors on the Financial Statements**

There are two components necessary to determine the inventory value disclosed on a corporation's balance sheet. The first component involves calculating the quantity of inventory on hand at the end of an accounting period by performing a physical inventory count. The second requirement involves assigning the most appropriate cost to this quantity of inventory.

An error in calculating either the quantity or the cost of ending inventory will misstate reported income for two time periods. Assume merchandise inventory at December 31, 2019, 2020, and 2021 was reported as \$2,000 and that merchandise purchases during each of 2020 and 2021 were \$20,000. There were no other expenditures. Assume further that sales each year amounted to \$30,000 with cost of goods sold of \$20,000 resulting in gross profit of \$10,000. These transactions are summarized below.

Me	rchandis	e Invento	ory			2020	2021
Beg. Bal.	2,000			Sales	_	\$30,000	\$30,000
2020 Purch.	20,000	20,000	2020 COGS-	COGS		→ 20,000	→ 20,000
2020 Bal.	2,000			Gross profit		\$10,000	\$10,000
2021 Purch.	20,000	20,000	2021 COGS-				]
2021 Bal.	2,000						

Assume now that ending inventory was misstated at December 31, 2020. Instead of the \$2,000 that was reported, the correct value should have been \$1,000. The effect of this error was to understate cost of goods sold on the income statement — cost of goods sold should have been \$21,000 in 2020 as shown below instead of \$20,000 as originally reported above. Because of the 2020 error, the 2021 beginning inventory was incorrectly reported above as \$2,000 and should have been \$1,000 as shown below. This caused the 2021 gross profit to be understated by \$1,000 — cost of goods sold in 2021 should have been \$19,000 as illustrated below but was originally reported above as \$20,000.

#### 6.3. Lower of Cost and Net Realizable Value (LCNRV) 231

	Μ	lerchandis	e Invento	ory			2020	2021
	Op. Bal.	2,000				Sales	\$30,000	\$30,000
	2020 Purch	. 20,000	20,000	2020 COGS		COGS	→ 21,000	→ 19,000
			1,000	Inv. Adj.		Gross Profit	\$ 9,000	\$11,000
$\rightarrow$	2020 Bal.	1,000						
	2021 Purch	. 20,000			_			
	Inv. Adj.	1,000	20,000	2021 COGS				
1	2021 Bal.	2,000			_			
		Ending ir incorrect						

As can be seen, income is misstated in both 2020 and 2021 because cost of goods sold in both years is affected by the adjustment to ending inventory needed at the end of 2020 and 2021. The opposite effects occur when inventory is understated at the end of an accounting period.

An error in ending inventory is offset in the next year because one year's ending inventory becomes the next year's opening inventory. This process can be illustrated by comparing gross profits for 2020 and 2021 in the above example. The sum of both years' gross profits is the same.

	Overstated	Correct
	Inventory	Inventory
Gross profit for 2020	\$10,000	\$ 9,000
Gross profit for 2021	10,000	11,000
Total	\$20,000	\$20,000



An exploration is available on the Lyryx site. Log into your Lyryx course to run Inventory Errors.

# 6.3 Lower of Cost and Net Realizable Value (LCNRV)

LO3 – Explain and calculate lower of cost and net realizable value inventory adjustments. In addition to the adjusting entry to record the shrinkage of merchandise inventory (discussed in Chapter 5), there is an additional adjusting entry to be considered at the end of the accounting period when calculating cost of goods sold and ending inventory values for the financial statements. Generally accepted accounting principles require that inventory be valued at the lesser amount of its *laid-down cost* and the amount for which it can likely be sold — its net realizable value (NRV). This concept is known as the lower of cost and net realizable value, or LCNRV. Note that the laiddown cost includes the invoice price of the goods (less any purchase discounts) plus transportation in, insurance while in transit, and any other expenditure made by the purchaser to get the merchandise to the place of business and ready for sale. As an example, a change in consumer demand may mean that inventories become obsolete and need to be reduced in value below the purchase cost. This often occurs in the electronics industry as new and more popular products are introduced.

The lower of cost and net realizable value can be applied to individual inventory items or groups of similar items, as shown in Figure 6.15 below.

			LCNRV	
	Total	Total	Unit	Group
	Cost	NRV	Basis	Basis
White paper	\$1,250	\$1,200	\$1,200	
Coloured paper	1,400	1,500	1,400	
Total	\$2 <i>,</i> 650	\$2,700	\$2,600	\$2,650
Ending inventory (LCNRV)			\$2,600	\$2,650

## Figure 6.15: LCNRV Calculations

Depending on the calculation used, the valuation of ending inventory will be either \$2,600 or \$2,650. Under the unit basis, the lower of cost and net realizable value is selected for each item: \$1,200 for white paper and \$1,400 for coloured paper, for a total LCNRV of \$2,600. Because the LCNRV is lower than cost, an adjusting entry must be recorded as follows.

	General Journal							
Date	Account/Explanation	PR	Debit	Credit				
	Cost of Goods Sold		50					
	Merchandise Inventory			50				
	To adjust inventory to reflect its LCNRV.							

The purpose of the adjusting entry is to ensure that inventory is not overstated on the balance sheet and that income is not overstated on the income statement.

If white paper and coloured paper are considered a similar group, the calculations in Figure 6.15 above show they have a combined cost of \$2,650 and a combined net realizable value of \$2,700. LCNRV would therefore be \$2,650. In this case, the cost is equal to the LCNRV so no adjusting entry would be required if applying LCNRV on a group basis.



An exploration is available on the Lyryx site. Log into your Lyryx course to run Lower of Cost or Net Realizable Value.

# 6.4 Estimating the Balance in Merchandise Inventory

LO4 – Estimate merchandise inventory using the gross profit method and the retail inventory method. A physical inventory count determines the quantity of items on hand. When costs are assigned to these items and these individual costs are added, a total inventory amount is calculated. Is this dollar amount correct? Should it be larger? How can one tell if the physical count is accurate? Being able to estimate this amount provides a check on the reasonableness of the physical count and valuation.

The two methods used to estimate the inventory dollar amount are the *gross profit method* and the *retail inventory method*. Both methods are based on a calculation of the gross profit percentage in the income statement. Assume the following information:

Sales		\$15,000	100%
Cost of Goods Sold:			
Opening Inventory	\$ 4,000		
Purchases	12,000		
Cost of Goods Available for Sale	16,000		
Less: Ending Inventory	(6,000)		
Cost of Goods Sold		10,000	67%
Gross Profit		\$ 5,000	33%

The gross profit percentage, rounded to the nearest whole percent, is 33% (\$5,000/15,000). This means that for each dollar of sales, an average of \$.33 is left to cover other expenses after deducting cost of goods sold.

Estimating ending inventory requires an understanding of the relationship of ending inventory with cost of goods sold. Review the following cost of goods sold calculations.

Cost of Goods Sold:	
Opening Inventory	\$ 4,000
Purchases	12,000
Cost of Goods Available for Sale	\$16,000
Less: Estimated Ending Inventory	?
Cost of Goods Sold	\$10,000

How much of the \$16,000 of goods that the company had available to sell is still not sold at December 31 (in other words, what is ending inventory)? You can calculate this as:

Available for sale	\$16,000
Less inventory that was sold	10,000
Equals what must still be on hand	\$6,000

Cost of Goods Sold:	
Opening Inventory	\$ 4,000
Purchases	12,000
Cost of Goods Available for Sale	\$16,000
Less: Estimated Ending Inventory	6,000
Cost of Goods Sold	?

How much of the \$16,000 of goods that were available to be sold have been sold? You use the dollar amount of ending inventory to calculate this, as:

Available for sale	\$16,000
Less inventory on hand	6,000
Equals what must have been	en sold \$10,000

The sum of cost of goods sold and ending inventory is always equal to cost of goods available for sale. Knowing any two of these amounts enables the third amount to be calculated. Understanding this relationship is the key to estimating inventory using either the gross profit or retail inventory methods, discussed below.

# **Gross Profit Method**

The **gross profit method** of estimating ending inventory assumes that the percentage of gross profit on sales remains approximately the same from period to period. Therefore, if the gross profit percentage is known, the dollar amount of ending inventory can be estimated. First, gross profit is estimated by applying the gross profit percentage to sales. From this, cost of goods sold can be derived, namely the difference between sales and gross profit. Cost of goods available for sale can be determined from the accounting records (opening inventory + purchases). The difference between cost of goods available for sale and cost of goods sold is the estimated value of ending inventory.

To demonstrate, assume that Pete's Products Ltd. has an average gross profit percentage of 40%. If opening inventory at January 1, 2019 was \$200, sales for the six months ended June 30, 2019 were \$2,000, and inventory purchased during the six months ended June 30, 2019 was \$1,100, the cost of goods sold and ending inventory can be estimated as follows.

Sales (given)	Six Months June 30, 2		
Cost of Goods Sold:			
Opening Inventory (given) Purchases (given) Cost of Goods Available for Sale <i>Less:</i> Estimated Ending Inventory Cost of Goods Sold Gross Profit	\$ 200 1,100 1,300 (100) ←	Step 3: End tory can be (\$1,300-1,2 1,200 ← \$ 800	e estimated
	Chan 1. Cra		derived (\$2,000- 800=\$1,200).
	Step 1: Gross profit is estimated at \$800 (\$2,000 x 40%).		

The estimated ending inventory at June 30 must be \$100—the difference between the cost of goods available for sale and cost of goods sold.

The gross profit method of estimating inventory is useful in situations when goods have been stolen or destroyed by fire or when it is not cost-effective to make a physical inventory count.

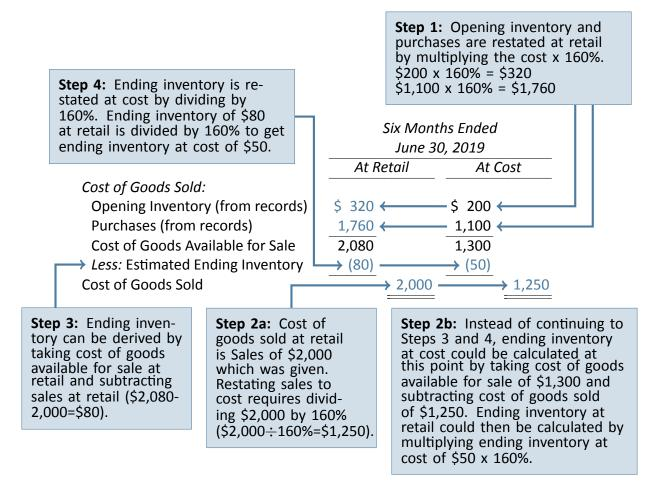


An exploration is available on the Lyryx site. Log into your Lyryx course to run Gross Profit Method.

# **Retail Inventory Method**

The **retail inventory method** is another way to estimate cost of goods sold and ending inventory. It can be used when items are consistently valued at a known percentage of cost, known as a *mark-up*. A **mark-up** is the ratio of retail value (or selling price) to cost. For example, if an inventory item had a retail value of \$12 and a cost of \$10, then it was marked up to 120% (12/10 x 100). Mark-ups are commonly used in clothing stores.

To apply the retail inventory method using the mark-up percentage, the cost of goods available for sale is first converted to its retail value (the selling price). To do this, the mark-up (ratio of retail to cost) must be known. Assume the same information as above for Pete's Products Ltd., except that now every item in the store is marked up to 160% of its purchase price. That is, if an item is purchased for \$100, it is sold for \$160. Based on this, opening inventory, purchases, and cost of goods available can be restated at retail. Cost of goods sold can then be valued at retail, meaning that it will equal sales for the period. From this, ending inventory at retail can be determined and then converted back to cost using the mark-up. These steps are illustrated below.



The retail inventory method of estimating ending inventory is easy to calculate and produces a relatively accurate cost of ending inventory, provided that no change in the average mark-up has occurred during the period.



An exploration is available on the Lyryx site. Log into your Lyryx course to run Retail Inventory Method.

## 6.5 Appendix A: Ratio Analysis—Merchandise Inventory Turnover

LO5 – Explain and calculate merchandise inventory turnover. To help determine how quickly a company is able to sell its inventory, the **merchandise inventory turnover** can be calculated as:

Cost of Goods Sold  $\div$  Average Merchandise Inventory

The average merchandise inventory is the beginning inventory plus the ending inventory divided by two. For example, assume Company A had cost of goods sold of \$3,000; beginning merchandise inventory of \$500; and ending inventory of \$700. The merchandise inventory turnover would be 5, calculated as:

Cost of Goods Sold $\div$ Average Merchandise Inventory\$3,000 $\div$ ((\$500+\$700)/2)

The '5' means that Company A sold its inventory 5 times during the year. In contrast, assume Company B had cost of goods sold of \$3,000; beginning merchandise inventory of \$1,000; and ending inventory of \$1,400. The merchandise inventory turnover would be 2.50 calculated as:

Cost of Goods Sold $\div$ Average Merchandise Inventory\$3,000 $\div$ ((\$1,000+\$1,400)/2)

The '2.5' means that Company B sold its inventory 2.5 times during the year which is much slower than Company A. The faster a business sells its inventory, the better, because high turnover positively affects *liquidity*. **Liquidity** is the ability to convert assets, such as merchandise inventory, into cash. Therefore, Company A's merchandise turnover is more favourable than Company B's.



An exploration is available on the Lyryx site. Log into your Lyryx course to run Using the Information - Merchandise Turnover.

## 6.6 Appendix B: Inventory Cost Flow Assumptions Under the Periodic System

LO6 – Calculate cost of goods sold and merchandise inventory using specific identification, first-in first-out (FIFO), and weighted average cost flow assumptions periodic.

Recall from Chapter 5 that the periodic inventory system does not maintain detailed records to calculate cost of goods sold each time a sale is made. Rather, when a sale is made, the following entry is made:

General Journal						
Date	Account/Explanation	PR	Debit	Credit		
	Accounts Receivable Sales To record a credit sale.		XX	xx		

No entry is made to record cost of goods sold and to reduce Merchandise Inventory, as is done under the perpetual inventory system. Instead, all purchases are expenses and recorded in the general ledger account "Purchases." A physical inventory count is conducted at year-end. An amount for ending inventory is calculated based on this count and the valuation of the items in inventory, and cost of goods sold is calculated in the income statement based on this total amount. The income statement format is:

Sales		\$10,000
Cost of Goods Sold:		
Opening Inventory	\$ 1,000	
Purchases	5,000	
Goods Available for Sale	6,000	
Less: Ending Inventory	(2,000)	
Cost of Goods Sold		4,000
Gross Profit		\$6,000

Even under the periodic inventory system, however, inventory cost flow assumptions need to be made (specific identification, FIFO, weighted average) when purchase prices change over time, as in a period of inflation. Further, different inventory cost flow assumptions produce different cost of goods sold and ending inventory values, just as they did under the perpetual inventory system. These effects have been explained earlier in this chapter. *Under the periodic inventory system, cost of goods sold and ending inventory values are determined as if the sales for the period all take place at the end of the period.* These calculations were demonstrated in our earliest example in this chapter.

Our original example using units assumed there was no opening inventory at June 1, 2015 and that purchases were made as follows.

	Purchase Transaction						
Date	Number of units	Price per unit					
June 1	1	\$1					
5	1	2					
7	1	3					
21	1	4					
28	1	5					
	5	\$15					

When recorded in the general ledger T-account "Purchases" (an income statement account), these transactions would be recorded as follows.

Purchases		No. 570
Jun. 1	\$1	
5	2	
7	3	
21	4	
28	5	

Sales of four units are all assumed to take place on June 30. Ending inventory would then be counted at the end of the day on June 30. One unit should be on hand. It would be valued as follows under the various inventory cost flow assumptions, as discussed in the first part of the chapter:

Specific identification	\$4
FIFO	5
Weighted average	3

These values would be used to calculate cost of goods sold and gross profit on the income statement, as shown in Figure 6.16 below:

	Spec.		Wtd.
	Ident.	FIFO	Avg.
Sales	\$40	\$40	\$40
Cost of Goods Sold:			
Opening Inventory	-0-	-0-	-0-
Purchases	15	15	15
Goods Available for Sale	15	15	15
Less: Ending Inventory	(4)	(5)	(3)
Cost of Goods Sold	11	10	12
Gross Profit and Net Income	\$29	\$30	\$28
Ending Inventory (Balance Sheet)	\$4	\$ 5	\$ 3

Figure 6.16: Effects of Different Cost Flow Assumptions: Periodic Inventory System

Note that these results are the same as those calculated using the perpetual inventory method and assuming all sales take place on June 30 using specific identification (Figure 6.2), FIFO (Figure 6.3), and weighted average (Figure 6.4) cost flow assumptions, respectively.

As discussed in the appendix to Chapter 5, the ending inventory amount will be recorded in the accounting records when the income statement accounts are closed to the Income Summary at the end of the year. The amount of the closing entry for ending inventory is obtained from the income statement. Using the example above and assuming no other revenue or expense items, the closing entry to adjust ending inventory to actual under each inventory cost flow assumption would be as follows.

	Specific		Weighted
	Identification	FIFO	Average
Merchandise Inventory (ending)	4	5	3
Sales	40	40	40
Income Summary	44	45	43
To close all income statement accounts with credit			
balances to the Income Summary and record ending inventory balance.			
chang mentory balance.			



An exploration is available on the Lyryx site. Log into your Lyryx course to run Assigning Costs to Inventory - Periodic System.

## **Summary of Chapter 6 Learning Objectives**

# LO1 – Calculate cost of goods sold and merchandise inventory using specific identification, first-in first-out (FIFO), and weighted average cost flow assumptions—perpetual.

Cost of goods available for sale must be allocated between cost of goods sold and ending inventory using a cost flow assumption. Specific identification allocates cost to units sold by using the actual cost of the specific unit sold. FIFO (first-in first-out) allocates cost to units sold by assuming the units sold were the oldest units in inventory. Weighted average allocates cost to units sold by calculating a weighted average cost per unit at the time of sale.

## LO2 – Explain the impact on financial statements of inventory cost flows and errors.

As purchase prices change, particular inventory methods will assign different cost of goods sold and resulting ending inventory to the financial statements. Specific identification achieves the exact matching of revenues and costs while weighted average accomplishes an averaging of price changes, or smoothing. The use of FIFO results in the current cost of inventory appearing on the balance sheet in ending inventory. The cost flow method in use must be disclosed in the notes to the financial statements and be applied consistently from period to period. An error in ending inventory in one period impacts the balance sheet (inventory and equity) and the income statement (COGS and net income) for that accounting period and the next. However, inventory errors in one period reverse themselves in the next.

## LO3 – Explain and calculate lower of cost and net realizable value inventory adjustments.

Inventory must be evaluated, at minimum, each accounting period to determine whether the net realizable value (NRV) is lower than cost, known as the lower of cost and net realizable value (LCNRV) of inventory. An adjustment is made if the NRV is lower than cost. LCNRV can be applied to groups of similar items or by item.

## LO4 – Estimate merchandise inventory using the gross profit method and the retail inventory method.

Estimating inventory using the gross profit method requires that estimated cost of goods sold be calculated by, first, multiplying net sales by the gross profit ratio. Estimated ending inventory at cost is then arrived at by taking goods available for sale at cost less the estimated cost of goods sold. To apply the retail inventory method, three calculations are required:

- retail value of goods available for sale less retail value of net sales equals retail value of ending inventory,
- goods available for sale at cost divided by retail value of goods available for sale equals cost to retail ratio, and
- retail value of ending inventory multiplied by the cost to retail ratio equals estimated cost of ending inventory.

#### LO5 – Explain and calculate merchandise inventory turnover.

The merchandise turnover is a liquidity ratio that measures how quickly inventory is sold. It is calculated as: COGS/Average Merchandise Inventory. Average merchandise inventory is the beginning inventory balance plus the ending inventory balance divided by two. LO6 – Calculate cost of goods sold and merchandise inventory using specific identification, first-in first-out (FIFO), and weighted average cost flow assumptions—periodic.

Periodic systems assign cost of goods available for sale to cost of goods sold and ending inventory at the end of the accounting period. Specific identification and FIFO give identical results in each of periodic and perpetual. The weighted average cost, periodic, will differ from its perpetual counterpart because in periodic, the average cost per unit is calculated at the end of the accounting period based on total goods that were available for sale.

## **Discussion Questions**

- 1. Explain the importance of maintaining appropriate inventory levels for
  - a. management; and
  - **b.** investors and creditors.
- 2. What aspects of accounting for inventory on financial statements would be of interest to accountants?
- 3. What is meant by the laid-down cost of inventory?
- 4. How does a flow of goods differ from a flow of costs? Do generally accepted accounting principles require that the flow of costs be similar to the movement of goods? Explain.
- 5. What two factors are considered when costing merchandise for financial statement purposes? Which of these factors is most difficult to determine? Why?
- 6. Why is consistency in inventory valuation necessary? Does the application of the consistency principle preclude a change from weighted average to FIFO? Explain.
- 7. The ending inventory of CBCA Inc. is overstated by \$5,000 at December 31, 2018. What is the effect on 2018 net income? What is the effect on 2019 net income assuming that no other inventory errors have occurred during 2019?
- 8. When should inventory be valued at less than cost?
- 9. What is the primary reason for the use of the LCNRV method of inventory valuation? What does the term net *realisable value* mean?
- 10. When inventory is valued at LCNRV, what does cost refer to?
- 11. What inventory cost flow assumptions are permissible under GAAP?
- 12. Why is estimating inventory useful?

- 13. How does the estimation of ending inventory differ between the gross profit method and the retail inventory method? Use examples to illustrate.
- 14. When is the use of the gross profit method particularly useful?
- 15. Does the retail inventory method assume any particular inventory cost flow assumption?

### **Exercises**

## EXERCISE 6–1 (LO1) Watch video

Laplante Inc. uses the perpetual inventory system. The following transactions took place during January 2021.

			Unit
Date		Units	Cost
Jan. 1	Opening Inventory	100	\$1
7	Purchase #1	10	2
9	Sale #1	80	
21	Purchase #2	20	3
24	Sale #2	40	

**Required**: Using the table below, calculate cost of goods sold for the January 9 and 24 sales, and ending inventory using the FIFO cost flow assumption.

		Purchased (Sold)			1	Balance	2		
			Unit				Unit		Total
Date		Units	Cost	COGS	Units		Cost		Cost
Jan. 1	<b>Opening Inventory</b>				100	×	\$1	=	\$100
7	Purchase #1								
9	Sale #1								
21	Purchase #2								
24	Sale #2								

## EXERCISE 6–2 (LO1) Watch video

Using the information from EXERCISE 6–1, calculate the cost of goods sold for the January 9 and 24 sales, and ending inventory using the Specific Identification cost flow assumption. Assume that:

- i. on January 9, the specific units sold were 72 units from opening inventory and 8 units from the January 7 purchase and
- ii. the specific units sold on January 24 were 23 units from opening inventory and 17 units from the January 21 purchase.

## EXERCISE 6–3 (LO1) Watch video

ABBA uses the weighted average inventory cost flow assumption under the perpetual inventory system. The following transactions took place in January 2018.

			Unit
			Selling
			Price/
Date		Units	Cost
Jan. 1	Opening Inventory	2,000	\$0.50
5	Sale #1	1,200	5.00
6	Purchase #1	1,000	2.00
10	Purchase #2	500	1.00
16	Sale #2	2,000	6.00
21	Purchase #3	1,000	2.50

All sales are made on account. Round all per unit costs to two decimal places.

#### Required:

- **a.** Record the journal entry for the January 5 sale. Show calculations for cost of goods sold.
- **b.** Record the journal entry for the January 16 sale. Show calculations for cost of goods sold.
- **c.** Calculate ending inventory in units, cost per unit, and total cost.

#### EXERCISE 6–4 (LO2)

Listed below are four common accounting errors.

	2016 Statements			2017 Statements				
			2016	2016			2017	2017
	Opening	Ending	Total	Net	Opening	Ending	Total	Net
Errors	Invent.	Invent.	Assets	Income	Invent.	Invent.	Assets	Income
1. Goods purchased in 2016 were included in the December 31, 2016 inventory, but the transaction was not recorded until early 2017.	N/E							
2. Goods purchased in 2017 were included in December 31, 2016 inventory, and the transaction was recorded in 2016.	N/E							

**Required**: Use N/E (No Effect), O (Overstated), or U (Understated) to indicate the effect of each error on the company's financial statements for the years ended December 31, 2016 and December 31, 2017. The opening inventory for the 2016 statements is done.

#### EXERCISE 6–5 (LO2)

Partial income statements of Lilydale Products Inc. are reproduced below:

	2021	2022	2023
Sales	\$30,000	\$40,000	\$50,000
Cost of Goods Sold	20,000	23,000	25,000
Gross Profit	\$10,000	\$17,000	\$25,000

#### Required:

- **a.** Calculate the impact of the two errors listed below on the gross profit calculated for the three years:
  - i. The 2021 ending inventory was understated by \$2,000.
  - ii. The 2023 ending inventory was overstated by \$5,000.
- **b.** What is the impact of these errors on Total Assets?

#### EXERCISE 6–6 (LO3)

Erndale Products Ltd. has the following items in inventory at year-end:

Item	Units	Cost/Unit	NRV/Unit
Х	2	\$50	\$60
Y	3	150	75
Z	4	25	20

Required: Calculate the cost of ending inventory using LCNRV on

- **a.** A unit-by-unit basis
- b. A group inventory basis.

#### EXERCISE 6–7 (LO4)

Windy City Insurance Ltd. has received a fire-loss claim of \$45,000 from Balton Corp. A fire destroyed Balton's inventory on May 25, 2015. Balton has an average gross profit of 35%. You have obtained the following information:

Inventory, May 1, 2015	\$ 80,000
Purchases, May 1 - May 25	150,000
Sales, May 1 - May 25	300,000

#### Required:

- **a.** Calculate the estimated amount of inventory lost in the fire.
- b. How reasonable is Balton's claim?

#### EXERCISE 6–8 (LO5)

The following account balances for Cost of Goods Sold and Merchandise Inventory were extracted from Able Corp.'s accounting records:

	2025	2024	2023	2022	2021
Cost of Goods Sold	370,000	400,000	420,000	440,000	450,000
Merchandise Inventory	120,000	111,250	88,750	111,250	88 <i>,</i> 750

#### Required:

- a. Calculate the Merchandise Inventory Turnover for each of the years 2022 to 2025.
- **b.** Is the change in Able Corp.'s Merchandise Inventory Turnover ratio favourable or unfavourable? Explain.

### **Problems**

#### PROBLEM 6–1 (LO1)

Southern Cross Company Limited made the following purchases and sales of Products A and B during the year ended December 31, 2020:

Product A				
			Unit Cost/	
		Units	Selling Price	
Jan. 07	Purchase #1	8,000	\$12.00	
Mar. 30	Sale #1	9,000	16.00	
May 10	Purchase #2	12,000	12.10	
Jul. 04	Sale #2	14,000	17.00	
	Proc	luct B		
			Unit Cost/	
		Units	Selling Price	
Jan. 13	Purchase #1	5,000	\$13.81	
Jul. 15	Sale #1	1,000	20.00	
Oct. 23	Purchase #2	7,000	14.21	
Dec. 14	Sale #2	8,000	21.00	

Opening inventory at January 1 amounted to 4,000 units at \$11.90 per unit for Product A and 2,000 units at \$13.26 per unit for Product B.

#### Required:

- 1. Prepare inventory record cards for Products A and B for the year using the weighted average inventory cost flow assumption.
- 2. Calculate total cost of ending inventory at December 31, 2020.
- 3. Calculate the gross profit percentage earned on the sale of
  - i. Product A in 2020 and
  - ii. Product B in 2020.

#### PROBLEM 6–2 (LO1) Challenge Question – Assigning Costs to Inventory

Below are various inventory related transactions:

Inventory, opening	500 units	@	\$10	=	\$5 <i>,</i> 000
Sale	100 units	@	\$20	=	2,000
Purchase	200 units	@	\$11	=	2,200
Purchase return (from Jan 6 purchase)	(10) units	@	\$11	=	(110)
Sale	200 units	@	\$22	=	4,400
Sales return from customer from Jan 4 sale	(15) units	@	\$22	=	(330)
(returned to inventory)					
Sale	150 units	@	\$23	=	3 <i>,</i> 450
Purchase	300 units	@	\$9	=	2,700
Sales return from customer from Jan 15 sale	(2) units		\$23	=	(46)
(beyond repair, disposed)					
Sale	400 units	@	\$21	=	2,100
	Sale Purchase Purchase return (from Jan 6 purchase) Sale Sales return from customer from Jan 4 sale (returned to inventory) Sale Purchase Sales return from customer from Jan 15 sale (beyond repair, disposed)	Sale100 unitsPurchase200 unitsPurchase return (from Jan 6 purchase)(10) unitsSale200 unitsSales return from customer from Jan 4 sale(15) units(returned to inventory)150 unitsSale150 unitsPurchase300 unitsSales return from customer from Jan 15 sale(2) units	Sale100 units@Purchase200 units@Purchase return (from Jan 6 purchase)(10) units@Sale200 units@Sales return from customer from Jan 4 sale(15) units@(returned to inventory)150 units@Sale150 units@Purchase300 units@Sales return from customer from Jan 15 sale(2) units@Sales return from customer from Jan 15 sale(2) units@	Sale100 units@\$20Purchase200 units@\$11Purchase return (from Jan 6 purchase)(10) units@\$11Sale200 units@\$22Sales return from customer from Jan 4 sale(15) units@\$22(returned to inventory)5ale150 units@\$23Purchase300 units@\$9\$31Sales return from customer from Jan 15 sale(2) units\$23(beyond repair, disposed)523523523	Sale100 units@\$20=Purchase200 units@\$11=Purchase return (from Jan 6 purchase)(10) units@\$11=Sale200 units@\$22=Sales return from customer from Jan 4 sale(15) units@\$22=(returned to inventory)5ale150 units@\$23=Purchase300 units@\$9=Sales return from customer from Jan 15 sale(2) units\$23=

#### Required:

- 1. Complete an inventory record card (schedule) the same as the example shown in Figure 6.9 of the text and with totals at the bottom. Assume that the FIFO method was used.
- 2. Calculate the gross profit and the gross profit percentage.
- 3. What is the ending inventory balance at January 20, 2016?

#### PROBLEM 6–3 (LO1) Assigning Costs to Inventory

Below are various inventory related transactions:

#### Purchases:

Feb 1	Opening inventory	75 units @ \$12
Feb 7	Purchase	300 units @ \$11
Feb 14	Purchase return from Feb 7	10 units @ \$11
Feb 19	Purchase	400 units @ \$9

Sales Price: \$24.00

#### Units Sold:

Feb 5	70 units
Feb 12	180 units
Feb 17	100 units
Feb 23	80 units

#### Required:

- 1. Complete an inventory record card (schedule) the same as the example shown in Figure 6.9 of the text and with totals at the bottom. Assume that a weighted average cost method was used. Round unit costs to the nearest two decimals.
- 2. Calculate the gross profit and the gross profit percentage.
- 3. What is the ending inventory balance at February 23, 2016?

#### PROBLEM 6–4 (LO2) Inventory Errors

The following table shows the following financial data for AAA Ltd. for the year ended December 31, 2016:

Financial Data					
For the year ended December 31, 2016					
2015 2016					
Cost of goods sold	\$	500,000	\$	660,000	
Net income		250,000		350,000	
Total assets	1	,500,000	1	,400,000	
Equity 1,400,000 1,300,000					

The following errors were made:

The inventory count for 2015 was overstated by \$45,000.

**Required**: Calculate the corrected cost of goods sold, net income, total assets and equity for 2015 and 2016.

#### PROBLEM 6–5 (LO2) Inventory Errors

Using the data from PROBLEM 6–4, the following table shows the following financial data for AAA Ltd. for the year ended December 31, 2016:

Financial Data					
For the year ended December 31, 2016					
2015 2016					
Cost of goods sold	\$	500,000	\$	660,000	
Net income		250,000		350,000	
Total assets	1	1,500,000	1	,400,000	
Equity	-	1,400,000	1	,300,000	

The following errors were made:

The inventory count for 2015 was understated by \$30,000.

**Required**: Calculate the corrected cost of goods sold, net income, total assets and equity for 2015 and 2016.

#### PROBLEM 6–6 (LO3) Lower of Cost and Net Realizable Value

Below are the inventory details for Almac Flooring Ltd.:

Ceramic Wall Tiles:	# of Units	Cost/Unit	NRV/Unit
White	1,025	5.00	6.00
Black	875	4.50	4.25
Slate	645	7.00	7.11
Beige	325	2.00	2.25
Marble Flooring:			
Cordoba	10,000	9.25	9.35
Carrerra	12,000	10.50	10.50
Maricha	8,000	11.50	11.45
Shower Waterproofing:			
Novo	10,035	9.85	9.50
Deetra	9.86	6.75	7.15

#### Required:

- 1. Calculate the LCNRV for each group.
- 2. Calculate the LCNRV for each individual product.
- 3. Prepare the adjusting entries if any for parts (1) and (2).

#### PROBLEM 6–7 (LO4) Estimating Inventory and Valuation – Gross Profit Method

Varane Ltd. is required to submit an interim financial statement to their bank as part of the lineof-credit monitoring process. Below is information regarding their first quarter business for 2017:

Ending inventory from the previous year	\$420,364
Purchases	1,323,280
Purchase returns	18,270
Transportation-in	9,660
Freight-out	2,300
Sales	1,667,610
Sales returns	13,230
Operating expenses	130,500
3-year rolling average gross profit	34%
Income tax rate	30%

#### Required:

- 1. Prepare a schedule of calculations to estimate the company's ending inventory at the end of the quarter using the gross profit method.
- 2. Prepare a multiple-step income statement for the first quarter ending March 31, 2017.

#### PROBLEM 6–8 (LO4) Estimating Inventory and Valuation – Retail Inventory Method

Ceabane Ltd. is required to submit an interim financial statement to their creditors. Below is information regarding their first six months for 2017:

	At Cost	At Retail
Ending inventory from the previous year	\$659 <i>,</i> 890	\$1,298,010
Purchases	4,660,362	8,958,180
Purchase returns	73,920	167,090
Sales		7,693,980
Sales returns		62,440
Additional information:		
Operating expenses	\$1,500,000	
Income tax rate	30%	

#### Required:

- 1. Prepare a schedule of calculations to estimate the company's ending inventory at the end of the quarter using the retail inventory method.
- 2. Prepare a multiple-step income statement for the first six months ending June 30, 2017.

#### PROBLEM 6–9 (LO2)

Partial income statements of Schneider Products Inc. are reproduced below:

	2016	2017
Sales	\$50 <i>,</i> 000	\$50,000
Cost of Goods Sold	20,000	23,000
Gross Profit	\$30,000	\$27,000
		-

The 2016 ending inventory was overstated by \$2,000 during the physical count. The 2017 physical inventory count was done properly.

#### **Required**:

- 1. Calculate the impact of this error on the gross profit calculated for 2016 and 2017.
- 2. What is the impact of this error on total assets at the end of 2016 and 2017? Net assets?

#### PROBLEM 6–10 (LO3)

Reflex Corporation sells three products. The inventory valuation of these products is shown below for years 2017 and 2018.

		2017			2018	
			Unit Basis			Unit Basis
	Cost	Market	(LCNRV)	Cost	Market	(LCNRV)
Product X	\$14,000	\$15,000	?	\$15,000	\$16,000	?
Product Y	12,500	12,000	?	12,000	11,500	?
Product Z	11,000	11,500	?	10,500	10,000	?
Total	?	?	?	?	?	?

**Required**: If Reflex values its inventory using LCNRV/unit basis, complete the 2017 and 2018 cost, net realizable value, and LCNRV calculations.

## **Chapter 7**

## **Cash and Receivables**

This chapter focuses on the current assets of cash and receivables. Internal control over cash involves processes and procedures that include the use of a petty cash fund and the preparation of a bank reconciliation. Receivables can be determined to be uncollectible. To match the cost of uncollectible accounts and the related revenue, uncollectible accounts, more commonly referred to as bad debts, must be estimated. Bad debts are accounted for using the allowance approach, applied using either the income statement method or balance sheet method. When uncollectible accounts are specifically identified, they are written off. Write-offs can be subsequently recovered. The journalizing of short-term notes receivable and related interest revenue is also discussed in this chapter. To help in the analysis of cash and receivables, two ratios are introduced: the acid-test and accounts receivable turnover.

## **Chapter 7 Learning Objectives**

- LO1 Define internal control and explain how it is applied to cash.
- LO2 Explain and journalize petty cash transactions.
- LO3 Explain the purpose of and prepare a bank reconciliation, and record related adjustments.
- LO4 Explain, calculate, and record estimated uncollectible accounts receivable and subsequent write-offs and recoveries.
- LO5 Explain and record a short-term notes receivable as well as calculate related interest.
- LO6 Explain and calculate the acid-test ratio.
- LO7 Explain and calculate the accounts receivable turnover.

## **Concept Self-Check**

Use the following as a self-check while working through Chapter 7.

- 1. What constitutes a good system of control over cash?
- 2. What is a petty cash system and how is it used to control cash?
- 3. How is petty cash reported on the balance sheet?

- 4. How does the preparation of a bank reconciliation facilitate control over cash?
- 5. What are the steps in preparing a bank reconciliation?
- 6. How does the estimation of uncollectible accounts receivable address the GAAP of matching?
- 7. How are uncollectible accounts disclosed on financial statements?
- 8. What are the different methods used for estimating uncollectible accounts receivable?
- 9. How is aging of accounts receivable used in estimating uncollectible accounts?
- 10. How are notes receivable recorded?
- 11. What is the acid-test ratio and how is it calculated?
- 12. How is the accounts receivable turnover calculated and what does it mean?

**NOTE:** The purpose of these questions is to prepare you for the concepts introduced in the chapter. Your goal should be to answer each of these questions as you read through the chapter. If, when you complete the chapter, you are unable to answer one or more the Concept Self-Check questions, go back through the content to find the answer(s). Solutions are not provided to these questions.

## 7.1 Internal Control

LO1 – Define internal control and explain how it is applied to cash. Assets are the lifeblood of a company. As such, they must be protected. This duty falls to managers of a company. The policies and procedures implemented by management to protect assets are collectively referred to as **internal controls**. An effective internal control program not only protects assets, but also aids in accurate recordkeeping, produces financial statement information in a timely manner, ensures compliance with laws and regulations, and promotes efficient operations. Effective internal control procedures ensure that adequate records are maintained, transactions are authorized, duties among employees are divided between recordkeeping functions and control of assets, and employees' work is checked by others. The use of electronic recordkeeping systems does not decrease the need for good internal controls.

The effectiveness of internal controls is limited by human error and fraud. Human error can occur because of negligence or mistakes. Fraud is the intentional decision to circumvent internal control systems for personal gain. Sometimes, employees cooperate in order to avoid internal controls. This *collusion* is often difficult to detect, but fortunately, it is not a common occurrence when adequate controls are in place.

Internal controls take many forms. Some are broadly based, like mandatory employee drug testing, video surveillance, and scrutiny of company email systems. Others are specific to a particular type of asset or process. For instance, internal controls need to be applied to a company's accounting system to ensure that transactions are processed efficiently and correctly to produce reliable records in a timely manner. Procedures should be documented to promote good recordkeeping, and employees need to be trained in the application of internal control procedures.

Financial statements prepared according to generally accepted accounting principles are useful not only to external users in evaluating the financial performance and financial position of the company, but also for internal decision making. There are various internal control mechanisms that aid in the production of timely and useful financial information. For instance, using a chart of accounts is necessary to ensure transactions are recorded in the appropriate account. As an example, expenses are classified and recorded in applicable expense accounts, then summarized and evaluated against those of a prior year.

The design of accounting records and documents is another important means to provide financial information. Financial data is entered and summarized in records and transmitted by documents. A good system of internal control requires that these records and documents be prepared at the time a transaction takes place or as soon as possible afterward, since they become less credible and the possibility of error increases with the passage of time. The documents should also be consecutively pre-numbered, to indicate whether there may be missing documents.

Internal control also promotes the protection of assets. Cash is particularly vulnerable to misuse. A good system of internal control for cash should provide adequate procedures for protecting cash receipts and cash payments (commonly referred to as cash disbursements). Procedures to achieve control over cash vary from company to company and depend upon such variables as company size, number of employees, and cash sources. However, effective cash control generally requires the following:

- Separation of duties: People responsible for handling cash should not be responsible for maintaining cash records. By separating the custodial and record-keeping duties, theft of cash is less likely.
- Same-day deposits: All cash receipts should be deposited daily in the company's bank account. This prevents theft and personal use of the money before deposit.
- Payments made using non-cash means: Cheques or electronic funds transfer (EFT) provide a separate external record to verify cash disbursements. For example, many businesses pay their employees using electronic funds transfer because it is more secure and efficient than using cash or even cheques.

Two forms of internal control over cash will be discussed in this chapter: the use of a petty cash account and the preparation of bank reconciliations.

## 7.2 Petty Cash

LO2	— E:	xplain
and	io	urnal-
ize		cash
trans	sactions	5.

The payment of small amounts by cheque may be inconvenient and costly. For example, using cash to pay for postage on an incoming package might be less than the total processing cost of a cheque. A small amount of cash kept on hand to pay for small, infrequent expenses is referred to as a **petty cash fund**.

#### **Establishing and Reimbursing the Petty Cash Fund**

To set up the petty cash fund, a cheque is prepared for the amount of the fund. The custodian of the fund cashes the cheque and places the coins and currency in a locked box. Responsibility for the petty cash fund should be delegated to only one person, who should be held accountable for its contents. Cash payments are made by this petty cash custodian out of the fund as required when supported by receipts. When the amount of cash has been reduced to a pre-determined level, the receipts are compiled and submitted for entry into the accounting system. A cheque is then issued to reimburse the petty cash fund. At any given time, the petty cash amount should consist of cash and supporting receipts, all totalling the petty cash fund amount. To demonstrate the management of a petty cash fund, assume that a \$200 cheque is issued for the purpose of establishing a petty cash fund.

The journal entry is:

	General Journal			
Date	Account/Explanation	PR	Debit	Credit
	Petty Cash		200	
	Cash			200
	To establish the \$200 petty cash fund.			

Petty Cash is a current asset account. When reporting Cash on the financial statements, the balances in Petty Cash and Cash are added together and reported as one amount.

Assume the petty cash custodian has receipts totalling \$190 and \$10 in coin and currency remaining in the petty cash box. The receipts consist of the following: delivery charges \$100, \$35 for postage, and office supplies of \$55. The petty cash custodian submits the receipts to the accountant who records the following entry and issues a cheque for \$190.

	General Journal							
Date	Account/Explanation	PR	Debit	Credit				
	Delivery Expense		100					
	Postage Expense		35					
	Office Supplies Expense <sup>1</sup>		55					
	Cash			190				
	To reimburse the petty cash fund.							

The petty cash receipts should be cancelled at the time of reimbursement in order to prevent their reuse for duplicate reimbursements. The petty cash custodian cashes the \$190 cheque. The \$190 plus the \$10 of coin and currency in the locked box immediately prior to reimbursement equals the \$200 total required in the petty cash fund.

Sometimes, the receipts plus the coin and currency in the petty cash locked box do not equal the required petty cash balance. To demonstrate, assume the same information above except that the coin and currency remaining in the petty cash locked box was \$8. This amount plus the receipts for \$190 equals \$198 and not \$200, indicating a shortage in the petty cash box. The entry at the time of reimbursement reflects the shortage and is recorded as:

General Journal							
Date	Account/Explanation	PR	Debit	Credit			
	Delivery Expense		100				
	Postage Expense		35				
	Office Supplies Expense		55				
	Cash Over/Short Expense		2				
	Cash			192			
	To reimburse the petty cash fund and ac-						
	count for the \$2.00 shortage.						

Notice that the \$192 credit to Cash plus the \$8 of coin and currency remaining in the petty cash box immediately prior to reimbursement equals the \$200 required total in the petty cash fund.

Assume, instead, that the coin and currency in the petty cash locked box was \$14. This amount plus the receipts for \$190 equals \$204 and not \$200, indicating an overage in the petty cash box. The entry at the time of reimbursement reflects the overage and is recorded as:

	General Journal							
Date	Account/Explanation	PR	Debit	Credit				
	Delivery Expense		100					
	Postage Expense		35					
	Office Supplies Expense		55					
	Cash Over/Short Expense			4				
	Cash			186				
	To reimburse the petty cash fund and ac-							
	count for the \$4.00 overage.							

Again, notice that the \$186 credit to Cash plus the \$14 of coin and currency remaining in the petty cash box immediately prior to reimbursement equals the \$200 required total in the petty cash fund.

What happens if the petty cash custodian finds that the fund is rarely used? In such a case, the size of the fund should be decreased to reduce the risk of theft. To demonstrate, assume the petty cash custodian has receipts totalling \$110 and \$90 in coin and currency remaining in the

<sup>&</sup>lt;sup>1</sup>An expense is debited instead of Office Supplies, an asset, because the need to purchase supplies through petty cash assumes the immediate use of the items.

petty cash box. The receipts consist of the following: delivery charges \$80 and postage \$30. The petty cash custodian submits the receipts to the accountant and requests that the petty cash fund be reduced by \$75. The following entry is recorded and a cheque for \$35 is issued.

	General Journal							
Date	Account/Explanation	PR	Debit	Credit				
	Delivery Expense		80					
	Postage Expense		30					
	Petty Cash			75				
	Cash			35				
	To reimburse the petty cash fund and re-							
	duce it by \$75.							

The \$35 credit to Cash plus the \$90 of coin and currency remaining in the petty cash box immediately prior to reimbursement equals the \$125 new balance in the petty cash fund (\$200 original balance less the \$75 reduction).

In cases when the size of the petty cash fund is too small, the petty cash custodian could request an increase in the size of the petty cash fund at the time of reimbursement. Care should be taken to ensure that the size of the petty cash fund is not so large as to become a potential theft issue. Additionally, if a petty cash fund is too large, it may be an indicator that transactions that should be paid by cheque are not being processed in accordance with company policy. Remember that the purpose of the petty cash fund is to pay for infrequent expenses; day-to-day items should not go through petty cash.



An exploration is available on the Lyryx site. Log into your Lyryx course to run Petty Cash.

## 7.3 Cash Collections and Payments

LO3 – Explain the purpose of and prepare a bank reconciliation, and record related adjustments. The widespread use of banks facilitates cash transactions between entities and provides a safeguard for the cash assets being exchanged. This involvement of banks as intermediaries between entities has accounting implications. At any point in time, the cash balance in the accounting records of a particular company usually differs from the bank cash balance of that company. The difference is usually because some cash transactions recorded in the accounting records have not yet been recorded by the bank and, conversely, some cash transactions recorded by the bank have not yet been recorded in the company's accounting records.

The use of a bank reconciliation is one method of internal control over cash. The reconciliation process brings into agreement the company's accounting records for cash and the **bank statement** issued by the company's bank. A bank reconciliation explains the difference between the balances reported by the company and by the bank on a given date.

A bank reconciliation proves the accuracy of both the company's and the bank's records, and reveals any errors made by either party. The bank reconciliation is a tool that can help detect attempts at theft and manipulation of records. The preparation of a bank reconciliation is discussed in the following section.

#### The Bank Reconciliation

The bank reconciliation is a report prepared by a company at a point in time. It identifies discrepancies between the cash balance reported on the bank statement and the cash balance reported in a business's Cash account in the general ledger, more commonly referred to as the *books*. These discrepancies are known as *reconciling items* and are added or subtracted to either the book balance or bank balance of cash. Each of the reconciling items is added or subtracted to the business's cash balance. The business's cash balance will change as a result of the reconciling items. The cash balance prior to reconciliation is called the *unreconciled* cash balance. The balance after adding and subtracting the reconciling items is called the *reconciled* cash balance. The following is a list of potential reconciling items and their impact on the bank reconciliation.

Book reconciling items	Bank reconciling items
Collection of notes receivable (added)	Outstanding deposits (added)
NSF cheques (subtracted)	Outstanding cheques (subtracted)
Bank charges (subtracted)	
Book errors (added or subtracted,	Bank errors (added or subtracted,
depending on the nature of the error)	depending on the nature of the error)

#### **Book Reconciling Items**

The collection of notes receivable may be made by a bank on behalf of the company. These collections are often unknown to the company until they appear as an addition on the bank statement, and so cause the general ledger cash account to be understated. As a result, the collection of a notes receivable is added to the unreconciled book balance of cash on the bank reconciliation.

Cheques returned to the bank because there were not sufficient funds (NSF) to cover them appear on the bank statement as a reduction of cash. The company must then request that the customer pay the amount again. As a result, the general ledger cash account is overstated by the amount of the NSF cheque. NSF cheques must therefore be subtracted from the unreconciled book balance of cash on the bank reconciliation to reconcile cash.

Cheques received by a company and deposited into its bank account may be returned by the customer's bank for a number of reasons (e.g., the cheque was issued too long ago, known as a staledated cheque, an unsigned or illegible cheque, or the cheque shows the wrong account number). Returned cheques cause the general ledger cash account to be overstated. These cheques are therefore subtracted on the bank statement, and must be deducted from the unreconciled book balance of cash on the bank reconciliation. Bank service charges are deducted from the customer's bank account. Since the service charges have not yet been recorded by the company, the general ledger cash account is overstated. Therefore, service charges are subtracted from the unreconciled book balance of cash on the bank reconciliation.

A business may incorrectly record journal entries involving cash. For instance, a deposit or cheque may be recorded for the wrong amount in the company records. These errors are often detected when amounts recorded by the company are compared to the bank statement. Depending on the nature of the error, it will be either added to or subtracted from the unreconciled book balance of cash on the bank reconciliation. For example, if the company recorded a cheque as \$520 when the correct amount of the cheque was \$250, the \$270 difference would be added to the unreconciled book balance of cash on the bank reconciliation. Why? Because the cash balance reported on the books is understated by \$270 as a result of the error. As another example, if the company recorded a deposit as \$520 when the correct amount of the deposit was \$250, the \$270 difference would be subtracted from the unreconciled book balance of cash on the books is overstated by \$270 as a result of the error. As another example, if the company recorded a deposit as \$520 when the correct amount of the deposit was \$250, the \$270 difference would be subtracted from the unreconciled book balance of cash on the bank reconciliation. Why? Because the cash balance reported on the books is overstated by \$270 as a result of the error. Each error requires careful analysis to determine whether it will be added or subtracted in the unreconciled book balance of cash on the bank reconciliation.

#### **Bank Reconciling Items**

Cash receipts are recorded as an increase of cash in the company's accounting records when they are received. These cash receipts are deposited by the company into its bank. The bank records an increase in cash only when these amounts are actually deposited with the bank. Since not all cash receipts recorded by the company will have been recorded by the bank when the bank statement is prepared, there will be outstanding deposits, also known as **deposits in transit**. Outstanding deposits cause the bank statement cash balance to be understated. Therefore, outstanding deposits are a reconciling item that must be added to the unreconciled bank balance of cash on the bank reconciliation.

On the date that a cheque is prepared by a company, it is recorded as a reduction of cash in a company's books. A bank statement will not record a cash reduction until a cheque is presented and accepted for payment (or *clears* the bank). Cheques that are recorded in the company's books but are not paid out of its bank account when the bank statement is prepared are referred to as **outstanding cheques**. Outstanding cheques mean that the bank statement cash balance is overstated. Therefore, outstanding cheques are a reconciling item that must be subtracted from the unreconciled bank balance of cash on the bank reconciliation.

Bank errors sometimes occur and are not revealed until the transactions on the bank statement are compared to the company's accounting records. When an error is identified, the company notifies the bank to have it corrected. Depending on the nature of the error, it is either added to or subtracted from the unreconciled bank balance of cash on the bank reconciliation. For example, if the bank cleared a cheque as \$520 that was correctly written for \$250, the \$270 difference would be added to the unreconciled bank balance of cash on the bank reconciliation. Why? Because the

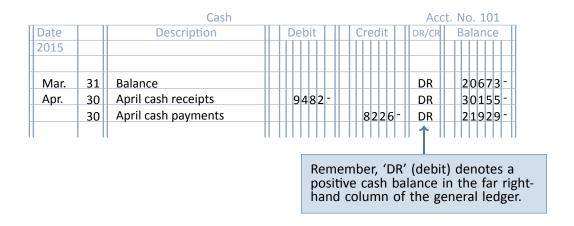
cash balance reported on the bank statement is understated by \$270 as a result of this error. As another example, if the bank recorded a deposit as \$520 when the correct amount was actually \$250, the \$270 difference would be subtracted from the unreconciled bank balance of cash on the bank reconciliation. Why? Because the cash balance reported on the bank statement is overstated by \$270 as a result of this specific error. Each error must be carefully analyzed to determine how it will be treated on the bank reconciliation.



An exploration is available on the Lyryx site. Log into your Lyryx course to run Bank Reconciliation.

### Illustrative Problem—Bank Reconciliation

Assume that a bank reconciliation is prepared by Big Dog Carworks Corp. (BDCC) at April 30. At this date, the Cash account in the general ledger shows a balance of \$21,929 and includes the cash receipts and payments shown in Figure 7.1.



#### Figure 7.1: Big Dog's General Ledger 'Cash' Account at April 30

Extracts from BDCC's accounting records are reproduced with the bank statement for April in Figure 7.2.

#### PER COMPANY RECORDS

```
PER BANK RECORDS
```

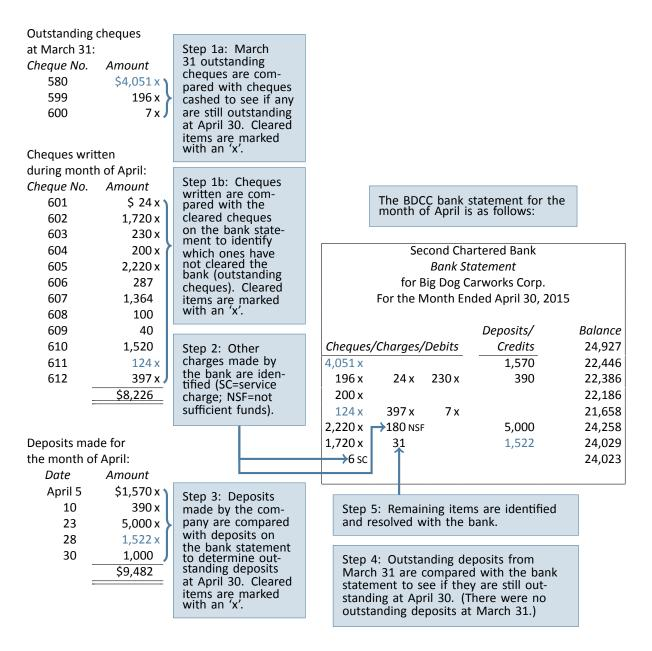


Figure 7.2: The Bank Reconciliation Process

For each entry in BDCC's general ledger Cash account, there should be a matching entry on its bank statement. Items in the general ledger Cash account but not on the bank statement must be reported as a reconciling item on the bank reconciliation. For each entry on the bank statement, there should be a matching entry in BDCC's general ledger Cash account. Items on the bank statement but not in the general ledger Cash account must be reported as a reconciling item on the bank statement but not in the general ledger Cash account must be reported as a reconciling item on the bank statement but not in the general ledger Cash account must be reported as a reconciling item on the bank reconciliation.

There are nine steps to follow in preparing a bank reconciliation for BDCC at April 30, 2015:

#### Step 1

Identify the ending general ledger cash balance (\$21,929 from Figure 7.1) and list it on the bank reconciliation as the book balance on April 30 as shown in Figure 7.3. This represents the unreconciled book balance.

#### Step 2

Identify the ending cash balance on the bank statement (\$24,023 from Figure 7.2) and list it on the bank reconciliation as the bank statement balance on April 30 as shown in Figure 7.3. This represents the unreconciled bank balance.

#### Step 3

Cheques written that have cleared the bank are returned with the bank statement. These cheques are said to be *cancelled* because, once cleared, the bank marks them to prevent them from being used again. Cancelled cheques are compared to the company's list of cash payments. Outstanding cheques are identified using two steps:

a. Any outstanding cheques listed on the BDCC's March 31 bank reconciliation are compared to the cheques listed on the April 30 bank statement.

For BDCC, all of the March outstanding cheques (nos. 580, 599, and 600) were paid by the bank in April. Therefore, there are no reconciling items to include in the April 30 bank reconciliation. If one of the March outstanding cheques had not been paid by the bank in April, it would be subtracted as an outstanding cheque from the unreconciled bank balance on the bank reconciliation.

b. The cash payments listed in BDCC's accounting records are compared to the cheques on the bank statement. This comparison indicates that the following cheques are outstanding.

Cheque No.	Amount
606	\$ 287
607	1,364
608	100
609	40
610	1,520

Outstanding cheques must be deducted from the bank statement's unreconciled ending cash balance of \$24,023 as shown in Figure 7.3.

#### Step 4

Other payments made by the bank are identified on the bank statement and subtracted from the unreconciled book balance on the bank reconciliation.

a. An examination of the April bank statement shows that the bank had deducted the NSF cheque of John Donne for \$180. This is deducted from the unreconciled book balance on the bank reconciliation as shown in Figure 7.3.

b. An examination of the April 30 bank statement shows that the bank had also deducted a service charge of \$6 during April. This amount is deducted from the unreconciled book balance on the bank reconciliation as shown in Figure 7.3.

#### Step 5

Last month's bank reconciliation is reviewed for outstanding deposits at March 31. There were no outstanding deposits at March 31. If there had been, the amount would have been added to the unreconciled bank balance on the bank reconciliation.

#### Step 6

The deposits shown on the bank statement are compared with the amounts recorded in the company records. This comparison indicates that the April 30 cash receipt amounting to \$1,000 was deposited but it is not included in the bank statement. The outstanding deposit is added to the unreconciled bank balance on the bank reconciliation as shown in Figure 7.3.

#### Step 7

Any errors in the company's records or in the bank statement must be identified and reported on the bank reconciliation.

An examination of the April bank statement shows that the bank deducted a cheque issued by another company for \$31 from the BDCC bank account in error. Assume that when notified, the bank indicated it would make a correction in May's bank statement.

The cheque deducted in error must be added to the bank statement balance on the bank reconciliation as shown in Figure 7.3.

#### Step 8

Total both sides of the bank reconciliation. The result must be that the book balance and the bank statement balance are equal or reconciled. These balances represent the adjusted balance.

The bank reconciliation in Figure 7.3 is the result of completing the preceding eight steps.

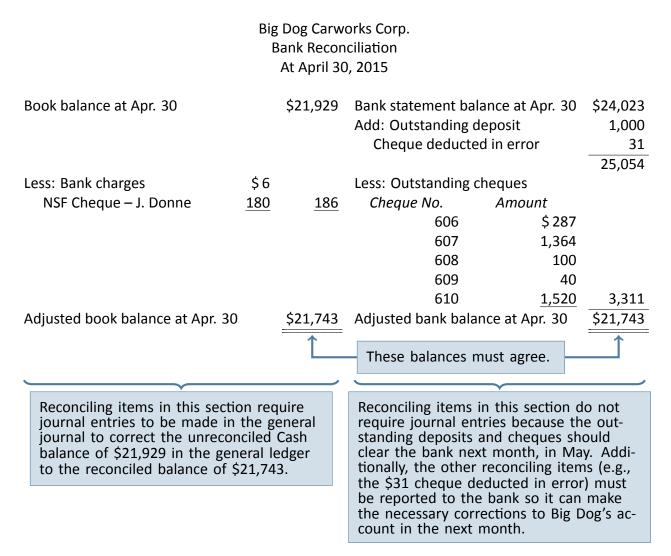



Figure 7.3: BDCC's April Bank Reconciliation

#### Step 9

For the adjusted balance calculated in the bank reconciliation to appear in the accounting records, an adjusting entry(s) must be prepared.

The adjusting entry(s) is based on the reconciling item(s) used to calculate the adjusted book balance. The book balance side of BDCC's April 30 bank reconciliation is copied to the left below to clarify the source of the following April 30 adjustments.



It is common practice to use one compound entry to record the adjustments resulting from a bank reconciliation as shown below for BDCC.

Once the adjustment is posted, the Cash general ledger account is up to date, as illustrated in Figure 7.4.

	Acco	k Service Charges Expen ounts Receivable – J. Do Cash	onne		6 180	186
	To re	ecord reconciling items	from April 30	bank reco	onciliat	tion.
		Cash			Acc	t. No. 10
Date		Cash Description	Debit	Credit	Acc DR/CR	t. No. 10 Baland
Date 2015			Debit	Credit		
			Debit	Credit		
	31		Debit	Credit		Balanc
2015	31 30	Description	Debit	Credit	DR/CR	Balano 2067
2015 Mar.		Description Balance		Credit	DR/CR DR	Balance 2067 3015
2015 Mar.	30	Description Balance April cash receipts			DR/CR DR DR DR	Balance 2067 3015 2192
2015 Mar.	30 30	Description Balance April cash receipts April cash payments		8226-	DR/CR DR DR DR DR DR	

This adjusted cash balance now agrees with the bank reconciliation.

Figure 7.4: Updated Cash Account in the General Ledger

Note that the balance of \$21,743 in the general ledger Cash account is the same as the adjusted book balance of \$21,743 on the bank reconciliation. Big Dog does not make any adjusting entries for the reconciling items on the bank side of the bank reconciliation since these will eventually clear the bank and appear on a later bank statement. Bank errors will be corrected by the bank.

#### **Debit and Credit Card Transactions**

Debit and credit cards are commonly accepted by companies when customers make purchases. Because the cash is efficiently and safely transferred directly into a company's bank account by the debit or credit card company, such transactions enhance internal control over cash. However, the seller is typically charged a fee for accepting debit and credit cards. For example, assume BDCC makes a \$1,000 sale to a customer who uses a credit card that charges BDCC a fee of 2%; the cost of the sale is \$750. BDCC would record:

	General Journal							
Date	Account/Explanation	PR	Debit	Credit				
	Cash		980					
	Credit Card Expense		20					
	Sales			1,000				
	To record sale and related credit card fee.							
	Cost of Goods Sold		750					
	Merchandise Inventory			750				
	To record cost of sales.							

The credit card fee is calculated as the \$1,000 sale  $\times 2\% =$  \$20. This means that BDCC collects net cash proceeds of \$980 (\$1,000 - \$20). The use of debit cards also involves fees and these would be journalized in the same manner.



An exploration is available on the Lyryx site. Log into your Lyryx course to run Bank Credit Cards.

## 7.4 Accounts Receivable

LO4 – Explain, calculate, and record estimated uncollectible accounts receivable and subsequent write-offs and recoveries. Recall from Chapter 5 that the revenue portion of the operating cycle, as copied in Figure 7.5, begins with a sale on credit and is completed with the collection of cash. Unfortunately, not all receivables are collected. This section discusses issues related to accounts receivable and their collection.

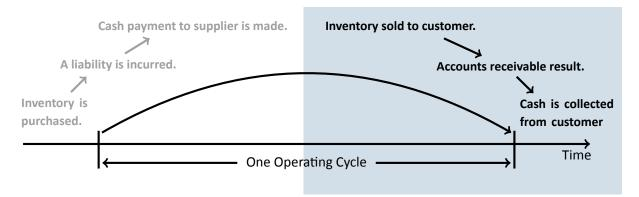


Figure 7.5: Revenue Portion of Operating Cycle



An exploration is available on the Lyryx site. Log into your Lyryx course to run Accounts Receivable Transactions.

### **Uncollectible Accounts Receivable**

Extending credit to customers results in increased sales and therefore profits. However, there is a risk that some accounts receivable will not be collected. A good internal control system is designed to minimize bad debt losses. One such control is to permit sales on account only to credit-worthy customers; this can be difficult to determine in advance. Companies with credit sales realize that some of these amounts may never be collected. **Uncollectible accounts**, commonly known as **bad debts**, are an expense associated with selling on credit.

Bad debt expenses must be matched to the credit sales of the same period. For example, assume BDCC recorded a \$1,000 credit sale to XYA Company in April, 2015. Assume further that in 2016 it was determined that the \$1,000 receivable from XYA Company would never be collected. The bad debt arising from the credit sale to XYA Company should be matched to the period in which the sale occurred, namely, April, 2015. But how can that be done if it is not known which receivables will become uncollectible? A means of estimating and recording the amount of sales that will not be collected in cash is needed. This is done by establishing a contra current asset account called **Allowance for Doubtful Accounts (AFDA)** in the general ledger to record estimated uncollectible receivables. This account is a contra account to accounts receivable and is disclosed on the balance sheet as shown below using assumed values.

Accounts receivable Less: Allowance for doubtful accounts <b>OR</b>	\$25,000 1,400	23,600
Accounts receivable (net of \$1,400 AFDA)		\$ 23,600

The Allowance for Doubtful Accounts contra account reduces accounts receivable to the amount that is expected to be collected — in this case, \$23,600.

#### **Estimating Uncollectible Accounts Receivable**

The AFDA account is used to reflect how much of the total Accounts Receivable is estimated to be uncollectible. To record estimated uncollectible accounts, the following adjusting entry is made.

General Journal				
Date	Account/Explanation	PR	Debit	Credit
	Bad Debts Expense Allowance for Doubtful Accounts To record the adjustment estimating un- collectible accounts receivable.		XXX	ххх

The bad debt expense is shown on the income statement. AFDA appears on the balance sheet and is subtracted from accounts receivable resulting in the estimated net realizable accounts receivable.

Two different methods can be used to estimate uncollectible accounts. One method focuses on estimating Bad Debt Expense on the income statement, while the other focuses on estimating the desired balance in AFDA on the balance sheet.

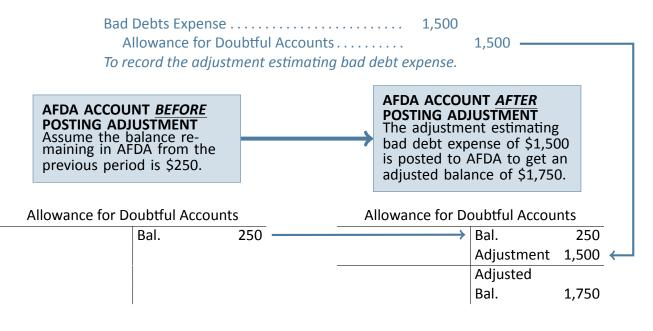
#### The Income Statement Method

The objective of the **income statement method** is to estimate bad debt expense based on credit sales. Bad debt expense is calculated by applying an estimated loss percentage to credit sales for the period. The percentage is typically based on actual losses experienced in prior years. For instance, a company may have the following history of uncollected sales on account:

		Amounts
	Credit	Not
Year	Sales	Collected
2012	\$150,000	\$1,000
2013	200,000	1,200
2014	250,000	800
	\$600,000	\$3,000

The average loss over these years is  $\frac{\$3,000}{\$600,000}$ , or  $\frac{1}{2}$  of 1%. If management anticipates that similar losses can be expected in 2015 and credit sales for 2015 amount to \$300,000, bad debts expense would be estimated as \$1,500 (\$300,000 x 0.005). Under the income statement method, the \$1,500 represents estimated bad debt expense and is recorded as:

This estimated bad debt expense is calculated without considering any existing balance in the AFDA account.





An exploration is available on the Lyryx site. Log into your Lyryx course to run Income Statement Method.

#### **The Balance Sheet Method**

Estimated uncollectible accounts can also be calculated by using the **balance sheet method** where a process called **aging of accounts receivable** is used. At the end of the period, the total of estimated uncollectible accounts is calculated by analyzing accounts receivable according to how long each account has been outstanding. An aging analysis approach assumes that the longer a receivable is outstanding, the less chance there is of collecting it. This process is illustrated in the following schedule.

Aging of Accounts Receivable
December 31, 2015

				Number of Days Past Due				
		Not Ye	: :					
Customer	Total	Due	1–30	31–60	61–90	91–120	0	ver 120
Bendix Inc.	\$ 1,000						\$	1,000
Devco Marketing Inc.	6,000		\$ 1,000	\$3 <i>,</i> 000	\$2 <i>,</i> 000			
Horngren Corp	4,000		2,000	1,000		\$ 1 <i>,</i> 000		
Perry Co. Ltd.	5,000		3,000	1,000		1,000		
Others	9,000		4,000			5 <i>,</i> 000		
Totals	\$25,000	\$ (	\$10,000	\$5,000	\$2,000	\$ 7 <i>,</i> 000	\$	1,000

In this example, accounts receivable total \$25,000 at the end of the period. These are classified

into six time periods: those receivables that are not yet due; 1–30 days past due; 31–60 days past due; 61–90 days past due; 91–120 days past due; and over 120 days past due.

Based on past experience, assume management estimates a bad debt percentage, or rate of uncollectibility, for each time period as follows:

Number of Days	Not Yet					
Outstanding	Due	1–30	31–60	61–90	91–120	Over 120
Rate of						
Uncollectibility	0.5%	1%	3%	5%	10%	40%

The calculation of expected uncollectible accounts receivable at December 31, 2015 would be as follows:

	Calculation of Uncollectible Amounts						
	Decembe	er 31, 2015					
		Estimated	Estimated				
Age	Accounts	Bad Debt	Uncollectible				
(days)	Receivable	Percentage	Amount				
1–30	\$10,000	1%	\$ 100				
31–60	5,000	3%	150				
61–90	2,000	5%	100				
91–120	7,000	10%	700				
Over 120	1,000	40%	400				
Totals	\$25 <i>,</i> 000		\$1,450				
The balance ing in the a \$250 from ous period.	account is the previ-	<ul> <li>The total uncollecti ables is \$</li> </ul>	estimated ble receiv- 1,450.				
ing in the a \$250 from ous period.	account is the previ-	ables is \$	estimated ble receiv- 1,450. for Doubtful				
ing in the a \$250 from ous period.	account is the previ- or Doubtful	ables is \$	1,450.				
ing in the a \$250 from ous period. Allowance fe	account is the previ- or Doubtful	ables is \$	1,450. for Doubtful				

A total of \$1,450 of accounts receivable is estimated to be uncollectible at December 31, 2015.

Under the balance sheet method, the estimated bad debt expense consists of the *difference* between the opening AFDA balance (\$250, as in the prior example) and the estimated uncollectible receivables (\$1,450) required at year-end. 274 Cash and Receivables

	\$1,200 mus recorded to account to	b bring the				
	Allowance	for Doubtful				
	Accounts			\$1,200 is the difference be-		
		Bal. 250		tween the \$250 unadjusted bal-		
		1,200←		ance and the required \$1,450 closing balance.		
		Bal. 1,450				
The adjustment is rec	orded by the	following jour	nal	entry:		
Bad Debts Expense 1,200						
Allowance for Doubtful Accounts 1,200						
To record the adjustment estimating bad debt expense.						

As an alternative to using an aging analysis to estimate uncollectible accounts, a simplified balance sheet method can be used. The **simplified balance sheet method** calculates the total estimated uncollectible accounts as a percentage of the outstanding accounts receivables balance. For example, assume an unadjusted balance in AFDA of \$250 as in the preceding example. Also assume the accounts receivable balance at the end of the period was \$25,000 as in the previous illustration. If it was estimated that 6% of these would be uncollectible based on historical data, the adjustment would be:

General Journal						
Date	Account/Explanation	PR	Debit	Credit		
	Bad Debts Expense Allowance for Doubtful Accounts To record the adjustment estimating bad debt expense.		1,250	1,250		

The total estimated uncollectible accounts was \$1,500 ( $$25,000 \times 0.06$ ). Given an unadjusted balance in AFDA of \$250, the adjustment to AFDA must be a credit of \$1,250 (\$1,500 - \$250).

Regardless of whether the income statement method or balance sheet method is used, the amount estimated as an allowance for doubtful accounts seldom agrees with the amounts that actually prove uncollectible. A credit balance remains in the allowance account if fewer bad debts occur during the year than are estimated. There is a debit balance in the allowance account if more bad debts occur during the year than are estimated. By monitoring the balance in the Allowance for Doubtful Accounts general ledger account at each year-end, though, management can determine whether the estimates of uncollectible amounts are accurate. If not, they can adjust these estimates going forward.



An exploration is available on the Lyryx site. Log into your Lyryx course to run Balance Sheet Method.

### Writing Off Accounts Receivable

When recording the adjusting entry to estimate uncollectible accounts receivable at the end of the period, it is not known which specific receivables will become uncollectible. When an account is determined to be uncollectible, it must be removed from the accounts receivable account. This process is known as a **write-off**. To demonstrate the write-off of an account receivable, assume that on January 15, 2016 the \$1,000 credit account for customer Bendix Inc. is identified as uncollectible because of the company's bankruptcy. The receivable is removed by:

General Journal					
Date	Account/Explanation	PR	Debit	Credit	
	AFDA		1,000	1,000	

The \$1,000 write-off reduces both the accounts receivable and AFDA accounts. The write-off does not affect net realizable accounts receivable as demonstrated below.

	Before		After
	Write-Off	Write-Off	Write-Off
Accounts receivable	\$25,000	Cr 1,000	\$24,000
Less: Allowance for doubtful accounts	1,450	Dr 1,000	450
Net accounts receivable	\$23,550		\$23,550

Additionally, a write-off does not affect bad debt expense. This can be a challenge to understand. To help clarify, recall that the adjusting entry to estimate uncollectibles was:

General Journal					
Date	Account/Explanation	PR	Debit	Credit	
	Bad Debts Expense AFDA To record the adjustment estimating bad debt expense.		XXX	ххх	

This adjustment was recorded because GAAP requires that the bad debt expense be matched to the period in which the sales occurred even though it is not known which receivables will become uncollectible. Later, when an uncollectible receivable is identified, it is written off as:

General Journal						
Date	Account/Explanation	PR	Debit	Credit		
	AFDA Accounts Receivable To record write-off of account receivable.		XXX	xxx		

Notice that the AFDA entries cancel each other out so that the net effect is a debit to bad debt expense and a credit to accounts receivable. The use of the AFDA contra account allows us to estimate uncollectible accounts in one period and record the write-off of bad receivables as they become known in a later period.

#### **Recovery of a Write-Off**

When Bendix Inc. went bankrupt, its debt to Big Dog Carworks Corp. was written off in anticipation that there would be no recovery of the amount owed. Assume that later, an announcement was made that 25% of amounts owed by Bendix would be paid. This new information indicates that BDCC will be able to recover a portion of the receivable previously written off. A recovery requires two journal entries. The first entry reinstates the amount *expected* to be collected by BDCC—\$250

(\$1,000 imes 25%) in this case and is recorded as:

General Journal					
Date	Account/Explanation	PR	Debit	Credit	
	Accounts Receivable – Bendix Inc AFDA To reverse write-off and reinstate col- lectible portion of account.		250	250	

This entry reverses the collectible part of the receivable previously written off. The effect of the reversal is shown below.

Accounts Receivable			Allowance for Doubtful Accounts					
Bal.	\$25,000						Bal.	1,450
		Write-off	1,000		Write-off	1,000		
Recovery	250						Recovery	250

The second entry records the collection of the reinstated amount as:

General Journal					
Date	Account/Explanation	PR	Debit	Credit	
	Cash		250		
	Accounts Receivable – Bendix Inc			250	
	To record recovery of collectible portion				
	of account previously written off.				

The various journal entries related to accounts receivable are summarized below.

Sale on account	Accounts Receivable Sales COGS Merchandise Inventory	XXX	XXX
Sale of account.	COGS Merchandise Inventory	XXX	XXX
Adjusting entry estimating uncollectible accounts.	Bad Debts ExpenseAFDA	XXX	XXX
Write-off of uncollectible account.	AFDA	XXX	xxx
Recovery of account previously written off.	Accounts Receivable	XXX	XXX
Accovery of account previously written on.	Cash Accounts Receivable	XXX	XXX

## 7.5 Short-Term Notes Receivable

LO5 – Explain and record a short-term notes receivable as well as calculate related interest. Short-term notes receivable are current assets, since they are due within the greater of 12 months or the business's operating cycle. A note receivable is a *promissory note*. A **promissory note** is a signed document where the **debtor**, the person who owes the money, promises to pay the *creditor* the *principal* and *interest* on the *due date*. The **principal** is the amount owed. The **creditor**, or **payee**, is the entity owed the principal and interest is the fee for using the principal and is calculated as: Principal  $\times$  Annual Interest Rate  $\times$  Time. The **time** or **term** of the note is the period from the *date of the note* to the due date. The **due date**, also known as the **maturity date**, is the date on which the principal and interest must be paid. The **date of the note** is the date the note begins accruing interest.

Short-term notes receivable can arise at the time of sale or when a customer's account receivable becomes overdue. To demonstrate the conversion of a customer's account to a short-term receivable, assume that BDCC's customer Bendix Inc. is unable to pay its \$5,000 account within the normal 30-day period. The receivable is converted to a 5%, 60-day note dated December 5, 2015 with the following entry:

#### 278 Cash and Receivables

General Journal				
Date	Account/Explanation	PR	Debit	Credit
Dec 5	Notes Receivable - Bendix		5,000	
	Accounts Receivable - Bendix			5,000
	To record the conversion of a customer's			
	account to a 5%, 60-day note dated De-			
	cember 5, 2015.			

The note is due on February 3, 2016 calculated as:-

Days in December	31
Less: December 5 date of the note	5
Subtotal number of days	26
Add: Days in January	31
Subtotal number of days	57
Add: Days in February to total 60 days	3←
Total term of the note in days	60

Assuming a December 31, year-end for BDCC, the adjusting entry to accrue interest on December 31 would be:

General Journal				
Date	Account/Explanation	PR	Debit	Credit
Dec 31	Interest Receivable		17.81	
	Interest Revenue			17.81
	To record the accrual of interest from De-			
	cember 5 to December 31.			

The interest of \$17.81 was calculated as:  $5,000 \times 5\% \times 26/365^2 = 17.80822$  rounded to \$17.81. All interest calculations in this textbook are rounded to two decimal places.

At maturity, February 3, 2016, BDCC collects the note plus interest and records:

General Journal					
Date	Account/Explanation	PR	Debit	Credit	
Feb 3	Cash Note Receivable - Bendix Interest Receivable Interest Revenue To record the collection of the principal		5,041.10	5,000.00 17.81 23.29	
	and interest.				

The total interest realized on the note was \$41.10 ( $5,000 \times 5\% \times 60/365 = $41.0959$  rounded to \$41.10). Part of the \$41.10 total interest revenue was realized in 2015 (\$17.81) and the rest in

<sup>&</sup>lt;sup>2</sup>When calculating interest based on days, use 365 days per year.

2016 (\$41.10 - \$17.81 = \$23.29). Therefore, care must be taken to correctly allocate the interest between periods. The total cash received by BDCC on February 3 was the sum of the principal and interest: \$5,000.00 + \$41.10 = \$5,041.10.

When the term of a note is expressed in months, the calculations are less complex. For example, assume that BDCC sold customer Woodlow a \$4,000 service on August 1, 2015. On that date, the customer signed a 4%, 3-month note. The term of the note is based on months and not days therefore the maturity date is October 31, 2015. BDCC would record the collection on October 31 as:

1	General Journal				
	Date	Account/Explanation	PR	Debit	Credit
	Oct 31	Cash		4,040	
		Note Receivable - Woodlow			4,000
		Interest Revenue			40
		To record the collection of the principal			
		and interest.			

The total interest realized on the note was \$40 ( $4,000 \times 4\% \times 3/12^3 = 40.00$ )



An exploration is available on the Lyryx site. Log into your Lyryx course to run Notes Receivable.

# 7.6 Appendix A: Ratio Analysis—Acid Test

LO6 – Explain and calculate the acid-test ratio. The **acid-test ratio**, also known as the **quick ratio**, is a liquidity ratio that is a strict measure of a business's availability of cash to pay current liabilities as they come due. It is considered a strict measure because it includes only *quick current assets*. **Quick current assets** are those current assets that are one step away from becoming cash. For example, accounts receivable are a quick current asset because collection of receivables results in cash. However, inventory is not a quick current asset because it is two steps from cash — it has to be sold which creates an account receivable and the receivable then has to be collected. Prepaids are not a quick current asset because the intent in holding prepaids is not to convert them into cash but, instead, to use them (e.g., prepaid insurance becomes insurance expense as it is used). Quick current assets include only cash, short-term investments, and receivables.

The acid-test ratio is calculated as:

Quick current assets ÷ Current liabilities

<sup>&</sup>lt;sup>3</sup>When calculating interest based on months, use 12 months per year.

		Acid-Test Ratios				
Year	Company A Company B Company C					
2014	0.56	1.3	8.6			
2015	0.72	1.2	8.7			

The acid-test ratios for three companies operating in a similar industry are shown below:

In 2014, Company A's acid-test ratio shows that it has only \$0.56 to cover each \$1.00 of current liabilities as they come due. Company A therefore has a liquidity issue. Although Company A's acid-test ratio is still unfavourable in 2015, the change is favourable because the liquidity improved. So a company can have an unfavourable acid-test ratio but show a favourable change.

Company B's 2014 acid-test shows that it has favourable liquidity: \$1.30 to cover each \$1.00 of current liabilities as they come due. However, the change from 2014 to 2015 shows a decrease in the acid-test ratio which is unfavourable although Company B's acid-test still shows favourable liquidity. So a company can have a favourable acid-test ratio but an unfavourable change.

Company C's 2014 acid-test ratio indicates that it has favourable liquidity: \$8.60 to cover each \$1.00 of current liabilities as they come due. However, this is actually unfavourable because a company can have an acid-test ratio that is too high. If the acid-test ratio is too high, it is a reflection that the company has idle assets. Idle assets do not typically generate the most optimum levels of revenue. Remember that the purpose of holding assets is to generate revenue. In 2015, Company C's acid-test ratio increased a bit and it is still excessive which is unfavourable. So the change was favourable but because the ratio is too high, it reflects an unfavourable liquidity position, though for different reasons than Company A.



An exploration is available on the Lyryx site. Log into your Lyryx course to run Using the Information - Acid-Test Ratio.

## 7.7 Appendix B: Ratio Analysis—Accounts Receivable Turnover

LO7 – Explain and calculate the accounts receivable turnover. The accounts receivable turnover not only measures the liquidity of receivables but also the efficiency of collection, referred to as turnover (i.e., accounts receivable *turnover* into cash). A low turnover indicates high levels of accounts receivable which has an unfavourable impact on liquidity since cash is tied up in receivables. A low turnover means management might need to review credit granting policies and/or strengthen collection efforts.

The accounts receivable turnover is calculated as:

Net credit sales (or revenues) ÷ Average net accounts receivable<sup>4</sup>

Average accounts receivable is calculated by taking the beginning of the period balance plus the end of the period balance and dividing the sum by two.

The accounts receivable turnover ratios for two companies operating in a similar industry are shown below:

	Accounts Rece	eceivable Turnover	
Year	Company A Company B		
2015	5.8	6.9	

Company B is more efficient at collecting receivables than is Company A. The higher the ratio, the more favourable.



An exploration is available on the Lyryx site. Log into your Lyryx course to run Accounts Receivable Turnover Ratio.

# **Summary of Chapter 7 Learning Objectives**

## LO1 – Define internal control and explain how it is applied to cash.

The purpose of internal controls is to safeguard the assets of a business. Since cash is a particularly vulnerable asset, policies and procedures specific to cash need to be implemented, such as the use of cheques and electronic funds transfer for payments, daily cash deposits into a financial institution, and the preparation of bank reconciliations.

## LO2 – Explain and journalize petty cash transactions.

A petty cash fund is used to pay small, irregular amounts for which issuing a cheque would be inefficient. A petty cash custodian administers the fund by obtaining a cheque from the cash payments clerk. The cheque is cashed and the coin and currency placed in a locked box. The petty cash custodian collects receipts and reimburses individuals for the related amounts. When the petty cash fund is replenished, the receipts are compiled and submitted for entry in the accounting records so that a replacement cheque can be issued and cashed.

<sup>&</sup>lt;sup>4</sup>Short-term notes receivable from customers would be included in this amount.

# LO3 – Explain the purpose of and prepare a bank reconciliation, and record related adjustments.

A bank reconciliation is a form of internal control that reconciles the bank statement balance to the general ledger cash account, also known as the book balance. Reconciling items that affect the bank statement balance are outstanding deposits, outstanding cheques, and bank errors. Reconciling items that affect the book balance are collections made by the bank on behalf of the company, NSF cheques, bank service charges, and errors. Once the book and bank statement balances are reconciled, an adjusting entry is prepared based on the reconciling items affecting the book balance.

# LO4 – Explain, calculate, and record estimated uncollectible accounts receivable and subsequent write-offs and recoveries.

Not all accounts receivable are collected, resulting in uncollectible accounts. Because it is not known which receivables will become uncollectible, the allowance approach is used to match the cost of estimated uncollectible accounts to the period in which the related revenue was generated. The adjusting entry to record estimated uncollectibles is a debit to Bad Debt Expense and a credit to Allowance for Doubtful Accounts (AFDA). The income statement method and the balance sheet method are two ways to estimate and apply the allowance approach. The income statement method calculates bad debt expense based on a percentage of credit sales while the balance sheet method calculates total estimated uncollectible accounts (aka the balance in AFDA) using an aging analysis. When receivables are identified as being uncollectible, they are written off. If write-offs subsequently become collectible, a recovery is recorded using two entries: by reversing the write-off (or the portion that is recoverable) and then journalizing the collection.

# LO5 – Explain and record a short-term notes receivable as well as calculate related interest.

A short-term notes receivable is a promissory note that bears an interest rate calculated over the term of the note. Short-term notes receivable are current assets that mature within 12 months from the date of issue or within a business's operating cycle, whichever is longer. Notes can be issued to a customer at the time of sale, or a note receivable can replace an overdue receivable.

## LO6 – Explain and calculate the acid-test ratio.

The acid-test ratio is a strict measure of liquidity. It is calculated as quick current assets divided by current liabilities. Quick assets include cash, short-term investments, and accounts receivable.

#### LO7 – Explain and calculate the accounts receivable turnover.

The accounts receivable turnover is a measure of liquidity and demonstrates how efficiently receivables are being collected. It is calculated as net sales divided by average accounts receivable. Average accounts receivable are the sum of the beginning accounts receivable, including shortterm notes receivable from customers, plus ending receivables, divided by two.

## **Discussion Questions**

- 1. What is internal control?
- 2. How does the preparation of a bank reconciliation strengthen the internal control of cash?
- 3. What are some reconciling items that appear in a bank reconciliation?
- 4. What are the steps in preparing a bank reconciliation?
- 5. What is an NSF cheque?
- 6. What is a petty cash system?
- 7. What is the difference between establishing and replenishing the petty cash fund?
- 8. How does use of allowance for doubtful accounts match expenses with revenue?
- 9. How does the income statement method calculate the estimated amount of uncollectible accounts?
- 10. What is an ageing schedule for bad debts, and how is it used in calculating the estimated amount of uncollectible accounts?
- 11. How are credit balances in accounts receivable reported on the financial statements?

## **Exercises**

# EXERCISE 7–1 (LO2) Watch video

The following transactions were made by Landers Corp. in March 2017.

Mar. 1	Established a petty cash fund of \$200		
12	Reimbursed the fund for the following:		
	Postage	\$10	
	Office supplies	50	
	Maintenance	35	
	Meals (selling expenses)	25	
		\$120	
18	Increased the fund by an addition	al \$200	
25	Reimbursed the fund for the follow	wing:	
	Office supplies	\$75	
	Delivery charges	30	
		\$105	
28	Reduced the amount of the fund t	to \$350.	

**Required**: Prepare journal entries to record the petty cash transactions.

#### EXERCISE 7–2 (LO3)

The following information pertains to Ferguson Corp. at December 31, 2016, its year-end:

Cash per company records			\$5,005
Cash per bank statement			7,000
Bank service charges not yet recorded in	company records		30
Note collected by bank not yet recorded	in company recor	ds:	
Amount of note receivable		\$1,300	
Amount of interest		25	1,325
Fluet inc. cheque deducted in error by b	ank		200
December cheques not yet paid by bank	in December:		
	#631	\$354	
	#642	746	
	#660	200	
	#661	300	1,600
December deposit recorded by the bank	January 3. 2017		700

**Required**: Prepare a bank reconciliation and all necessary adjusting entries at December 31, 2016.

The Cash general ledger account balance of Gladstone Ltd. was \$2,531 at March 31, 2018. On this same date, the bank statement had a balance of \$1,500. The following discrepancies were noted:

- **a.** A deposit of \$1,000 made on March 30, 2018 was not yet recorded by the bank on the March statement.
- **b.** A customer's cheque amounting to \$700 and deposited on March 15 was returned NSF with the bank statement.
- **c.** Cheque #4302 for office supplies expense, correctly made out for \$125 and cleared the bank for this amount, was recorded in the company records incorrectly as \$152.
- **d.** \$20 for March service charges were recorded on the bank statement but not in the company records.
- **e.** A cancelled cheque for \$250 belonging to Global Corp. but charged by the bank to Gladstone Ltd. was included with the cancelled cheques returned by the bank.
- f. There were \$622 of outstanding cheques at March 31.
- **g.** The bank collected a net amount of \$290: \$250 regarding a note receivable, interest revenue of \$50, and a \$10 service charge that also is not included in the company records.

**Required**: Prepare a bank reconciliation and record all necessary adjusting entries at March 31, 2018.

# EXERCISE 7–4 (LO4) Watch video

Sather Ltd. had the following unadjusted account balances at December 31, 2015 (assume normal account balances):

Accounts Receivable	\$147,000
Allowance for Doubtful Accounts	3,000
Sales	750,000

#### Required:

- **a.** Assume that Sather Ltd. estimated its uncollectible accounts at December 31, 2015 to be two per cent of sales.
  - i. Prepare the appropriate adjusting entry to record the estimated uncollectible accounts at December 31, 2015.

- ii. Calculate the balance in the Allowance for Doubtful Accounts account after posting the adjusting entry.
- **b.** Assume that Sather Ltd. estimated its uncollectible accounts at December 31, 2015 to be ten per cent of the unadjusted balance in accounts receivable.
  - i. Prepare the appropriate adjusting entry to record the estimated uncollectible accounts at December 31, 2015.
  - ii. Calculate the balance in the Allowance for Doubtful Accounts account after posting the adjusting entry.
- **c.** Why is there a difference in the calculated estimates of doubtful accounts in parts (a) and (b)?
- d. Which calculation provides better matching: that made in part (a) or in part (b)? Why?

#### EXERCISE 7–5 (LO4)

The following information is taken from the records of Salzl Corp. at its December 31 year-end:

	2019	2020
Accounts written off		
During 2019	\$2,400	
During 2020		\$1,000
Recovery of accounts written off		
Recovered in 2020		300
Allowance for doubtful accounts		
(adjusted balance)		
At December 31, 2018	8,000	
At December 31, 2019	9,000	

Salzl had always estimated its uncollectible accounts at two per cent of sales. However, because of large discrepancies between the estimated and actual amounts, Hilroy decided to estimate its December 31, 2020 uncollectible accounts by preparing an ageing of its accounts receivable. An amount of \$10,000 was considered uncollectible at December 31, 2020.

#### Required:

- **a.** Calculate the amount of bad debt expense for 2019.
- b. What adjusting entry was recorded at December 31, 2019 to account for bad debts?
- c. Calculate the amount of bad debt expense for 2020.

d. What adjusting entry was recorded at December 31, 2020 to account for bad debts?

# EXERCISE 7–6 (LO5) Watch video

Following are notes receivable transactions of Vilco Inc. whose year-end is March 31:

- Mar. 1 Accepted a \$40,000, 90-day, 3% note receivable dated today in granting a time extension to West Corp. on its past-due accounts receivable.
- Mar. 31 Made an adjusting entry to record the accrued interest on West Corp.'s note receivable.
- May 30 Received West Corp.'s payment for the principal and interest on the note receivable dated March 1.
- Jun. 15 Accepted a \$50,000, 45-day, 3% note receivable dated today in granting a time extension to Jill Monte on her past-due accounts receivable.
- ??? Received Jill Monte's payment for the principal and interest on her note dated June 15.

#### Required:

- **a.** Prepare journal entries to record Vilco Inc.'s transactions (round all calculations to two decimal places).
- **b.** Assume instead that on May 30 West Corp. dishonoured (did not pay) its note when presented for payment. How would Vilco Inc. record this transaction on May 30?

#### EXERCISE 7–7 (LO6,7)

The following comparative information is taken from the records of Salzl Corp. at its December 31 year-ends from 2016 to 2018:

	2018	2017	2016
Cash	\$42,000	\$30,000	\$21,000
Accounts receivable	25,000	20,000	14,000
Merchandise inventory	36,000	25,000	17,500
Prepaid insurance	6,000	4,000	2,800
Plant and equipment	160,000	160,000	112,000
Accumulated depreciation – plant and equipment	68,000	54,000	37,800
Accounts payable	14,000	12,000	8,400
Salaries payable	9,000	8,000	5,600
Income tax payable	11,000	9,000	6,300
Bank loan, due in 3 months	17,000	0	0
Bank loan, due in 24 months	48,000	0	0
Share capital	50,000	50,000	35,000
Retained earnings	15,000	12,000	8,400
Dividends	15,000	15,000	10,500
Sales	375,000	367,000	256,900
Cost of goods sold	190,000	152,000	106,400
Operating expenses	120,000	96,000	67,200
Income tax expense	13,000	10,000	7,000

#### Required:

- **a.** Calculate the acid-test and accounts receivable turnover ratios for each of 2017 and 2018 (round final calculations to two decimal places).
- **b.** Was the change in each ratio from 2017 to 2018 favourable or unfavourable? Explain.

## **Problems**

#### PROBLEM 7–1 (LO3)

The reconciliation of the cash balance per bank statement with the balance in the Cash account in the general ledger usually results in one of five types of adjustments. These are

- a. Additions to the reported general ledger cash balance.
- b. Deductions from the reported general ledger cash balance.
- c. Additions to the reported cash balance per the bank statement.
- d. Deductions from the reported cash balance per the bank statement.

e. Information that has no effect on the current reconciliation.

**Required**: Using the above letters a to e from the list, indicate the appropriate adjustment for each of the following items that apply to Goertzen Ltd. for December, 2019:

The company has received a \$3,000 loan from the bank that was deposited
 into its bank account but was not recorded in the company records.
A \$250 cheque was not returned with the bank statement though it was
 paid by the bank.
Cheques amounting to \$4,290 shown as outstanding on the November
 reconciliation still have not been returned by the bank.
A collection of a note receivable for \$1,000 made by the bank has not been
 previously reported to Goertzen. This includes interest earned of \$50.
The bank has erroneously charged Goertzen with a \$1,100 cheque, which
 should have been charged to Gagetown Ltd.
A \$350 cheque made out by Fynn Company and deposited by Goertzen has
 been returned by the bank marked NSF; this is the first knowledge
Goertzen has of this action.
An \$840 cheque from customer Abe Dobbs was incorrectly recorded as
\$730 in the company records.
 A \$600 bank deposit of December 31 does not appear on the bank
statement.
 Bank service charges amounting to \$75 were deducted from the bank
statement but not yet from the company records.

#### PROBLEM 7–2 (LO2) Petty Cash

As of August 1, 2017, Bolchuk Buildings Ltd. decided that establishing a petty cash fund would be more efficient way to handle small day-to-day reimbursements. Below is a list of transactions during August:

# August 2 Prepared and cashed a \$500 cheque to establish the petty cash fund for the first time.

- 3 Purchased some office supplies for \$35.00 for immediate use.
- 4 Paid \$20.00 for delivery charges for some merchandise inventory purchased from a supplier, fob shipping point.
- 6 Reimbursed an employee \$139.60 for travel expenses to attend an out of town meeting.
- 8 Paid a delivery charge of \$32.00 regarding a sale to a customer.
- 10 Purchased a birthday cake for all the employees having a birthday in August as part of their employee recognition program. Cost was \$80.00.
- 14 Paid \$145.00 for postage to cover postage needs for the next 6 months.

- 15 Checked the petty cash and realized that it needed to be replenished so a cheque was issued to replenish the fund and increase it to \$800.00. Petty cash currency was counted and totalled \$50.00.
- 17 Reimbursed an employee \$75.80 for company-related travel expenses.
- 20 Purchased shop supplies for \$300.00 to replenish shop inventory.
- 24 Paid \$56.00 to a courier company to deliver documents to a customer.
- 28 Paid \$345.00 to repair a broken window.
- 31 Cheque issued to replenish petty cash. Petty cash was counted and totalled \$20.00.

**Required**: Prepare journal entries with dates as needed to record the items above.

#### PROBLEM 7–3 (LO3) Bank Reconciliation

It was time for Trevrini Co. to complete its bank reconciliation for November 30, 2017. Below is information that may relate to the task:

- 1. The cash balance as at November 30, 2017 was a debit balance of \$23,500. The ending balance shown on the bank statement was \$30,000.
- 2. Cheques that were outstanding at November 30 were:

Chq 236	\$230
Chq 240	15

- 3. It was noted that Cheque 230 was recorded as \$50 in the accounting records but was posted by the bank as \$55 in error.
- 4. The bank statement showed a deposit of \$180 for a \$200 non-interest bearing note that the bank had collected on behalf of the company, net of the \$20 bank service charge for collection of the note. This was not yet recorded in the company's books.
- 5. The bank statement showed a deduction of \$1,500 for a cheque from a customer for payment on account returned NSF. Included in this charge was a \$25 NSF charge.
- 6. The bank statement also showed a deduction of bank service charge fees of \$18.
- 7. A deposit recorded by the company for \$4,500 did not yet appear in the bank statement.

#### Required:

1. Prepare a bank reconciliation for the company as at November 30, 2017.

2. Prepare any necessary journal entries as a result of the bank reconciliation.

#### PROBLEM 7–4 (LO4)

Tarpon Inc. made \$1,000,000 in sales during 2018. Thirty per cent of these were cash sales. During 2018, \$25,000 of accounts receivable were written off as being uncollectible. In addition, \$15,000 of the accounts that were written off in 2017 were unexpectedly collected in 2018. The December 31, 2017 adjusted balance in AFDA was a credit of \$15,000. At its December 31, 2018 year-end, Tarpon had the following accounts receivable:

	Accounts
Age (days)	Receivable
1-30	\$100,000
31-60	50,000
61-90	25,000
91-120	60,000
Over 120	15,000
Total	\$250,000

#### Required:

- 1. Prepare journal entries to record the following 2018 transactions:
  - (a) The write-off of \$25,000.
  - (b) The recovery of \$15,000.
- 2. Calculate the unadjusted balance in AFDA at December 31, 2018.
- 3. Prepare the adjusting entry required at December 31, 2018 for each of the following scenarios:
  - (a) Bad debts at December 31, 2018 is based on three per cent of credit sales.
  - (b) Estimated uncollectible accounts at December 31, 2018 is estimated at five per cent of accounts receivable.
  - (c) Estimated uncollectible accounts at December 31, 2018 is calculated using the following aging analysis:

292 Cash and Receivables

	Estimated
	Loss
Age (days)	Percentage
2015-01-30	2%
31-60	4%
61-90	5%
91-120	10%
Over 120	50%

4. Calculate the December 31, 2018 adjusted balance in AFDA based on the adjustments prepared in 3(a), 3(b), and 3(c) above.

#### PROBLEM 7–5 (LO4) Recording Accounts Receivable Related Entries

Ripter Co. Ltd. began operations on January 1, 2017. It had the following transactions during 2017, 2018, and 2019.

Dec 31, 2017	Estimated uncollectible accounts as \$5,000 (calculated as 2% of sales)
Apr 15, 2018	Wrote off the balance of Coulter, \$700
Aug 8, 2018	Wrote off \$3,000 of miscellaneous customer accounts as uncollectible
Dec 31, 2018	Estimated uncollectible accounts as \$4,000 (1.5% of sales)
Mar 6, 2019	Recovered \$200 from Coulter, whose account was written off in 2018; no further
	recoveries are expected
Sep 4, 2019	Wrote off as uncollectible \$4,000 of miscellaneous customer accounts
Dec 31, 2019	Estimated uncollectible accounts as \$4,500 (1.5% of sales).

#### Required:

- 1. Prepare journal entries to record the above transactions.
- 2. Assume that management is considering a switch to the balance sheet method of calculating the allowance for doubtful accounts. Under this method, the allowance at the end of 2019 is estimated to be \$2,000. Comment on the discrepancy between the two methods of estimating allowance for doubtful accounts.

#### PROBLEM 7–6 (LO4) Recording Accounts Receivable Adjusting Entries

The following balances are taken from the unadjusted trial balance of Cormrand Inc. at its yearend, December 31, 2016:

	Account Balances	
	Debit	Credit
Accounts Receivable	\$100,000	
Allowance for Doubtful Accounts	1,800	
Sales (all on credit)	750,000	
Sales Returns and Allowances		\$22,000

The balance of a customer's account in the amount of \$1,000 is over 90 days past due and management has decided to write this account off.

#### Required:

- 1. Record the write-off of the uncollectible account.
- 2. Record the adjusting entry if the bad debts are estimated to be 2% of sales.
- 3. Record the adjusting entry if instead, the bad debts are estimated to be 4% of the adjusted accounts receivable balance as at December 31, 2016.
- 4. Show how Accounts Receivable and the Allowance for Doubtful Accounts would appear on the December 31, 2011, balance sheet for parts (1) and (2).

#### PROBLEM 7–7 (LO5) Recording Short-term Notes Receivables Transactions

Below are transactions for Regal Co.:

#### 2016

- Dec 12 Accepted a \$20,500, 30-day, 5% note dated this date from a customer in exchange for their past-due accounts receivable amount owing.
- Dec 31 Made an adjusting entry to record the accrued interest on the Dec 12 note.
- Dec 31 Closed the Interest Revenue account as part of the closing process at year-end.

#### 2017

- Jan 12 Received payment for the principal and interest on the note dated December 12.
- Jan 14 Accepted a \$12,000, 6%, 60-day note dated this date for a sale to a customer with a higher credit risk. Cost of goods was \$7,500.
- Jan 31 Made adjusting entries to record the accrued interest for January, 2017 for all outstanding notes receivable.
- Feb 10 Accepted a \$6,600, 90-day, 9% note receivable dated this day in exchange for his pastdue account.
- Feb 28 Made adjusting entries to record the accrued interest for January, 2017 regarding any outstanding notes receivable.
- ? Received payment for the principal and interest on the note dated January 14.

#### Required:

- 1. Prepare the journal entries for the transactions above. Determine the maturity date of the January 14 note required for the journal entry. Round interest amounts to the nearest whole dollar for simplicity.
- 2. Determine the maturity date of the February 10 note.

PROBLEM 7–8	(LO5)	Notes Receivables
-------------	-------	-------------------

	Note Date	Face Value	Note Term	Interest Rate	Maturity Date	Accrued Interest
						Dec 31, 2016
a)	Jan 1, 2017	\$260,000	180 days	4.0%		
b)	Jan 15, 2017	180,000	3 months	5.0%		
c)	Jun 21, 2017	40,000	45 days	5.5%		
d)	Dec 1, 2017	60,000	4 months	6.5%		

#### Required:

- 1. Determine the maturity date for each note.
- 2. For each note, calculate the total amount of accrued interest from the note date to December 31, 2017 (the company year-end). Round interest to the nearest whole dollar.
- 3. What is the amount that would be collected for each note, assuming that both interest and principal are collected at maturity?

#### PROBLEM 7–9 (LO6) Ratio Calculations

The following information was taken from the December 31, 2017, financial statements of Stonehedge Cutters Ltd.:

	2017	2016
Sales	\$250,000	\$162,000
Sales discounts	52,000	2,300
Sales allowances	5,000	500
Accounts receivable	53,000	22,000

Required:

- 1. Calculate the accounts receivable turnover for 2017. Round answer to two decimal places.
- 2. If the ratio was 5.25 from 2016, has the company become more efficient or not?

**Chapter 8** 

Long-lived assets or property, plant, and equipment (PPE) assets are used in the normal operating activities of the business and are expected to provide benefits for a period in excess of one year. Long-lived assets covered in this chapter consist of three types: property, plant, and equipment (PPE), intangible assets, and goodwill. Also discussed are *depreciation* and *amortization*, techniques to allocate the cost of most long-lived assets over their estimated useful lives.

## **Chapter 8 Learning Objectives**

LO1 – Describe how the cost of property, plant, and equipment (PPE) is determined, and calculate PPE.

LO2 – Explain, calculate, and record depreciation using the units-of-production, straight-line, and double-declining balance methods.

LO3 – Explain, calculate, and record depreciation for partial years.

LO4 – Explain, calculate, and record revised depreciation for subsequent capital expenditures.

LO5 – Explain, calculate, and record the impairment of long-lived assets.

LO6 – Account for the derecognition of PPE assets.

LO7 – Explain and record the acquisition and amortization of intangible assets.

LO8 – Explain goodwill and identify where on the balance sheet it is reported.

LO9 – Describe the disclosure requirements for long-lived assets in the notes to the financial statements.

## **Concept Self-Check**

Use the following as a self-check while working through Chapter 8.

- 1. What is the distinction between capital expenditures and revenue expenditures?
- 2. How do generally accepted accounting principles prescribe what amount should be capitalized?

- 3. How is partial period depreciation recorded?
- 4. What is the formula for calculating revised depreciation?
- 5. What is the difference between a tangible and intangible long-lived asset?
- 6. What different methods can be used to calculate depreciation for property, plant, and equipment?
- 7. How are disposals of property, plant, and equipment recorded in the accounting records?
- 8. How is the impairment of a long-lived asset accounted for?
- 9. How are intangible assets amortized?
- 10. What is goodwill and what is its accounting treatment?

**NOTE:** The purpose of these questions is to prepare you for the concepts introduced in the chapter. Your goal should be to answer each of these questions as you read through the chapter. If, when you complete the chapter, you are unable to answer one or more the Concept Self-Check questions, go back through the content to find the answer(s). Solutions are not provided to these questions.

# 8.1 Establishing the Cost of Property, Plant, and Equipment (PPE)

LO1 – Describe how the cost of property, plant, and equipment (PPE) is determined, and calculate PPE. Property, plant, and equipment (PPE) are *tangible* long-lived assets that are acquired for the purpose of generating revenue either directly or indirectly. They are held for use in the production or supply of goods and services, have been acquired for use on a continuing basis, and are not intended for sale in the ordinary course of business. Because PPE assets are long-lived or have a life greater than one year, they are non-current in nature, also known as long-term assets. Examples of PPE assets include land, office and manufacturing buildings, production machinery, trucks, ships or aircraft used to deliver goods or transport passengers, salespersons' automobiles owned by a company, or a farmer's production machinery like tractors and field equipment. PPE assets are **tangible assets** because they can be physically touched. There are other types of non-current assets that are *intangible* – existing only as legal concepts – like copyrights and patents. These will be discussed later in this chapter.

## **Capital Expenditures**

Any cash disbursement is referred to as an **expenditure**. A **capital expenditure** results in the acquisition of a non-current asset, including any additional costs involved in preparing the asset for its intended use. Examples of various costs that may be incurred to prepare PPE for use are listed below.

		Capital Expenditures	
	Land	Building	Equipment
(	Purchase price	Purchase price	Invoice cost
Costs to Acquire PPE	Commission to real	Commission to real	Transportation
COSIS TO ACQUITE FFE	estate agent	estate agent	Insurance (during
l	Legal fees	Legal fees	transportation)
Costs to Pre- pare PPE for Use	Costs of draining, clearing, and landscaping; demolition Assessments for streets and sewage system	Repair and remodelling costs before use Payments to tenants for premature termination of lease	Assembly Installation (including wages paid to company employees) Special floor foundations or supports Wiring Inspection Test run costs

To demonstrate, assume that equipment is purchased for \$20,000. Additional costs include transportation costs \$500, installation costs \$1,000, construction costs for a cement foundation \$2,500, and test run(s) costs to debug the equipment \$2,000. The total capitalized cost of the asset to put it into use is \$26,000.

Determining whether an outlay is a capital expenditure or a *revenue expenditure* is a matter of judgment. A **revenue expenditure** does not have a future benefit beyond one year. The concept of materiality enters into the distinction between capital and revenue expenditures. As a matter of expediency, an expenditure of \$20 that has all the characteristics of a capital expenditure would probably be expensed rather than capitalized, because the time and effort required by accounting staff to capitalize and then depreciate the item over its estimated useful life is so much greater than the benefits derived from doing so. Capitalization policies are established by many companies to resolve the problem of distinguishing between capital and revenue expenditures equal to or greater than \$1,000 will capitalized, while all capital expenditures under \$1,000 will be expensed when incurred. Another company may have a capitalization policy limit of \$500. Additionally, a company may have a different capitalization policy limit of \$200 while the limit might be \$1,000 for furniture.

Not all asset-related expenditures incurred after the purchase of an asset are capitalized. An expenditure made to maintain PPE in satisfactory working order is a revenue expenditure and recorded as a debit to an expense account. Examples of these expenditures include: (a) the cost of replacing small parts of an asset that normally wear out (in the case of a truck, for example: new tires, new muffler, new battery); (b) continuing expenditures for maintaining the asset in

good working order (for example, oil changes, antifreeze, transmission fluid changes); and (c) costs of renewing structural parts of an asset (for example, repairs of collision damage, repair or replacement of rusted parts).

Although some expenditures for repair and maintenance may benefit more than one accounting period, they may not be material in amount or they may have uncertain future benefits. They are therefore treated as expenses. These three criteria must all be met for an expenditure to be considered capital in nature.

- 1. Will it benefit more than one accounting period?
- 2. Will it enhance the service potential of the asset, or make it more valuable or more adaptable?
- 3. Is the dollar amount material?

Regardless of when an expenditure is incurred, if it meets the three criteria above it will always be a capital expenditure and debited to the appropriate asset account. If the expenditure does not meet all three criteria, then it is a revenue expenditure and is expensed.



An exploration is available on the Lyryx site. Log into your Lyryx course to run Revenue and Capital Expenditures.

#### Land

The purchase of land is a capital expenditure when land is used in the operation of a business. In addition to the costs listed in the schedule above, the cost of land should be increased by the cost of removing any unwanted structures on it. This cost is reduced by the proceeds, if any, obtained from the sale of the scrap. For example, assume that the purchase price of land is \$100,000 before an additional \$15,000 cost to raze an old building: \$1,000 is expected to be received for salvaged materials. The cost of the land is \$114,000 (\$100,000 + \$15,000 - \$1,000).

Frequently, land and useful buildings are purchased for a *lump sum*. That is, one price is negotiated for their entire purchase. A lump sum purchase price must be apportioned between the PPE assets acquired on the basis of their respective market values, perhaps established by a municipal assessment or a professional land appraiser. Assume that a lump sum of \$150,000 cash is paid for land and a building, and that the land is appraised at 25% of the total purchase price. The Land account would be debited for \$37,500 (\$150,000 x 25%) and the Building account would be debited for \$112,500 (\$150,000 x 75% = \$112,500 or \$150,000 - \$37,500 = \$112,500) as shown in the following journal entry.

8.1. Establishing the Cost of Property, Plant, and Equipment (PPE) = 301

	General Journal					
Date	Account/Explanation	PR	Debit	Credit		
	Land		37,500			
	Building		112,500			
	Cash			150,000		
	To record the purchase of land and build-					
	ing for a lump sum of \$150,000; \$150,000					
	x 25% = \$37,500; \$150,000 x 75% =					
	\$112,500.					



An exploration is available on the Lyryx site. Log into your Lyryx course to run Lump Sum Purchases.

#### **Building and Equipment**

When a capital asset is purchased, its cost includes the purchase price plus all costs to prepare the asset for its intended use. However, a company may construct its own building or equipment. In the case of a building, for example, costs include those incurred for excavation, building permits, insurance and property taxes during construction, engineering fees, the cost of labour incurred by having company employees supervise and work on the construction of the building, and the cost of any interest incurred to finance the construction during the construction period.



An exploration is available on the Lyryx site. Log into your Lyryx course to run Cost of Property, Plant and Equipment (PPE).

#### Property, Plant, and Equipment (PPE) Subsidiary Ledger

The accounts receivable and accounts payable subsidiary ledgers (more commonly referred to as subledgers) were introduced in Chapter 5 and the merchandise inventory subledger was introduced in Chapter 6. To review, a subledger lists individual accounts that fall under a common account, also known as the controlling account. For example, the accounts receivable controlling account for ABC Inc. shows a balance of \$4,000 on the December 31, 2015 balance sheet. The accounts receivable subledger shows that the \$4,000 is made up of three receivables: \$800 for Ducker Inc.; \$2,200 for Zest Inc.; and \$1,000 for Frank Corporation. Since the controlling account is a summary of the subledger, their balances must be identical. Subledgers allow details to be maintained in a separate record.

In a PPE subledger, an account would exist for each piece of land, each piece of machinery, each vehicle, and so on. The subledger account would include information regarding the date of purchase, cost, residual value, estimated useful life, depreciation, and other relevant information.



An exploration is available on the Lyryx site. Log into your Lyryx course to run Preparing the PPE Section of a Balance Sheet.

# 8.2 Depreciation

LO2 – Explain, calculate, and record depreciation using the units-ofproduction, straight-line, and doubledeclining balance methods. The role of **depreciation** is to allocate the cost of a PPE asset (except land) over the accounting periods expected to receive benefits from its use. Depreciation begins when the asset is in the location and condition necessary for it to be put to use. Depreciation continues even if the asset becomes idle or is retired from use, unless it is fully depreciated. Land is not depreciated, as it is assumed to have an unlimited life.

Depreciation is an application of the matching principle.

According to generally accepted accounting principles, a company should select a method of depreciation that represents the way in which the asset's future economic benefits are estimated to be used up.

There are many different ways to calculate depreciation. The most frequently used methods are usage-based and time-based. Regardless of depreciation method, there are three factors necessary to calculate depreciation:

- cost of the asset
- residual value
- estimated useful life or productive output.

**Residual value** is the estimated worth of the asset at the end of its estimated useful life.

**Useful life** is the length of time that a long-lived asset is estimated to be of benefit *to the current owner*. This is not necessarily the same as the asset's economic life. If a company has a policy of replacing its delivery truck every two years, its useful life is two years even though it may be used by the next owner for several more years.

**Productive output** is the amount of goods or services expected to be provided. For example, it may be measured in units of output, hours used, or kilometres driven.

## **Usage-Based Depreciation Method – Units-of-Production**

Usage-based depreciation methods, such as the Units-of-Production Method, are used when the output of an asset varies from period to period.

Usage methods assume that the asset will contribute to the earning of revenues in relation to the amount of output during the accounting period. Therefore, the depreciation expense will vary from year to year. To demonstrate, assume that Big Dog Carworks Corp. purchased a \$20,000 piece of equipment on January 1, 2015 with a \$2,000 residual value and estimated productive life of 10,000 units. If 1,500 units were produced during 2015, the depreciation expense for the year ended December 31, 2015 would be calculated using the following formula:

$\frac{\text{Cost} - \text{Residual value}}{\text{Estimated units of output}} =$		Depreciation × Number of units per unit × produced		Depreciation expense		
${\$20,000 - \$2,000 \over 10,000 \text{ units}} =$	\$1.80 de pe	preciation unit	×	1,500 units produced	=	\$2,700 depreciation expense for 2015

The following adjusting entry would be made on December 31, 2015:

General Journal					
Date	Account/Explanation	PR	Debit	Credit	
Dec 31	Depreciation Expense		2,700		
	Accumulated Depreciation			2,700	
	To record depreciation expense using the				
	Units-of-Production method; (\$20,000				
	- \$2,000)/10,000 units = \$1.80/unit;				
	\$1.80/unit x 1,500 units = \$2,700.				

The **carrying amount** or **net book value** of the asset (cost less accumulated depreciation) on the December 31, 2015 balance sheet would be \$17,300 (\$20,000 - 2,700).

Note that the residual value is only used to calculate depreciation expense. It is not recorded in the accounts of the company or included as part of the carrying amount (net book value) on the balance sheet.

If 2,000 units were produced during 2016, depreciation expense for that year would be \$3,600 (\$1.80 per unit  $\times$  2,000 units). At December 31, 2016, the following adjusting entry would be recorded:

General Journal					
Date	Account/Explanation	PR	Debit	Credit	
Dec 31	Depreciation Expense		3,600		
	Accumulated Depreciation			3,600	
	To record depreciation expense using the				
	Units-of-Production method; (\$20,000				
	- \$2,000)/10,000 units = \$1.80/unit;				
	\$1.80/unit x 2,000 units = \$3,600.				

The carrying amount (or net book value) at December 31, 2016 would be \$13,700 (\$20,000 - 2,700 - 3,600). If the equipment produces 1,000 units in 2017, 2,500 units in 2018, and 3,000 units in 2019, depreciation expense and carrying amounts would be as follows each year:

(a)	(b)	(c)	(d)	(e)	(f)
					Carrying
					amount at
	Carrying				end of
	amount at	Usage		Dep'n	year
Year	start of year	(units)	Rate	expense	(b) – (e)
2015	\$20,000	1,500	\$1.80	\$2,700	\$17,300
2016	17,300	2,000	1.80	3,600	13,700
2017	13,700	1,000	1.80	1,800	11,900
2018	11,900	2,500	1.80	4,500	7,400
2019	7,400	3,000	1.80	5 <i>,</i> 400	2,000
		10,000		\$18,000	

If the equipment produces exactly 10,000 units over its useful life and is then retired, depreciation expense over all years will total \$18,000 (10,000  $\times$  \$1.80) and the carrying amount will equal residual value of \$2,000.

It is unlikely that the equipment will produce exactly 10,000 units over its useful life. Assume instead that 4,800 units were produced in 2019. Depreciation expense and carrying amounts would be as follows each year:

(a)	(b)	(c)	(d)	(e)	(f) Carrying	
					amount at	
	Carrying				end of	
	amount at	Usage		Dep'n	year	
Year	start of year	(units)	Rate	expense	(b) – (e)	Commisso
2015	\$20,000	1,500	\$1.80	\$2,700	\$17,300	Carrying
2016	17,300	2,000	1.80	3,600	13,700	amount
2017	13,700	1,000	1.80	1,800	11,900	(or net
2018	11,900	2,500	1.80	4,500	7,400	book
2019	7,400	4,800	1.80	5,400	2,000←	value)
		11,800		\$18,000	l	cannot be less
			6 00403	K do croi		than

residual

value

Notice that the depreciation expense for 2019 is <u>not</u> \$8,640 (calculated as the 4,800 units x \$1.80/unit = \$8,640). The depreciation expense for 2019 cannot exceed \$5,400 because the remaining carrying amount must be equal to or greater than the residual value. In other words, the **maximum allowable accumulated depreciation** cannot exceed cost less residual. A PPE asset cannot be depreciation below its residual value.



An exploration is available on the Lyryx site. Log into your Lyryx course to run Units-of-Production Method.

## **Time-Based Depreciation Method - Straight-Line**

The **straight-line method of depreciation** – introduced in Chapter 3 – assumes that the asset will contribute to the earning of revenues equally each time period. Therefore, equal amounts of depreciation are recorded during each year of the asset's useful life. Straight-line depreciation is based on time – the asset's estimated useful life.

Straight-line depreciation is calculated as:

 $\frac{\text{Cost} - \text{Estimated residual value}}{\text{Estimated useful life in years}} = \text{Depreciation expense/year}$ 

To demonstrate, assume the same \$20,000 piece of equipment used earlier, with an estimated useful life of five years and an estimated residual value of \$2,000. Straight-line depreciation would be \$3,600 per year calculated as:

$$rac{20,000-22,000}{5 ext{ years}}=3,600$$
 depreciation expense/year

Over the five-year useful life of the equipment, depreciation expense and carrying amounts will be as follows:

(a)	(b)	(c)	(d)
			Carrying
			amount at
	Carrying		end of
	amount at	Dep'n	year
Year	start of year	expense	(b) — (c)
2015	\$20,000	\$3,600	\$16,400
2016	16,400	3,600	12,800
2017	12,800	3,600	9,200
2018	9,200	3,600	5,600
2019	5,600	3,600	2,000
		\$18,000	

The carrying amount at December 31, 2019 will be the residual value of \$2,000 (\$20,000 – 18,000).

Under the straight-line method, depreciation expense for each accounting period remains the same dollar amount over the useful life of the asset.



An exploration is available on the Lyryx site. Log into your Lyryx course to run Straight-Line Method.

## Accelerated Time-Based Depreciation Method – Double-Declining Balance (DDB)

An **accelerated depreciation** method assumes that a plant and equipment asset will contribute more to the earning of revenues in the earlier stages of its useful life than in the later stages. This means that more depreciation is recorded in earlier years with the depreciation expense decreasing each year. This approach is most appropriate where assets experience a high degree of obsolescence (such as computers) or where the value of the asset is highest in the first year when it is new and efficient and declines significantly each year as it is used and becomes worn (such as equipment).

Under an accelerated depreciation method, depreciation expense decreases each year over the useful life of the asset.

One type of accelerated depreciation is the **double-declining balance (DDB)** method. It is calculated as:

Carrying Amount (or Net Book Value)  $\times$  (2/n)

where n = estimated useful life. 2/n is the rate of depreciation and it remains constant over the asset's estimated useful life (unless there is a change in the useful life which is discussed in a later section of this chapter). The DDB rate of depreciation can also be described as twice the straight-line rate. For example, if the straight-line rate of depreciation is 15%, the DDB rate will be 30% (calculated as  $2 \times 15\%$ ).

To demonstrate DDB depreciation calculations, assume the same \$20,000 equipment with an estimated useful life of five years. The DDB rate of depreciation is calculated as 2/n = 2/5 = 0.40 or 40%. Alternatively, given that we know the straight-line rate is 20%, doubling it is 40%.

The declining balance rate is applied to the carrying amount of the asset *without regard to resid-ual value*. Regardless of which depreciation method is used, remember that the asset cannot be depreciated below its carrying amount (or net book value) which in this case is \$2,000. The DDB depreciation for the five years of the asset's useful life follows.

(a)	(b)	(c)	(d)	(e)
				Carrying
				amount at
	Carrying		Dep'n	end of
	amount at	DDB	expense	year
Year	start of year	rate	(b) x (c)	(b) – (d)
2015	\$20,000	40%	\$8,000	\$12,000
2016	12,000	40%	4,800	7,200
2017	7,200	40%	2,880	4,320
2018	4,320	40%	1,728	2,592
2019	2,592	40%	592←	2,000
			\$18,000	

Although for 2019 the depreciation expense would be calculated as \$1,037 ( $$2,592 \times 40\%$ ), only \$592 is recorded to bring the carrying amount of the asset down to its residual value of \$2,000.

At the end of five years, the carrying amount is once again equal to the residual value of \$2,000.



An exploration is available on the Lyryx site. Log into your Lyryx course to run Double-Declining Balance.

A comparison of the three depreciation methods is shown in Figure 8.1.

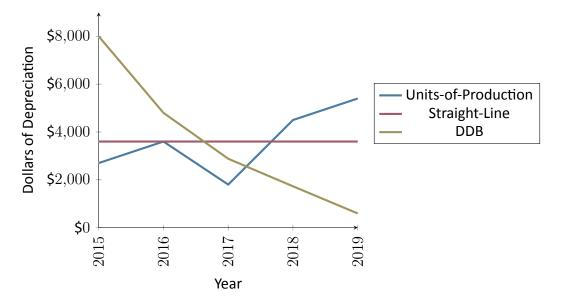


Figure 8.1: Comparing Three Depreciation Methods

# 8.3 Partial Year Depreciation

LO3 – Explain, calculate, and record depreciation for partial years. Assets may be purchased or sold at any time during a fiscal year. Should depreciation be calculated for a whole year in such a case? The answer depends on corporate accounting policy. There are many alternatives. One is to calculate depreciation to the nearest whole month. Another, often called the **half-year rule**, records half a year's depreciation regardless of when an asset purchase or disposal occurs during the year.

To demonstrate the half-year approach to calculating depreciation for partial periods, assume again that Big Dog Carworks Corp. purchases equipment for \$20,000 with an estimated useful life of five years and a residual value of \$2,000. Recall that depreciation expense for 2015 was \$3,600 using the straight-line method. Because of the half-year rule, depreciation expense for 2015 would be \$1,800 (\$3,600 x .5) even though the asset was purchased on the first day of the fiscal year. Using the double-declining balance method, depreciation expense for 2015 under the half-year rule would be \$4,000 (\$8,000 × .5). Applying the half-year rule to the units-of-production depreciation for 2015, would result in no change because the method is usage-based and not time-based (presumably usage would be less if the asset is purchased partway through the year, so this depreciation method already takes this into account).



An exploration is available on the Lyryx site. Log into your Lyryx course to run Partial Periods.

# 8.4 Revising Depreciation

LO4 – Explain, calculate, and record revised depreciation for subsequent capital expenditures. Both the useful life and residual value of a depreciable asset are estimated at the time it is purchased. As time goes by, these estimates may change for a variety of reasons. In these cases, the depreciation expense is recalculated from the date of the change in the accounting estimate and applied going forward. *No change is made to depreciation expense already recorded.* 

Consider the example of the equipment purchased for \$20,000 on January 1, 2015, with an estimated useful life of five years and residual value of \$2,000. If the straight-line depreciation method is used, the yearly depreciation expense is \$3,600. After two years, the carrying amount at the end of 2016 is \$12,800 (\$20,000 - 3,600 - 3,600). Assume that on January 1, 2017, management estimates the remaining useful life of the equipment to be six years, and the residual value to be \$5,000.

Depreciation expense for the remaining six years would be calculated as:

 $\frac{(\text{Remaining carrying amount} - \text{Revised residual value})}{\text{Estimated remaining useful life}} = \frac{(\$12,800 - 5,000)}{6 \text{ years}} = \$1,300 \text{ per year}$ 



An exploration is available on the Lyryx site. Log into your Lyryx course to run Revised Dep. - Change in Life/Residual.

#### **Subsequent Capital Expenditures**

As noted earlier, normal, recurring expenditures that relate to day-to-day servicing of depreciable assets are not capitalized, but rather are expensed when incurred. Oil changes and new tires for vehicles are examples of recurring expenditures that are expensed. Expenditures that are material, can be reliably measured, and enhance the future economic benefit provided by the asset, are added to the cost of the asset rather than being expensed when incurred. A subsequent capital expenditure can take one of two forms:

- 1. Addition (e.g., adding a garage to the back of an existing building or adding a skywalk in a factory)
- 2. Replacement (e.g., replacing the refrigeration unit in a long-haul truck or replacing the windows in a building).

To demonstrate the accounting for an addition, recall our original example where equipment was purchased on January 1, 2015 for \$20,000; the estimated useful life and residual value were five years and \$2,000, respectively. Assume that on January 4, 2016, a heat exchanger was added to the equipment that allowed it to produce a new product in addition to the existing product line. This \$12,000 addition, paid in cash, had an estimated life of ten years with no residual value. The useful life and residual value of the original equipment did not change as a result of the addition. The entry to record the addition on January 4 is:

General Journal					
Date	Account/Explanation	PR	Debit	Credit	
Jan 4	Equipment – Heat Exchanger		12,000	12,000	

The entry to record revised depreciation on December 31, 2016 is:

General Journal				
Date	Account/Explanation	PR	Debit	Credit
Dec 31	Depreciation Expense - Equipment		4,800	
	Accumulated Depreciation - Equip-			4,800
	ment			
	To record revised straight-line depre-			
	ciation; (\$20,000 - \$2,000)/5 years =			
	\$3,600/year; (\$12,000 - \$0)/10 years =			
	\$1,200/year; \$3,600 + \$1,200 = \$4,800.			



An exploration is available on the Lyryx site. Log into your Lyryx course to run Revised Dep. - Addition.

The accounting for a replacement is more involved. The cost of the replaced item and its related accumulated depreciation must be removed from the accounting records when the replacement is capitalized recording any resulting gain or loss *as well as* calculating revised depreciation. Let's demonstrate, again using the \$20,000 equipment purchased on January 1, 2015 with a fiveyear life and \$2,000 residual value. Assume that on January 5, 2018 the engine in the equipment burned out and needed to be replaced. The PPE subledger showed that the engine had an original cost of \$8,000, useful life of five years, and residual value of \$1,000 resulting in a carrying amount as at January 5, 2018 of \$3,800 (\$8,000 cost – \$4,200 accumulated depreciation). The entry to dispose of the old engine and remove it from the accounting records is (the old engine was scrapped and not sold because it was burned out):

	General Journal				
Date	Account/Explanation	PR	Debit	Credit	
Jan 5	Accum. Dep. – Equip. – Engine		4,200		
	Loss on Disposal		3,800		
	Equipment – Engine			8,000	
	To record the scrapping of the burned				
	out equipment engine; (\$8,000 - \$1,000)/5				
	years = \$1,400/year depreciation X 3 years				
	= \$4,200 accumulated depreciation.				

Notice in the entry above that the cost of the old engine and the accumulated depreciation must be individually removed from the accounting records. Since the asset is not completely depreciated and was scrapped, the \$3,800 carrying amount represents a loss. If the engine had been sold, the gain or loss would have been calculated as the difference between its carrying value and the cash proceeds. Losses (as well as gains) are reported on the income statement under *Other Revenues and Expenses*. A common error made by students is to debit loss on disposal and credit equipment–engine for the carrying amount; this is incorrect. After posting the entry to dispose of the old engine, the account balances in the Equipment account and its related Accumulated Depreciation account would be as follows.

Equipment			Accumulat	ed Depr	eciation	– Equipment		
Jan. 1, 2015	20,000	8,000	Jan. 5, 2018				3,600	Dec. 31, 2015
							3,600	Dec. 31, 2016
							3,600	Dec. 31, 2017
					Jan. 5, 2018	4,200		
Balance	12,000						6,600	Balance

The entry to record the new engine purchased for \$12,000 cash (estimated life 8 years; estimated zero residual value) is:

General Journal					
Date	Account/Explanation	PR	Debit	Credit	
Jan 5	Equipment - Engine Cash To record the new engine with estimated useful life of 8 years and estimated residual value of zero.		12,000	12,000	

Alternatively, the entries to dispose of the old engine and record the addition of the new engine can be combined into one compound entry as follows:

	General Journal					
Date	Account/Explanation	PR	Debit	Credit		
Jan 5	Accum. Dep. – Equip. – Engine (old)		4,200			
	Loss on Disposal		3,800			
	Equipment – Engine (new)		12,000			
	Equipment – Engine (old)			8,000		
	Cash			12,000		
	To record the scrapping of the burned					
	out equipment engine and its replacement					
	with a new engine.					

Assuming the useful life and residual value of the equipment did not change and the new engine had an estimated useful life of eight years and an estimated residual value of zero, the entry to record revised depreciation on December 31, 2018 is:

#### 312 Long-lived Assets

	General Journal				
Date	Account/Explanation	PR	Debit	Credit	
Dec 31	Depreciation Expense - Equipment		3,200		
	Accum. Dep Equipment			3,200	
	To record revised straight-line deprecia-				
	tion; Remaining carrying amount of equip-				
	ment = \$12,000 remaining cost - \$6,600				
	remaining balance in accumulated depre-				
	ciation = \$5,400; Revised depreciation on				
	equipment = (\$5,400 remaining carrying				
	amount - \$2,000 residual)/2 years remain-				
	ing useful life = \$1,700 depreciation/year;				
	Depreciation on new engine = (\$12,000 -				
	\$0)/8 years = \$1,500/year; Total deprecia-				
	tion = \$1,700 + \$1,500 = \$3,200.				

The previous example emphasizes the importance of maintaining a PPE subledger in order to apply the concept of *componentization*. **Componentization** requires each *major component* that has a different estimated useful life than the rest of an asset to be recorded and depreciated separately. For instance, assume a commercial airliner is purchased for \$100 million (\$100M) on January 1, 2015 with the following components: airframe, engines, landing gear, interior, and other parts. Original cost, estimated residual value, estimated useful lives, depreciation method to be used, serial numbers where applicable, and other relevant information are recorded in the PPE subledger.



An exploration is available on the Lyryx site. Log into your Lyryx course to run Revised Dep. - Replacement.

## 8.5 Impairment of Long-lived Assets

LO5 – Explain, calculate, and record the impairment of long-lived assets. Under generally accepted accounting principles, management must compare the **recoverable amount** of a long-lived asset with its carrying amount (cost less accumulated depreciation) at the end of each reporting period. The recoverable amount is the fair value of the asset at the time less any estimated costs to sell it. If the recoverable amount is lower than the carrying amount, an **impairment loss** must be recorded.

An impairment loss may occur because of a variety of reasons such as technological obsolescence, an economic downturn, or a physical disaster. When an impairment is recorded, subsequent years' depreciation expense must also be revised.

Recall again our \$20,000 equipment purchased January 1, 2015 with an estimated useful life of five years and a residual value of \$2,000. Assume straight-line depreciation has been recorded for

2015 and 2016 at \$3,600 per year. At December 31, 2016, the carrying amount of the equipment is \$12,800 (\$20,000 - 3,600 - 3,600). At that point management determines that new equipment with equivalent capabilities can be purchased for much less than the old equipment due to technological changes. As a result, the recoverable value of the original equipment at December 31, 2016 is estimated to be \$7,000. Because the recoverable amount is less than its carrying amount of \$12,800, an impairment loss of \$5,800 (\$12,800 - 7,000) is recorded in the accounting records of BDCC as follows:

	General Journal				
Date	Account/Explanation	PR	Debit	Credit	
Dec 31	Impairment Loss		5 <i>,</i> 800		
	Equipment			5,800	
	To record impairment loss on equipment.				

This reduces the carrying amount of the equipment to \$7,000 so that revised depreciation expense of \$1,667 per year would be recorded at the end of 2017, 2018, and 2019, calculated as follows (assume no change to original useful life and residual value):

```
\frac{(\text{Revised carrying amount} - \text{Revised residual value})}{\text{Remaining useful life}} = \frac{(\$7,000 - \$2,000)}{3 \text{ years remaining useful life}} = \$1,667 \text{ per year}
```

Impairment losses can be reversed in subsequent years if the recoverable amount of the asset exceeds the carrying amount. Also, if the fair value of a PPE asset can be reliably measured, it can be revalued to more than its original cost. However, the revaluation process needs to be conducted thereafter on a regular basis. These topics are not dealt with here, as they are beyond the scope of introductory financial accounting.



An exploration is available on the Lyryx site. Log into your Lyryx course to run Impairment Loss.

## 8.6 Derecognition of Property, Plant, and Equipment

LO6 – Account for the derecognition of PPE assets. Property, Plant, and Equipment is *derecognized* (that is, the cost and any related accumulated depreciation are removed from the accounting records) when it is sold or when no future economic benefit is expected. To account for the disposal of a PPE asset, the following must occur:

1. If the disposal occurs part way through the accounting period, depreciation must be updated to the date of disposal by

General Journal				
Date	Account/Explanation	PR	Debit	Credit
	Depreciation Expense		XXX	
	Accumulated Depreciation			XXX
	To update depreciation for partial period.			

2. Record the disposal including any resulting gain or loss by

General Journal					
Date	te Account/Explanation PR Debit Cred			Credit	
	Cash (if any, or other assets received)		XXX		
Accumulated Depreciation			XXX		
	Loss on Disposal		XXX		
	OR Gain on Disposal			XXX	
	PPE Asset (such as Equipment)			XXX	
	To record disposal of PPE asset.				

A loss results when the carrying amount of the asset is greater than the proceeds received, if any. A gain results when the carrying amount is less than any proceeds received.

### Sale or Retirement of PPE

When a PPE asset has reached the end of its useful life it can be either sold or retired. In either case, the asset's cost and accumulated depreciation must be removed from the records, after depreciation expense has been recorded up to the date of disposal or retirement.

Recall the calculation of straight-line depreciation for the equipment purchased for \$20,000 with an estimated useful life of five years and a residual value of \$2,000. Assume that the general ledger T-accounts of equipment and accumulated depreciation contain the following entries for the last five years:

	Accumulated Depreciation		
Equipment	Equipment		
2015 20,000	2015 3,600		
	2016 3,600		
	2017 3,600		
	2018 3,600		
	2019 3,600		
	18,000		

Assume that the equipment is sold at the end of 2019, when accumulated depreciation totals \$18,000. The carrying amount at this date is \$2,000 (\$20,000 cost – \$18,000 accumulated depreciation). Three different situations are possible.

#### 1. Sale at carrying amount

Assume the equipment is sold for its residual value of \$2,000. No gain or loss on disposal would occur.

\$ 20,000
(18,000)
2,000
(2,000)
\$ -0-
•

	General Journal			
Date	Account/Explanation	PR	Debit	Credit
Dec 31	Cash		2,000	
	Accumulated Dep. – Equipment		18,000	
	Equipment			20,000
	To record the disposal of equipment sold			
	for \$2,000 cash.			

#### 2. Sale above carrying amount

Assume the equipment is sold for \$3,000. A gain of \$1,000 would occur.

Cost	\$ 20,000
Accumulated depreciation	(18,000)
Carrying amount	2,000
Proceeds of disposition	(3 <i>,</i> 000)
Gain on disposal	\$ (1,000)

General Journal				
Date	Account/Explanation	PR	Debit	Credit
Dec 31	Cash		3,000	
	Accumulated Dep. – Equipment		18,000	
	Gain on Disposal			1,000
	Equipment			20,000
	To record the disposal of equipment sold			
	for \$3,000 cash.			

#### 3. Sale below carrying amount

Assume the equipment is sold for \$500. A loss on disposal of \$1,500 would occur.

Cost	\$ 20,000
Accumulated depreciation	(18,000)
Carrying amount	2,000
Proceeds of disposition	(500)
Loss on disposal	\$ 1,500

#### 316 Long-lived Assets

General Journal				
Date	Account/Explanation	PR	Debit	Credit
Dec 31	Cash		500	
	Accumulated Dep. – Equipment		18,000	
	Loss on Disposal		1,500	
	Equipment			20,000
	To record the disposal of equipment sold			
	for \$500 cash.			

In each of these cases, the cash proceeds must be recorded (by a debit) and the cost and accumulated depreciation must be removed from the accounts. A credit difference represents a gain on disposal while a debit difference represents a loss.

### Disposal Involving Trade-In

It is a common practice to exchange a used PPE asset for a new one. This is known as a **trade-in**. The value of the trade-in agreed by the purchaser and seller is called the **trade-in allowance**. This amount is applied to the purchase price of the new asset, and the purchaser pays the difference. For instance, if the cost of a new asset is \$10,000 and a trade-in allowance of \$6,000 is given for the old asset, the purchaser will pay \$4,000 (\$10,000 - 6,000).

Sometimes as an inducement to the purchaser, the trade-in allowance is higher than the fair value of the used asset on the open market. Regardless, the cost of the new asset must be recorded at its fair value, calculated as follows:

Cost of new asset = Cash paid + Fair value of asset traded

If there is a difference between the fair value of the old asset and its carrying value, a gain or loss results. For example, assume again that equipment was purchased by BDCC for \$20,000 and has accumulated depreciation of \$18,000 at the end of 2019. It is traded on January 1, 2020 for new equipment with a list price of \$25,000. A trade-in allowance of \$2,500 is given on the old equipment, which has a fair value of only \$1,800. In this case, the cost of the new asset is calculated as follows:

Cash paid	+	Fair value of asset traded	=	Cost of new asset
\$22,500	+	1,800	=	\$24,300

Cash paid will equal the difference between the selling price of the new equipment less the tradein allowance, or \$22,500 (\$25,000 - 2,500). The fair value of the asset traded-in is \$1,800. The cost of the new asset is therefore \$24,300 (\$22,500 + 1,800). There will be a loss on disposal of \$200 on the old equipment, calculated as follows:

Cost	\$ 20,000
Accumulated depreciation	(18,000)
Carrying amount	2,000
Fair value	(1,800)
Loss on disposal	\$ 200
Carrying amount Fair value	\$ 2,000

The journal entry on January 1, 2020 to record the purchase of the new equipment and trade-in of the old equipment is:

	General Journal			
Date	Account/Explanation	PR	Debit	Credit
Jan 1	Equipment (new)		24,300	
	Accumulated Dep. – Equipment (old)		18,000	
	Loss on Disposal		200	
	Equipment (old)			20,000
	Cash			22,500
	To record trade-in.			

By this entry, the cost of the new equipment (\$24,300) is entered into the accounts, the accumulated depreciation and cost of the old equipment is removed from the accounts, and the amount of cash paid is recorded. The debit difference of \$200 represents the loss on disposal of the old equipment.



An exploration is available on the Lyryx site. Log into your Lyryx course to run Exchange of PPE Assets.

## 8.7 Intangible Assets

LO7 – Explain and
record the acqui-
sition and amorti-
zation of intangi-
ble assets.

Another major category of long-lived assets that arises from legal rights and does not have physical substance is that of **intangible assets**. The characteristics of various types of intangible assets are discussed below.

#### Patents

A **patent** is an intangible asset that is granted when a company has an exclusive legal privilege to produce and sell a product or use a process for a specified period. This period varies depending on the nature of the product or process patented, and on the legislation in effect. Modifications to the original product or process can result in a new patent being granted, in effect extending the life of the original patent.

Patents are recorded at cost. If purchased from an inventor, the patent's cost is easily identified; if developed internally, the patent's cost includes all expenditures incurred in the development of the product or process, including salaries and benefits of staff involved.

#### Copyrights

A **copyright** is another intangible asset that confers on the holder an exclusive legal privilege to publish a literary or artistic work. In this case, the state grants control over a published or artistic work for the life of the copyright holder (often the original artist) and for a specified period afterward. This control extends to the reproduction, sale, or other use of the copyrighted material.

#### **Trademarks**

A **trademark** is a symbol or a word used by a company to identify itself or one of its products in the marketplace. Symbols are often logos printed on company stationery or displayed at company offices, on vehicles, or in advertising. A well-known example is Coke<sup>®</sup>. The right to use a trademark can be protected by registering it with the appropriate agency. The symbol '<sup>®</sup>' denotes that a trademark is registered.

#### **Franchises**

A **franchise** is a legal right granted by one company (the franchisor) to another company (the franchisee) to sell particular products or to provide certain services in a given region using a specific trademark or trade name. In return, the franchisee pays a fee to the franchisor. McDonald's® is an example of a franchised fast-food chain.

Another example of a franchise is one granted by government for the provision of certain services within a given geographical location: for example, television stations and telephone services authorized by the telecommunications branch of the state, or garbage collection authorized within a given community.

In addition to the payment of an initial franchise fee, which is capitalized, a franchise agreement usually requires annual payments. These payments are considered operating expenses.

#### **Computer Software**

Computer software programs may be developed by a company, patented, and then sold to customers for use on their computers. Productivity software like Microsoft Office® is an example. The cost of acquiring and developing computer software programs is recorded as an intangible asset, even if it is stored on a physical device like a computer. However, computer software that is integral to machinery – for instance, software that is necessary to control a piece of production equipment – is included as the cost of the equipment and classified as PPE.

#### **Capitalization of Intangible Assets**

Normally, intangible assets are measured at cost at the time of acquisition and are reported in the asset section of a company's balance sheet under the heading "Intangible Assets." The cost of an acquired intangible asset includes its purchase price and any expenditures needed to directly prepare it for its intended use.

There are special rules regarding intangible assets with a finite life and an indefinite life. Detailed discussion of these topics is beyond the scope of this textbook. It will be assumed that all intangibles being discussed in this textbook have a finite life.

#### **Amortization of Intangible Assets**

Plant and equipment assets are depreciated. Intangible assets are also depreciated but the term used is *amortization* instead of depreciation. **Amortization** (of intangible assets) is the systematic process of allocating the cost of intangible assets over their estimated useful lives using the straight-line, double-declining-balance, units-of-production or other method deemed appropriate.

Like PPE considerations, useful life and residual value of intangible assets are estimated by management and must be reviewed annually for reasonableness. Any effects on amortization expense because of changes in estimates are accounted for prospectively. That is, prior accounting periods' expenses are not changed.

To demonstrate the accounting for intangibles, assume a patent is purchased for \$20,000 on July 1, 2015. The entry to record the purchase is:

General Journal				
Date	Account/Explanation	PR	Debit	Credit
July 1	Patent		20,000	20,000

Assuming the patent will last 40 years with no residual value, and amortization is calculated to the nearest whole month, amortization expense will be recorded at the December 31, 2015 year end as:

#### 320 Long-lived Assets

	General Journal			
Date	Account/Explanation	PR	Debit	Credit
Dec 31	Amortization Expense - Patent		250	
	Accumulated Amortization - Patent			250
	To record amortization on the patent;			
	(\$20,000 - 0)/40 years = \$500/year; \$500			
	x 6/12 = \$250.			

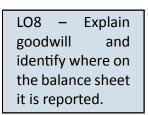
Notice that an accumulated amortization account<sup>1</sup> is credited and not accumulated depreciation.

Impairment losses, and gains and losses on disposal of intangible assets, are calculated and recorded in the same manner as for property, plant, and equipment.



An exploration is available on the Lyryx site. Log into your Lyryx course to run Intangible Assets.

## 8.8 Goodwill



Assume that Big Dog Carworks Corp. purchases another company for \$10 million (\$10M). BDCC takes over all operations, including management and staff. There are no liabilities. The fair values of the purchased assets consist of the following:

\$2M
\$7M
\$9M

Why would BDCC pay \$10M for assets with a fair value of only \$9M? The extra \$1M represents *goodwill*. **Goodwill** is the excess paid over the fair value of the net assets when one company buys another, and represents the value of the purchasee's ability to generate superior earnings compared to other companies in the same industry.

Goodwill is the combination of a company's assets which cannot be separately identified – such as a well-trained workforce, better retail locations, superior products, or excellent senior managers – the value of which is recognized only when a significant portion of the business is purchased by another company.

Recall that among other characteristics, intangible assets must be separately identifiable. Because components of goodwill are not separately identifiable, goodwill is not considered an intangible asset. However, it does have future value and therefore is recorded as a long-lived asset under its own heading of "Goodwill" on the balance sheet.

<sup>&</sup>lt;sup>1</sup>IFRS 2014, IAS 38, para. 98; effective January 1, 2016 but can be applied sooner.

The detailed discussion of goodwill is an advanced accounting topic and beyond the scope of this textbook.

## 8.9 Disclosure

LO9 – Describe the disclosure requirements for long-lived assets in the notes to the financial statements. When long-lived assets are presented on the balance sheet, the notes to the financial statements need to disclose the following:

- details of each class of assets (e.g., land; equipment including separate parts; patents; goodwill)
- measurement basis (usually historical cost)
- type of depreciation and amortization methods used, including estimated useful lives
- cost and accumulated depreciation at the beginning and end of the period, including additions, disposals, and impairment losses
- whether the assets are constructed by the company for its own use (if PPE) or internally developed (if intangible assets).

Examples of appropriate disclosure of long-lived assets were shown in notes 3(d) and 4 of BDCC's financial statements in Chapter 4.

## **Summary of Chapter 8 Learning Objectives**

## LO1 – Describe how the cost of property, plant, and equipment (PPE) is determined, and calculate PPE.

Property, plant and equipment (PPE) are tangible, long-lived assets that are acquired for the purpose of generating revenue either directly or indirectly. A capital expditure is debited to a PPE asset account because it results in the acquisition of a non-current asset and includes any additional costs involved in preparing the asset for its intended use at or after initial acquisition. A revenue expenditure does not have a future benefit beyond one year so is expensed. The details regarding a PPE asset are maintained in a PPE subsidiary ledger.

# LO2 – Explain, calculate, and record depreciation using the units-of-production, straight-line, and double-declining balance methods.

Depreciation, an application of matching, allocates the cost of a PPE asset (except land) over the accounting periods expected to receive benefits from its use. A PPE asset's cost, residual value, and useful life or productive output are used to calculate depreciation. There are different depreciation methods. Units-of-production is a usage-based method. Straight-line and double-declining

balance are time-based methods. The formulas for calculating depreciation using these methods are:

Units-of-Production	Straight-Line	Double-Declining Balance
Cost — Estimated Residual Value Estimated Total Units of Production	Cost — Estimated Residual Value Estimated Total Useful Life	Carrying Amount $\times$ 2/n where n = estimated useful life
= Depreciation Expense/Unit	= Depreciation Expense/Period	= Depreciation Expense/Period

Maximum accumulated depreciation is equal to cost less residual. The carrying amount of a PPE asset, also known as the net book value, equals the cost less accumulated depreciation.

### LO3 – Explain, calculate, and record depreciation for partial years.

When assets are acquired or derecognized partway through the accounting period, partial period depreciation is recorded. There are several ways to account for partial period depreciation. Two common approaches are to calculate depreciation to the nearest whole month or to apply the half-year rule. The half-year rule assumes six months of depreciation in the year of acquisition and year of derecognition regardless of the actual date these occurred.

# LO4 – Explain, calculate, and record revised depreciation for subsequent capital expenditures.

When there is a change that impacts depreciation (such as a change in the estimated useful life or estimated residual value, or a subsequent capital expenditure) revised depreciation is calculated prospectively. It is calculated as:

Remaining Carrying Amount – Estimated Residual Value\* Estimated Remaining Useful Life\*

\* where the residual value and/or useful life may have changed

#### LO5 – Explain, calculate, and record the impairment of long-lived assets.

The **recoverable amount** of a long-lived asset must be compared with its carrying amount (cost less accumulated depreciation) at the end of each reporting period. The recoverable amount is the fair value of the asset at the time less any estimated costs to sell it. If the recoverable amount is lower than the carrying amount, an **impairment loss** must be recorded as:

#### 324 Long-lived Assets

General Journal				
Date         Account/Explanation         PR         Debit         Cred			Credit	
	Impairment Loss			
Equipment XX		XXX		
	To record impairment loss.			

Impairment losses can be reversed in subsequent years if the recoverable amount of the asset exceeds the carrying amount. Also, if the fair value of a PPE asset can be reliably measured, it can be revalued to more than its original cost.

#### LO6 – Account for the derecognition of PPE assets.

Property, plant, and equipment is *derecognized* (that is, the cost and any related accumulated depreciation are removed from the accounting records) when it is sold or when no future economic benefit is expected. To account for the disposal of a PPE asset, the following must occur:

1. If the disposal occurs part way through the accounting period, depreciation must be updated to the date of disposal by

General Journal				
Date Account/Explanation PR Debit Credit			Credit	
Depreciation Expense			XXX	
Accumulated Depreciation XXX				XXX
	To update depreciation for partial period.			

2. Record the disposal including any resulting gain or loss by

	General Journal				
Date Account/Explanation PR Debit Cre			Credit		
	Cash (if any, or other assets received) XXX				
	Accumulated Depreciation XXX				
Loss on Disposal			XXX		
OR Gain on Disposal			XXX		
PPE Asset (such as Equipment)		XXX			
	To record disposal of PPE asset.				

A loss results when the carrying amount of the asset is greater than the proceeds received, if any. A gain results when the carrying amount is less than any proceeds received.

It is a common practice to exchange a used PPE asset for a new one, known as a **trade-in**. The value of the trade-in is called the **trade-in allowance** and is applied to the purchase price of the new asset so that the purchaser pays the difference. Sometimes the trade-in allowance is higher than the fair value of the used asset. The cost of the new asset must be recorded at its fair value, calculated as:

#### $\label{eq:cost} \text{Cost of new asset} = \text{Cash paid} + \text{Fair value of asset traded}$

If there is a difference between the fair value of the old asset and its carrying value, a gain or loss results.

#### LO7 – Explain and record the acquisition and amortization of intangible assets.

Intangible assets are long-lived assets that arise from legal rights and do not have physical substance. Examples include patents, copyrights, trademarks, and franchises. Intangibles are amortized using various methods. The entry to record amortization is a debit to amortization expense and a credit to either the intangible asset or to an accumulated amortization account.

#### LO8 – Explain goodwill and identify where on the balance sheet it is reported.

Goodwill is a long-lived asset that does not have physical substance but it is NOT an intangible. When one company buys another company, goodwill is the excess paid over the fair value of the net assets purchased and represents the value of the purchasee's ability to generate superior earnings compared to other companies in the same industry. Goodwill appears in the asset section of the balance sheet under its own heading of "Goodwill".

## LO9 – Describe the disclosure requirements for long-lived assets in the notes to the financial statements.

When long-lived assets are presented on the balance sheet, the notes to the financial statements need to disclose the following:

- details of each class of assets (e.g., land; equipment including separate parts; patents; good-will)
- measurement basis (usually historical cost)
- type of depreciation and amortization methods used, including estimated useful lives
- cost and accumulated depreciation at the beginning and end of the period, including additions, disposals, and impairment losses

whether the assets are constructed by the company for its own use (if PPE) or internally developed (if intangible assets).

## **Discussion Questions**

- 1. The cost of a long-lived asset is said to be *capitalized*. What does this mean?
- 2. How does a capital expenditure differ from a revenue expenditure?
- 3. Assume that you have purchased a computer for business use. Illustrate, using examples, capital and revenue expenditures associated with its purchase.
- 4. A company purchases land and buildings for a lump sum. What does this mean? What is the acceptable manner of accounting for a lump sum purchase?
- 5. How does the concept of materiality affect the recording of an expenditure as a capital or revenue item?
- 6. List the three criteria used to determine whether a replacement part for equipment is considered a capital or revenue expenditure.
- 7. When one long-lived asset is exchanged for another, how is the cost of the newly-acquired asset determined?
- 8. What is depreciation?
- 9. Long-lived assets can be considered future benefits to be used over a period of years. The value of these benefits in the first years may not be the same as in later years. Using a car as an example, indicate whether you agree or disagree.
- 10. Assume that you have recently purchased a new sports car. Is a usage or a time-based method preferable for recording depreciation? Why?
- 11. Why is residual value ignored when depreciation is calculated using the declining balance method but not the straight-line method? Is this inconsistent? Why or why not?
- 12. What is the formula for calculating the declining balance method of depreciation? ...the straight-line method?
- 13. What is the double-declining balance rate of depreciation for an asset that is expected to have a ten-year useful life?
- 14. Explain two types of partial-year depreciation methods.
- 15. What changes in estimates affect calculation of depreciation expense using the straightline method? Explain the appropriate accounting treatment when there is a revision of an estimate that affects the calculation of depreciation expense.
- 16. Explain the effect on the calculation of depreciation expense for capital expenditures made subsequent to the initial purchase of plant or equipment.
- 17. Explain the process for determining whether the value of a long-lived asset has been impaired, and the required adjustments to the accounting records.

- 18. Your friend is concerned that the calculation of depreciation and amortization relies too much on the use of estimates. Your friend believes that accounting should be precise. Do you agree that the use of estimates makes accounting imprecise? Why or why not?
- 19. Why are the significant parts of property, plant, and equipment recorded separately?
- 20. When does the disposal of PPE not result in a gain or loss?
- 21. What is a trade-in? Explain whether a trade-in is the same as the sale of an asset.
- 22. Why might a trade-in allowance, particularly in the case of a car, be unrealistic? Why would a dealer give more trade-in allowance on a used car than it is worth?
- 23. How is the cost of a new capital asset calculated when a trade-in is involved?
- 24. How are intangible assets different from property, plant, and equipment? the same?
- 25. What is a patent? Assume a patent's legal life is twenty years. Does a patent's useful life correspond to its legal life? Why or why not? Support your answer with an example.
- 26. How does a copyright differ from a trademark? Give an example of each.
- 27. What is goodwill? Why is a company's internally-generated goodwill usually not recorded in its accounting records?
- 28. How are intangible assets valued, and what are their financial statement disclosure requirements?

## **Exercises**

#### EXERCISE 8–1 (LO1)

For all expenditures, accountants identify them as either capital or revenue expenditures. The entries for such transactions can be made to any one of the following accounts:

Capital expenditures are recorded in an asset account on the balance sheet such as:

- a. Land
- **b.** Buildings
- c. Equipment
- d. Trucks
- e. Automobiles

Revenue expenditures are recorded in an income statement account:

**f.** An expense account

**Required**: For each transaction below, indicate the account to be adjusted. Assume all expenditures are material in amount. Explain your answers.

Example:

- b Architect fees to design building.
- Battery purchased for truck.
- Commission paid to real estate agent to purchase land.
- Cost of equipment test runs.
- Cost to remodel building.
- Cost to replace manual elevator with automatic elevator.
- Cost of sewage system.
- Equipment assembly expenditure.
- Expenditures for debugging new equipment and getting it ready for use.
- Installation of air-conditioner in automobile.
- Insurance paid during construction of building.
- Legal fees associated with purchase of land.
- Oil change for truck.
- Payment for landscaping.

- Expenditures for removal of derelict structures.
- Repair made to building after moving in.
- Repair of collision damage to truck.
- \_\_\_\_\_ Repair of torn seats in automobile.
- Replacement of engine in automobile.
- Special floor foundations for installation of new equipment.
- Tires purchased for truck.
  - Transportation expenditures to bring newly purchased equipment to plant.

#### EXERCISE 8–2 (LO1)

Glasgo Holdings Inc. purchased a property including land and a building for \$300,000. The market values of the land and building were \$100,000 and \$300,000, respectively.

**Required**: Using these market values, prepare a journal entry to record the lump sum purchase.

#### EXERCISE 8–3 (LO1,2)

Ekman Corporation purchased a new laser printer to be used in its business. The printer had a list price of \$4,000, but Ekman was able to purchase it for \$3,575. The company expects it to have a useful life of five years, with an estimated residual value of \$250. Ekman is paying the delivery costs of \$100 along with the set-up and debugging costs of \$350.

#### Required:

- **a.** Calculate the total cost of the laser printer.
- **b.** Ekman management asks you whether the straight-line or double-declining balance method of depreciation would be most appropriate for the printer. Provide calculations to support your answer.

## EXERCISE 8–4 (LO2) Watch video

Willow Inc. began a business on January 1, 2019. It purchased equipment for its factory on this date for \$240,000. The equipment is expected to have an estimated useful life of five years with a residual value of \$40,000. Willow's year-end is December 31.

Required: Compute the depreciation for 2019, 2020, 2021, 2022 and 2023 using

- **a.** The straight-line method
- **b.** The double-declining balance method.

#### EXERCISE 8–5 (LO2)

Mayr Inc. began a business on January 1, 2019. It purchased a machine for its factory on this date for \$110,000. The machine is expected to have an estimated useful life of four years with a residual value of \$40,000.

Required: Compute the depreciation for 2019, 2020, 2021, and 2022 using

- **a.** The straight-line method
- **b.** The double-declining balance method.

## EXERCISE 8–6 (LO2,3) Watch video

Penny Corp. purchased a new car on March 1, 2019 for \$25,000. The estimated useful life of the car was five years or 500,000 kms. Estimated residual value was \$5,000. The car was driven 120,000 kms. in 2019 and 150,000 kms. in 2020. Penny Corp.'s year end is December 31.

#### Required:

- **a.** Applying the half-year rule, calculate depreciation for 2019 and 2020 using
  - i. The straight-line method
  - ii. Units-of-production method
  - iii. Double-declining-balance method
- **b.** Assuming Penny Corp. calculates depreciation to the nearest whole month, determine depreciation for 2019 and 2020 using
  - i. The straight-line method
  - ii. Units-of-production method
  - iii. Double-declining-balance method

Global Flow Inc. purchased machinery on January 1, 2019 for \$60,000 cash. It had an estimated useful life of three years, with no residual value, and depreciation is calculated using the straightline method. During 2021, Global Flow determined that the estimated useful life should be revised to a total of five years and the residual value changed to \$10,000.

**Required**: Prepare the entry to record revised depreciation for the year ended December 31, 2021.

#### EXERCISE 8–8 (LO4)

Denton Inc. purchased machinery on January 1, 2019 for \$140,000 cash. It had an estimated useful life of five years and no residual value. On January 1, 2020, Denton purchased a specialized component for \$50,000 that was attached to the machinery to significantly increase its productivity. The estimated useful life of the component was four years with no residual value. The life and residual value of the original machinery was not affected by the new component.

#### Required:

- **a.** Prepare the entry to record depreciation for the year ended December 31, 2019.
- **b.** Prepare the entry to record revised depreciation for the year ended December 31, 2020.

### EXERCISE 8–9 (LO5) Watch video

As part of its December 31, 2019 year end procedures, Beltore Inc. is evaluating its assets for impairment. It has recorded no impairment losses for previous years. Following is the Property, Plant and Equipment schedule showing adjusted balances as at December 31, 2019:

	Date of	Depreciation		Estimated	Estimated	Accumulated	Recoverable
Asset	Purchase	Method	Cost	Residual	Useful life	Depreciation	Amount
Land	Sept. 1/2018	N/A	\$100,000	N/A	N/A	N/A	\$115,000
Building	Dec. 1/2018	SL	890,000	\$250,000	20	\$34,667	870,000
Machinery	Dec. 1/2018	SL	400,000	150,000	10	27,083	350,000

DDB = Double-declining-balance; SL = Straight-line; U = Units-of-production; N/A = Not applicable

#### Required:

a. Record any impairment losses at December 31, 2019.

**b.** Record depreciation expense for the year ended December 31, 2020 assuming no changes in the estimated residual values or estimated useful lives of the assets.

#### EXERCISE 8–10 (LO6)

Freeman Inc. purchased a piece of agricultural land several years ago for \$125,000. The land has a fair value of \$200,000 now. The company plans to exchange this land for equipment owned by a land developer that has a fair value of \$240,000. The equipment was originally purchased for \$325,000, and \$80,000 of depreciation has been recorded to the date of the exchange.

#### **Required**:

- **a.** Prepare the journal entry on the books of
  - i. Freeman
  - ii. the developer.
- **b.** Why would the developer give up an asset with a fair value of \$240,000 in exchange for an asset with a fair value of only \$200,000?

#### EXERCISE 8–11 (LO6)

Mayr Inc. showed the following selected adjusted trial balance information at June 30, 2019:

	Debits	Credits
Equipment	\$60,000	
Accumulated Depreciation – Equipment		\$40,000

**Required**: Mayr Inc. is planning on selling the equipment. Using the information provided above, prepare the journal entry to record the sale assuming

- **a.** The equipment was sold for \$20,000.
- **b.** The equipment was sold for \$30,000.
- **c.** The equipment was sold for \$5,000.

On March 1, 2019, Willis Publishing purchased the copyright from the author of a new book for cash of \$50,000. It is expected that the book will have a shelf life of about 5 years with no expected residual value. On October 1, 2021, Willis sold the copyright to a movie producer for \$100,000. Willis Publishing uses the straight-line method to amortize copyrights.

**Required**: Prepare Willis Publishing's journal entries at

- **a.** March 1, 2019 to record the purchase of the copyright.
- **b.** December 31, 2019, Willis's year-end, to record amortization of the copyright.
- **c.** October 1, 2021.

## **Problems**

#### PROBLEM 8–1 (LO1)

Arrow Construction Company Ltd. purchased a farm from K. Jones. Arrow and Jones completed the transaction under the following terms: a cheque from Arrow to Jones for \$140,000; bank loan assumed by Arrow, \$100,000. Legal, accounting, and brokerage fees amounted to \$20,000.

It was Arrow's intention to build homes on the property after sub-dividing. Crops on the farm were sold for \$6,000; a house, to be moved by the buyer, was sold for \$1,600; barns were razed at a cost of \$6,000, while salvaged lumber was sold for \$4,400. The property was cleared and levelled at a cost of \$10,000.

The necessary property was turned over to the township for roads, schools, churches, and playgrounds. Riverside still expected to secure a total of 500 identical lots from the remaining land.

**Required**: Prepare a schedule showing the cost to Arrow of the 500 lots.

#### PROBLEM 8–2 (LO2)

On January 1, 2017, Beyond Adventures Ltd. purchased a safari jeep for use in their wilderness weekends. The following information is available.

Cost	\$30,000
Estimated useful life	6 years or 80,000 kms
Residual value	\$8,000
Mileage in 2017	15,000 kms

#### Required:

- 1. Assuming that the company depreciates on the basis of 50% each in the years of acquisition and disposal, calculate the depreciation for 2018 under each of the methods below. Round your final answer to nearest whole dollar.
  - (a) Usage based (Units of Production)
  - (b) Straight-line
  - (c) Double-declining balance round percentage to two decimal places.
- 2. Compare the carrying amount for 2017 under each of these methods.

- 3. Which of the three methods results in the lowest net income for 2017?
- 4. Which of the three methods results in the lowest net income for 2018 if 25,000 kms were driven?

#### PROBLEM 8-3 (LO2,6)

Janz Corporation purchased a piece of machinery on January 1, 2019. The company's year-end is December 31. The following information is available regarding the machinery:

	Estimated	Estimated	Depreciation
Cost	Useful Life	Residual Value	Method
\$95,000	9,000 units	\$5,000	Units-of-Production

Assume actual output was:

al Units
duced
000
000
800
900

The machinery was sold on January 15, 2023 for \$12,000.

#### Required:

- 1. Calculate the depreciation expense for each of 2019 through to 2022 inclusive.
- 2. What is the balance of accumulated depreciation at the end of 2022?
- 3. What is the carrying amount of the machinery shown on the balance sheet at the end of 2022?
- 4. Prepare the entry on January 15, 2023 to record the sale of the machinery.

#### PROBLEM 8-4 (LO1,2,4)

The following are details about an equipment purchase on January 1, 2017:

336 Long-lived Assets

Purchase price	\$35,000
Transportation charges	1.200
Installation costs	5,700
Minor repair cost	100
Useful life	four years
Residual value	\$8,000

#### Required:

- 1. Calculate the total cost of the equipment asset.
- 2. Record the depreciation for each year of the expected useful life of the machine under straight-line method and double-declining balance method. Year-end is Dec 31.
- 3. Assume now that on January 1, 2020, management changed the estimated useful life on the machine to a total of five years from the date of purchase. Residual value was also changed to \$2,000. Calculate the depreciation that should be recorded in 2020 and each year thereafter assuming the company used the straight-line method.

Round all final answers to the nearest whole dollar.

#### PROBLEM 8-5 (LO4,6)

On January 1, 2011, Inceptor Ltd. purchased equipment for \$115,000. The estimated useful life was thirty years. The residual value was estimated to be 15 per cent of the original cost. On January 1, 2018, experts were hired to review the expected useful life and residual value of the machine. They determined that the estimated useful life remaining was fifteen years and the new residual value was \$18,000.

Depreciation has not yet been recorded in 2018. The company uses straight-line method of depreciation and the policy is to depreciate 50% each in the years of acquisition and disposal.

#### Required:

- 1. Calculate the carrying amount of the machine at December 31, 2017.
- 2. Calculate and record the depreciation expense at December 31, 2018.
- 3. Record the journal entries if the machine is sold on July 31, 2019 for \$80,000.

On August 1, 2014 Mayfere Co. commenced business and purchased production equipment for \$250,000 cash. The equipment had an estimated useful life of eight years, an estimated total production output of 200,000 units, and a residual value of \$40,000. The equipment was depreciated using the units-of-production method. Actual units of output over three years were: 2014: 11,000; 2015: 25,000; and 2016: 35,000.

On January 1, 2017, the company traded in the original equipment for new production equipment. The company paid and additional \$30,000 cash for the new equipment. The fair value of the original equipment was \$140,000 at the date of the trade.

**Required**: Prepare journal entries to record the transactions for:

- 1. The equipment purchase
- 2. Depreciation for 2014, 2015 and 2016
- 3. The sale of the equipment

#### PROBLEM 8–7 (LO7,8,9)

Teldor Ltd. paid \$1M cash to purchase the following tangible and intangible assets of Zak Company on January 1, 2018. The fair values of the assets purchased were:

Land	\$150,000
Building	400,000
Patents	200,000
Machinery	150,000

The patents have an estimated useful life of twenty years and are amortized on a straight-line basis. They have no residual value. On January 3, 2020, the value of the patents was estimated to be \$165,000.

**Required**: Record the entries for the following transactions for Teldor:

- 1. The \$900,000 purchase.
- 2. The decline in value of the patents at January 3, 2020.
- 3. The amortization of the patents at December 31, 2020.
- 4. Prepare a partial balance sheet for the intangible assets section at December 31, 2020 in good form, with proper disclosures.

#### PROBLEM 8–8 (LO1,2)

Global Flow Inc. purchased a computer on January 1, 2018 for \$3,000 cash. It had an estimated useful life of three years and no residual value. Global Flow made the following changes to the computer:

- Mar 1, 2018 Added storage capacity at a cost of \$1,000. This had no effect on residual value or estimated useful life.
- Apr 1, 2019 Added a new processing board for \$2,000, which extended the estimated useful life of the computer another three years but did not affect residual value.

#### Required:

- 1. Prepare a journal entry to record each of the above expenditures. Assume all amounts are material. Descriptions are not necessary.
- 2. Calculate and prepare journal entries to record depreciation expense for 2018 and 2019 using the double-declining balance method. Assume a December 31 fiscal year-end and that the company depreciates 50% each in the acquisition and disposal years.

## **Chapter 9**

## **Debt Financing: Current and Long-term Liabilities**

A corporation often has liabilities. These liabilities must be classified on the balance sheet as current or long-term. Current liabilities can include known liabilities such as payroll liabilities, interest payable, and other accrued liabilities. Short-term notes payable and estimated liabilities, including warranties and income taxes, are also classified as current. Long-term debt is used to finance operations and may include a bond issue or long-term bank loan.

## **Chapter 9 Learning Objectives**

- LO1 Identify and explain current versus long-term liabilities.
- LO2 Record and disclose known current liabilities.
- LO3 Record and disclose estimated current liabilities.
- LO4 Identify, describe, and record bonds.
- LO5 Explain, calculate, and record long-term loans.

## **Concept Self-Check**

Use the following as a self-check while working through Chapter 9.

- 1. What is the difference between a current and long-term liability?
- 2. What are some examples of known current liabilities?
- 3. How are known current liabilities different from estimated current liabilities?
- 4. What are some examples of estimated current liabilities?
- 5. How is an estimated current liability different from a contingent liability?
- 6. What are bonds, and what rights are attached to bond certificates?
- 7. What are some characteristics of bonds?
- 8. When a bond is issued at a premium, is the market interest rate higher or lower than the contract interest rate on the bond?

- 9. When a bond is issued at a discount, is the market interest rate higher or lower than the contract interest rate on the bond?
- 10. How are bonds and related premiums or discounts recorded in the accounting records and disclosed on the balance sheet?
- 11. How is a loan payable similar to a bond issue? How is it different?
- 12. How are payments on a loan recorded, and how is a loan payable presented on the balance sheet?

**NOTE:** The purpose of these questions is to prepare you for the concepts introduced in the chapter. Your goal should be to answer each of these questions as you read through the chapter. If, when you complete the chapter, you are unable to answer one or more the Concept Self-Check questions, go back through the content to find the answer(s). Solutions are not provided to these questions.

## 9.1 Current versus Long-term Liabilities

LO1	-	Identify	
and		explain	
currei	nt	ver-	
sus	sus long-term		
liabilities.			

**Current** or **short-term liabilities** are a form of debt that is expected to be paid within the longer of one year of the balance sheet date or one operating cycle. Examples include accounts payable, wages or salaries payable, unearned revenues, short-term notes payable, and the current portion of long-term debt.

**Long-term liabilities** are forms of debt expected to be paid beyond one year of the balance sheet date or the next operating cycle, whichever is longer. Mortgages, long-term bank loans, and bonds payable are examples of long-term liabilities.

Current and long-term liabilities must be shown separately on the balance sheet. For example, assume the following adjusted trial balance at December 31, 2015 for Waterton Inc.:

#### Waterton Inc. Adjusted Trial Balance December 31, 2015

Account	Debits	Credits
Cash	\$ 80,000	
Accounts receivable	140,000	
Equipment	570,000	
Accumulated depreciation – equipment		\$ 40,000
Accounts payable		39,000
Unearned revenue		15,000
Wages payable		7,000
Notes payable, due November 30, 2016		20,000
Notes payable, due March 31, 2018		75,000
Mortgage payable (Note 1)		115,797
Share capital		300,000
Retained earnings		178,203
	\$790,000	\$790,000

Note 1: A 4-year, 6%, \$150,000 mortgage was dated January 1, 2015. Waterton makes monthly payments of \$3,523. The principal balances at the end of each year are:

December 31, 2015	-	\$ 115,797
December 31, 2016	-	\$ 79,484
December 31, 2017	-	\$ 40,931
December 31, 2018	-	\$ -0-

Based on this information, the liabilities section of the December 31, 2015 balance sheet would appear as follows:

Waterton Inc. Liabilities Section of the Bala December 31, 2015				
Liabilities				
Current liabilities				
Accounts payable	\$39,000		Notice the sum	
Unearned revenues	15,000		of the cur-	
Wages payable	7,000		rent and long-	
Notes payable, due November 30, 2016	20,000		term portion of the mort-	
Current portion of mortgage payable	36,313←		gage equals	
Total current liabilities		\$117,313	the unadjusted	
Long-term liabilities			balance of	
Notes payable, due March 31, 2018	\$75,000		\$115,797 on the Adjusted	
Mortgage payable (less current portion)	79,484←		Trial Balance.	
Total long-term liabilities		154,484	This must al- ways be the	
Total liabilities		\$271.797	case.	

The \$20,000 notes payable, due November 30, 2016 is a current liability because its maturity date is within one year of the balance sheet date, a characteristic of a current liability. The \$75,000 notes payable, due March 31, 2018 is a long-term liability since it is to be repaid beyond one year of the balance sheet date.

It is important to classify liabilities correctly otherwise decision makers may make incorrect conclusions regarding, for example, the organization's liquidity position.



An exploration is available on the Lyryx site. Log into your Lyryx course to run Current and Long-Term Liabilities.

## 9.2 Known Current Liabilities

LO2 –	Record
and	disclose
known	current
liabilities	5.

**Known current liabilities** are those where the payee, amount, and timing of payment are known. Examples include accounts payable, unearned revenues, and payroll liabilities. These are different from **estimated current liabilities** where the amount is not known and must be estimated. Estimated current liabilities are discussed later in this chapter.

#### **Payroll Liabilities**

Accounts payable and unearned revenues were introduced and discussed in previous chapters. Payroll liabilities are amounts owing to employees. Employee income taxes, Canada Pension Plan (CPP, or Quebec Pension Plan in Quebec), Employment Insurance (EI), union dues, health insurance, and other amounts are deducted by the employer from an employee's salary or wages. These withheld amounts are remitted by the employer to the appropriate agencies. An employee's gross earnings, less the deductions withheld by the employer, equals the net pay. To demonstrate the journal entries to record a business's payroll liabilities for its two employees, assume the following payroll record:

Deductions				Payment	Distrik	oution		
	Income	Health		Union	Total		Sales Salaries	Office Salaries
EI	Taxes	Ins.	СРР	Dues	Deductions	Net Pay	Expense	Expense
25.84	285.00	55.00	62.16	105.00	533.00	1,027.00	1,560.00	
16.50	114.00	55.00	51.50	75.00	312.00	663.00		975.00
42.34	399.00	110.00	113.66	180.00	845.00	1,690.00	1,560.00	975.00

The employer's journal entries would be:

	General Journal			
Date	Account/Explanation	PR	Debit	Credit
	Sales Salaries Expense		1,560.00	
	Office Salaries Expense		975.00	
	El Payable			42.34
	Employee Income Taxes Payable			399.00
	Employee Health Insurance Payable			110.00
	CPP Payable			113.66
	Employee Union Dues Payable			180.00
	Salaries Payable			1,690.00
	To record payroll.			

	General Journal			
Date	Account/Explanation	PR	Debit	Credit
	El Expense		59.28	
	CPP Expense		113.66	
	El Payable			59.28
	CPP Payable			113.66
	To record the employer's portions of El			
	and CPP calculated as 1.4 times (42.34 x			
	1.4) and 1 times (113.66 x 1) the employ-			
	ees' portion.			

For EI and CPP, both the employee and employer are responsible for making payments to the government. At the time of writing, the employer's portion of EI was calculated as 1.4 times the employee's EI amount. For CPP, the employer is required to pay the same amount as the employee. EI, CPP, and federal/provincial income tax amounts payable are based on rates applied to an employee's gross earnings. The rates are subject to change each tax year. The actual rates for EI, CPP, and federal/provincial income tax can be viewed online at Canada Revenue Agency's website: http://www.cra-arc.gc.ca.

#### **Sales Taxes**

Sales taxes are also classified as known current liabilities. There are two types of sales taxes in Canada: federal *Goods and Services Tax (GST)* and *Provincial Sales Tax (PST)*. The **Goods and Services Tax (GST)** is calculated as 5% of the selling price of *taxable supplies*. For example, if a business is purchasing supplies with a selling price of \$1,000, the GST is \$50 (calculated as \$1,000 x 5%). **Taxable supplies** are the goods or services on which GST applies. GST is not applied to **zero-rated supplies** (prescription drugs, groceries, and medical supplies) or **exempt supplies** (services such as education, health care, and financial). Sellers of taxable supplies are **registrants**, businesses registered with Canada Revenue Agency that sell taxable supplies and collect GST on behalf of the *Receiver General for Canada*. The **Receiver General for Canada** is the federal government body to which all taxes, including federal income tax, are remitted. Registrants also pay GST on the purchase of taxable supplies recording an **input tax credit** for the GST paid. Total input tax credits, or GST receivable, less GST payable is the amount to be remitted/refunded.

**Provincial Sales Tax (PST)** is the provincial sales tax paid by the *final* consumers of products. The PST rate is determined provincially. PST is calculated as a percentage of the selling price. Quebec's equivalent to PST is called the **Quebec Sales Tax (QST)**.

	GST	PST	QST	HST
Alberta	5%	-	-	-
British Columbia	5%	7%	-	-
Manitoba	5%	7%	-	-
Northwest Territories	5%	-	-	-
Nunavut	5%	-	-	-
Saskatchewan	5%	5%	-	-
Yukon	5%	-	-	-
Quebec	5%	-	9.975%	-
Newfoundland and Labrador	-	-	-	13%
New Brunswick	-	-	-	13%
Nova Scotia	-	-	-	15%
Ontario	-	-	-	13%
Prince Edward Island	-	-	-	14%

The **Harmonized Sales Tax (HST)** is a combination of GST and PST that is used in some Canadian jurisdictions. Figure 9.1 summarizes sales taxes across Canada.

#### Figure 9.1: Sales Taxes in Canada<sup>1</sup>

To demonstrate how sales taxes are recorded, let us review an example. Assume Perry Sales, out of Saskatchewan, purchased \$2,400 of merchandise inventory on account from a supplier, Carmen Inc., also in Saskatchewan. Perry Sales then sold this merchandise inventory to a customer for cash of \$3,600. Perry Sales' entries for the purchase, subsequent sale of merchandise, and remittance of sales taxes are:

<sup>&</sup>lt;sup>1</sup>These were the sales tax rates in effect at the time of writing, July 2014.

GST receivable is deb- ited. Because Perry Sales is a merchandiser and therefore not the final consumer, there is no PST.	{	Merchandise Inventory GST Receivable Accounts Payable – Carmen Inc. To record purchase of merchandise	120.00	2,520.00 a account.
The previous \$120 debit to GST receivable plus the \$180 credit to GST payable in this entry re- sult in a balance owing to the government of		Cash Sales PST Payable GST Payable <i>To record cash sale.</i> Cost of Goods Sold		3,600.00 180.00 180.00
\$60.		Merchandise Inventory To record the cost of the sale.	2,400.00	2,400.00
	_ (	PST Payable	180.00	
PST and GST are remit- ted to the appropriate government authority.	ł	GST Payable	180.00	120.00 240.00
	l	To record remittance of sales taxes.		

### **Short-term Notes Payable**

Short-term notes receivable were discussed in Chapter 7. A short-term note payable is identical to a note receivable except that it is a current liability instead of an asset. In Chapter 7, BDCC's customer Bendix Inc. was unable to pay its \$5,000 account within the normal 30-day period. The receivable was converted to a 5%, 60-day note receivable dated December 5, 2015. The following example contrasts the entries recorded by BDCC for the note receivable to the entries recorded by Bendix Inc. for its note payable.

Entries in BDCC's records for the note receivable:	Entries in Bendix Inc.'s records for the note payable:
Notes Receivable – Bendix 5,000 Accounts Receivable – Bendix 5,000	Accounts Payable – BDCC 5,000 Notes Payable – BDCC 5,000
<i>To record the conversion of a customer's account to a 5%, 60-day note dated December 5, 2015.</i>	To record the conversion of a supplier's account to a 5%, 60-day note dated December 5, 2015.
Interest Receivable	Interest Expense17.81Interest Payable17.81
<i>To record the adjusting entry on December 31 to accrue interest from December 5 to December 31.</i>	To record the adjusting entry on December 31 to accrue interest from December 5 to December 31.
Cash       5,041.10         Note Receivable – Bendix       5,000.00         Interest Receivable       17.81         Interest Revenue       23.29	Notes Payable – BDCC
To record the collection of the principal and interest at maturity on February 3, 2016.	To record the payment of the principal and interest at ma- turity on February 3, 2016.

Notice that the dollar amounts in the entries for BDCC are identical to those for Bendix. The difference is that BDCC is recognizing a receivable from Bendix while Bendix is recognizing a payable to BDCC.



An exploration is available on the Lyryx site. Log into your Lyryx course to run Known (Determinable) Liabilities.

#### **Estimated Current Liabilities** 9.3

LO3	-	Rec	cord
and	disc	lose	es-
tima	ted	curi	rent
liabi	lities		

An estimated liability is known to exist where the amount, although uncertain, can be estimated. Two common examples of estimated liabilities are warranties and income taxes.

### Warranty Liabilities

A warranty is an obligation incurred by the seller of a product or service to replace or repair defects. Warranties typically apply for a limited period of time. For example, appliances are often sold with a warranty for a specific time period. The seller does not know which product/service will require warranty work, when it might occur, or the amount. To match the warranty expense to the period in which the revenue was realized, the following entry that estimates the amount of warranty expense and related liability must be recorded:

General Journal					
Date	Account/Explanation	PR	Debit	Credit	
	Warranty Expense		XXX		
	Estimated Warranty Liability			XXX	
	To record estimated warranty expense				
	and related liability.				

When the warranty work is actually performed, assuming both parts and labour, the following is recorded:

General Journal					
Date	Account/Explanation	PR	Debit	Credit	
	Estimated Warranty Liability		XXX		
	Parts Inventory			XXX	
	Wages Payable			XXX	
	To record the actual costs of parts and				
	labour for warranty work.				



An exploration is available on the Lyryx site. Log into your Lyryx course to run Estimated Liabilities.

### **Income Tax Liabilities**

A corporation is taxed on the taxable income it earns. As for any entity, corporations must file a tax return annually. However, the government typically requires the corporation to make advance monthly payments based on an estimated amount. When the total actual amount of income tax is known at the end of the accounting period, the corporation will record an adjustment to reconcile any difference between the total actual tax and the total monthly tax accrued in the accounting records. For example, assume it is estimated that the total income tax for the year ended December 31, 2015 will be \$300,000. This translates into \$25,000 of income tax to be accrued at the end of each month ( $$300,000 \div 12$  months = \$25,000/month). Assume further that the government requires payments to be made by the 15th of the following month. The entries at the end of each month from January through to November would be:

	General Journal					
Date	Account/Explanation	PR	Debit	Credit		
	Income Tax Expense		25,000			
	Income Tax Payable			25,000		
	To record estimated income tax expense.					

On the 15th of each month beginning February 15th to December 15th, the following entry would be recorded:

#### 348 Debt Financing: Current and Long-term Liabilities

General Journal						
Date	Account/Explanation	PR	Debit	Credit		
	Income Tax Payable		25,000			
	Cash			25,000		
	To record payment of income tax.					

Assume that at the end of December, the corporation's actual income tax was determined to be \$297,000 instead of the originally estimated \$300,000. The entry at December 31 would be:

General Journal				
Date	Account/Explanation	PR	Debit	Credit
Dec 31	Income Tax Expense Income Tax Payable To report income tax expense; (\$25,000 x 11 months = \$275,000; \$297,000 - \$275,000 = \$22,000).		22,000	22,000

### **Contingent Liabilities**

Recall that an estimated liability is recorded when the liability is probable and the amount can be reliably estimated. A **contingent liability** exists when one of the following two criteria are satisfied:

- 1. it is not probable or
- 2. it cannot be reliably estimated.

A liability that is determined to be contingent is not recorded, rather it is disclosed in the notes to the financial statements except when there is a remote likelihood of its existence. An example of a contingent liability is a lawsuit where it is probable there will be a loss but the amount cannot be reliably determined. A brief description of the lawsuit must be disclosed in the notes to the financial statements; it would not be recorded until the amount of the loss could be reliably estimated. Great care must be taken with contingencies — if an organization intentionally withholds information, it could cause decision makers, such as investors, to make decisions they would not otherwise have made.

Contingent assets, on the other hand, are not recorded until actually realized. If a contingent asset is probable, it is disclosed in the notes to the financial statements.

## 9.4 Long-Term Liabilities—Bonds Payable

LO4 – Identify, describe, and record bonds. Corporations generally acquire long-lived assets like property, plant, and equipment through the issue of shares or long-term debt that is repayable over many years. Chapter 10 addresses the ways in which a corporation can raise funds by issuing shares, known as equity financing. This chapter discusses corporate financing by means of issuing long-term debt, known as debt financing. Types of long-term debt are typically classified according to their means of repayment.

- 1. **Bonds** pay *only interest* at regular intervals to investors. The original investment is repaid to bondholders when the bond *matures* (or comes due), usually after a number of years. Bonds are generally issued to many individual investors.
- 2. Loans are repaid in equal payments on a regular basis. The payments represent both *interest and principal* paid to creditors. Such payments are said to be *blended*. That is, each payment contains repayment of a certain amount of the original amount of the loan (the principal), as well as interest on the remaining principal balance.

Bonds are discussed in this section. Loans are expanded upon in the next section. Other types of debt, such as leases, are left for study in a more advanced accounting textbook.

### **Rights of Bondholders**

As noted above, a **bond** is a debt instrument, generally issued to many investors, that requires future repayment of the original amount at a fixed date, as well as periodic interest payments during the intervening period. A contract called a **bond indenture** is prepared between the corporation and the future bondholders. It specifies the terms with which the corporation will comply, such as how much interest will be paid and when. Another of these terms may be a restriction on further borrowing by the corporation in the future. A **trustee** is appointed to be an intermediary between the corporation and the bondholder. The trustee administers the terms of the indenture.

Ownership of a bond certificate carries with it certain rights. These rights are printed on the actual certificate and vary among bond issues. The various characteristics applicable to bond issues are the subject of more advanced courses in finance and are not covered here. However, individual bondholders always acquire two rights.

- 1. The right to receive the face value of the bond at a specified date in the future, called the *maturity date*.
- 2. The right to receive periodic interest payments at a specified percent of the bond's face value.

### **Bond Authorization**

Every corporation is legally required to follow a well-defined sequence in authorizing a bond issue. The bond issue is presented to the board of directors by management and must be approved by shareholders. Legal requirements must be followed and disclosure in the financial statements of the corporation is required.

Shareholder approval is an important step because bondholders are creditors with a prior claim on the corporation's assets if liquidation occurs. Further, dividend distributions may be restricted during the life of the bonds, and those shareholders affected usually need to approve this. These restrictions are typically reported to the reader of financial statements through note disclosure.

Assume that Big Dog Carworks Corp. decides to issue \$30 million of 12% bonds to finance its expansion. The bonds are repayable three years from the date of issue, January 1, 2015. The amount of authorized bonds, their interest rate, and their maturity date can be shown in the accounts as follows:

GENERAL LEDGER Bonds Payable – Long-Term Due Jan. 1, 2018

Acct No. 272

					ALLI	INO. 272
Date		Description	Debit	Credit	DR/CR	Balance
2015						
Jan.	1	Authorized to issue \$30,000,000				
		of 12%, 3-year bonds, due				
		January 1, 2018.				

### **Bonds in the Financial Statement**

Each bond issue is disclosed separately in the notes to the financial statements because each issue may have different characteristics. The descriptive information disclosed to readers of financial statements includes the interest rate and maturity date of the bond issue. Also disclosed in a note are any restrictions imposed on the corporation's activities by the terms of the bond indenture and the assets pledged, if any.

### **Other Issues Related to Bond Financing**

There are several additional considerations related to the issue of bonds.

#### 1. Cash Required in the Immediate and the Foreseeable Future

Most bond issues are sold in their entirety when market conditions are favourable. However, more bonds can be authorized in a particular bond issue than will be immediately sold. Authorized bonds can be issued whenever cash is required.

#### 2. Time Periods Associated with Bonds

The interest rate of bonds is associated with time, their maturity date is based on time, and other provisions — such as convertibility into share capital and restrictions on future dividend distributions of the corporation — are typically activated at a given point in time. These must also be considered, as the success of a bond issue often depends on the proper combination of these and other similar features.

### 3. Assets of the Corporation to Be Pledged

Whether or not long-lived assets like property, plant, and equipment are pledged as security is an important consideration for bondholders because doing so helps to safeguard their investments. This decision is also important to the corporation because pledging all these assets may restrict future borrowings. The total amount of authorized bonds is usually a fraction of the pledged assets, such as 50%. The difference represents a margin of safety to bondholders. The value of these assets can shrink substantially but still permit reimbursement of bondholders should the company be unable to pay the bond interest or principal, and need to sell the pledged assets.

### **Bond Characteristics**

Each corporation issuing bonds has unique financing needs and attempts to satisfy various borrowing situations and investor preferences. Many types of bonds have been created to meet these varying needs.

**Secured bonds** are backed by physical assets of the corporation. These are usually long-lived assets. When real property is legally pledged as security for the bonds, they are called **mortgage bonds**.

Unsecured bonds are commonly referred to as **debentures**. A debenture is a formal document stating that a company is liable to pay a specified amount with interest. The debt is not backed by any collateral. As such, debentures are usually only issued by large, well-established companies. Debenture holders are ordinary creditors of the corporation. These bonds usually command a higher interest rate because of the added risk for investors.

**Registered bonds** require the name and address of the owner to be recorded by the corporation or its trustee. The title to **bearer bonds** passes on delivery of the bonds to new owners and is not tracked. Payment of interest is made when the bearer clips coupons attached to the bond and presents these for payment. Bearer bonds are becoming increasingly rare.

When **serial bonds** are issued, the bonds have differing maturity dates, as indicated on the bond contract. Investors are able to choose bonds with a term that agrees with their investment plans. For example, in a \$30 million serial bond issue, \$10 million worth of the bonds may mature each year for three years.

The issue of bonds with a **call provision** permits the issuing corporation to redeem, or call, the bonds before their maturity date. The bond indenture usually indicates the price at which bonds

are callable. Corporate bond issuers are thereby protected in the event that market interest rates decline below the bond contract interest rate. The higher interest rate bonds can be called to be replaced by bonds bearing a lower interest rate.

Some bonds allow the bondholder to exchange bonds for a specified type and amount of the corporation's share capital. Bonds with this feature are called **convertible bonds**. This feature permits bondholders to enjoy the security of being creditors while having the option to become shareholders if the corporation is successful.

When **sinking fund bonds** are issued, the corporation is required to deposit funds at regular intervals with a trustee. This feature ensures the availability of adequate cash for the redemption of the bonds at maturity. The fund is called "sinking" because the transferred assets are tied up or "sunk," and cannot be used for any purpose other than the redemption of the bonds.

The corporation issuing bonds may be required to restrict its retained earnings. The **restriction of dividends** means that dividends declared cannot exceed a specified balance in retained earnings. This protects bondholders by limiting the amount of dividends that can be paid.

Investors consider the interest rates of bonds as well as the quality of the assets, if any, that are pledged as security. The other provisions in a bond contract are of limited or no value if the issuing corporation is in financial difficulties. A corporation in such difficulties may not be able to sell its bonds, regardless of the attractive provisions attached to them.

### **Recording the Issuance of Bonds at Face Value (at Par)**

Each bond has an amount printed on the face of the bond certificate. This is called the **face value** of the bond; it is also referred to as the **par-value** of the bond. When the cash received is the same as a bond's face value, the bond is said to be issued at *par*. A common face value of bonds is \$1,000, although bonds of other denominations exist. A \$30 million bond issue can be divided into 30,000 bonds, for example. This permits a large number of individuals and institutions to participate in corporate financing.

General Journal				
Date	Account/Explanation	PR	Debit	Credit
	Cash		1,000	1,000

If a bond is sold at face value, the journal entry is:

### **Recording the Issuance of Bonds at a Premium**

A \$1,000 bond is sold at a **premium** when it is sold for more than its face value. This results when the bond interest rate is higher than the market interest rate. For instance, assume Big Dog Carworks Corp. issues a bond on January 1, 2015 with a face value of \$1,000, a maturity date of

one year, and a stated or contract interest rate of 8% per year, at a time when the market interest rate is 7%. Potential investors will bid up the bond price to \$1,009.34 based on present value calculations where FV = \$1,000; PMT = \$80; i = 7 (the market rate); and n =  $1.^2$  We will round the \$1,009.34 to \$1,009 to simplify the demonstration.

The premium is the \$9 difference between the \$1,009 selling price of the bond and the \$1,000 face value. The journal entry to record the sale of the bond on January 1, 2015 is:

General Journal					
Date	Account/Explanation	PR	Debit	Credit	
Jan 1	Cash		1,009		
	Bonds Payable			1,000	
	Premium on Bonds Payable			9	
	To record the issue of 8% bonds at a pre-				
	mium.				

The Premium on Bonds Payable account is a contra liability account that is added to the value of the bonds on the balance sheet. Because the bonds mature in one year, the bond appears in the current liabilities section of the balance sheet as follows:

Liabilities		
Current		
Bonds payable	\$1,000	
Add: Premium on bonds payable	9	\$1,009

On the maturity date of December 31, 2015, the interest expense of \$80 is paid, bondholders are repaid, and the premium is written off as a reduction of interest expense.

These three journal entries would be made:

General Journal					
Date	Account/Explanation	PR	Debit	Credit	
Dec 31	Interest Expense		80		
	Cash			80	
	To record interest paid on bonds.				

General Journal					
Date	Account/Explanation	PR	Debit	Credit	
Dec 31	Bonds Payable		1,000		
	Cash			1,000	
	To record payment of bonds.				

<sup>&</sup>lt;sup>2</sup>Present Value (PV) calculations can be done using tables or a business calculator. Table values are rounded causing results to be less accurate. Since business calculators have PV functionality, all PV calculations should be done using a calculator. PV calculations are reviewed in Section 9.6. Given the variety of calculators on the market, students should take responsibility for knowing how to do PV calculations using their own calculator.

#### 354 Debt Financing: Current and Long-term Liabilities

General Journal					
Date	Account/Explanation	PR	Debit	Credit	
Dec 31	Premium on Bonds Payable		9		
	Interest Expense			9	
	To record write-off of premium against in-				
	terest.				

Alternatively, a single entry would be preferable as follows:

General Journal				
Date	Account/Explanation	PR	Debit	Credit
Dec 31	Interest Expense		71	
	Premium on Bonds Payable		9	
	Bonds Payable		1,000	
	Cash			1,080
	To record payment of bond and interest			
	on maturity date.			

Note that the interest expense recorded on the income statement would be \$71 (\$80 - 9). This is equal to the market rate of interest at the time of bond issue.

### **Recording the Issuance of Bonds at a Discount**

If the bond is sold for less than \$1,000, then the bond has been sold at a **discount**. This results when the bond interest rate is lower than the market interest rate. To demonstrate the journal entries, assume a \$1,000, one-year, 8% bond is issued by BDCC when the market interest rate is 9%. The selling amount will be \$990.83 using PV calculations where FV = \$1,000; PMT = \$80; i = 9 (the market rate); and n = 1. We will round the \$990.83 to \$991 to simplify the demonstration.

The difference between the face value of the bond (\$1,000) and the selling price of the bond (\$991) is \$9. This is the *discount*.

General Journal					
Date	Account/Explanation	PR	Debit	Credit	
Jan 1	Cash		991		
	Discount on Bonds Payable		9		
	Bonds Payable			1,000	
	To record issue of bonds at a discount.				

The journal entry to record the transaction on January 1, 2015 is:

The \$9 amount is a contra liability account and is *deducted* from the face value of the bonds on the balance sheet as follows:

Current		
Bonds payable	\$1,000	
Less: Discount on bonds payable	(9)	\$991

On December 31, 2015, when the bonds mature, the following entries would be recorded:

General Journal					
Date	Account/Explanation	PR	Debit	Credit	
Dec 31	Interest Expense Cash To record interest paid on bonds.		80	80	

General Journal					
Date	Account/Explanation	PR	Debit	Credit	
Dec 31	Bonds Payable		1,000		
	Cash			1,000	
	To record payment of bonds.				

General Journal					
Date	Account/Explanation	PR	Debit	Credit	
Dec 31	Interest Expense		9		
	Discount on Bonds Payable			9	
	To record write-off of discount against in-				
	terest.				

#### Alternatively, a single entry would be preferable as follows:

General Journal					
Date	Account/Explanation	PR	Debit	Credit	
Dec 31	Interest Expense		89		
	Bonds Payable		1,000		
	Discount on Bonds Payable			9	
	Cash			1,080	
	To record payment of bond and interest				
	on maturity date.				

The interest expense recorded on the income statement would be \$89 (\$80 + 9). This is equal to the market rate of interest at the time of bond issue.

These are simplified examples, and the amounts of bond premiums and discounts in these examples are insignificant. In reality, bonds may be outstanding for a number of years, and related premiums and discounts can be substantial when millions of dollars of bonds are issued. These premiums and discounts are *amortized* using the effective interest method over the same number of periods as the related bonds are outstanding. The amortization of premiums and discounts is an intermediate financial accounting topic and is not covered here. Refer to the Appendix Section 9.8 at the end of this chapter for discussions and illustrations regarding the use of the effective interest method for bonds issued at a premium or discount.

### **Bonds Issued in Between Interest Payments**

If investors purchase bonds on dates falling in between the interest payment dates, then the investor pays an additional interest amount. This is because the bond issuer always pays the full six months interest to the bondholder on the interest payment date because it is the easiest way to administer multiple interest payments to potentially thousands of investors. For example, if an investor purchases a bond four months after the last interest payment, then the issuer will add these additional four months of interest to the purchase price. When the next interest payment date occurs, the issuer pays the full six months interest to the purchaser. The interest amount paid and received by the bond-holder will net to two months. This makes intuitive sense given that the bonds have only been held for two months making interest for two months the correct amount.

For example, on September 1, 2016, an investor purchases **at face value**, \$100,000, 10-year, 8% bonds with interest payable each May 1 and November 1.

Bond payable	\$100,000
Accrued interest (100,000 $ imes$ 8% $ imes$ 4 $\div$ 12)	2,667
Total cash paid	\$102,667

To record the bond issuance on September 1, with four months' accrued interest:

	General Journal			
Date	Account/Explanation	PR	Debit	Credit
Sept 1, 2016	Cash		102,667	
	Bond payable			100,000
	Interest payable			2,667

To record the first semi-annual interest payment on November 1 and zero out the interest payable:

General Journal					
Date	Account/Explanation	PR	Debit	Credit	
Nov 1, 2016	Interest payable		2,667		
	Bond interest expense		1,333		
	Cash (\$100,000 $ imes$ 8% $ imes$ 6 $\div$ 12) $\ldots$ $\ldots$			4,000	

Note that the bond interest on November 1 is for the amount the bondholder is entitled to, which is two months' of interest.

The December 31 year-end accrued interest entry:

	General Journal			
Date	Account/Explanation	PR	Debit	Credit
Dec 31, 2016	Interest expense		1,333	
	Interest payable (\$100,000 $ imes$ 8% $ imes$ 2 $\div$			1,333
	12)			

#### At maturity, the May 1, 2026, entry would be:

	General Journal			
Date	Account/Explanation	PR	Debit	Credit
May 1, 2026	Bond payable		100,000	
	Cash			100,000

### **Repayment Before Maturity Date**

In some cases, a company may want to repay a bond issue before its maturity. Examples of such bonds are callable bonds, which give the issuer the right to call and retire the bonds before maturity. For example, if market interest rates drop, the issuer will want to take advantage of the lower interest rate. In this case, the reacquisition price paid to extinguish and derecognize the bond issuance will likely be slightly higher than the bond carrying value on that date, and the difference will be recorded by the issuing corporation as a loss on redemption. The company can, then, sell a new bond issuance at the new, lower interest rate.

For example, on January 1, 2016, Angen Ltd. issued bonds with a par value of \$500,000 at 99, due in 2026. On January 1, 2020, the entire issue was called at 101 and cancelled. The bond payable carrying value on the call date was \$497,000. Interest is paid annually and the discount amortized using the straight-line method. The carrying value of the bond on January 1, 2020, would be calculated as follows:

Carrying value on call date	\$497,000
Re-acquisition price (\$500,000 $ imes$ 101)	505,000
Loss on redemption	\$ 8,000

Angen Ltd. would make the following entry:

General Journal						
Date	Account/Explanation	PR	Debit	Credit		
Jan 1, 2020	Bond Payable		500,000			
	Loss on redemption of bonds		8,000			
	Cash			505,000		
	Discount on Bonds Payable			3,000		



An exploration is available on the Lyryx site. Log into your Lyryx course to run Issuance of bond at par.



An exploration is available on the Lyryx site. Log into your Lyryx course to run Recording payment of Bond Interest.

Store Supple		
100	1,500	
1,000	900	
1,500	300	
2,800	1,290	
2300		
Mice Solution	or Extense	-
		_
Office Salar 4,300	es Expense 1,400	ī
	1,400	1
	1,400 700	1
	1,400	1

An exploration is available on the Lyryx site. Log into your Lyryx course to run Pricing Bonds Using a Calculator.

Store Supp		
100	1,500	
1,000	900	
1,500	300	
2,800	1,290	
2,300		
Office Sala	ries Expense	
	ries Expense 1,400	
Office Sala		
Office Sala	1,400	
Office Sala	1,400	

An exploration is available on the Lyryx site. Log into your Lyryx course to run Issuing Bonds at a Discount.

Store Suppl			
	100 1,600		
1,000	900		
1,500	300		
2,800	1,290		
	es Expense		
Office Salar 4,300	es Espense 1,400		
		i F	
	1,400	ÍF	
	1,400	Í.	

An exploration is available on the Lyryx site. Log into your Lyryx course to run Issuing Bonds at a Premium.

## 9.5 Long-term Liabilities—Loans Payable

LO5 -	- Explain,
calculat	te, and
record	long-term
loans.	

A *loan* is another form of long-term debt that a corporation can use to finance its operations. Like bonds, loans can be *secured*, giving the lender the right to specified assets of the corporation if the debt cannot be repaid. For instance a mortgage is a loan secured by specified real estate of the company, usually land with buildings on it.

Unlike a bond, a loan is typically obtained from one lender such as a bank. Also, a loan is repaid in equal *blended* payments over a period time. These payments contain both interest payments and some repayment of principal. As well, a loan does not give rise to a premium or discount because it is obtained at the market rate of interest in effect at the time.

To demonstrate the journal entries related to long-term loans, assume BDCC obtained a threeyear, \$100,000, 10% loan on January 1, 2015 from First Bank to acquire a piece of equipment. When the loan proceeds are deposited into BDCC's bank account, the following entry is recorded:

General Journal						
Date	Account/Explanation	PR	Debit	Credit		
Jan 1	Cash		100,000			
Long-Term Note Payable				100,000		
To record 10%, 3-year, \$100,000 bank						
	loan.					

The loan is repayable in three annual blended payments. To calculate the payments, PV analysis is used whereby the following keystrokes are entered into a business calculator:

PV = 100000 (the cash received from the bank),

i = 10 (the interest rate),

n = 3 (the term of the loan is three years), and

Compute PMT.

The PMT (or payment) is -40211.48. The result is negative because payments are cash outflows. While the payments remain the same each year, the amount of interest paid decreases and the amount of principal increases. Figure 9.2 illustrates this effect.

	(a)	(b)	(c)	(d)	(e)
	Beginning	Periodic	Reduction		Ending
Year	Loan	Interest	of Loan	Total	Loan
Ended	Balance	Expense	Payable	Loan	Balance
Dec. 31	(e)	(a) x 10%	(d) - (b)	Payment	(a) - (c)
2015	\$100,000	\$10,000	\$30,211	\$40,211	\$69,789
2016	69,789	6,979	33,232	40,211	36,557
2017	36,557	3,654	36,557	40,211	-0-
		Î	\$100,000		
			<u></u>		
			ense and the p an payment.	rincipal balan	ce decrease

Figure 9.2: Effect of Blended Interest and Principal Payments

Figure 9.2 can be used to construct the journal entries to record the loan payments at the end of each year:

General Journal					
Date	Account/Explanation	PR	Debit	Credit	
Dec. 31, 2015	Interest Expense		10,000		
	Loan Payable		30,211		
	Cash			40,211	
Dec. 31, 2016	Interest Expense		6,979		
	Loan Payable		33,232		
	Cash			40,211	
Dec. 31, 2017	Interest Expense		3,654		
	Loan Payable		36,557		
	Cash			40,211	

The amounts in Figure 9.2 can also be used to present the related information on the financial statements of BDCC at each year end. Recall that assets and liabilities need to be classified as

current and non-current portions on the balance sheet. Current liabilities are amounts paid within one year of the balance sheet date. That part of the loan payable to First Bank to be paid in the upcoming year needs to be classified as a current liability on the balance sheet. The amount of the total loan outstanding at December 31, 2015, 2016, and 2017 and the current and non-current portions are shown in Figure 9.3:

A	В	С	D
	Ending loan		
Year	balance per	Current portion	(B – C)
ended Dec.	general ledger	(Fig. <u>9.2,</u> Col. C)	Long-term
31	(Fig <mark>9.2</mark> , Col. E)		portion
2015	\$69,788	\$33,232	\$36,557
2016	36,557	36,557	-0-
2017	-0-	-0-	-0-

### Figure 9.3: Current and Long-term Portions of Loan Principal

Balance sheet presentation would be as follows at the end of 2015, 2016, and 2017:

	2015	2016	2017
Current liabilities			
Current portion of bank loan	\$33,232	\$36,557	\$ -0-
Long-term liabilities			
Bank loan (Note X)	36,557	-0-	-0-

Details of the loan would be disclosed in a note to the financial statements. Only the *principal* amount of the loan is reported on the balance sheet. The *interest* expense portion is reported on the income statement as an expense. Because these loan payments are made at BDCC's year end, no interest payable is accrued or reported on the balance sheet.



An exploration is available on the Lyryx site. Log into your Lyryx course to run Equal Payments.

## 9.6 Appendix A: Present Value Calculations

Interest is the time value of money. If you borrow \$1 today for one year at 10% interest, its future value in one year is \$1.10 ( $$1 \times 110\% = $1.10$ ). The increase of 10 cents results from the interest on \$1 for the year. Conversely, if you are to pay \$1.10 one year from today, the *present value* is \$1 — the amount you would need to invest today at 10% to receive \$1.10 in one year's time (\$1.10/110% = \$1). The exclusion of applicable interest in calculating present value is referred to as *discounting*.

If the above \$1.10 amount at the end of the first year is invested for an additional year at 10% interest, its future value would be \$1.21 (\$1.10 x 110%). This consists of the original \$1 investment,

\$.10 interest earned in the first year, and \$.11 interest earned during the second year. Note that the second year's interest is earned on both the original \$1 and on the 10 cents interest earned during the first year. This increase provides an example of *compound interest* — interest earned on interest.

The following formula can be used to calculate this:

$$\mathbf{FV} = \mathbf{PV} \times (1+i)^n$$

where FV = future value, PV = present value, i = the interest rate, and n = number of periods.

Substituting the values of our example, the calculation would be  $FV = \$1[(1 + .1)^2]$ , or \$1.21.

If the *future* value of today's \$1 at 10% interest compounded annually amounts to \$1.21 at the end of two years, the *present* value of \$1.21 to be paid in two years, discounted at 10%, is \$1. The formula to calculate this is just the inverse of the formula shown above, or

$$\mathsf{PV} = \frac{\mathsf{FV}}{(1+i)^n}$$

Substituting the values of our example,

$$\mathsf{PV} = \frac{\$1.21}{(1+.1)^2}$$

That is, the present value of \$1.21 received two years in the future is \$1. The present value is always less than the future value, since an amount received today can be invested to earn a return (interest) in the intervening period. Calculating the present value of amounts payable or receivable over several time periods is explained more thoroughly below.

Instead of using formulas to calculate future and present values, a business calculator can be used where:

PV = present value

FV = future value

i = interest rate per period (for a semi-annual period where the annual interest rate is 8%, for example, i = 4% and would be entered into the calculator as '4' - not .04)

PMT = dollar amount of interest per period

n = number of periods.

The following three scenarios demonstrate how PV analysis is used to determine the issue price of a \$100,000 bond.

- 1. Big Dog Carworks Corp. issues \$100,000 of 3-year, 12% bonds on January 1, 2015 when the market rate of interest is 12%. Interest is paid semi-annually.
- 2. BDCC's bonds are issued at a premium because the market rate of interest is 8% at the date of issue.
- 3. BDCC's bonds are issued at a discount because the market rate of interest is 16% at the date of issue.

In each scenario, the bond *principal* of \$100,000 will be repaid at the end of three years, and *interest* payments of \$6,000 (calculated as  $100,000 \times 12\% \times 6/12$ ) will be received every six months for three years.

### Scenario 1: The Bond Contract Interest Rate is 12% and the Market Interest Rate Is 12%

The market interest rate is the same as the bond interest rate, therefore the bond is selling at par. The present value will be \$100,000, the face value of the bond, which can be confirmed by entering the following into a business calculator:

FV = -100000 (we enter this as a negative because it is a cash outflow — it is being paid and not received when the bond matures)

i = 6 (calculated as 12%/year  $\div$  2 periods per year)

PMT = -6000 (we enter this as a negative because it is a cash outflow — it is being paid and not received each semi-annual interest period)

n = 6 (3-year bond  $\times$  2 periods per year)

Compute PV

The PV = 100000. This result confirms that the bond is being issued at par or face value.

### Scenario 2: The Bond Contract Interest Rate is 12% and the Market Interest Rate Is 8%

The market interest rate is less than the bond interest rate, therefore the bond is selling at a premium. The present value can be determined by entering the following into a business calculator:

FV = -100000 (we enter this as a negative because it is a cash outflow — it is being paid and not received when the bond matures)

i = 4 (calculated as 8%/year  $\div$  2 periods per year)

PMT = -6000 (we enter this as a negative because it is a cash outflow — it is being paid and not received each semi-annual interest period)

n = 6 (3-year bond  $\times$  2 periods per year)

Compute PV

The PV = 110484.27. This confirms that the bond is being issued at a premium. The premium is \$10,484.27 calculated as the difference between the present value of \$110,484.27 and the face value of \$100,000.

### Scenario 3: The Bond Contract Interest Rate is 12% and the Market Interest Rate Is 16%

The market interest rate is more than the bond interest rate, therefore the bond is selling at a discount. The present value can be determined by entering the following into a business calculator:

FV = -100000 (we enter this as a negative because it is a cash outflow — it is being paid and not received when the bond matures)

i = 8 (calculated as 16%/year  $\div$  2 periods per year)

PMT = -6000 (we enter this as a negative because it is a cash outflow — it is being paid and not received each semi-annual interest period)

n = 6 (3-year bond  $\times$  2 periods per year)

Compute PV

The PV = 90754.24. This confirms that the bond is being issued at a discount. The discount is \$9,245.76 calculated as the difference between the present value of \$90,754.24 and the face value of \$100,000.

## 9.7 Appendix B: Additional Payroll Transactions

### **Net pay calculations**

A business maintains a **Payroll Register** that summarizes the hours worked for each employee per pay period. The payroll register details an employee's regular pay plus any overtime pay *before* deductions, known as **gross pay**. An employee is paid their **net pay** (gross pay less total deductions). **Payroll deductions** are amounts subtracted by the employer from an employee's gross pay. Deductions are also known as withholdings or withheld amounts. Deductions can vary depending on the employer. Some deductions are optional and deducted by the employer based on direc-

tions made by the employee. Examples of optional deductions include an employee's charitable donations or Canada Savings Bonds contributions.

Certain payroll deductions are required by law. Deductions legally required to be deducted by the employer from an employee's gross pay are income tax, Employment Insurance (EI), and Canada Pension Plan (CPP or QPP in Quebec). The amount of legally required deductions is prescribed and based on an employee's income. For more detailed information regarding the calculation of these deductions, go to: http://www.cra-arc.gc.ca/tx/bsnss/tpcs/pyrll/clcltng/menu-eng.html

Other deductions that are often withheld by employers include union dues and health care premiums.

All deductions withheld by employers must be paid to the appropriate authority. For example, income tax, EI, and CPP must be paid to the Receiver General for Canada. Charitable donations withheld by an employer would be paid to the charity as directed by the employee.



An exploration is available on the Lyryx site. Log into your Lyryx course to run Net Pay Calculations.

### **Recording Payroll**

The entry made by the employer to record payroll would debit the appropriate salary or wage expense category and credit:

- 1. Salaries Payable or Wages Payable for the net pay and
- 2. Each deduction such as El Payable, CPP Payable, etc.

To demonstrate, assume the following payroll information for Wil Stavely and Courtney Dell:

		Deductions				Distri	bution
	Gross Pay	Income Tax	EI	СРР	Net Pay	Exec Salaries	Office Wages
Dell, Courtney	5,800	1,160	106	280	4,254	5,800	
Stavely, Will	3,500	700	70	170	2,560		3,500

The payroll journal entry would be:

General Journal				
Date	Account/Explanation	PR	Debit	Credit
	Exec Salaries Expense		5,800	
	Office Wages Expense		3 <i>,</i> 500	
	Employee Income Tax Payable			1,860
	El Payable			176
	CPP (or QPP) Payable			450
	Salaries Payable			6,814
	To record payroll.			

Store Suppl		
100	1,500	
1,000	900	
1,500	300	
2,800	1,290	
Office Salar	ies Expense	
	es Espense 1,400	
Office Salar	1,400 700	
Office Salar	1,400	
Office Salar	1,400 700	

An exploration is available on the Lyryx site. Log into your Lyryx course to run Recording Payroll.

### **Recording Employer's CPP and El Amounts**

As already indicated, employers are legally required to deduct/withhold an employee's amount for each of the following from an employee's gross pay:

- 1. the employee's amount for Canada Pension Plan (CPP or QPP in Quebec) and
- 2. the employee's amount for Employment Insurance (EI).

The employer is required by law to pay Employment Insurance (EI) at the rate of 1.4 times the EI withheld from each employee. For example, if the employer withheld \$100 of EI from Employee A's gross pay, the employer would have to pay EI of \$140 (calculated as \$100 x 1.4). Therefore, the total amount of EI being paid to the government regarding Employee A is \$240 (calculated as the employee's portion of \$100 plus the employer's portion of \$140).

The employer is also required by law to pay CPP (or QPP in Quebec) of an amount that equals the employee amount. For example, if the employer withheld \$50 of CPP from Employee A's gross pay, the employer would have to pay CPP of \$50. Therefore, the total amount of CPP being paid to the government regarding Employee A is \$100 (calculated as the employee's portion of \$50 plus the employer's portion of \$50).

The journal entry to record the employer's amounts above for EI and CPP would be:

General Journal				
Date	Account/Explanation	PR	Debit	Credit
	El Expense		140	
	CPP (or QPP) Expense		50	
	El Payable			140
	CPP (or QPP) Payable			50
	To record employer's EI and CPP amounts.			



An exploration is available on the Lyryx site. Log into your Lyryx course to run Journalizing Liability for Employer Payroll Amounts.

### **Employer's Entries to Pay the Payroll Deductions**

Employers are required by law to pay/remit to the Receiver General for Canada all income tax, EI, and CPP amounts deducted/withheld from employees along with the employer's portion of EI and

CPP. Any other amounts deducted/withheld from employees such as union dues, health care premiums, or charitable donations must also be paid/remitted to the appropriate organizations. The journal entry to record these payments/remittances by the employer would debit the respective liability account and credit cash. For example, using the information from our previous example, we know that the employer withheld from the employee's gross pay \$100 of EI and \$50 of CPP. Additionally, the employer recorded its share of the EI (\$140) and CPP (\$50) amounts. The total EI to be paid is therefore \$240 and the total CPP \$100. The payment by the employer would be:

General Journal				
Date	Account/Explanation	PR	Debit	Credit
	El Payable <sup>3</sup>		240	
	CPP (or QPP <sup>4</sup> ) Payable		100	
	Cash			340
	To record employer's EI and CPP amounts.			



An exploration is available on the Lyryx site. Log into your Lyryx course to run Journalizing Payment of Employer Amounts.

### **Fringe Benefits and Vacation Benefits**

Some employers pay for an employee's benefits such as health insurance. The journal entry to record benefits would be:

General Journal				
Date	Account/Explanation	PR	Debit	Credit
	Benefits Expense		XX	
	Health Insurance Payable			XX
	To record health insurance benefits.			

Employers are also required to pay for vacation time equal to 4% of gross income. The entry to accrue vacation benefits would be:

General Journal				
Date	Account/Explanation	PR	Debit	Credit
	Benefits Expense		XX	
	Estimated Vacation Liability			XX
	To record accrual of vacation benefits.			

When vacation benefits are realized by the employee, the Estimated Vacation Liability account is debited and the appropriate liability accounts to record deductions/withholdings and net pay are credited.

<sup>&</sup>lt;sup>3</sup>Employee's \$100 portion + Employer's \$140 portion

<sup>&</sup>lt;sup>4</sup>Employee's \$50 portion + Employer's \$50 portion



An exploration is available on the Lyryx site. Log into your Lyryx course to run Recording Employee Benefits.

## 9.8 Appendix C: The Effective Interest Rate Method

Another way to calculate the interest expense when a bond is issued at a premium or discount is the **effective interest rate method**.

Below are two examples where a bond is issued at a premium or discount. The interest expense and the amortization of the premium or discount is computed using the effective interest rate method.

Note that the bond's fair value can be determined by either using the market spot rate or by performing a present value calculation. Use of the market spot rate is shown in the bond premium example, while the present value calculation is shown in the bond discount example. These are discussed next.

### Bonds Issued at a Premium

On May 1, 2016, Impala Ltd. issued a 10-year, 8%, \$500,000 face value bond at a spot rate of 102 (2% above par). Interest is payable each year on May 1 and November 1. The company uses the effective interest rate method to calculate interest expense and amortize the bond premium.

The spot rate is 102, so the amount to be paid is \$510,000 (500,000  $\times$  1.02) and, therefore, represents the fair value or present value of the bond issuance on the purchase date.

The entry for the bond issuance is:

General Journal					
Date	Account/Explanation	PR	Debit	Credit	
May 1, 2016	Cash		510,000		
	Bond payable			500,000 10,000	
	Premium on bonds payable			10,000	

Below is a portion of the effective interest rate method table:

	Payment	Interest 3.8547%	Amortization of Premium	Balance
May 1, 2016				510,000
Nov 1, 2016	20,000	19,659	341	509 <i>,</i> 659
May 1, 2017	20,000	19,646	354	509 <i>,</i> 305
Nov 1, 2017	20,000	19,632	368	508,937

Using the information from the schedule, the entries are completed below.

To record the interest payment and amortization of premium on November 1:

General Journal				
Date	Account/Explanation	PR	Debit	Credit
Nov 1, 2016	Interest expense		19,659	
	Premium on bonds payable		341	
	Cash			20,000

Recording the accrued interest at the December 31 year-end uses the relevant portion of the effective interest schedule. For example, at December 31, 2016, the table shows interest of \$19,646 and bond amortization of \$354 at May, 2017. Prorating these amounts for November and December, or two months, results in the following entry:

General Journal					
Date	Date Account/Explanation				
Dec 31, 2016	Interest expense (19,646 $ imes$ 2 $\div$ 6)		6,549		
	Premium on bonds payable (354 $ imes$ 2 $\div$ 6)		118		
	Interest payable			6,667	

To record the interest payment on May 1, 2017, interest expense and amortization will be for the remainder of the table amounts of \$19,646 and \$354 respectively:

General Journal					
Date	Account/Explanation	PR	Debit	Credit	
May 1, 2017	Interest expense (19,646 – 6,549)		13,097		
	Interest payable		6,667		
	Premium on bonds payable ( $354-118$ )		236		
	Cash			20,000	

To record the interest payment on November 1, 2017:

General Journal				
Date	Account/Explanation	PR	Debit	Credit
Nov 1, 2017	Interest expense		19,632	
	Premium on bonds payable		368	
	Cash			20,000

At maturity, the May 1, 2026, entry would be:

General Journal					
Date	Account/Explanation	PR	Debit	Credit	
May 1, 2026	Bond payable		500,000		
	Cash			500,000	

### **Bonds Issued at a Discount**

On May 1, 2016, Engels Ltd. issued a 10-year, 8%, \$500,000 face value bond with interest payable each year on May 1 and November 1. The market rate at the time of issuance is 9% and the company year-end is December 31. In this case the stated rate of 8% is less than the market rate of 9%. This means that the bond issuance is trading at a discount and the fair value, or its present value of the future cash flows, will be less than the face value upon issuance. The present value is calculated as:

20,000	PMT	(where semi-annual interest using the stated or face rate is \$500,000 $ imes$ 8% $ imes$
		$6 \div 12)$
4.5	I/Y	(where 9% market or effective interest is paid twice per year)
20	Ν	(where interest is paid twice per year for 10 years)
500,000	FV	(where a single payment of the face value is due in a future year 2026);

Expressed in the following variables string, and using a financial calculator, the present value is calculated:

Present value (PV) = (20,000 PMT, 4.5 I/Y, 20 N, 500,000 FV) = \$467,480

Had the market spot rate been used, this bond would be trading at a spot rate of 93.496 (or 93.496% of the bond's face value, which is below par). The fair value would also be \$467,480 ( $$500,000 \times 0.93496$ ).

General Journal						
DateAccount/ExplanationPRDebitCredit						
May 1, 2016	Cash		467,480			
	Discount on bonds payable		32,520			
	Bond payable			500,000		

The stated rate of 8% is less than the market rate of 9%, resulting in a present value less than the face amount of \$500,000. This bond issuance is trading at a discount. Since the market rate is greater, the investor would not be willing to purchase bonds paying less interest at the face value. The bond issuer must, therefore, sell these at a discount in order to entice investors to purchase them. The investor pays the reduced price of \$467,480. For the seller, the discount amount of \$32,520 (\$500,000 - 467,480) is then amortized over the life of the bond issuance using the effective interest rate method. The total interest expense for either method will be the same.

The interest schedule for the bond issuance is shown below:

370	Debt Financing:	Current and	Long-term	Liabilities
-----	-----------------	-------------	-----------	-------------

	Payment	Interest 4.5%	Amortization of Discount	Balance
May 1, 2016				467,480
Nov 1, 2016	20,000	21,037	1,037	468,517
May 1, 2017	20,000	21,083	1,083	469,600
Nov 1, 2017	20,000	21,132	1,132	470,732
May 1, 2018	20,000	21,183	1,183	471,915
Nov 1, 2018	20,000	21,236	1,236	473,151
May 1, 2019	20,000	21,292	1,292	474,443
Nov 1, 2019	20,000	21,350	1,350	475,793
May 1, 2020	20,000	21,411	1,411	477,203
Nov 1, 2020	20,000	21,474	1,474	478,677
May 1, 2021	20,000	21,540	1,540	480,218
Nov 1, 2021	20,000	21,610	1,610	481,828
May 1, 2022	20,000	21,682	1,682	483,510
Nov 1, 2022	20,000	21,758	1,758	485,268
May 1, 2023	20,000	21,837	1,837	487,105
Nov 1, 2023	20,000	21,920	1,920	489,025
May 1, 2024	20,000	22,006	2,006	491,031
Nov 1, 2024	20,000	22,096	2,096	493,127
May 1, 2025	20,000	22,191	2,191	495,318
Nov 1, 2025	20,000	22,289	2,289	497,607
May 1, 2026	20,000	22,392	2,392	500,000

Using the information from the schedule, the entries are completed below.

To record the interest payment on November 1:

General Journal					
Date	Account/Explanation	PR	Debit	Credit	
Nov 1, 2016	Interest expense (467,480 $ imes$ 4.5%) $\dots$		21,037		
	Discount on bonds payable			1,037	
	Cash			20,000	

Recording the accrued interest at the December 31 year-end uses the relevant portion of the effective interest schedule. For example, at December 31, 2016, the table shows interest of \$21,083 and bond amortization of \$1,083 at May, 2017. Prorating these amounts for November and December, or two months, results in the following entry

General Journal					
Date	Date Account/Explanation				
Dec 31, 2016	Interest expense (21,083 $\times$ 2 $\div$ 6)Discount on bonds payable (1,083 $\times$ 2 $\div$ 6)		7,028	361	
	Interest payable			6,667	

To record the interest payment on May 1, 2017, interest expense and amortization will be for the remainder of the table amounts of \$21,083 and \$1,083 respectively:

General Journal					
Date	Account/Explanation	PR	Debit	Credit	
May 1, 2017	Interest expense (21,083 – 7,028)		14,055		
	Interest payable		6,667		
	Discount on bonds payable (1,083 $-$			722	
	361)				
	Cash			20,000	

### At maturity, the May 1, 2026, entry would be:

General Journal							
Date Account/Explanation		PR	Debit	Credit			
May 1, 2026	Bond payable		500,000				
	Cash			500,000			

## **Summary of Chapter 9 Learning Objectives**

### LO1 – Identify and explain current versus long-term liabilities.

Current or short-term liabilities are a form of debt that is expected to be paid within the longer of one year of the balance sheet date or one operating cycle. Long-term liabilities are a form of debt that is expected to be paid beyond one year of the balance sheet date or the next operating cycle, whichever is longer. Current and long-term liabilities must be shown separately on the balance sheet.

### LO2 – Record and disclose known current liabilities.

Known current liabilities are those where the payee, amount, and timing of payment are known. Payroll liabilities are a type of known current liability. Employers are responsible for withholding from employees amounts including Employment Insurance (EI), Canada Pension Plan (CPP), and income tax, and then remitting the amounts to the appropriate authority. Sales taxes, including the Goods and Services Tax (GST) and Provincial Sales Tax (PST), must be collected by registrants and subsequently remitted to the Receiver General for Canada. Short-term notes payable, also a known current liability, can involve the accrual of interest if the maturity date falls in the next accounting period.

### LO3 – Record and disclose estimated current liabilities.

An estimated liability is known to exist where the amount, although uncertain, can be estimated. Warranties and income taxes are examples of estimated liabilities. Contingent liabilities are neither a known liability nor an estimated liability and are not recorded if they are determined to exist. A contingent liability exists when it is not probable or it cannot be realiably estimated. A contingent liability is disclosed in the notes to the financial statements.

### LO4 – Identify, describe, and record bonds.

Bonds pay interest at regular intervals to bondholders. The original investment is repaid to bondholders when the bonds mature. There are different types of bonds: secured or unsecured, as well as registered or bearer bonds. Bonds can have a variety of characteristics, including: varying maturity dates, call provisions, conversion privileges, sinking fund requirements, or dividend restrictions. Bonds are issued: (a) at par (also known as the face value) when the market interest rate is the same as the bond (or contract) interest rate; (b) at a discount when the market interest rate is higher than the bond interest rate; or (c) at a premium when the market interest rate is lower than the bond interest rate.

### LO5 – Explain, calculate, and record long-term loans.

A loan is a form of long-term debt that can be used by a corporation to finance its operations. Loans can be secured and are typically obtained from a bank. Loans are often repaid in equal blended payments containing both interest and principal.

## **Discussion Questions**

- 1. What is the difference between a current and long-term liability?
- 2. What are some examples of known current liabilities?
- 3. How are known current liabilities different from estimated current liabilities?
- 4. What are some examples of estimated current liabilities?
- 5. How is an estimated current liability different from a contingent liability?
- 6. What is a bond? ...a bond indenture? Why might a trustee be used to administer a bond indenture?
- 7. List and explain some bondholder rights.
- 8. How are different bond issues reported in the financial statements of a corporation?

- 9. What are three reasons why bonds might be redeemed before their maturity date?
- 10. Why would investors pay a premium for a corporate bond? Why would a corporation issue its bonds at a discount? Explain, using the relationship between the bond contract interest rate and the prevailing market interest rate.
- 11. How is an unamortised bond premium or discount disclosed in accordance with GAAP?
- 12. If the bond contract interest rate is greater than that required in the market on the date of issue, what is the effect on the selling price of the bond? Why?
- 13. What method is used to amortise premiums and discounts?
- 14. How is a loan payable similar to a bond? How is it different?
- 15. Distinguish between future value and present value. What is the time value of money? Why is it important?
- 16. How is the actual price of a bond determined?

## **Exercises**

#### EXERCISE 9–1 (LO1)

Ajam Inc. shows the following selected adjusted account balances at March 31, 2019:

Accounts Payable	\$ 58,000
Wages Payable	102,000
Accumulated Depreciation – Machinery	69,000
Income Taxes Payable	92,000
Note Payable, due May 15, 2021	108,000
Note Payable, due November 30, 2019	64,000
Mortgage Payable	320,000
Accounts Receivable	71,000

Note: \$240,000 of the mortgage payable balance is due one year beyond the balance sheet date; the remainder will be paid within the next 12 months.

**Required**: Prepare the liability section of Ajam's March 31, 2019 balance sheet.

On June 7, 2019, Dilby Mechanical Corp. completed \$50,000 of servicing work for a client and billed them for that amount plus GST of \$2,500 and PST of \$3,500; terms are n20.

#### Required:

- **a.** Prepare the journal entry as it would appear in Dilby's accounting records.
- **b.** Assume the receivable established on June 7 was collected on June 27. Record the entry.

## EXERCISE 9–3 (LO2) Watch video

Libra Company borrowed \$300,000 by signing a 3.5%, 45-day note payable on July 1, 2019. Libra's year-end is July 31. Round all calculations to two decimal places.

#### Required:

- **a.** Prepare the entry to record the issuance of the note on July 1, 2019.
- **b.** Prepare the entry to accrue interest on July 31, 2019.
- c. On what date will this note mature?
- **d.** Prepare the entry to record the payment of the note on the due date.

### EXERCISE 9–4 (LO3)

On January 23, 2019, Zenox Company sold \$105,000 of furniture on account that had a cost of \$82,000. All of Zenox's sales are covered by an unconditional 24-month replacement warranty. Historical data indicates that warranty costs average 2% of the cost of sales. On January 29, 2019, Zenox replaced furniture with a cost of \$2,000 that was covered by warranty.

- **a.** Prepare the journal entry to record the estimated warranty liability for January.
- **b.** Prepare the entry to record the warranty expense incurred in January.
- **c.** Assuming the Estimated Warranty Liability account had a credit balance of \$740 on January 1, 2019, calculate the balance at January 31, 2019 after the entries above were posted.

#### EXERCISE 9–5 (LO2)

An extract from the trial balance of Paragon Corporation at December 31, 2018 is reproduced below:

a.	Salaries expense (J. Smith)	Amount in unadjusted trial balance \$50,000	Amount in adjusted trial balance \$52,000
b.	Employee income taxes payable	-0-	500
с.	Employment insurance payable	1,000	96
d.	Government pension payable	-0-	160

Additional Information: Employees pay 2% of their gross salaries to the government employment insurance plan and 4% of gross salaries to the government pension plan. The company matches employees' government pension contributions 1 to 1, and employment insurance contributions 1.4 to 1.

#### Required:

- **a.** Prepare the adjusting entry that was posted, including a plausible description.
- **b.** Prepare the journal entries to record the payments on January 5, 2019 to employee J. Smith and the Government of Canada.

#### EXERCISE 9–6 (LO3)

Paul's Roofing Corporation paid monthly corporate income tax instalments of \$500 commencing February 15, 2018. The company's income before income taxes for the year ended December 31, 2018 was \$15,000. The corporate income tax rate is 40%. Paul's Roofing paid the 2018 corporate income taxes owing on January 31, 2019.

- a. Record the February 15, 2018 payment.
- **b.** Record the 2018 corporate income tax expense.
- c. Record the January 31, 2019 payment.

Leong Corporation was authorized to issue \$500,000 face value bonds on January 1, 2017. The corporation issued \$100,000 of face value bonds on that date. The bonds will mature on December 31, 2020. Interest is paid semi-annually on June 30 and December 31 each year. The bond interest rate per the terms of the indenture is 12% per year.

### EXERCISE 9–7 (LO4)

Leong Corporation was authorized to issue \$500,000 face value bonds on January 1, 2017. The corporation issued \$100,000 of face value bonds on that date. The bonds will mature on December 31, 2020. Interest is paid semi-annually on June 30 and December 31 each year. The bond interest rate per the terms of the indenture is 12% per year.

**Required**: Answer the questions for each of the following cases.

Case A: The bonds were issued at face value.

Case B: The bonds were issued for \$112,000.

Case C: The bonds were issued for \$88,000.

- a. How much cash does Leong receive for the bonds?
- **b.** How much annual interest must the corporation pay? On what amount does the corporation pay?
- **c.** Prepare the journal entry to record the sale of the bonds.
- **d.** Record the entries applicable to interest and straight-line amortization for June 30, 2017 and for December 31, 2017.

#### EXERCISE 9–8 (LO4) Bonds Issued at a Discount and Retired

On January 1, 2017, the date of bond authorization, Nevada Inc. issued a 3-year, 12-per cent bond with a face value of \$100,000 at 94. Semi-annual interest is payable on June 30 and December 31.

- **a.** Prepare journal entries to record the following transactions:
  - i. The issuance of the bonds.
  - ii. The interest payment on June 30, 2017.

- iii. The amortization of the discount on June 30, 2017 (use the straight-line method of amortization).
- **b.** Calculate the amount of interest paid in cash during 2017 and the amount of interest expense that will appear in the 2017 income statement.
- **c.** Prepare a partial balance sheet at December 31, 2017 showing how the bonds payable and the discount on the bonds should be shown on the balance sheet.
- **d.** Prepare the journal entry to record the retirement of the bonds on December 31, 2019.
- e. Prepare the journal entry on January 1, 2018, assuming the bonds were called at 102.

#### EXERCISE 9–9 (LO4) Bonds Issued at a Premium and Retired

On January 1, 2019, the date of bond authorization, Sydney Corp. issued 3-year, 12-per cent bonds with a face value of \$200,000 at 112. Semi-annual interest is payable on June 30 and December 31.

#### Required:

- **a.** Prepare the journal entries to record the following transactions:
  - i. The issuance of the bonds.
  - ii. The interest payment on June 30, 2019.
  - iii. The amortization of the premium on June 30, 2019 (use the straight-line method of amortization).
- **b.** Calculate the amount of interest paid in cash during 2019 and the amount of interest expense that will appear in the 2019 income statement. Why are these amounts different?
- **c.** Prepare a partial balance sheet at December 31, 2019 showing how the bonds payable and the premium on bonds should be shown on the balance sheet.
- **d.** Prepare the journal entry on January 1, 2022 when the bonds were called at 106.

#### EXERCISE 9–10 (LO4) Bonds Issued between Interest Dates

On September 1, 2017, Harvort Inc. issues \$100,000, 10-year, 8% bonds at par. Interest is payable each May 1 and November 1. The company year-end is December 31.

**Required**: Prepare the journal entries to record the following transactions:

- **a.** The issuance of the bonds.
- **b.** The journal entries for 2018.
- **c.** The bond at maturity.
- **d.** Prepare a partial balance sheet at December 31, 2018 showing how the bonds and interest payable should be shown on the balance sheet.

#### EXERCISE 9–11 (LO5) Long Term Loan Payable

Rosedale Corp. obtained a \$50,000 loan from Second Capital Bank on January 1, 2021. It purchases a piece of heavy equipment for \$48,000 on the same day. The loan bears interest at 6% per year on the unpaid balance and is repayable in three annual blended payments of \$18,705 on December 31 each year.

#### Required:

- **a.** Prepare the journal entries to record the following transactions:
  - i. Receipt of loan proceeds from the bank.
  - ii. Purchase of the equipment.
- **b.** Prepare the loan repayment schedule.
- c. Prepare the journal entry to record the first loan payment.
- **d.** Prepare the liabilities section of the balance sheet in good form, including all disclosures, for this loan at December 31, 2021. (Hint: The current portion of a long-term liability must be reported.)

#### EXERCISE 9–12 (LO4)

**Required**: Complete the following by responding either *premium* or *discount*.

- **a.** If the market rate of interest is 15 per cent and the bond interest rate is 10 per cent, the bonds will sell at a \_\_\_\_\_\_.
- **b.** If a bond's interest rate is 10 per cent and the market rate of interest is 8 per cent, the bonds will sell at a \_\_\_\_\_.

- **c.** In computing the carrying amount of a bond, unamortised \_\_\_\_\_\_ is subtracted from the face value of the bond.
- **d.** In computing the carrying amount of a bond, unamortised \_\_\_\_\_\_ is added to the face value of the bond.
- e. If a bond sells at a \_\_\_\_\_, an amount in excess of the face value of the bond is received on the date of issuance.
- f. If a bond sells at a \_\_\_\_\_, an amount less than the face value of the bond is received on the date of issuance.

#### EXERCISE 9–13 (LO4)

On January 1, 2019, the date of bond authorization, Nevada Inc. issued a 3-year, 12-per cent bond with a face value of \$100,000 at 94. Semi-annual interest is payable on June 30 and December 31.

**Required**: Prepare the journal entry to record the issuance of the bonds on January 1, 2019.

#### EXERCISE 9–14 (LO4)

On January 1, 2019, the date of bond authorization, Sydney Corp. issued 3-year, 12-per cent bonds with a face value of \$200,000 at 112. Semi-annual interest is payable on June 30 and December 31.

**Required**: Prepare the journal entry to record the issuance of the bonds on January 1, 2019.

#### EXERCISE 9–15 (LO5)

Rosedale Corp. obtained a \$50,000 loan from Second Capital Bank on January 1, 2019. It purchased a piece of heavy equipment for \$48,000 on the same day. The loan bears interest at 6% per year on the unpaid balance and is repayable in three annual blended payments of \$18,705 on December 31 each year.

- **a.** Prepare the journal entries to record the following transactions:
  - i. Receipt of loan proceeds from the bank.
  - ii. Purchase of the equipment.

- **b.** Prepare the loan repayment schedule.
- c. Prepare the journal entry to record the first loan payment.

## **Problems**

# PROBLEM 9–1 (LO5) Watch video

Zinc Corp. obtained a \$100,000 loan from First Capital Bank on December 31, 2015. It purchased a piece of heavy equipment for \$95,000 on January 2, 2016. The loan bears interest at 8% per year on the unpaid balance and is repayable in four annual blended payments of \$30,192 on December 31 each year, starting in 2016.

- 1. Prepare the journal entries to record the following transactions:
  - (a) Receipt of loan proceeds from the bank.
  - (b) Purchase of the equipment.
- 2. Prepare the loan repayment schedule in the following format:

Zinc Corp.									
Loan Repayment Schedule									
	A	В	С	D	Ε				
			(D – B)		(A – C)				
Year	Beginning		Reduction	Total	Ending				
Ended	Loan	Interest	of Loan	Loan	Loan				
Dec. 31	Balance	Expense	Payable	Payment	Balance				
2016									
2017									
2018									
2019									

- 3. Prepare the journal entry to record the last loan payment.
- 4. Prepare a partial balance sheet showing the loan liability at December 31, 2017

Corporations sometimes finance a large portion of their operations by issuing equity in the form of shares. This chapter discusses in detail the nature of the corporate form of organization, the different types of shares used to obtain funds for business activities, and how these transactions are recorded. It also expands on the concept of dividends.

# **Chapter 10 Learning Objectives**

LO1 – Identify and explain characteristics of the corporate form of organization and classes of shares.

- LO2 Record and disclose preferred and common share transactions including share splits.
- LO3 Record and disclose cash dividends.
- LO4 Record and disclose share dividends.
- LO5 Calculate and explain the book value per share ratio.

# **Concept Self-Check**

Use the following as a self-check while working through Chapter 10.

- 1. What are the characteristics of a corporation?
- 2. What types of shares can a corporation issue to investors?
- 3. What are the rights of common shareholders in a corporation?
- 4. How are the rights of common shareholders different from those of preferred shareholders?
- 5. How are share transactions recorded?
- 6. When both preferred and common shares are issued by a corporation, how is this disclosed in the equity section of the balance sheet?
- 7. What is meant by *authorized* shares?
- 8. How do issued shares differ from outstanding shares?

- 9. What is a share split?
- 10. How does a share split affect equity?
- 11. How are cash dividends recorded?
- 12. What is a share dividend and how is it recorded?
- 13. How does a share dividend affect equity?
- 14. What is book value and how is it calculated?

**NOTE:** The purpose of these questions is to prepare you for the concepts introduced in the chapter. Your goal should be to answer each of these questions as you read through the chapter. If, when you complete the chapter, you are unable to answer one or more the Concept Self-Check questions, go back through the content to find the answer(s). Solutions are not provided to these questions.

# **10.1** The Corporate Structure

LO1 – Identify and explain characteristics of the corporate form of organization and classes of shares. The accounting equation expresses the relationship between assets owned by a corporation and the claims against those assets by creditors and shareholders. Accounting for equity in a corporation requires a distinction between the two main sources of shareholders' equity: share capital and retained earnings. Their relationship to the accounting equation is shown in Figure 10.1.

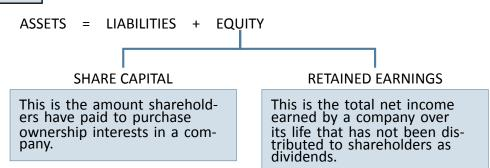


Figure 10.1: Share Capital Versus Retained Earnings

### **Corporate Characteristics**

A unique characteristic of corporations is that they are legally separate from their owners, who are called **shareholders**. Each unit of ownership of a corporation is called a **share**. If a corporation

issues 1,000 shares and you own 100 of them, you own 10% of the company. Corporations can be *privately-held* shares or *publicly-held* shares. A privately-held corporation's shares are not issued for sale to the general public. A publicly-held corporation offers its shares for sale to the general public, sometimes on a stock market like the Toronto Stock Exchange or the New York Stock Exchange.

A corporation has some of the same rights and obligations as individuals. For instance, it pays income taxes on its earnings, can enter into legal contracts, can own property, and can sue and be sued. A corporation also has distinctive features. It is separately regulated by law, has an indefinite life, its owners have limited liability, and it can usually acquire capital more easily than an individual. These features are discussed below.

#### • Creation by law

A corporation is formed under legislation enacted by a country or a political jurisdiction within it. For instance, in Canada a corporation can be formed under either federal or provincial laws. Although details may vary among jurisdictions, a legal document variously described as *articles of incorporation*, a *memorandum of association*, or *letters patent* is submitted for consideration to the appropriate government by prospective shareholders. The document lists the **classes** or types of shares that will be issued as well as the total number of shares of each class that can be issued, known as the **authorized** number of shares.

When approved, the government issues a certificate of incorporation. Investors then purchase shares from the corporation. They meet and elect a board of directors. The board formulates corporation policy and broadly directs the affairs of the corporation. This includes the appointment of a person in charge of day-to-day operations, often called a president, chief executive officer, or similar title. This person in turn has authority over the employees of the corporation.

A shareholder or group of shareholders who control more than 50% of the voting shares of a corporation are able to elect the board of directors and thus direct the affairs of the company. In a large public corporation with many shareholders, minority shareholders with similar ideas about how the company should be run sometimes delegate their votes to one person who will vote on their behalf by signing a **proxy** statement. This increases their relative voting power, as many other shareholders may not participate in shareholders' meetings.

Shareholders usually meet annually to vote for a board of directors — either to re-elect the current directors or to vote in new directors. The board meets regularly, perhaps monthly or quarterly, to review the operations of the corporation and to set policies for future operations. The board may decide to distribute some assets of the corporation as a dividend to shareholders. It may also decide that some percentage of the assets of the corporation legally available for dividends should be made unavailable; in this case, a *restriction* is created. Accounting for such restrictions is discussed later in this chapter.

Wherever it is incorporated, a company is generally subject to the following regulations:

1. It must provide timely financial information to investors.

- 2. It must file required reports with the government.
- 3. It cannot distribute profits arbitrarily but must treat all shares of the same class alike.
- 4. It is subject to special taxes and fees.

Despite these requirements, a corporation's advantages usually outweigh its disadvantages when compared to other forms of business such as a proprietorship or partnership. These features of a corporation are described further below. Proprietorships and partnerships are discussed in more detail in Chapter 13.

### • Indefinite life

A corporation has an existence separate from that of its owners. Individual shareholders may die, but the corporate entity continues. The life of a corporation comes to an end only when it is dissolved, becomes bankrupt, or has its charter revoked for failing to follow laws and regulations.

### • Limited liability

The corporation's owners are liable only for the amount that they have invested in the corporation. If the corporation fails, its assets are used to pay creditors. If insufficient assets exist to pay all debts, there is no further liability on the part of shareholders. This situation is in direct contrast to a proprietorship or a partnership. In these forms of organization, creditors have full recourse to the personal assets of the proprietorship or partners if the business is unable to fulfill its financial obligations. For the protection of creditors, the limited liability of a corporation must be disclosed in its name. The words "Limited," "Incorporated," or "Corporation" (or the abbreviations Ltd., Inc., or Corp.) are often used as the last word of the name of a company to indicate this corporate form.

### • Ease of acquiring capital

Issuing shares allows many individuals to participate in the financing of a corporation. Both small and large investors are able to participate because of the relatively small cost of a share, and the ease with which ownership can be transferred — shares are simply purchased or sold. Large amounts of capital can be raised by a corporation because the risks and rewards of ownership can be spread among many investors.

A corporation only receives money when shares are first issued. Once a share is issued, it can be bought and sold a number of times by various investors. These subsequent transactions between investors do not affect the corporation's balance sheet.

### **Income Taxes on Earnings**

Because corporations are considered separate legal entities, they pay income taxes on their earnings. To encourage risk-taking and entrepreneurial activity, certain types of corporations may be taxed at rates that are lower than other corporations and individual shareholders' income tax rates. This can encourage research and development activity or small-company start-ups, for instance.

### **Classes of Shares**

There are many types of shares, with differences related to voting rights, dividend rights, liquidation rights, and other preferential features. The rights of each shareholder depend on the class or type of shares held.

Every corporation issues **common shares**. The rights and privileges usually attached to common shares are outlined below.

- The right to participate in the management of the corporation by voting at shareholders' meetings (this participation includes voting to elect a board of directors; each share normally corresponds to one vote).
- The right to receive dividends when they are declared by the corporation's board of directors.
- The right to receive assets upon liquidation of the corporation.
- The right to appoint auditors through the board of directors.

For other classes of shares, some or all of these rights are usually restricted. The articles of incorporation may also grant the shareholders the **pre-emptive** right to maintain their proportionate interests in the corporation if additional shares are issued.

If the company is successful, common shareholders may receive dividend payments. As well, the value of common shares may increase. Common shareholders can submit a proposal to raise any matter at an annual meeting and have this proposal circulated to other shareholders at the corporation's expense. If the corporation intends to make fundamental changes in its business, these shareholders can often require the corporation to buy their shares at their fair value. In addition, shareholders can apply to the courts for an appropriate remedy if they believe their interests have been unfairly disregarded by the corporation.

Some corporations issue different classes of shares in order to appeal to as large a group of investors as possible. This permits different risks to be assumed by different classes of shareholders in the same company. For instance, a corporation may issue common shares but divide these into different classes like class A and class B common shares. When dividends are declared, they might only be paid to holders of class A shares.

**Preferred shares** is a class of share where the shareholders are entitled to receive dividends before common shareholders. These shares usually do not have voting privileges. Preferred shareholders typically assume less risk than common shareholders. In return, they receive only a limited amount of dividends. Issuing preferred shares allows a corporation to raise additional capital without requiring existing shareholders to give up control. Preferred shares are listed before common shares in the equity section of the balance sheet. Other characteristics of preferred shares and dividend payments are discussed later in this chapter.

The shares of a corporation can have a different status at different points in time. They can be **unissued** or **issued**, issued and **outstanding**, or issued and reacquired by the corporation (called **treasury shares**). The meaning of these terms is summarized in Figure 10.2:

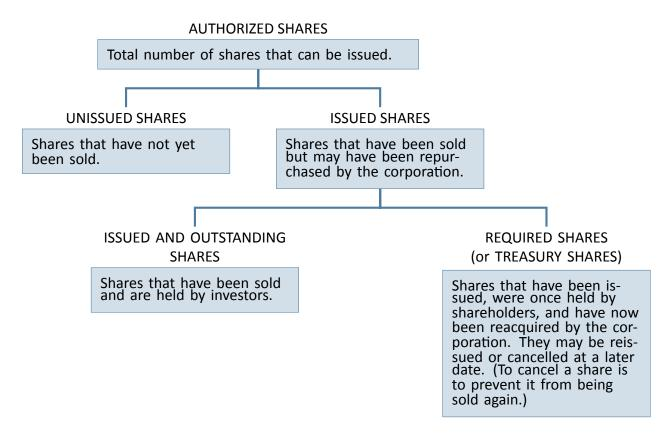


Figure 10.2: Status of Shares

### The Debt Versus Equity Financing Decision

Many factors influence management in its choice between the issue of debt and the issue of share capital. One of the most important considerations is the potential effect of each of these financing methods on the present shareholders.

Consider the example of Old World Corporation, which has 100,000 common shares outstanding, is a growth company, and is profitable. Assume Old World requires \$30 million in cash to finance

a new plant. Management is currently reviewing three financing options:

- 1. Issue 12% debt, due in three years
- 2. Issue 300,000 preferred shares at \$100 each (dividend \$8 per share annually)
- 3. Issue an additional 200,000 common shares at \$150 each.

Management estimates that the new plant should result in income before interest and tax of \$6 million. Management has prepared the following analysis to compare and evaluate each financing option.

	Plan 1:	<i>Plan 2:</i> Issue Preferred	<i>Plan 3:</i> Issue Common
	Issue Debt	Shares	Shares
Income before interest and income taxes	\$ 6,000,000	\$ 6,000,000	\$ 6,000,000
Less: Interest expense (\$30M x 12%)	(3,600,000)	-0-	-0-
Income before taxes	\$ 2,400,000	\$ 6,000,000	\$ 6,000,000
Less: Income taxes assumed to be 50%	(1,200,000)	(3,000,000)	(3,000,000)
Net income	1,200,000	3,000,000	3,000,000
Less: Preferred dividends (300,000 x \$8 per share)	-0-	(2,400,000)	-0-
Net income available to common shareholders	\$ 1,200,000	\$ 600,000	\$ 3,000,000
Number of common shares outstanding	100,000	100,000	300,000
Earnings per common share $^1$	\$ 12	\$ 6	\$ 10

Plan 1, the issue of debt, has several advantages for existing common shareholders.

#### • Advantage 1: Earnings per share

If the additional long-term financing were acquired through the issue of debt, the corporate earnings per share (EPS) on each common share would be \$12. This EPS is greater than the EPS earned through financing with either preferred shares or additional common shares. On this basis alone, the issue of debt is more financially attractive to existing common shareholders.

### • Advantage 2: Control of the corporation

<sup>1</sup> The amount of net income earned in a year can be divided by the number of common shares outstanding to establish how much return has been earned for each outstanding share. EPS is calculated as:

Net income

Number of common shares outstanding

EPS is quoted in financial markets and is disclosed on the income statement of publicly-traded companies. It is discussed in more detail in Chapter 12.

Creditors have no vote in the affairs of the corporation. If additional common shares were issued, there might be a loss of corporate control by existing shareholders because ownership would be distributed over a larger number of shareholders, or concentrated in the hands of one or a few new owners. In the Old World case, issuing common shares would increase the number threefold from 100,000 to 300,000 shares.

### • Advantage 3: Income taxes expense

Interest expense paid on debt is deductible from income for income tax purposes. Dividend payments are distributions of retained earnings, which is after-tax income. Thus, dividends are not deductible again for tax purposes. With a 50% income tax rate, the after-tax interest expense to the corporation is only 6% (12% x 50%), with the other 6% being used to offset income tax that would be otherwise due. However, for preferred shares 8% (\$8/\$100) of the money raised will be paid to the new shareholders as preferred dividends in the first year.

### **Debt Financing Disadvantages**

There are also some disadvantages in long-term financing with debt that must be carefully reviewed by management and the board of directors. The most serious disadvantage is the possibility that the corporation might earn less than \$6 million before interest expense and income taxes. The interest expense is a fixed amount. It must be paid to creditors at specified times, unlike dividends.

Another disadvantage is the fact that debt must be repaid at maturity, whether or not the corporation is financially able to do so. Shares do not have to be repaid.



An exploration is available on the Lyryx site. Log into your Lyryx course to run Debt vs Equity Financing.

# **10.2** Recording Share Transactions

LO2 – Record and disclose preferred and common share transactions including share splits. Shares have a **stated (or** *nominal***) value**—the amount for which they are issued. Alternatively, but rarely, shares will have a **par-value** which is the amount stated in the corporate charter below which shares cannot be sold upon initial offering. For consistency, we will assume all shares have a stated value.

To demonstrate the issuance and financial statement presentation of shares, assume that New World Corporation is authorized to issue share capital consisting of an unlimited number of voting common shares and 100,000 non-voting preferred shares.

**Transaction 1:** On January 1, 2015, New World sells 1,000 common shares to its first shareholders for \$10 per share, or \$10,000 cash. New World records the following entry:

	General Journal				
Date	Account/Explanation	PR	Debit	Credit	
Jan 1	Cash		10,000		
	Common Shares			10,000	
	To record the issuance of 1,000 common				
	shares at \$10 per share.				

**Transaction 2:** On February 1, 2015, 2,500 preferred shares are issued to the owner of land and buildings that have a fair value of \$35,000 and \$50,000, respectively. The journal entry to record this transaction is:

	General Journal					
Date	Account/Explanation	PR	Debit	Credit		
Feb 1	Land		35,000			
	Building		50,000			
	Preferred Shares			85,000		
	To record the issuance of 2,500 preferred					
	shares in exchange for land and buildings.					

Usually, one or more individuals decide to form a corporation and before the corporation is created, may then use their own funds to pay for legal and government fees, travel and promotional costs, and so on. When the corporation is legally formed, it is not unusual for the corporation to issue shares to these organizers for these amounts. These expenditures are referred to as **organization costs** (**start-up costs**) and are expensed.

**Transaction 3:** On March 1, 2015, 500 common shares are issued to the organizers of New World to pay for their services, valued at \$5,000. The journal entry to record this transaction is:

	General Journal			
Date	Account/Explanation	PR	Debit	Credit
Mar 1	Organization Expense Common Shares To record the issuance of 500 common		5,000	5,000
	shares in exchange for organization efforts.			

Assuming no further share transactions and a retained earnings balance of \$480,000, the equity section of the New World Corporation balance sheet would show the following at December 31, 2015:

Heading required when there is more than one share capital account on a Equity Section of the Balance Sheet classified balance sheet. - 100,000 shares authorized →Contributed capital means there are 100,000 shares available for sale. Preferred shares, 100,000 shares authorized, 2,500 shares issued and outstanding ..... \$85.000 Common shares, unlimited shares authorized, →1,500 shares issued and outstanding..... 15,000 \$\$100,000 Total contributed capital ..... 480,000 Retained earnings ..... Total equity ..... \$580,000 1,500 shares issued A Total contributed capital means 1,500 shares subtotal is required if there is have been sold. more than one class of shares.

1,500 shares outstanding means 1,500 shares are held by shareholders (shares that have been issued but are not outstanding means the corporation purchased its own shares).

**Transaction 4:** Corporate legislation permits a company to reacquire some of its shares, provided that the purchase does not cause insolvency. A company can repurchase and then cancel the repurchased shares. When repurchased shares are cancelled, they are no longer issued and no longer outstanding. A company can also repurchase shares and then hold them in treasury. Treasury shares are issued but not outstanding. A company can use treasury shares for purposes such as giving to employees as an incentive or bonus.

Assume that New World Corporation decides to repurchase 200 common shares on December 1, 2016 and hold them in treasury. Assume that the price of each share is the average issue price of the outstanding common shares, or \$10. The journal entry to record the repurchase is:

	General Journal			
Date	Account/Explanation	PR	Debit	Credit
Dec 1	Common Shares Cash To record the repurchase of 200 common shares at \$10 per share to be held in trea- sury.		2,000	2,000

Assuming no further transactions, the equity section of the New World Corporation balance sheet would show the following at December 31, 2016:

#### **Equity Section of the Balance Sheet**

Contributed capital		
Preferred shares, 100,000 shares authorized,		
2,500 shares issued and outstanding	\$85,000	
Common shares, unlimited shares authorized,		
1,500 shares issued; 1,300 shares outstanding	13,000	
Total contributed capital		\$98,000
Retained earnings		480,000
Total equity		\$578,000

Notice that the repurchase of shares caused a decrease in both the paid-in capital for the common shares (\$2,000 decrease) and in the number of shares outstanding decreased (decreased by 200 shares). If the 200 shares had been cancelled, both the number of shares issued and outstanding would have decreased by 200 shares.

#### **Transaction 5: Shares Retirement**

. . . . .

If New World Corporation decides to repurchase and cancel 100 common shares on December 15, 2016. Assume that the purchase price is \$9, which is less than the average issue price of \$10 per share. The entry would be:

	General Journal				
Date	Account/Explanation	PR	Debit	Credit	
Dec 15	Common Shares ( $10 \times 100$ shares)		1,000		
	Contributed surplus, shares retirement			100	
	Cash ( $\$9  imes 100$ shares)			900	
	To record the repurchase of 100 common				
	shares at \$9 per share.				

The contributed surplus account is reported in the equity section of the balance sheet, below the share capital accounts. The share capital accounts and the contributed capital account are then subtotalled and reported as **total contributed capital** of \$99,100 as shown below:

#### Equity Section of the Balance Sheet

Contributed capital		
Preferred shares, 100,000 shares authorized,		
2,500 shares issued and outstanding	\$85,000	
Common shares, unlimited shares authorized,		
1,400 shares issued and outstanding	14,000	
Contributed surplus	100	
Total contributed capital		\$99,100
Retained earnings		480,000
Total equity		\$579,100

If New World Corporation also repurchases and cancels another 150 common shares on December 17, 2016, at a price of \$11, this is more than the average issue price of \$10 per share, and the entry would be:

#### 392 Equity Financing

	General Journal				
Date	Account/Explanation	PR	Debit	Credit	
Dec 17	Common Shares ( $10 \times 150$ shares)		1,500		
	Contributed suplus, shares retirement		100		
	Retained earnings		50		
	Cash ( $$11  imes 150$ shares)			1650	
	To record the repurchase of 150 common				
	shares at \$11 per share.				

The excess of the purchase price of \$11 over the average shares issue price of \$10 totals \$150 for 150 shares. This would be debited to retained earnings. However, in this case, New World already has contributed surplus of \$100 from the December 15 shares cancellation, so this amount must be reversed first. The remainder, or \$50, is debited to retained earnings.



An exploration is available on the Lyryx site. Log into your Lyryx course to run Issuing Share Capital.

### **Share Splits**

A corporation may find its shares are selling at a high price on a stock exchange, perhaps putting them beyond the reach of many investors. To increase the marketability of a corporation's shares, management may opt for a **share split**. A share split increases the number of shares issued and outstanding, and lowers the cost of each new share. The originally-issued shares are exchanged for a larger number of new shares.

Assume that on December 1, 2017 New World Corporation declares a 3-for-1 common share split. This results in three new common shares replacing each currently-issued and outstanding common share. The number of issued and outstanding shares has now been tripled. The market price of each share will decrease to about one-third of its former market price. Since there is no change in the dollar amount of common shares, no debit-credit entry is required to record the share split. Instead, a memorandum entry would be recorded in the general ledger indicating the new number of shares issued and outstanding, as follows:

		Common Shares			Acct	. No. 320
Date		Description	Debit	Credit	DR/CR	Balance
2017						
Dec.	1	Memorandum Entry:				
		Because of a 3-for-1 share split, the issued	and outsta	nding comm	on shar	es
		increased, respectively, from 1,500 and 1,	300 to 4,500	and 3,900.		

The dollar amount shown on the balance sheet and statement of changes in equity will not change. The only change is an increase in the number of issued and outstanding common shares. After the share split, the equity section of the New World Corporation would appear as follows:

The number of common shares is-	
sued changed from 1,500 shares	
before the share split to 4,500 after Equity Section of the Balance Sheet	The paid-in
the share split.	capital is not
Contributed capital	affected by a
Preferred shares, 100,000 shares authorized,	share split.
2,500 shares issued and outstanding \$85,000	
Common shares, unlimited shares authorized,	
4,500 shares issued; 3,900 shares outstanding 13,000	K
Total contributed capital	\$98,000
Retained earnings	480,000
	\$578,000
Total equity	3378,000
The number of common shares outstanding	
changed from 1,300 shares before the share	

changed from 1,300 shares before the share split to 3,900 after the share split.



An exploration is available on the Lyryx site. Log into your Lyryx course to run Share Splits.

# **10.3** Cash Dividends

LO3 – Record and disclose cash dividends. Both creditors and shareholders are interested in the amount of assets that can be distributed as dividends. Dividends The paid-in share capital is not available for distribution as dividends. This helps protect creditors by preventing shareholders from withdrawing assets as dividends to the point where remaining assets become insufficient to pay creditors. For example, assume total assets are \$40,000; total liabilities \$39,000; and total equity \$1,000, consisting of \$900 in common shares and \$100 of retained earnings. The maximum dividends that could be declared in this situation is \$100, the balance in retained earnings.

### **Dividend Policy**

Sometimes the board of directors may choose not to declare any dividends. There may be financial conditions in the corporation that make the payment impractical.

• Consideration 1: There may not be adequate cash

Corporations regularly reinvest their earnings in assets in order to make more profits. In this way, growth occurs and reliance on creditor financing can be minimized. As a result, there may not be

enough cash on hand to declare and pay a cash dividend. The assets of the corporation may be tied up in property, plant, and equipment, for instance.

• Consideration 2: A policy of the corporation may preclude dividend payments

Some corporations pay no dividends. Instead, they reinvest their earnings in the business. Shareholders generally benefit through increased earnings, reflected in increased market price for the corporation's shares. A stated policy to this effect can apprise investors. This type of dividend policy is often found in growth-oriented corporations.

• Consideration 3: No legal requirement that dividends have to be paid

The board of directors may decide that no dividends should be paid. Legally, there is no requirement to do so. If shareholders are dissatisfied, they can elect a new board of directors or sell their shares.

### • Consideration 4: Dividends may be issued in shares of the corporation rather than in cash

*Share dividends* may be issued to conserve cash or to increase the number of shares to be traded on the stock market. Shares dividends are discussed in Section 10.4.

### **Dividend Declaration**

Dividends can be paid only if they have been officially declared by the board of directors. The board must pass a formal resolution authorizing the dividend payment. Notices of the dividend are then published. Once a dividend declaration has been made public, the dividend becomes a liability and must be paid. An example of a dividend notice is shown in Figure 10.3.

New World Corporation Dividend Notice

On May 25, 2016 the board of directors of New World Corporation declared a dividend of \$0.50 per share on common shares outstanding (3,900). The dividend will be paid on June 26, 2016 to shareholders of record on June 7, 2016.

By order of the board

[signed] Lee Smith Secretary May 25, 2016 There are three dates associated with a dividend. Usually dividends are declared on one date, the **date of declaration** (May 25, 2016 in this case); they are payable to shareholders on a second date, the date of record (June 7, 2016); and the dividend is paid on a third date, the **date of payment** (June 26, 2016).

### **Date of Declaration**

The dividend declaration provides an official notice of the dividend. It specifies the amount of the dividend as well as which shareholders will receive the dividend. The liability for the dividend is recorded in the books of the corporation at its declaration date.

The following entry would be made in the general ledger of New World Corporation on May 25, 2016, the date of declaration:

General Journal				
Date	Account/Explanation	PR	Debit	Credit
May 25	Cash Dividends Declared		1,950	
	Dividends Payable			1,950
	To record \$0.50 per common share			
	cash dividend declared; 3,900 shares x			
	\$0.50/share = \$1,950.			

OR

	General Journal					
Date	Account/Explanation	PR	Debit	Credit		
May 25	Retained Earnings		1,950			
	Dividends Payable			1,950		
	To record \$0.50 per common share					
	cash dividend declared; 3,900 shares x					
	\$0.50/share = \$1,950.					

If, as shown in the second entry above, retained earnings is debited instead of cash dividends declared, a closing entry is not required for dividends during the closing process.

### **Date of Record**

Shareholders who own shares on the date of record will receive the dividend even if they have sold the shares before the dividend is actually paid. No journal entry is made in the accounting records for the date of record.

### **Date of Payment**

The dividend is paid on this date and recorded as:

	General Journal						
Date	Account/Explanation	PR	Debit	Credit			
	Dividends Payable		1,950				
	Cash			1,950			
	To record payment of dividend.						



An exploration is available on the Lyryx site. Log into your Lyryx course to run Dividends.

### **Preferred Shareholder Dividends**

Preferred shares are offered to attract investors who have lower tolerance for risk than do common shareholders. Preferred shareholders are content with a smaller but more predictable share of a corporation's profits. For instance, preferred shareholders are entitled to dividends before any dividends are distributed to common shareholders. Also, most preferred shares specifically state what amount of dividends their holders can expect each year. For example, owners of \$8 preferred shares would be paid \$8 per share held each year. These dividends are often paid even if the corporation experiences a net loss in a particular year.

Preferred shares may also have other dividend preferences, depending on what rights have been attached to preferred shares at the date of incorporation. One such preference is the accumulation of undeclared dividends from one year to the next — referred to as *cumulative dividends*. Discussion of other preferences is beyond the scope of this introductory textbook. Cumulative dividends are discussed in the next section.

### **Cumulative Dividend Preferences**

**Cumulative preferred shares** require that any unpaid dividends accumulate from one year to the next and are payable from future earnings when a dividend is eventually declared by a corporation. These accumulated dividends must be paid before any dividends are paid on common shares. The unpaid dividends are called **dividends in arrears**. Dividends in arrears are not recorded as a liability on the balance sheet of the company until they have been declared by the board of directors. However, disclosure of dividends in arrears must be made in a note to the financial statements.

If a preferred share is **non-cumulative**, a dividend not declared by the board of directors in any one year is never paid to shareholders.



An exploration is available on the Lyryx site. Log into your Lyryx course to run Allocating Dividends.

# **10.4** Share Dividends

LO4 – Record and disclose share dividends. A **share dividend** is a dividend given to shareholders in the form of shares rather than cash. In this way, the declaring corporation is able to retain cash in the business and reduce the need to finance its activities through borrowing. Like a cash dividend, a share dividend reduces retained earnings. However, a share dividend does not cause assets to change. Instead, it simply transfers an amount from retained earnings to contributed capital. Total assets, total liabilities, and total equity remain unchanged when there is a share dividend. Like a cash dividend, there are three dates regarding a share dividend: date of declaration, date of record, and date of distribution. Notice that there is no 'date of payment' as there was for a cash dividend. This is because there is no cash payment involved for a share dividend. Instead, shares are distributed, or given, to the shareholders.

### **Accounting for Share Dividends**

To demonstrate a share dividend, assume that the Sherbrooke Corporation declares a 10% share dividend to common shareholders. The share dividend is declared on December 15, 2015 payable to shareholders of record on December 20, 2015. The share dividend is distributed on January 10, 2016. At the time of the dividend declaration, the shares were trading on the stock exchange at \$4 per share and the equity of the corporation consisted of the following:

Common shares; 20,000 shares authorized;	
5,000 shares issued and outstanding	\$25,000
Retained earnings	100,000
Total equity	\$125,000

The 10% share dividend equals 500 shares (calculated as 5,000 outstanding shares x 10% share dividend). The market price on the date of declaration is used to record a share dividend. On the declaration date, the journal entry to record the share dividend is:

#### 398 Equity Financing

General Journal						
Date	Account/Explanation	PR	Debit	Credit		
Dec 15	Share Dividends Declared		2,000			
	Common Share Dividends Dis-			2,000		
	tributable					
	To record declaration of share dividend;					
	5,000 shares x 10% = 500 shares; 500					
	shares x \$4 = \$2,000.					

#### OR

	General Journal							
Date	Account/Explanation	PR	Debit	Credit				
Dec 15	Retained Earnings Common Share Dividends Dis- tributable To record declaration of share dividend; 5,000 shares x 10% = 500 shares; 500 shares x \$4 = \$2,000.		2,000	2,000				

If, as shown in the second entry above, retained earnings is debited instead of share dividends, a closing entry is not required for dividends during the closing process. Common Share Dividends Distributable is an equity account, specifically, a share capital account.

On the share dividend distribution date, the following entry is recorded:

	General Journal					
Date	Account/Explanation	PR	Debit	Credit		
Jan 10	Common Share Dividends Distributable		2,000			
	Common Shares			2,000		
	To record distribution of share dividend.					

The effect of these entries is to transfer \$2,000 from retained earnings to share capital. No assets are paid by the corporation when the additional shares are issued as a share dividend, and therefore the total equity remains unchanged.

### Is There Any Change in the Investor's Percentage of Corporate Ownership Because of a Share Dividend?

Since a share dividend is issued to all shareholders of a particular class, as a result of a share dividend, each shareholder has a larger number of shares. However, ownership percentage of the company remains the same for each shareholder, as illustrated below, for the four shareholders of Sherbrooke Corporation.

Each shareholder has received a 10% share dividend but their ownership percentage of the company remains constant. Since total equity does not change when there is a share dividend, the proportion owned by each shareholder does not change.

	Corporate ownership						
	Before sh	are dividend	After sha	ire dividend			
Shareholder	Shares	Percent	Shares	Percent			
1	1,000	20%	1,100	20%			
2	500	10%	550	10%			
3	2,000	40%	2,200	40%			
4	1,500	30%	1,650	30%			
	5,000	100%	5,500	100%			



An exploration is available on the Lyryx site. Log into your Lyryx course to run Share Dividends.

# 10.5 Book Value

LO5	– Calcu	ulate
and	explain	the
book	value	per
share	e ratio.	

The **book value** of a share is the amount of net assets represented by one share. When referring to common shares, book value represents the amount of net assets not claimed by creditors and preferred shareholders. When referring to preferred shares, book value represents the amount that preferred shareholders would receive if the corporation were liquidated.

Book value per preferred share =

Paid-in capital for preferred shares plus dividends in arrears Number of preferred shares outstanding

Book value per common share =

Total equity less (paid-in capital for preferred shares plus dividends in arrears) Number of common shares outstanding

### **Calculation of the Book Value of Shares**

The calculation of the book value of preferred and common shares can be illustrated by using the following data:

#### Equity Section of the Balance Sheet

\$30,000
105,000
\$135,000
¢

Book value is calculated as:

Preferred share	es	Common shares		
Dividends in arrears	\$ 5 <i>,</i> 000	Total equity	\$135,000	
Plus: Paid-in capital	10,000	Less: Preferred claims	15,000	
Balance	\$15,000	Balance	\$120,000	
Shares outstanding	1,000	Shares outstanding	60,000	
Book value per share	\$15	Book value per share	\$2	

Comparison of book value with market value provides insight into investors' evaluations of the corporation. For instance, if the book value of one common share of Corporation A is \$20 and its common shares are traded on a public stock exchange for \$40 per share (market value), it is said to be trading for "two times book value." If Corporation B is trading for three times book value, investors are indicating that the future profit prospects for corporation B are higher than those for Corporation A. They are willing to pay proportionately more for shares of Corporation B than Corporation A, relative to the underlying book values.

Some shares regularly sell for less than their book value on various stock exchanges. This does not necessarily mean they are a bargain investment. The market price of a share is related to such factors as general economic outlook and perceived potential of the company to generate earnings.



An exploration is available on the Lyryx site. Log into your Lyryx course to run Book Value per Share.

# **10.6** Appendix A: Reporting for Multiple Classes of Shares

Multiple classes of shares are to be separately reported in the financial statements. For example, in Section 10.5 the equity portion of the balance sheet has separated the preferred shares and common shares. This provides important information about the composition of the company's share capital for its shareholders and creditors. Recall that preferred shares are entitled to receive dividends before common shareholders.

Another statement affected by multiple classes of shares is the statement of changes in equity, where multiple classes of shares are to be separately reported, as shown below using some sample

data:

#### Sample Company Ltd. Statement of Changes in Equity For the year ended December 31, 2017

	Preferred	Common	Retained	Total
	Shares	Shares	Earnings	Equity
Jan 1, 2017, opening balance	\$ 5,000	\$ 15,000	\$ 80,000	\$100,000
Additional shares issued	5,000	5,000		10,000
Dividends declared			(12,000)	(12,000)
Net income			20,000	20,000
Dec 31, 2017, closing balance	\$ 10,000	\$ 20,000	\$ 88,000	\$118,000

# **Summary of Chapter 10 Learning Objectives**

LO1 – Identify and explain characteristics of the corporate form of organization and classes of shares.

A corporation is a legal entity that is separate from its owners, known as shareholders. The board of directors is responsible for corporate policy and broad direction of the corporation, including hiring the person in charge of day-to-day operations. A corporation has an indefinite life, its shareholders have limited liability, it can acquire capital more easily than a sole proprietorship or partnership, and it pays income taxes on its earnings since it is a separate legal entity. A corporation can issue common and preferred shares. Common shares have voting rights while preferred shares do not. Preferred shares are listed before common shares in the equity section of the balance sheet. Preferred shareholders are entitled to receive dividends before common shareholders. Authorized shares are the total number of shares that can be issued or sold. Shares that have been issued can be repurchased by the corporation and either held in treasury for subsequent sale/distribution or cancelled. Outstanding shares are those that have been issued and are held by shareholders. Shares repurchased by a corporation are not outstanding shares.

# LO2 – Record and disclose preferred and common share transactions including share splits.

Common and preferred shares can be issued for cash or other assets. Organization costs are expensed when incurred and organizers sometimes accept shares in lieu of cash for their work in organizing the corporation. When more than one type of share has been issued, the equity section of the balance sheet must be classified by including a Contributed Capital section. When a corporations shares are selling at a high price, a share split may be declared to increase the marketability of the shares. There is no journal entry for a share split. Instead, a memorandum entry is entered into the records detailing the split. A share split increases the number of shares but does not change any of the dollar amounts on the financial statements.

### LO3 – Record and disclose cash dividends.

Cash dividends are a distribution of earnings to the shareholders and are declared by the board of directors. On the declaration date, cash dividends declared (or retained earnings) is debited and dividends payable is credited. On the date of record, no journal entry is recorded. Shareholders who hold shares on the date of record are eligible to receive the declared dividend. On the date of payment, dividends payable is debited and cash is credited. Preferred shares may have a feature known as cumulative or non-cumulative. Cumulative preferred shares accumulate undeclared dividends from one year to the next. These unpaid dividends are called dividends in arrears. When dividends are subsequently declared, dividends in arrears must be paid before anything is paid to the other shareholders. Non-cumulative preferred shares do not accumulate undeclared dividends.

### LO4 – Record and disclose share dividends.

Share dividends distribute additional shares to shareholders and are declared by the board of directors. On the declaration date, share dividends declared (or retained earnings) is debited and common share dividends distributable, a share capital account, is credited. When the share dividend is distributed to shareholders, the Common Share Dividends Distributable account is debited and common shares is credited. Share dividends cause an increase in the number of shares issued and outstanding but do not affect account balances. Share dividends simply transfer an amount from retained earnings to share capital within the equity section of the balance sheet.

### LO5 – Calculate and explain the book value per share ratio.

The book value of a share is the amount of net assets represented by one share. Book value per common share is the amount of net assets not claimed by creditors and preferred shareholders. Preferred book value per share is the net assets that preferred shareholders would receive if the corporation were liquidated.

# **Discussion Questions**

- 1. What are some advantages of the corporate form of organization?
- 2. What is meant by *limited liability* of a corporation?
- 3. What rights are attached to common shares? Where are these rights indicated?
- 4. What is a board of directors and whom does it represent? Are the directors involved in the daily management of the entity?
- 5. Describe:

- a. two main classes of shares that can be issued by a corporation; and
- **b.** the different terms relating to the status of a corporation's shares.
- 6. In what ways can shares be "preferred"? In which ways are they similar to common shares? Different from common shares?
- 7. Why do corporations sometimes opt for a share split?
- 8. Identify the major components of the equity section of a balance sheet. Why are these components distinguished?
- 9. How can retained earnings be said to be reinvested in a corporation?
- 10. What are the main issues a board of directors considers when making a dividend declaration decision?
- 11. Even if a corporation is making a substantial net income each year, why might the board of directors decide to not pay any cash dividends?
- 12. Distinguish among the date of dividend declaration, the date of record, and the date of payment.
- 13. What is the difference in accounting between cash dividends and share dividends?
- 14. Explain the different dividend preferences that may be attached to preferred shares. Why would preferred shares have these preferences over common shares? Does it mean that purchasing preferred shares is better than purchasing common shares?
- 15. What are dividends in arrears? Are they a liability of the corporation?
- 16. How does a share dividend differ from a share split?
- 17. Does a share dividend change an investor's percentage of corporate ownership? Explain, using an example.

### Exercises

# EXERCISE 10–1 (LO1,2) Watch video

Bagan Corporation, a profitable growth company with 200,000 shares of common shares outstanding, is in need of \$40 million in new funds to finance a required expansion. Management has three options:

(1) Sell \$40 million of 12% bonds at face value.

- (2) Sell preferred shares: 400,000, \$10 shares at \$100 per share.
- (3) Sell an additional 200,000 common shares at \$200 per share.

Operating income (before interest and income taxes) upon completion of the expansion is expected to average \$12 million per year; assume an income tax rate of 50 per cent.

#### Required:

**a.** Complete the schedule below.

Income before interest and income taxes	12% Bonds	Preferred Shares	Common Shares
Less: Interest expense			
Income before taxes Less: Income taxes at 50%			
Net income Less: Preferred dividends			
Net income available to common shareholders			
Number of common shares outstanding			
Earnings per common share			

b. Which financing option is most advantageous to the common shareholders? Why?

### EXERCISE 10–2 (LO2)

A tract of land valued at \$50,000 has been given to a corporation in exchange for 1,000 preferred shares.

### Required:

- a. Prepare the journal entry to record the transaction.
- b. Where would the transaction be classified in the balance sheet?

### EXERCISE 10–3 (LO1,2)

The equity section of Gannon Oilfield Corporation's balance sheet at December 31, 2019 is shown below.

Preferred Shares	
Authorized – 100 shares	
Issued and Outstanding – 64 Shares	\$3 <i>,</i> 456
Common Shares	
Authorized – 2,000 Shares	
Issued and Outstanding – 800 Shares	1680
Retained Earnings	600

#### Required:

- a. What is the average price received for each issued preferred share?
- b. What is the average price received for each issued common share?
- c. What is the total contributed capital of the company?

#### EXERCISE 10-4 (LO3)

Strada Controls Inc. has 100,000 common shares outstanding on January 1, 2019. On May 25, 2019, the board of directors declared a semi-annual cash dividend of \$1 per share. The dividend will be paid on June 26, 2019 to shareholders of record on June 7, 2019.

Required: Prepare journal entries for

- **a.** The declaration of the dividend.
- **b.** The payment of the dividend.

Landers Flynn Inc. has 1,000, \$5 cumulative preferred shares outstanding. Dividends were not paid last year. The corporation also has 5,000 common shares outstanding. Landers Flynn declared a \$14,000 cash dividend to be paid in the current year.

### Required:

- a. Calculate the dividends received by the preferred and common shareholders
- **b.** If the preferred shares were non-cumulative, how would your answers to part (a) above change?

### EXERCISE 10–6 (LO1,3)

The following note appeared on the balance sheet of Sabre Rigging Limited:

As of December 31, 2019, dividends on the 1,000 issued and outstanding shares of cumulative preferred shares were in arrears for three years at the rate of \$5 per share per year or \$15,000 in total.

### Required:

- **a.** Does the \$15,000 of dividends in arrears appear as a liability on the December 31, 2019 balance sheet? Explain your answer.
- **b.** Why might the dividends be in arrears?
- **c.** The comptroller of Sabre Rigging projects net income for the 2020 fiscal year of \$35,000. When the company last paid dividends, the directors allocated 50 per cent of current year's net income for dividends. If dividends on preferred shares are declared at the end of 2020 and the established policy of 50 per cent is continued, how much will be available for dividends to the common shareholders if the profit projection is realized?

### EXERCISE 10-7 (LO1,2,3,4)

The December 31, 2018 balance sheet for Arrow Streaming Corporation shows that as of that date it issued a total of 10,000 common shares for \$140,000. On April 1, 2019 Arrow Streaming declared a 10 per cent share dividend, payable on April 15 to shareholders of record on April 10. The market value of Arrow's shares on April 1 was \$15. On June 1, the company declared a \$2

cash dividend per share to common shareholders of record on June 10, and paid the dividend on June 30. Assume the year end of the corporation is December 31.

**Required**: Prepare journal entries for the above transactions, including closing entries.

### EXERCISE 10-8 (LO2,5)

The equity section of Pembina Valley Manufacturing Limited's balance sheet at December 31, 2019 is shown below.

Share Capital	
Preferred Shares, Cumulative	
Authorized – 500 shares	
Issued and Outstanding – 300 Shares	\$300
Common Shares	
Authorized – 100 Shares	
Issued and Outstanding – 20 Shares	500
Total Contributed Capital	800
Retained Earnings	192
Total Equity	\$992

*Note*: There were \$30 of dividends in arrears on the preferred shares at December 31, 2019.

### Required:

- a. Calculate the December 31, 2019 book value per share of
  - i. the preferred shares; and
  - ii. the common shares.
- **b.** Assume that the common shares were split 2 for 1 on January 2, 2020 and that there was no change in any other account at that time. Calculate the new book value of common shares immediately following the share split.

### EXERCISE 10–9 (LO2)

Essential Financial Service Corp. was incorporated on January 1, 2018 to prepare business plans for small enterprises seeking bank financing.

**Required**: Prepare journal entries to record the following transactions on January 2, 2018:

- **a.** Received an incorporation charter authorizing the issuance of an unlimited number of no par-value common shares and 10,000, 4% preferred shares.
- **b.** Issued in exchange for incorporation costs incurred by shareholders 10,000 common shares at \$1.
- **c.** Issued for cash 1,000 preferred shares at \$3 each.

### EXERCISE 10–10 (LO4)

The shareholders' equity section of Lakeview Homes Corporation's statement of financial position at December 31, 2018 is reproduced below:

Shareholders' Equity		
Common shares		
Authorized unlimited shares, issued 5,000 shares	\$ 20,000	
Retained earnings	100,000	
Total shareholders' equity	\$120,000	

On January 15, 2018, Lakeview Homes declared a 10 per cent share dividend to holders of common shares. At this date, the common shares of the corporation were trading on the stock exchange at \$10 each. The share dividend was issued February 15, 2018.

**Required**: Prepare the journal entries to record the share dividend.

### EXERCISE 10–11 (LO2,3,4)

Blitz Power Tongs Inc. received a charter that authorized it to issue an unlimited number of common shares. The following transactions were completed during 2018:

- Jan 5 Issued 10 common shares for a total of \$150 cash.
- Jan 12 Exchanged 50 shares of common shares for assets listed at their fair values: machinery \$100; building \$100; land \$50.
- Feb 28 Declared a 10% share dividend. Market value is \$7 per share. Net income to date is \$60.
- Mar 15 Issued the share dividend.
- Dec 31 Closed the 2018 net income of \$200 from the Income Summary account in the general ledger to the Retained Earnings account.
- Dec 31 Declared a \$1 per share cash dividend.

### Required:

- a. Prepare journal entries for the 2018 transactions, including closing entries.
- **b.** Prepare the shareholders' equity section of the statement of financial position at:
  - i. January 31, 2018
  - ii. February 28, 2018
  - iii. December 31, 2018

### EXERCISE 10–12 (LO1)

The board of directors of Oolong Ltd. is planning to expand its manufacturing facilities. To raise the \$1.5 million capital needed, the following financing methods are being considered:

- i. Sell \$1.5 million of 10% bonds at face value.
- ii. Sell \$10 preferred shares: 15,000 shares at \$100 a share (no other preferred shares are outstanding).
- iii. Sell another 30,000 shares of common shares at \$50 a share (currently 20,000 common shares are outstanding).

Income before interest and income taxes is expected to average \$750,000 per year following the expansion; the income tax rate is 30%.

### Required:

- **a.** Calculate the earnings per common share for each alternative.
- **b.** Which financing method will the shareholders most likely prefer and why?

### EXERCISE 10–13 (LO2,3)

At December 31, 2018, the shareholders' equity section of the statement of financial position for Belfast Steel Ltd. totalled \$30,000,000. Following are the balances of various general ledger accounts at that date.

Preferred shares, \$1.00, cumulative	Issued 100,000 shares	\$ 1,000,000
Common shares	Issued 1,250,000 shares	25,000,000
Retained earnings		4,000,000

The following transactions occurred during 2019:

- Feb 20 A cash dividend of \$0.50 per preferred share was declared, payable Mar 1 to shareholders of record on Feb 25.
- Mar 1 Payment of previously declared dividend on preferred shares was made.
- Apr 15 A cash dividend on common shares of \$0.60 per share was declared, payable Jun 10 to shareholders of record on May 1.
- Jun 10 Payment of the previously-declared dividend on common shares was made.
- Aug 1 10,000 common shares were issued for \$250,000 cash.
- Dec 31 A cash dividend totalling \$425,000 was declared and paid.

### Required:

- **a.** Prepare journal entries for the 2019 transactions. Separate the dividends for preferred and common shares into the two classes of shares.
- **b.** Prepare the statement of changes in equity for the year ended December 31, 2019 assuming net income for the year amounted to \$500,000.

### EXERCISE 10–14 (LO2,3)

Bray Co. was authorized to issue 10,000 \$2.00 preferred shares and unlimited common shares. December 31 is Bray's year-end. During 2016, its first year of operations, the following selected transactions occurred:

- i. January 15: Issued 32,000 common shares to the corporation's organizers in exchange for services to get the company operational. Their efforts are estimated to be worth \$15,000.
- ii. February 20: 15,000 common shares were issued for cash of \$6 per share.
- iii. March 7: 4,500 preferred shares were issued for cash totalling \$90,000.
- iv. April 9: 60,000 common shares were issued in exchange for land and building with appraised values of \$300,000 and \$120,000 respectively.
- v. May 1: 3,500 of the preferred shares were issued for a cash price of \$18.00 per share.
- vi. May 15: Declared and paid dividends to the shareholders of record May 18. Total cash paid dividends was \$50,000.
- vii. Junuary 5: 16,000 of the common shares were issued for a cash total of \$112,000.
- viii. July 15: 2,000 preferred shares and 20,000 common shares were issued for a cash price of \$17.50 and \$7.50 respectively.

ix. December 31: The company closed all its temporary accounts. The Income Summary account showed a debit balance of \$25,000.

#### Required:

- **a.** Prepare journal entries for each of the items above during Bray's first year of operations.
- **b.** Prepare the equity section of the balance sheet in good form with all disclosures and subtotals, for the year ended December 31, 2019.

### EXERCISE 10–15 (LO2,3)

The partial balance sheet for the Carman Corp. reported the following components of equity on December 31, 2016:

### Carman Corp. Equity Section of the Balance Sheet December 31, 2016

Contributed capital:	
Preferred shares, \$1.50 cumulative, 20,000 shares authorized;	
10,000 shares issued and outstanding	\$150,000
Common shares, unlimited shares authorized;	
25,000 shares issued and outstanding.	250,000
Total contributed capital	\$400,000
Retained earnings	250,000
Total equity	\$650,000

In 2017, Carman Corp. had the following transactions affecting the various equity accounts:

- Jan 4 Sold 15,000 common shares at \$11 per share.
- Jan 8 The directors declared a total cash dividend of \$57,500 payable on Jan. 31 to the Jan. 21 shareholders of record. Dividends had not been declared for 2015 and 2016. All of the preferred shares had been issued during 2015.
- Jan 31 Paid the dividends declared on January 8.
- July 1 Sold preferred shares for a total of \$77,500. The average issue price was \$15.50 per share.
- Aug 7 The directors declared a \$1.00 dividend per common share cash dividend payable on Aug. 31 to the Aug. 20 shareholders of record.
- Aug 31 Paid the dividends declared on Aug 7.

#### **Required**:

- **a.** Prepare journal entries to record the transactions for 2017.
- b. Prepare a statement of changes in equity for the year ended December 31, 2017. For purposes of preparing this statement, assume that the retained earnings balance at December 31, 2017 was \$102,500.
- **c.** Prepare the equity section of the company's balance sheet as at December 31, 2017 in good form with all required disclosures and subtotals.
- **d.** Calculate the book value per preferred share and per common share as at December 31, 2016 and December 31, 2017. Round final answer to nearest two decimal places.

# **Problems**

### PROBLEM 10-1 (LO2)

Following is the equity section of Critter Contracting Inc. shown before and after the board of directors authorized a 5 for 1 share split on April 15, 2019.

Before split		After split	
Equity		Equity	
Common Shares		Common Shares	
Authorized – 5,000 Shares		Authorized – ? Shares	
Issued and Outstanding	Issued and Outstanding		
– 1,000 Shares	\$100,000	–? Shares	\$ ?

### Required:

- 1. Complete the equity section of the balance sheet after the split.
- 2. Record a memorandum indicating the new number of shares.
- 3. If the market value per share was \$40 before the split, what would be the market value after the split? Why?

### PROBLEM 10-2 (LO3,4)

The equity section of TWR Contracting Inc.'s December 31, 2018 balance sheet showed the following:

#### Equity

1 /	
Share Capital	
Preferred Shares, \$0.60, Cumulative,	
Issued and Outstanding – 40 Shares	\$ 400
Common Shares,	
Issued and Outstanding – 2,000 Shares	2,000
Total Contributed Capital	2,400
Retained Earnings	900
Total Equity	\$3,300

The following transactions occurred during 2019:

- Feb. 15 Declared the regular \$0.30 per share semi-annual dividend on its preferred shares and a \$0.05 per share dividend on the common shares to holders of record March 5, payable April 1.
- Apr. 1 Paid the dividends declared on February 15.
- May 1 Declared a 10 per cent share dividend to common shareholders of record May 15 to be issued June 15, 2016. The market value of the common shares at May 1 was \$2 per share.
- June 15 Distributed the dividends declared on May 1.
- Aug. 15 Declared the regular semi-annual dividend on preferred shares and a dividend of \$0.05 on the common shares to holders of record August 31, payable October 1.
- Oct. 1 Paid the dividends declared on August 15.
- Dec. 15 Declared a 10 per cent share dividend to common shareholders of record December 20 to be issued on December 27, 2019. The market value of the common shares at December 15 was \$3 per share.
- Dec. 27 Distributed the dividends declared on December 15.
- Dec. 31 Net income for the year ended December 31, 2019 was \$1,400.

#### Required:

- 1. Prepare journal entries to record the 2019 transactions, including closing entries for the December 31 year end date. Show calculations. Descriptive narrative is not needed.
- 2. Prepare the statement of changes in equity for the year ended December 31, 2019.

# PROBLEM 10–3 (LO1,2,3,4) Watch video

The equity section of Wondra Inc.'s December 31, 2018 balance sheet showed the following:

#### 414 Equity Financing

**Contributed Capital** 

Preferred Shares; \$0.50 cumulative; unlimited shares authorized; 30,000 shares issued and outstanding Common Shares; unlimited shares authorized; 70,000 shares issued and	\$ 480,000
outstanding	560,000
Total contributed capital	\$1,040,000
Retained Earnings	95,000
Total Equity	\$1,135,000

At December 31, 2018 there were \$15,000 of dividends in arrears.

The following transactions occurred during 2019:

- Feb. 10 Declared a total dividend of \$32,000 to shareholders of record on February 15, payable March 1.
- Mar. 1 Paid dividends declared February 10.5 Issued for cash 2,000 preferred shares at \$18 each.
- Apr. 15 The Board of Directors declared a 2:1 split on the preferred and common shares.
- Jun. 22 Issued for cash 20,000 common shares at \$4.00 per share.
- Nov. 10 Declared a 20% share dividend to common shareholders of record on
   Nov. 14, distributable Dec. 15. The market price of the shares on Nov. 10
   was \$3.50.
- Dec. 15 Distributed share dividend declared on November 10.
- Dec. 31 Closed the Income Summary account which had a credit balance of \$290,000.
  - 31 Closed the dividend accounts.

### Required:

- 1. Journalize the 2019 transactions.
- 2. Prepare the equity section of the December 31, 2019 balance sheet.

### PROBLEM 10-4 (LO1,2,5)

The following is the equity section of the balance sheet of Tridon Construction Limited at December 31, 2019.

Equity	
Share Capital	
Common Shares	
Authorized – 500 shares	
Issued and Outstanding – 300 Shares	\$3,070
Retained Earnings	500
Total Equity	\$3,570

### Required:

- 1. What is the paid-in capital per common share? ...the book value per common share? Round calculations to two decimal places.
- 2. On December 31, the Tridon Construction common shares traded at \$24. Why is the market value different from the book value of commons shares?

## **Chapter 11**

#### **The Statement of Cash Flows**

Details about the amount of cash received and paid out during an accounting period are not shown on the balance sheet, income statement, or statement of changes in equity. This information is disclosed on the statement of cash flows (SCF). This chapter discusses the purpose of the statement of cash flows, the steps in preparing the SCF, as well as how to interpret various sections of the statement of cash flows.

#### **Chapter 11 Learning Objectives**

- LO1 Explain the purpose of the statement of cash flows.
- LO2 Prepare a statement of cash flows.
- LO3 Interpret a statement of cash flows.

#### **Concept Self-Check**

Use the following as a self-check while working through Chapter 11.

- 1. What is the definition of cash and cash equivalents?
- 2. Why is a statement of cash flows prepared?
- 3. What are the three sections of a statement of cash flows?
- 4. What two methods can be used to prepare the operating activities section of the statement of cash flows?
- 5. Why is depreciation expense an adjustment in the operating activities section of the statement of cash flows?
- 6. Where are dividend payments listed on the statement of cash flows?
- 7. In what section of the statement of cash flows are the cash proceeds resulting from the sale of a non-current asset listed?
- 8. Where on the statement of cash flows is a long-term bank loan payment identified?

**NOTE:** The purpose of these questions is to prepare you for the concepts introduced in the chapter. Your goal should be to answer each of these questions as you read through the chapter. If, when you complete the chapter, you are unable to answer one or more the Concept Self-Check questions, go back through the content to find the answer(s). Solutions are not provided to these questions.

#### **11.1 Financial Statement Reporting**

LO1 – Explain the purpose of the statement of cash flows. Cash flow is an important factor in determining the success or failure of a corporation. It is quite possible for a profitable business to be short of cash. As discussed in Chapter 7, a company can have liquidity issues because of large amounts of cash tied up in inventory and accounts receivable, for instance. Conversely, an unprofitable business might have sufficient cash to pay its bills if it has access to enough financing from loans or by issuing share capital.

We know that the financial activities of a corporation are reported through four financial statements: a balance sheet, an income statement, a statement of changes in equity, and a statement of cash flows (SCF). Statement of cash flowsThis chapter discusses the statement of cash flows in detail.

The SCF identifies the sources (inflows) and uses (outflows) of cash during the accounting period. It explains why the cash balance at the end of the accounting period is different from that at the beginning of the period by describing the enterprise's *financing*, *investing*, and *operating* activities.

Cash flow information is useful to management when making decisions such as purchasing equipment, plant expansion, retiring long-term debt, or declaring dividends. The SCF is useful to external users when evaluating a corporation's financial performance.

The SCF, together with the income statement, provides a somewhat limited means of assessing future cash flows because these statements are based on historical, not prospective data. Nevertheless, the ability to generate cash from past operations is often an important indication of whether the enterprise will be able to meet obligations as they become due, pay dividends, pay for recurring operating costs, or survive adverse economic conditions.

For SCF purposes, cash includes cash and cash equivalents — assets that can be quickly converted into a known amount of cash, such as short-term investments that are not subject to significant risk of changes in value. For our purposes, an investment will be considered a cash equivalent when it has a maturity of three months or less from the date of acquisition.

Because of differences in the nature of each entity and industry, management judgment is required to determine what assets constitute cash and cash equivalents for a particular firm. This decision needs to be disclosed on the SCF or in a note to the financial statements as shown in the following example:

Note X

Cash and cash equivalents consist of cash on deposit and short-term investments held for the purposes of meeting cash commitments within three months from the balance sheet date. Cash and cash equivalents consist of the following:

		(\$000s)	
	2019	2018	2017
Cash on Deposit	\$20	\$30	\$50
Short-term Investments	36	31	37
	\$56	\$61	\$87

For simplicity, examples throughout this chapter involving cash and cash equivalents will include only cash.

Cash flows result from a wide variety of a corporation's activities as cash is received and disbursed over a period of time. Because the income statement is based on accrual accounting that matches expenses with revenues, net income most often does not reflect cash receipts and disbursements during the time period they were made. As we will see, the statement of cash flows converts accrual net income to a cash basis net income.

#### **11.2** Preparing the Statement of Cash Flows

# LO2 – Prepare a statement of cash flows.

The general format for a SCF is shown in Figure 11.1. The SCF details the cash inflows and outflows that caused the beginning of the period cash account balance to change to its end of period balance.

Statement of Cash Flows	
For the Period Ended	
Cash flows from operating activities:	
[Each operating inflow/outflow is listed]	
Net cash inflow/outflow from operating activities	\$ XX
Cash flows from investing activities:	
[Each investing inflow/outflow is listed]	
Net cash inflow/outflow from investing activities	XX
Cash flows from financing activities:	
[Each financing inflow/outflow is listed]	
Net cash inflow/outflow from financing activities	XX
Net increase/decrease in cash	\$ XX
Cash at beginning of period	 XX
Cash at end of period	\$ XX

Name of Company

Figure 11.1: General Format for a Statement of Cash Flows

Notice that the cash flows in Figure 11.1 are separated into three groups: cash flows from operating, investing, and financing activities. Grouping or classifying cash flows is a key component of preparing a SCF.

#### **Classifying Cash Flows—Operating Activities**

Cash flow from operating activities represents cash flows generated from the principal activities that produce revenue for a corporation, such as selling products, and the related expenses reported on the income statement. Because of accrual accounting, the net income reported on the income statement includes noncash transactions. For example, revenue earned on account is included in accrual net income but it does not involve cash (debit accounts receivable and credit revenue). Therefore, the operating activities section of the SCF must convert accrual net income to a cash basis net income. There are two generally accepted methods for preparing the operating activities section of the SCF, namely the direct method and the indirect method. This chapter illustrates the indirect method because it is more commonly used in Canada. The direct method is addressed in a different textbook. Both methods result in the same cash flows from operating activities — it is the way in which the number is calculated that differs. The method used has an impact on only the operating activities section and not on the investing or financing activities sections.

In using the indirect method for preparing the operating activities section, the accrual net income is adjusted for changes in current assets (except cash), current liabilities (except dividends payable), depreciation expense, and gains/losses on the disposition of non-current assets. Figure 11.2 illustrates the effect of these items on the SCF.

Cash flows from operating activities:	
Net income/net loss	\$ XX
Adjustments to reconcile net income/loss to cash pro-	
vided/used by operating activities:	
Add: Decreases in current assets (except Cash)	XX
Subtract: Increases in current assets (except Cash)	XX
Add: Increases in current liabilities (except Dividends	XX
payable)	
Subtract: Decreases in current liabilities (except Divi-	XX
dends payable)	
Add: Depreciation expense	XX
Add: Losses on disposal of non-current assets	XX
Subtract: Gains on disposal of non-current assets	XX
Net cash inflow/outflow from operating activities	\$ XX

#### Figure 11.2: Detailed Adjustments to Convert Accrual Net Income to a Cash Basis

Decreases in current assets are added back as an adjustment to net income because, for example, a decrease in accounts receivable indicates that cash was collected from credit customers (debit cash and credit accounts receivable) yet it is not part of accrual net income, so the cash collected must be added. An increase in accounts receivable indicates that sales on account were recorded (debit accounts receivable and credit sales) so it is part of accrual net income. However, since no cash was collected, this must be subtracted from accrual net income to adjust it to a cash basis.

Increases in current liabilities are added back as an adjustment to net income because, for example, an increase in accounts payable indicates that a purchase/expense was made on account (debit expense and credit accounts payable) so it was subtracted in calculating accrual net income. However, since no cash was paid, this must be added back to accrual net income to adjust it to a cash basis. A decrease in accounts payable indicates that a payment was made to a creditor (debit accounts payable and credit cash) yet it is not part of accrual net income so the cash paid must be subtracted.

Depreciation expense is subtracted in calculating accrual net income. However, an analysis of the journal entry shows that no cash was involved (debit depreciation expense and credit accumulated depreciation), so it must be added back to adjust the accrual net income to a cash basis.

A loss on the disposal of a non-current asset is added back as an adjustment to net income because, in analyzing the journal entry when losses occur (e.g., debit cash, debit loss, credit land), the loss represents the difference between the cash proceeds and the book value of the non-current asset. Since a loss is subtracted on the income statement and does not represent a cash outflow, it is added back to adjust the accrual net income to a cash basis. The same logic applies for a gain on the disposal of a non-current asset.

#### **Classifying Cash Flows**—Investing Activities

Cash flows from investing activities involve increases and decreases in long-term asset accounts. These include outlays for the acquisition of property, plant, and equipment, as well as proceeds

from their disposal. Figure 11.3 illustrates the effect of these items on the SCF.

Cash flows from investing activities:	
Cash proceeds from sale of non-current assets	XX
Cash paid to purchase non-current assets	XX
Net cash inflow/outflow from investing activities	XX

Figure 11.3: Detail of Inflows/(Outflows) From Investing Activities

#### **Classifying Cash Flows—Financing Activities**

Cash flows from financing activities result when the composition of the debt and equity capital structure of the entity changes. This category is generally limited to increases and decreases in long-term liability accounts and share capital accounts such as common and preferred shares. These include cash flows from the issue and repayment of debt, and the issue and repurchase of share capital. Dividend payments are generally considered to be financing activities, since these represent a return to shareholders on the original capital they invested. Figure 11.4 illustrates the effect of these items on the SCF.

Cash flows from financing activities:		
Cash proceeds from issuance of shares	XX	
Cash paid for repurchase of shares	XX	
Cash proceeds from borrowings	XX	
Cash repayments of borrowings	XX	
Cash paid for dividends	XX	
Net cash inflow/outflow from financing activities		ΧХ

#### Figure 11.4: Detail of Inflows/(Outflows) From Financing Activities

#### **Classifying Cash Flows—Noncash Investing and Noncash Financing Activities**

There are some transactions that involve the direct exchange of non-current balance sheet items so that cash is not affected. For example, noncash investing and noncash financing activities would include the purchase of a non-current asset by issuing debt or share capital, the declaration and issuance of a share dividend, retirement of debt by issuing shares, or the exchange of noncash assets for other noncash assets. Although noncash investing and noncash financing activities do not appear on the SCF, the full disclosure principle requires that they be disclosed either in a note to the financial statements or in a schedule on the SCF.



An exploration is available on the Lyryx site. Log into your Lyryx course to run Cash Flow Statement Categories.

Now, let us demonstrate the preparation of a SCF using the balance sheet, income statement, and statement of changes in equity of Example Corporation shown below.

#### Example Corporation Balance Sheet At December 31 (\$000s)

	2016	2015	
Assets			
Current assets			
Cash	\$ 27	\$ 150	
Accounts receivable	375	450	
Merchandise inventory	900	450	
Prepaid expenses	20	10	
Total current assets	1,322	1,060	
Property, plant, and equipment			
Land	70	70	
Buildings	1,340	620	
Less: Accumulated depreciation - buildings	(430)	(280)	
Machinery	1,130	920	
Less: Accumulated depreciation - machinery	(250)	(240)	
Total property, plant, and equipment	1,860	1,090	
Total assets	\$ 3,182	\$ 2,150	
Liabilities			
Current liabilities			
Accounts payable	\$ 235	\$ 145	
Dividends payable	25	30	
Income taxes payable	40	25	
Total current liabilities	300	200	
Long-term loan payable	1,000	500	
Total liabilities	1,300	700	
Equity			
Common shares	1,210	800	
Retained earnings	672	650	
Total equity	1,882	1,450	
Total liabilities and equity	\$ 3,182	\$ 2,150	

#### Example Corporation Income Statement For the Year Ended December 31, 2016 (\$000s)

(\$6663)		
Sales		\$ 1,200
Cost of goods sold		674
Gross profit		526
Operating expenses		
Selling, general, and administration	\$ 115	
Depreciation	260	375
Income from operations		151
Other revenues and expenses		
Interest expense	26	
Loss on disposal of machinery	10	36
Income before income taxes		 115
Income taxes		35
Net Income		\$ 80

#### 424 The Statement of Cash Flows

#### Example Corporation Statement of Changes in Equity For the Year Ended December 31, 2016 (\$000s)

	(\$000s)					
	Sh	are	Ret	ained		Total
	Caµ	oital	Ear	nings	Ε	quity
Opening balance	\$	800	\$	650	\$	1,450
Common shares issued		410		-		410
Net income		-		80		80
Dividends declared		-		(58)		(58)
Ending balance	\$	1,210	\$	672	\$	1,882

The SCF can be prepared from an analysis of transactions recorded in the Cash account. Accountants summarize and classify these cash flows on the SCF for the three major activities noted earlier, namely operating, investing, and financing. To aid our analysis, the following list of additional information from the records of Example Corporation will be used.

#### Additional Information

- 1. A building was purchased for \$720 cash.
- 2. Machinery was purchased for \$350 cash.
- 3. Machinery costing \$140 with accumulated depreciation of \$100 was sold for \$30 cash.
- 4. Total depreciation expense of \$260 was recorded during the year; \$150 on the building and \$110 on the machinery.
- 5. Example Corporation received \$500 cash from issuing a long-term loan with the bank.
- 6. Shares were issued for \$410 cash.
- 7. \$58 of dividends were declared during the year.

#### **Analysis of Cash Flows**

There are different ways to analyze cash flows and then prepare the SCF; only one of those techniques will be illustrated here using the following steps.

- 1. Set up a cash flow table.
- 2. Calculate the changes in each balance sheet account.
- 3. Calculate and analyze the changes in retained earnings and dividends payable (if there is a Dividends Payable account).

- 4. Calculate and analyze the changes in the noncash current assets and current liabilities (excluding Dividends Payable account).
- 5. Calculate and analyze changes in non-current asset accounts
- 6. Calculate and analyze changes in Long-term Liability and Share Capital accounts.
- 7. Reconcile the analysis.
- 8. Prepare a statement of cash flows.

#### Step 1: Set up a cash flow table

Set up a table as shown below with a row for each account shown on the balance sheet. Enter amounts for each account for 2015 and 2016. Show credit balances in parentheses. Total both columns and ensure they equal zero. The table should appear as follows after this step has been completed:

	Balance				
	(\$00	00s)			
Account	2016	2015			
	Dr. (Cr.)	Dr. (Cr.)			
Cash	27	150			
Accounts receivable	375	450			
Merchandise inventory	900	450			
Prepaid expenses	20	10			
Land	70	70			
Buildings	1,340	620			
Accum. dep buildings	(430)	(280)			
Machinery	1,130	920			
Accum. dep machinery	(250)	(240)			
Accounts payable	(235)	(145)			
Dividends payable	(25)	(30)			
Income taxes payable	(40)	(25)			
Long-term loan payable	(1,000)	(500)			
Share capital	(1,210)	(800)			
Retained earnings	(672)	(650)			
Total	-0-	-0-			

#### Step 2: Calculate the change in cash

Add two columns to the cash flow table. Calculate the net debit or net credit change in cash and insert this change in the appropriate column. This step is shown below.

			Ste	e <b>p 2</b>	
	Balai	псе			
	(\$00	(\$000s)		ange	
	2016	2015			Cash has
	Dr.	Dr.			decreased by \$123k.
Account	(Cr.)	(Cr.)	Dr.	Cr.	This is the
Cash	27	150		123←	amount that the
Accounts receivable	375	450			SCF anal-
Merchandise inventory	900	450			ysis must reconcile
Prepaid expenses	20	10			to.
Land	70	70			
Buildings	1,340	620			
Accum. dep. – buildings	(430)	(280)			
Machinery	1,130	920			
Accum. dep. – machinery	(250)	(240)			
Accounts payable	(235)	(145)			
Dividends payable	(25)	(30)			
Income taxes payable	(40)	(25)			
Long-term loan payable	(1,000)	(500)			
Share capital	(1,210)	(800)			
Retained earnings	(672)	(650)			
Total	-0-	-0-			



An exploration is available on the Lyryx site. Log into your Lyryx course to run Cash Balance.

## Step 3: Calculate and analyze the changes in retained earnings and dividends payable (if there is a Dividends Payable account)

When we calculate the changes for each of retained earnings and dividends payable, the net difference may not always reflect the causes for change in these accounts. For example, the net difference between the beginning and ending balances in retained earnings is an increase of \$22 thousand. However, two things occurred to cause this net change: a net income of \$80 thousand (a debit to income summary and a credit to retained earnings) and dividends of \$58 thousand that were declared during the year per the additional information (a debit to retained earnings of \$58k and a credit to dividends payable of \$58k). *The net income of \$80 thousand is the starting position in the operating activities section of the SCF (see Figure 11.5).* 

The change in the dividends payable balance was also caused by two transactions — the dividend declaration of \$58 thousand (a debit to retained earnings and a credit to dividends payable) and a \$63 thousand payment of dividends (a debit to dividends payable and a credit to cash). The \$63 thousand cash payment is subtracted in the financing activities section of the SCF (see Figure 11.5). Dividends payable can change because of two transactions, as in this example, or

because of one transaction, which could be either a dividend declaration with no payment of cash, or a payment of the dividend payable and no dividend declaration. Step 3 as it applies to Example Corporation is detailed below.

				Ste	р 3	
During		Balance				
2016, div- idends of		(\$00	10s)	Cha	nge	
\$58k were		2016	2015			
declared (this infor-		Dr.	Dr.			
mation was	Account	(Cr.)	(Cr.)	Dr.	Cr.	During
given). The	Cash	27	150		123	2016, net
beginning balance of	Accounts receivable	375	450		75	income of
\$30k plus	Merchandise inventory	900	450	450		\$80k was earned.
\$58k means	Prepaid expenses	20	10	10		The be-
\$63k were paid, creat-	Land	70	70			balance in
ing the end-	Buildings	1,340	620			retained
ing balance	Accum. dep. – buildings	(430)	(280)			earnings of \$650k
of \$25k (the	Machinery	1,130	920			plus net
\$63k was not given so	Accum. dep. – machinery	(250)	(240)			income of
had to be	Accounts payable	(235)	(145)		90	\$80 means \$58k of
calculated and results	Dividends payable	(25)	(30)	<b>63</b>	58	dividends
in a debit	Income taxes payable	(40)	(25)		15	were de- clared,
to dividends payable).	Long-term loan payable	(1,000)	(500)			creating
The pay-	Share capital	(1,210)	(800)			the_\$672k
ment of \$63k of div-	<b>Retained earnings</b>	(672)	(650)	58	80←	ending
idends is a	Total	-0-	-0-			retained earnings
financing						balance.
activity.						



An exploration is available on the Lyryx site. Log into your Lyryx course to run Net income/loss and Dividends Paid.

## Step 4: Calculate and analyze the changes in the noncash current assets and current liabilities (excluding Dividends Payable account)

Calculate the net debit or net credit changes for each current asset and current liability account on the balance sheet and insert these changes in the appropriate column. Step 4 as it applies to Example Corporation is detailed below. The \$75 thousand decrease in accounts receivable is added in the operating activities section of the SCF, the \$450 thousand increase in merchandise inventory is subtracted, the \$10 thousand increase in prepaid expenses is subtracted, the \$90 thousand increase in accounts payable is added, and the \$15 thousand increase in income taxes payable is added (see Figure 11.5).

			Step	o 4	
	Bala	псе			The net
	(\$00	10s)	Char	nge	change in each of
	2016	2015			accounts
	Dr.	Dr.			receivable, merchan-
Account	(Cr.)	(Cr.)	Dr.	Cr.	dise inven-
Cash	27	150		123	tory, and prepaid
Accounts receivable	375	450		75←	expenses
Merchandise inventory	900	450	450←		are clas- sified as
Prepaid expenses	20	10	10←		operating
Land	70	70			activities.
Buildings	1,340	620		I	
Accum. dep. – buildings	(430)	(280)			The net
Machinery	1,130	920			change in
Accum. dep. – machinery	(250)	(240)			each of accounts
Accounts payable	(235)	(145)		90←	payable
Dividends payable	(25)	(30)			and in- come taxes
Income taxes payable	(40)	(25)		15←	payable
Long-term loan payable	(1,000)	(500)			are clas- sified as
Share capital	(1,210)	(800)			operating
Retained earnings	(672)	(650)			activities.
Total	-0-	-0-			,



An exploration is available on the Lyryx site. Log into your Lyryx course to run Cash Flows from Operating Activities.

#### Step 5: Calculate and analyze changes in non-current asset accounts

Changes in non-current assets are classified as investing activities. There was no change in the Land account. We know from the additional information provided that buildings and machinery were purchased and that machinery was sold.

Buildings were purchased for \$720 thousand (a debit to buildings and a credit to cash). *The cash payment of \$720 thousand is shown in the investing activities section (see Figure 11.5)*.

Accumulated depreciation—buildings is a non-current asset account and it increased by \$150 thousand. This change was caused by a debit to depreciation expense and a credit to accumulated depreciation—building. We know from an earlier discussion that depreciation expense is an adjustment in the operating activities section of the SCF therefore **the \$150 thousand is added in the operating activities section (see Figure 11.5)**.

Two transactions caused machinery to change. First, the purchase of \$350 thousand of machinery (debit machinery and credit cash); **the \$350 thousand cash payment is shown in the investing** 

activities section (see Figure 11.5). Second, machinery costing \$140 thousand with accumulated depreciation of \$100 thousand was sold for cash of \$30 thousand resulting in a loss of \$10 thousand. The cash proceeds of \$30 thousand is shown in the investing activities section of the SCF and the \$10 thousand loss is added in the operating activities section (see Figure 11.5).

Accumulated depreciation—machinery not only decreased \$100 thousand because of the sale of machinery but it increased by \$110 thousand because of depreciation (debit depreciation expense and credit accumulated depreciation—machinery). *The \$110 thousand of depreciation expense is added in the operating activities section of the SCF (see Figure 11.5).* 

				Ste	o 5	
		Bala	псе			
Total de-		(\$00	Os)	Chai	nge	
preciation		2016	2015			
expense of		Dr.	Dr.			
\$260k was recorded	Account	(Cr.)	(Cr.)	Dr.	Cr.	
during	Cash	27	150		123	A build-
the year;	Accounts receivable	375	450		75	ing was
\$150k on the build-	Merchandise inventory	900	450	450		purchased
ing and	Prepaid expenses	20	10	10		for cash of \$720k, an
\$110k on the ma-	Land	70	70	-0-		investing
chinery, an	Buildings	1,340	<b>620</b>	720←		activity.
adjustment	→Accum. dep. – buildings	(430)	(280)		150	
under op- erating ac-	Machinery	1,130	920	350	140←	Machinery
tivities on	→Accum. dep. – machinery	(250)	(240)	100	110←	costing
the SCF.	Accounts payable	(235)	(145)		90	\$140k with accum.
	Dividends payable	(25)	(30)	5		dep. of
	Income taxes payable	(40)	(25)		15	\$100k was sold for
	Long-term loan payable	(1,000)	(500)			cash of
	Share capital	(1,210)	(800)			\$30k, an investing
	Retained earnings	(672)	(650)			activity.
	Total	-0-	-0-			



An exploration is available on the Lyryx site. Log into your Lyryx course to run Investing Activities.

#### Step 6: Calculate and analyze changes in Long-term Liability and Share Capital accounts

Changes in Long-term Liability and Share Capital accounts result from financing activities. We know from the additional information provided earlier that Example Corporation received cash of \$500k from a bank loan (debit cash and credit long-term loan payable) and issued shares for \$410k cash (debit cash and credit share capital). *The \$500 thousand cash proceeds from the bank loan* 

				Ste	p 6	
		Balai	nce			
		(\$00	Os)	Change		
		2016	2015			
		Dr.	Dr.			
	Account	(Cr.)	(Cr.)	Dr.	Cr.	
	Cash	27	150		123	
	Accounts receivable	375	450		75	
	Merchandise inventory	900	450	450		
	Prepaid expenses	20	10	10		
	Land	70	70	-0-		
	Buildings	1,340	620	720		
	Accum. dep. – buildings	(430)	(280)		150	
	Machinery	1,130	920	350	140	
	Accum. dep. – machinery	(250)	(240)	100	110	
	Accounts payable	(235)	(145)		90	\$500k of
	Dividends payable	(25)	(30)	5		cash was
Shareş	Income taxes payable	(40)	(25)		15	received
were is- sued for	Long-term loan payable	(1,000)	(500)		500←	of an ad-
cash of	→Share capital	(1,210)	(800)		410	ditional bank loan,
\$410k, a financing	Retained earnings	(672)	(650)	58	80	a financing
activity.	Total	-0-	-0-			activity.

and \$410 thousand cash proceeds from the issuance of shares are listed in the financing section of the SCF (see Figure 11.5).



An exploration is available on the Lyryx site. Log into your Lyryx course to run Financing Activities.

#### Step 7: Reconcile the analysis

The analysis is now complete. Add the debit and credit changes, excluding the change in cash. The total debits of \$1,693 less the total credits of \$1,570 equal a difference of \$123 which reconciles to the decrease in cash calculated in Step 2.

			Step 7		
	Bala	псе			
	(\$00	10s)	Cha	inge	
	2016	2015			
	Dr.	Dr.			
Account	(Cr.)	(Cr.)	Dr.	Cr.	
Cash	27	150		123←	The
Accounts receivable	375	450		75	change in cash cal-
Merchandise inventory	900	450	450		culated in
Prepaid expenses	20	10	10		Step 2
Land	70	70	-0-		
Buildings	1,340	620	720		
Accum. dep. – buildings	(430)	(280)		150	
Machinery	1,130	920	350	140	
Accum. dep. – machinery	(250)	(240)	100	110	
Accounts payable	(235)	(145)		90	
Dividends payable	(25)	(30)	5		
Income taxes payable	(40)	(25)		15	
Long-term loan payable	(1,000)	(500)		500	must agree to
Share capital	(1,210)	(800)		410	the change
Retained earnings	(672)	(650)	58	80	in cash
Total	-0-	-0-	1,693	1,570	resulting from the
Change in cash				123←	analysis.

The information in the completed analysis can be used to prepare the statement of cash flows shown in Figure 11.5.

#### Example Corporation Statement of Cash Flows For the Year Ended December 31, 2016 (\$000s)

Cash flows from operating activities: Net income Adjustments to reconcile net income	\$	80
cash provided by operating activities:		
Decrease in accounts receivable		75
Increase in merchandise inventory		(450)
Increase in prepaid expenses		(10)
Increase in accounts payable		90
Increase in income taxes payable		15
Depreciation expense		260
Loss on disposal of machinery		10
Net cash inflow from operating activities	\$	70
Cash flows from investing activities:		
Proceeds from sale of machinery 30		
Purchase of building (720)		
Purchase of machinery (350)		
Net cash outflow from investing activities	(1	.,040)
Cash flows from financing activities:		
Payment of dividends (63)		
Proceeds from bank loan 500		
Issuance of shares 410		
Net cash inflow from financing activities		847
Net decrease in cash	\$	(123)
Cash at beginning of year		150
Cash at end of year	\$	27

Figure 11.5: Statement of Cash Flows for Example Corporation

#### **11.3** Interpreting the Statement of Cash Flows

LO3 – Interpret a statement of cash flows.

Readers of financial statements need to know how cash has been used by the enterprise. The SCF provides external decision makers such as creditors and investors with this information. The statement of cash flows provides information about an enterprise's financial management policies and practices. It also may aid in predicting future cash flows, which is an important piece of information for investors and creditors.

The *quality* of earnings as reported on the income statement can also be assessed with the information provided by the SCF. The measurement of net income depends on a number of accruals and allocations that may not provide clear information about the cash-generating power of a company. Users will be more confident in a company with a high correlation between cash provided by operations and net income measured under the accrual basis. Recall, for instance, that although Example Corporation has net income of \$80,000 during 2016, its net cash inflow from operations is only \$70,000, chiefly due to the large increase in inventory levels. Although net cash flow from operations is still positive, this discrepancy between net income and cash flow from operations may indicate looming cash flow problems, particularly if the trend continues over time.

Example Corporation's SCF also reveals that significant net additions to plant and equipment assets occurred during the year (\$1,070,000), financed in part by cash flow from operating activities but primarily by financing activities. These activities included the assumption of loans and issue of shares that amounted to \$847,000, net of dividend payments (\$500,000 from issuing a long-term loan plus \$410,000 from issuing shares less \$63,000 for payment of dividends).

It appears that a significant plant and equipment asset acquisition program may be underway, which may affect future financial performance positively. This expansion has been financed mainly by increases in long-term debt and the issuance of common shares. However, the magnitude of the plant and equipment asset purchases, coupled with the payment of the dividends to shareholders, has more than offset cash inflows from operating and financing activities, resulting in a net overall decrease in cash of \$123,000. Though the current cash expenditure on long-term productive assets may be a prudent business decision, it has resulted in (hopefully temporary) adverse effects on overall cash flow.

The SCF is not a substitute for an income statement prepared on the accrual basis. Both statements should be used to evaluate a company's financial performance. Together, the SCF and income statement provide a better basis for determining the enterprise's ability to generate funds from operations and thereby meet current obligations when they fall due (liquidity), pay dividends, meet recurring operating costs, survive adverse economic conditions, or expand operations with internally-generated cash.

The SCF highlights the amount of cash available to a corporation, which is important. Excess cash on hand is unproductive. Conversely, inadequate cash decreases liquidity. Cash is the most liquid asset, and its efficient use is one of the most important tasks of management. Cash flow information, interpreted in conjunction with other financial statement analyses, is useful in assessing the effectiveness of the enterprise's cash management policies.

Readers who wish to evaluate the financial position and results of an enterprise's operations also require information on cash flows produced by investing and financing activities. The SCF is the only statement that explicitly provides this information. By examining the relationship among the various sources and uses of cash during the year, readers can also focus on the effectiveness of management's investing and financing decisions and how these may affect future financial performance.

#### 11.4 Appendix A: Putting It All Together: Corporate Financial Statements

The core financial statements connect to complete an overall picture of the company's operations and its current financial state. It is important to understand how these reports connect; therefore,

a review of some simplified financial statements for Wellbourn Services Ltd. is presented below.

	rn Services ent of Incon ed Decemb	ne				
Revenues:		·				
Sales		\$ 250,000				
Services revenue		53,000				
Total revenue	-		_	\$	303,000	
Operating expenses:					,	
Cost of good sold		100,000				
Depreciation expense		3,000				
Rent expense		20,000				
Salaries expense		65,000				
Total operating expense	-		_		188,000	
Income from continuing operations before	ore tax		-		115,000	
Income tax					34,500	
Net income				\$	80,500	
			-			
Earnings per share				\$	24	
Wellbour	rn Services I	_td.				
Statement of	f Changes in	Equity				
for the year ende	-					
	Common	Retained				
	Shares	Earnings		Tota	al	
Balance, January 1	\$200,000	\$75,000	\$27	'5,00	00	
Net income		80,500	8	0,50	00	
Issuance of common shares	10,000			.0,00		
Dividends declared		(50,000)	· ·	0,000		
Balance, December 31	\$210,000	\$105,500	\$31	.5,50	00	
					*	

Sta	Wellbourn Servi tement of Financ December 31,	cial Position			¥
Assets	,	Liabilities			
Current assets		Current liabilities			
Cash	\$135,500	Accounts payable	2	\$ 77,50	0
Accounts receivable (net)	225,000	Accrued liabilities	5	225,00	0
Inventory	130,000	Total current li	abilities	302,50	00
Total current assets	490,500	Bonds payable		160,00	0
Investments	100,000	Total liabilities		462,50	00
Property, plant, and equipment (net)	172,500	Equity			
Intangible assets	15,000	Common shares		210,00	0
Total assets	\$778,000	Retained earnings		105,50	0
		Total equity		315,50	
		Liabilities and equity	/	\$778,00	
	L				
	Wellbourn Servi	ices Ltd.			
	Statement of Cas	sh Flows			
for the	year ended Dece	ember 31, 2015			
Cash flows from operating a	ctivities				
Net income		\$ 80,500			
plus: Depreciation		3,000			
Increase in accounts receiption	ivable	(50,000)			
Increase in inventory		(34,700)			
Decrease in accounts pay	able	(20,000)			
Decrease in accrued liabil	ities	(5,000)			
Net cash used by opera	-		(26,200	))	
Cash flows from investing ac	ctivities				
Purchase of equipment		(25,000)			
Net cash used by invest			(25,000	))	
Cash flows from financing ac	ctivities				
Dividends paid		(50,000)			
Issued bonds		160,000			
Net cash received by fi	nancing activities	5	110,00		
Net increase in cash			58,80		
Cash balance, January 1		_	76,70		
Cash balance, December 31		=	\$135,50	0	

As can be seen from the flow of the numbers above, the net income from the statement of income is closed to retained earnings.

The statement of changes in equity total column flows to the equity section of the balance sheet. Finally, the **statement of cash flows** (SCF) ending cash balance must be equal to the cash ending balance reported in the balance sheet, which completes the loop of interconnecting accounts and amounts.

#### **Statement of Income with Discontinued Operations**

#### Single-step and Multiple-step Statement of Income

Companies can choose whichever format best suits their reporting needs. Smaller companies tend to use the simpler single-step format, while larger companies tend to use the multiple-step format.

The Wellbourn Services Ltd. statement of income, shown earlier, is an example of a typical **single-step** income statement. For this type of statement, revenue and expenses are each reported in the two sections for continuing operations. Discontinued operations are separately reported below the continuing operations. The separate disclosure and format for the discontinued operations section is a reporting requirement and is discussed and illustrated below. The single-step format makes the statement simple to complete and keeps sensitive information out of the hands of competitive companies, but provides little in the way of analytical detail.

The **multiple-step** income statement format provides much more detail. Below is an example of a multiple-step statement of income for Toulon Ltd. for the year ended December 31, 2015.

Multiple-step for- mat - typical sec- tions and subtotals:	Toulon Ltd.					
Heading	Statement of Income					
	for the year ended December 31					
	In \$000's except per share amounts	2015	2014			
Gross profit section	Sales	\$6,260	\$5,008			
with subtotal	Cost of goods sold	2,500	1,750			
	Gross profit	3,760	3,258			
	• • • • • • • • • • • • • • • • • • •	-,	-)			
	Operating expenses Salaries and benefits expense	650	520			
Operating expenses with subtotal	Depreciation expense Travel and entertainment expense Advertising expense	35 150 55	20 120 45			
WILLI SUDLOLAI	Freight-out expenses	10	8			
	Supplies and postage expense	5	4			
	Telephone and internet expense	15	12			
	Legal and professional expenses	8	6			
	Insurance expense	6	5			
		934	740			
	Income from operations	2,826	2,518			
	Other revenue and expense					
Non-operationing	Interest income from investments	5	5			
section with subto-	Gain from sale of trade investments	4	0			
tal	Interest expense	(2)	(3)			
		7	2			
Income tax ex-	Income from continuing operations before income tax	2,833	2,520			
pense	→ Income tax expense	850	680			
Subtotal from con- tinuing operatings	<ul> <li>Income from continuing operations</li> <li>Income from continuing operations</li> </ul>	1,983	1,840			
	Loss from disposal of division					
Discontinued	(net of tax of \$63,000)	(147)	0			
		(147)	0			
Net income (profit or loss)	Net income	1,836	1,840			
Earnings per share	Basic earnings per share Continuing operations Discontinued operations	\$16.32 (1.21)	\$13.25 0			

The multiple-step format with its section subtotals makes performance analysis and ratio calculations such as gross profit margins easier to complete and makes it easier to assess the company's future earnings potential. The multiple-step format also enables investors and creditors to evaluate company performance results from continuing and ongoing operations having a high predictive value separately, compared to non-operating or unusual items having little predictive value.

#### **Operating Expenses**

As discussed in an earlier chapter, expenses from operations can be reported by their nature and, optionally, by function. **Expenses by nature** relate to the type of expense or the source of expense such as salaries, insurance, advertising, travel and entertainment, supplies expense, depreciation and amortization, and utilities expense, to name a few. The statement for Toulon Ltd. is an example of reporting expenses by nature.

**Expenses by function** relate to how various expenses are incurred within the various departments and activities of a company such as selling and administrative expenses.

The sum of all the revenues, expenses, gains, and losses to this point represents the **income or loss from continuing operations**. This is a key component used in performance analysis.

#### **Income Tax Allocations**

This is the process of allocating income tax expense to various categories within the statement of income such as income from continuing operations before taxes and discontinued operations. The purpose of these allocations is to make the information within the statements more informative and complete. For example, Toulon's statement of income for the year ending December 31, 2015, allocates tax at a rate of 30% to the following:

- Income from continuing operations of \$850,000 (\$2,833,000  $\times$  30%)
- Loss from disposal of discontinued operations of \$63,000

#### **Discontinued operations**

Sometimes companies will sell or shut down certain business operations because the operating segment is no longer profitable, or they may wish to focus their resources on other business operations. Examples are a major business line or geographical area. If the discontinued operation has not yet been sold, then *there must be a formal plan in place to dispose of the component within one year and to report it as a discontinued operation*.

The items reported in this section of the statement of income are to be reported net of tax, with the tax amount disclosed.

#### Earnings per Share

Basic earnings per share represent the amount of income attributable to each outstanding common share, as shown in the calculation below:

Basic earnings per share (EPS) 
$$= \frac{\text{Net income} - \text{preferred dividends}}{\text{Number of common shares outstanding}}$$

The earnings per share amounts are not required for private companies. This is because ownership of privately owned companies is often held by only a few investors, compared to publicly-traded companies where shares are held by many investors.

Basic earnings per share are to be reported on the face of the statement of income as follows:

- Basic EPS from continuing operations
- Basic EPS from discontinued operations, if any

If the outstanding common shares for Toulon was 121,500, the EPS from continuing operations would be \$16.32 (1,983,000 $\div$ 121,500) and \$(1.21) from discontinued operations (\$147,000 loss $\div$ 121,500), as reported in their statement above. There is also a requirement to report diluted EPS but this is beyond the scope of this course.

#### **11.5** Appendix B: Statement of Cash Flows – Direct Method

#### The Importance of Cash Flow – For Better, For Worse, For Richer, For Poorer...

A business is a lot like a marriage. It takes work to make it succeed. One of the keys to business success is managing and maintaining adequate cash flows. In the field of financial management, there is an old saying that *revenue is vanity, profits are sanity, but cash is king*. In other words, a firm's revenues and profits may look spectacular, but this does not guarantee there will be cash in the bank. Without cash, a business cannot pay its bills and it will ultimately not survive.

Let's take a look at the distinctions between revenue and profits, and cash, using a numeric example for a new business:

Income Statement		Cash Flows			
Revenue*	\$1,000,000	Revenue (cash received)	\$ 400,000		
Cost of goods sold**	(500,000)	Cost of goods sold (paid in cash)	(300,000)		
Gross profit	500,000	Net cash	100,000		
Operating expenses***	200,000	Operating expenses (paid in cash)	90,000		
Net income/net profit	\$ 300,000	Net cash	\$ 10,000		

\* Sales of \$400,000 were paid in cash

\*\* Purchases of \$300,000 were paid in cash

\*\*\* Operating expenses of \$90,000 were cash paid

Revenue is reported in the income statement as \$1 million which is a sizeable amount, but only \$400,000 was cash paid by customers. (The rest is reported as accounts receivable.) Gross profit is reported in the income statement as \$500,000. This is also a respectable number, but only \$100,000 translates into a positive cash flow, because only some of the inventory purchases were paid in cash. (The rest of the inventory is reported as accounts payable.) The company must still pay some of its operating expenses, leaving only \$10,000 cash in the bank.

When investors and creditors review the income statement, they will see \$1 million in revenue with gross profits of one-half million or 50%, and a respectable net income of \$300,000 or 30% of revenue. They could conclude that this looks pretty good for the first year of operations and incorrectly assume that the company now has \$300,000 available to spend.

However, lurking deeper in the financial statements is the cash position of the company-the amount of cash left over from this operating cycle. Sadly, there is only \$10,000 cash in the bank, so the company cannot even pay its remaining accounts payable in the short term. So, how can management keep track of its cash?

The statement of cash flows is the definitive financial statement to bridge the gaps between revenues and profits, and cash. Therefore, it is vital to understand the statement of cash flows.

As cash is generally viewed by many as the most critical asset to success, this appendix will focus on how to correctly prepare and interpret the statement of cash flows using the direct method.

For example, below is the statement of cash flows using the direct method for the year ended December 31, 2015 for Wellbourn Services Ltd. at December 31, 2015.

	Wellbourn Ser Statement of Fina December 3	ncial Position		
Assets	December 5	Liabilities		
Current assets		Current liabilities		
Cash	\$135,500 🔶 🚽	Accounts payable		\$ 77,500
Accounts receivable (net)	225,000	Accrued liabilities		225,000
Inventory	130,000	Total current liabili	ties	302,500
Total current assets	490,500	Bonds payable		160,000
Investments	100,000	Total liabilities		462,500
Property, plant, and equipment (net)	246,000	Equity		
Intangible assets	15,000	Share capital		210,000
Total assets	\$851,500	Contributed surplus		25,000
		Retained earnings		105,500
		Accum. Other Comp.	Income(AOCI)	48,500
		Total equity		389,000
		Liabilities and equity		\$851,500
	Wellbourn Ser			
	Statement of C			
	the year ended De	cember 31, 2015		
Cash flows from operat	•			
Cash received from s		\$ 50,000		
Cash paid for goods a		(25,000)		
Cash paid to or on be		(51,200)		
	m operating activitie	es	(26,200)	
Cash flows from investi	-	(25.000)		
Purchase of equipme		(25,000)	(	
	m investing activitie	S	(25,000)	
Cash flows from financi	ng activities	(50.000)		
Dividends paid		(50,000)		
Issued bonds	. financian a chinini	160,000	110.000	
	m financing activitie	25	110,000	
Net increase in cash			58,800	
Cash balance, January 2			76,700 \$125,500	
Cash balance, Decembe	1 21		\$135,500	

Note how Wellbourn's ending cash balance of \$135,500, from the statement of cash flows for the year ended December 31, matches the ending cash balance in the balance sheet on that date. This is a critical relationship between these two financial statements. The balance sheet provides information about a company's resources (assets) *at a specific point in time*, and whether these resources are financed mainly by debt (current and long-term liabilities) or equity (shareholders' equity). The statement of cash flows identifies how the company utilized its cash inflows and outflows *over the reporting period* and, ultimately, ends with its current cash and cash equivalents balance at the balance sheet date. As well, since the statement of cash flows is prepared on a cash basis, it excludes non-cash accruals like depreciation and interest, making the statement of cash flows harder to manipulate than the other financial statements.

Two methods are used to prepare a statement of cash flows, namely the indirect method and the

direct method. The indirect method was discussed earlier in this chapter. Both methods organize the reported cash flows into three activities: operating, investing, and financing. The only difference when applying the direct method is in the operating activities section; the investing and financing sections are prepared exactly the same way for both methods.

For the direct method categories are based on the *nature* of the cash flows. With the indirect method the cash flows are based on the income statement and changes in each current asset and liability account, except cash. Below is a comparison of the two methods:

Indirect Method			Direct Method		
Cash flows from operating activities	:		Cash flows from operating activities:		
Net income	\$\$		Cash received from sales	\$\$	
Adjust for non-cash items:			Cash paid for goods and services	(\$\$)	
Depreciation	\$\$		Cash paid to or on behalf of employe	es (\$\$)	
Gain on sale of asset	(\$\$)		Cash received for interest income	\$\$	
Increase in accounts receivable	(\$\$)		Cash paid for interest	(\$\$)	
Decrease in inventory	\$\$		Cash paid for income taxes	(\$\$)	
Increase in accounts payable	\$\$		Cash received for dividends	\$\$	
Net cash flows from operating activities			Net cash flows from operating activit	ties	\$\$

The direct method is straightforward due to the grouping of information by nature. This also makes interpretation of the statement easier for stakeholders. However, companies record thousands of transactions every year and many of them do not involve cash. Since the accounting records are kept on an accrual basis, it can be a time-consuming and expensive task to separate and collect the cash-only data required for the direct method categories by nature. Also, reporting on sensitive information, such as cash receipts from customers and cash payments to suppliers, may not be in the best interest of the company in light of competitor companies using the information to their advantage. For these reasons, many companies prefer not to use the direct method, even though IFRS standards prefer its use over the indirect method. Also, the indirect method may be easier to prepare because it collects much of its data directly from the existing income statement and balance sheet. However, it is more difficult to understand because it uses the accounts-based categories as shown above.

#### **11.5.1Preparing a Statement of Cash Flows: Direct Method**

As with the indirect method, preparing a statement of cash flows using the direct method is made much easier if specific steps are followed in sequence. Below is a summary of those steps to complete the operating section of the statement of cash flows using the direct method for Watson Ltd:

#### Watson Ltd. Partial Balance Sheet As at December 31, 2015

	10	
	2015	2014
Current assets		
Cash	\$ 307,5	00 \$ 250,000
Investments – trading	12,0	00 10,000
Accounts receivable (net)	249,5	10 165,000
Notes receivable	18,4	50 22,000
Inventory (LCNRV)	708,9	70 650,000
Prepaid insurance expenses	18,4	50 15,000
Total current assets	1,314,8	80 1,112,000
Current liabilities		
Accounts payable	\$ 221,0	00 \$ 78,000
Accrued interest payable	24,6	00 33,000
Income taxes payable	54,1	20 60,000
Unearned revenue	25,0	00 225,000
Current portion of long-term notes payable	60,0	00 45,000
Total current liabilities	384,7	20 441,000

#### Watson Ltd. Income Statement For the Year Ended December 31. 2015

For the year Ended December 31, 2015	
Sales	\$3,500,000
Cost of goods sold	2,100,000
Gross profit	1,400,000
Operating expenses	
Salaries and benefits expense	800,000
Depreciation expense	43,000
Travel and entertainment expense	134,000
Advertising expense	35,000
Freight-out expense	50,000
Supplies and postage expense	12,000
Telephone and internet expense	125,000
Legal and professional expenses	48,000
Insurance expense	50,000
	1,297,000
Income from operations	103,000
Other revenue and expenses	
Dividend income	3,000
Interest income	2,000
Gain from sale of building	5,000
Interest expense	(3,000)
	7,000
Income from continuing operations before income tax	110,000
Income tax expense	33,000
Net income	\$ 77,000

#### **Direct Method Steps:**

## Step 1. Record headings, categories, and three additional columns into an Operating Activities worksheet as shown below:

	tson Ltd. ing Activities		
Cash flows from operating activities	I/S Accounts	Changes to Working Capital Accounts	Net Cash Flow In (Out)
Cash received from sales Cash paid for goods and services Cash paid to employees Cash received for interest income Cash paid for interest Cash paid for income taxes Cash received for dividends Net cash flows from operating activities	If 3 Accounts	Accounts	

Step 2. Record each income statement amount into the corresponding direct method category of the Operating Activities worksheet shown below (recall that non-cash items such as depreciation and gains or losses are excluded from a statement of cash flows so they are will be recorded as memo items only):

Watson Ltd. Income Statement			Watson Ltd. Operating Activities					
For the year ended Decembe	r 31, 2015				Ļ		Changes to Working Capital	Net Cash Flow
			C	Cash flows from operating activities	I/S Accounts		Accounts	In (Out)
Sales	\$3,500,000	1		Cash received from sales	\$ 3,500,000	1		
Cost of goods sold	2,100,000	2		Cash paid for goods and services	(2,100,000)	2		
Gross profit	1,400,000	-			(134,000)	5		
					(35,000)	6		
Operating expenses					(50,000)	7		
Salaries and benefits expense	800,000	3			(12,000)	8		
Depreciation expense	43,000	4	$\mapsto$		(125,000)	9		
Travel and entertainment expense	134,000	5			(48,000)	10		
Advertising expense	35,000	6			(50,000)	11		
Freight-out expenses	50,000	7		Cash paid to employees	(800,000)	3		
Supplies and postage expense	12,000	8		Cash received for interest income	2,000	13		
Telephone and internet expense	125,000	9		Cash paid for interest	(3,000)	15		
Legal and professional expenses	48,000	10		Cash paid for income taxes	(33,000)	16		
Insurance expense	50,000	11		Cash received for dividends	3,000	12		
·	1,297,000	-						
Income from operations	103,000	-	l í					
Other revenue and expenses								
Dividend income	3,000	12						
Interest income from investments	2,000	13						
Gain from sale of building	5,000	14						
Interest expense	(3,000)	15						
	7,000	-						
Income from continuing operations		-						
before income taxes	110,000		$\mapsto$	Memo items:				
Income tax expense	33,000	16		Depreciation expense	(43,000)	4		
Net income	77,000	-		Gain on sale of building	5,000	14		
		-		, ,	\$ 77,000			
			N	Net cash flows from operating activities				
				ter cash hows noth operating activities				

# 446 The Statement of Cash Flows

# Step 3. Calculate the net change amount for each current asset (except cash), and each current liability from the balance sheet below. Record each change amount in the second column of the Operating Activities worksheet:

	as	Balan	son Ltd. Ice Sheet mber 31,				alcula ange	_		
			201	5		2014	(	Change		
	Current assets Cash Investments – trading		\$ 307	,500 ,000	\$	250,000 10,000	\$	(2,000)	17	
	Accounts receivable (net)			,510		165,000	Ļ	(84,510)	18	
	Notes receivable			,450		22,000		3,550	19	
	Inventory			,970		650,000		(58,970)	20	
	Prepaid insurance expenses			,450		15,000		(3,450)	20	
	Total current assets		1,314		1	,112,000		(3,430)	21	
	Current liabilities		1,514	,000	1	,112,000				
	Accounts payable		\$ 221	000	\$	78,000	¢	143,000	22	
	Accrued interest payable			,600	Ļ	33,000	ڔ	(8,400)	23	
	Income taxes payable			,120		60,000		(5,880)	23	
	Unearned revenue			,000		225,000	(	200,000)	24	
	Current portion of long-term notes pay	abla		,000		45,000	(	200,000) N/A	25	
	Total current liabilities	able		,720		441,000		216,660)	-	
	Iotal current habilities		504	,720		441,000	(	-	d each	change
		\\/ot	conitd							-
			son Ltd.						corres	ponu-
		Operatin	ng Activit	les	Ch	K		ing ca	legory	
						anges to		Net		
	Cash flows from an article activities					ing Capital		Cash Flo		
	Cash flows from operating activities		ccounts			counts	- 10	In (Out	.)	
	Cash received from sales	\$3,	500,000	1	\$	(84,510)	18			
						3,550	19 25			
		(2.4		2		(200,000)	25			
	Cash paid for goods and services	-	.00,000)	2		(58,970)	20			
		-	.34,000)	5		(3,450)	21			
			(35,000)	6		143,000	22			
			(50,000)	7						
			(12,000)	8						
			.25,000)	9						
			48,000)	10						
			50,000)	11						
	Cash paid to employees	(8	800,000)	3		( )				
	Cash received for interest income		2,000	13		(2,000)	17			
	Cash paid for interest		(3,000)	15		(8,400)	23			
$\rightarrow$	Cash paid for income taxes	(	(33,000)	16		(5 <i>,</i> 880)	24			
	Cash received for dividends		3,000	12						
	Memo items:									
	Depreciation expense		(43,000)	4						
	Gain on sale of building		5,000	14						
	Net cash flows from operating activities	s \$	77,000		ć	(216,660)	-			
	Net cash nows nom operating activitie	ې ر	,,,,,,,,,,,,,,,,,,,,,,,,,,,,,,,,,,,,,,,		Ļ	(210,000)				

Note how items 13 and 17 on the operating activities statement cancel each other out. This is because the interest income was accrued and not actually received in cash. Also note that the current portion of long-term notes was excluded from the operating activities section. Recall from the earlier chapter material on the indirect method that this account is combined with its corresponding long-term note payable account in the financing section of the statement of cash flows.

## Step 4. Calculate the net cash flow total for each category and the net cashflow total for the operating activities section. Transfer the amounts to the statement of cash flows, operating activities section:

	Watson Ltd. Operating Activi	ties			Ļ
			Changes to		Net
			Working Capital		Cash Flow
Cash flows from operating activities	I/S Accounts		Accounts		In (Out)
Cash received from sales	\$ 3,500,000	1	\$ (84,510)	18	
			3,550	19	
			(200,000)	25	\$ 3,219,040
Cash paid for goods and services	(2,100,000)	2	(58,970)	20	
	(134,000)	5	(3,450)	21	
	(35,000)	6	143,000	22	
	(50,000)	7			
	(12,000)	8			
	(125,000)	9			
	(48,000)	10			
	(50,000)	11			(2,473,420)
Cash paid to employees	(800,000)	3			(800,000)
Cash received for interest income	2,000	13	(2,000)	17	0
Cash paid for interest	(3,000)	15	(8,400)	23	(11,400)
Cash paid for income taxes	(33,000)	16	(5,880)	24	(38,880)
Cash received for dividends	3,000	12	(-,,		3,000
	5,000				
Memo items:					
Depreciation expense	(43,000)	4			
Gain on sale of building	5,000	14			L
Net cash flows from operating activities	\$ 77,000		\$ (216,660)		\$ (101,660)

The completed portion of the statement of cash flows, operating section is shown below:

Watson Ltd	1.				
Statement of Cash Flows – Operating Activities					
For the Year Ended Dece	mber 31, 2015				
Cash flows from operating activities:					
Cash received from sales	\$ 3,219,040				
Cash paid for goods and services	(2,473,420)				
Cash paid to or on behalf of employees	(800,000)				
Cash paid for interest	(11,400)				
Cash paid for income taxes	(38,880)				
Cash received for dividends	3,000				
Net cash flows from operating activities		\$(101,660)			

#### **Summary of Chapter 11 Learning Objectives**

#### LO1 – Explain the purpose of the statement of cash flows.

The statement of cash flows is one of the four financial statements. It highlights the net increase or decrease in the cash and cash equivalents balance during the accounting period, and details the sources and uses of cash that caused that change.

#### LO2 – Prepare a statement of cash flows.

The operating activities section of the statement of cash flows can be prepared using the direct or indirect method. This textbook focuses only on the indirect method. The result of both methods is identical; it is only how the calculations are performed that differs. The operating activities section begins with accrual net income and, by adjusting for changes in current assets, current liabilities, adding back depreciation expense, and adding back/subtracting losses/gains on disposal of non-current assets, arrives at net income on a cash basis. The investing activities section analyzes cash inflows and outflows from the sale and purchase of non-current assets. The finance activities section details the cash inflows and outflows resulting from the issue and payment of loans, issue and repurchase of shares, and payment of dividends.

#### LO3 – Interpret a statement of cash flows.

A statement of cash flows contributes to the decision-making process by explaining the sources and uses of cash. The operating activities section can signal potential areas of concern by focusing on differences between accrual net income and cash basis net income. The investing activities section can highlight if cash is being used to acquire assets for generating revenue, while the financing activities section can identify where the cash to purchase those assets might be coming from. Those who use financial statements can focus on the effectiveness of management's investing and financing decisions and how these may affect future financial performance.

#### **Discussion Questions**

- 1. Using an example, explain in your own words the function of a statement of cash flows. Why is it prepared? What does it communicate to the reader of financial statements? What is its advantage over a balance sheet? over an income statement?
- 2. Why are financing and investing activities of a corporation important to financial statement readers?
- 3. How does an increase in accounts receivable during the year affect the cash flow from operating activities?
- 4. What effect does the declaration of a cash dividend have on cash flow? the payment of a dividend declared and paid during the current year? the payment of a dividend declared in the preceding year?
- 5. Why may a change in the Short-term investments account not affect the amount of cash provided by operations?
- 6. Why is it possible that cash may have decreased during the year, even though there has been a substantial net income during the same period?
- 7. Describe common transactions affecting balance sheet accounts that use cash. Explain how these items are analysed to identify cash flows that have occurred during the year.

#### **Exercises**

#### EXERCISE 11–1 (LO1,2)

The following transactions were carried out by Crozier Manufacturing Limited.

**Required**: Indicate into which category each transaction or adjustment is placed in the statement of cash flows: operating (O), financing (F), or investing (I) activities. For non-cash investing/financing activities that are disclosed in a note to the financial statements, indicate (NC).

A payment of \$5,000 was made on a bank loan. Depreciation expense for equipment was \$1,000. \$10,000 of share capital was issued for cash.

Cash dividends of \$2,500 were declared and paid to shareholders.
 Bonds were issued in exchange for equipment costing \$7,000.
Land was purchased for \$25,000 cash.
 \$750 of accrued salaries was paid.
 \$10,000 of accounts receivable was collected.
 A building was purchased for \$80,000: \$30,000 was paid in cash and the rest was borrowed.
 A long-term investment in shares of another company was sold for \$50,000 cash.
 Equipment was sold for \$6,000. The related accumulation
 depreciation was \$3,000 with an original cost of \$10,000. \$1,200 was paid for a 12-month insurance policy in effect next
year.
 A patent was amortized for \$500.
 Bonds were issued for \$50,000 cash.

### EXERCISE 11–2 (LO2) Watch video

Assume the following selected income statement and balance sheet information for Larriet Inc.:

			Larriet Inc.				
Larriet Inc		Income Statement					
Balance Sheet Infe	ormation		Year Ended Decembe	Year Ended December 31, Year 5			
(000's)			(000's)				
	Decem	ber 31,					
	Year 5	Year 4	Sales revenue		\$385		
Cash	\$40	\$22	Cost of goods sold	\$224			
Accounts receivable	34	39	Other operating expenses	135			
Merchandise inventory	150	146	Depreciation expense	25			
Prepaid expenses	3	2	Loss on sale of machinery	3	(387)		
Machinery	125	138	Net loss		\$2		
Accumulated depreciation	55	42					
Accounts payable	29	31					
Dividends payable	1	5					
Bonds payable	15	38					
Common shares	208	150					
Retained earnings	44	81					

#### Additional information:

i. Machinery costing \$20 thousand was sold for cash.

- ii. Machinery was purchased for cash.
- iii. The change in retained earnings was caused by the net loss and the declaration of dividends.

#### Required:

- **a.** Reconstruct the journal entry regarding the sale of the machinery.
- **b.** Reconstruct the entry regarding the purchase of machinery.
- c. Reconstruct the entry regarding the declaration of dividends.
- **d.** Reconstruct the entry regarding the payment of dividends.
- e. Prepare the statement of cash flows for the year ended December 31, Year 5.

#### EXERCISE 11–3 (LO2,3)

The comparative statement of financial positions of Glacier Corporation showed the following at December 31.

	2019	2018
Debits		
Cash	\$ 1O	\$8
Accounts receivable	18	10
Merchandise inventory	24	20
Land	10	24
Plant and equipment	94	60
	\$156	\$122
Credits		
Accumulated depreciation	\$ 14	\$ 1O
Accounts payable	16	12
Non-current borrowings	40	32
Common shares	60	50
Retained earnings	26	18
	\$156	\$122

The statement of profit and loss for 2019 was as follows:

### Glacier Corporation Statement of Profit and Loss For the Year Ended December 31, 2019

Sales		\$ 300
Cost of sales		200
Gross profit		100
Operating expenses		
Rent	\$77	
Depreciation	6	83
Income from operations		17
Other gains (losses)		
Gain on sale of equipment	1	
Loss on sale of land	(4)	(3)
Net income		\$ 14

Additional information:

- i. Cash dividends paid during the year amounted to \$6.
- ii. Land was sold during the year for \$10. It was originally purchased for \$14.
- iii. Equipment was sold during the year that originally cost \$7. Carrying amount was \$5.
- iv. Equipment was purchased for \$41.

#### Required:

- **a.** Prepare a statement of cash flows for the year ended December 31, 2019.
- **b.** Comment on the operating, financing, and investing activities of Glacier Corporation for the year ended December 31, 2019.

### EXERCISE 11–4 (LO2,3)

The following trial balance has been prepared from the ledger of Lelie Ltd. at December 31, 2019, following its first year of operations.

	(in \$000's)	
	Debits	Credits
Cash	\$ 40	
Accounts receivable	100	
Merchandise inventory	60	
Prepaid rent	10	
Equipment	160	
Accumulated depreciation – equipment		\$44
Patent	-0-	
Accounts payable		50
Dividends payable		10
Income taxes payable		8
Note payable – due 2023		80
Common shares		140
Retained earnings		-0-
Cash dividends	20	
Sales		225
Depreciation	44	
Cost of goods sold	100	
Selling and administrative expenses	28	
Income taxes expense	10	
Gain on sale of land		15
	\$ 572	\$ 572

#### 454 The Statement of Cash Flows

Additional information:

- i. A patent costing \$30,000 was purchased, and then sold during the year for \$45,000.
- ii. Lelie assumed \$100,000 of long-term debt during the year.
- iii. Some of the principal of the long-term debt was repaid during the year.
- iv. Lelie issued \$40,000 of common shares for equipment. Other equipment was purchased for \$120,000 cash. No equipment was sold during the year.

### Required:

- **a.** Prepare a statement of cash flows for the year ended December 31, 2019.
- **b.** Explain what the statement of cash flows tells you about Lelei Ltd. at the end of December 31, 2019.

### EXERCISE 11–5 (LO2,3)

The accounts balances of ZZ Corp. at December 31 appear below:

	2019	2018
Debits		
Cash	\$ 40,000	\$ 30,000
Accounts receivable	40,000	30,000
Merchandise inventory	122,000	126,000
Prepaid expenses	6,000	4,000
Land	8,000	30,000
Buildings	220,000	160,000
Equipment	123,000	80,000
	\$559,000	\$460,000
Credits		
Accounts payable	\$ 48,000	\$ 50,000
Accumulated depreciation	86,000	70,000
Note payable, due 2023	70,000	55,000
Common shares	300,000	250,000
Retained earnings	55,000	35,000
	\$559,000	\$460,000

The following additional information is available:

- i. Net income for the year was \$40,000; income taxes expense was \$4,000 and depreciation recorded on building and equipment was \$27,000.
- ii. Equipment costing \$30,000 was purchased; one-half was paid in cash and a 4-year promissory note signed for the balance.
- iii. Equipment costing \$50,000 was purchased in exchange for 6,000 common shares.
- iv. Equipment was sold for \$15,000 that originally cost \$37,000. The gain/loss was reported in net income.
- v. An addition to the building was built during the year.
- vi. Land costing \$22,000 was sold for \$26,000 cash during the year. The related gain was reported in the income statement.
- vii. Cash dividends were paid.

### Required:

- **a.** Prepare a statement of cash flows for the year ended December 31, 2019.
- b. What observations about ZZ Corp. can be made from this statement?

### EXERCISE 11–6 (LO2,3)

Below is a comparative statement of financial position for Egglestone Vibe Inc. as at December 31, 2016:

	December 31	
	2016	2015
Assets:		
Cash	\$ 166,400	\$ 146,900
Accounts receivable	113,100	76,700
Inventory	302,900	235,300
Land	84,500	133,900
Plant assets	507,000	560,000
Accumulated depreciation – plant assets	(152,100)	(111,800)
Goodwill	161,200	224,900
Total assets	\$1,183,000	\$1,265,900
	<u> </u>	
Liabilities and Equity:		
Accounts payable	38,100	66,300
Dividend payable	19 <i>,</i> 500	41,600
Notes payable	416,000	565 <i>,</i> 500
Common shares	322,500	162,500
Retained earnings	386,900	430,000
Total liabilities and equity	\$1,183,000	\$1,265,900

### Egglestone Vibe Inc. Statement of Financial Position

Additional information:

- i. Net income for the 2016 fiscal year was \$24,700. Depreciation expense was \$55,900.
- ii. During 2016, land was purchased for cash of \$62,400 for expansion purposes. Six months later, another section of land with a carrying value of \$111,800 was sold for \$150,000 cash.
- iii. On June 15, 2016, notes payable of \$160,000 was retired in exchange for the issuance of common shares. On December 31, 2016, notes payable for \$10,500 were issued for additional cash flow.

- iv. At year-end, plant assets originally costing \$53,000 were sold for \$27,300, since they were no longer contributing to profits. At the date of the sale, the accumulated depreciation for the asset sold was \$15,600.
- v. Cash dividends were declared and a portion of those were paid in 2016.
- vi. Goodwill impairment loss was recorded in 2016 to reflect a decrease in the recoverable amount of goodwill. (Hint: Review impairment of long-lived assets in Chapter 8 of the text.)

### Required:

- **a.** Prepare a statement of cash flows for the year ended December 31, 2016.
- **b.** Analyse and comment on the results reported in the statement.

### EXERCISE 11–7 (LO2)

Below is a comparative statement of financial position for Nueton Ltd. as at June 30, 2016:

Balance Sheet		
	June 30	
	2016	2015
Cash	\$ 55 <i>,</i> 800	\$ 35,000
Accounts receivable (net)	80,000	62,000
Inventory	66,800	96,800
Prepaid expenses	5,400	5,200
Equipment	130,000	120,000
Accumulated depreciation	28,000	10,000
Accounts payable	6,000 32,00	
Wages payable	7,000	16,000
Income taxes payable	2,400	3,600
Notes payable (long-term)	40,000	70,000
Common shares	230,000	180,000
Retained earnings	24,600	7,400

### Nueton Ltd. Balance Sheet

Nueton Ltd.			
Income Statement			
For Year Ended June 30,	2016		
Sales	\$500,000		
Cost of goods sold	300,000		
Gross profit	200,000		
Operating expenses:			
Depreciation expense	58,600		
Other expenses	80,000		
Total operating expenses	138,600		
Income from operations	61,400		
Gain on sale of equipment	2,000		
Income before taxes	63,400		
Income taxes	19,020		
Net income	\$ 44,380		

Additional Information:

- i. A note is retired at its carrying value.
- ii. New equipment is acquired during 2016 for \$58,600.
- iii. The gain on sale of equipment costing \$48,600 during 2016 is \$2,000.

**Required**: Use the Neuton Ltd. information given above to prepare a statement of cash flows for the year ended June 30, 2016.

### EXERCISE 11–8 (LO2)

The trial balance for Yucotin Corp. is shown below. All accounts have normal balances.

Yucotin Corp.
Trial Balance

Decem	ber 31
2016	2015
\$ 248,000	\$  268,000
62,000	54,000
406,000	261,000
222,000	198,000
(104,000)	(68,000)
46,000	64,000
18,000	16,000
520,000	480,000
116,000	58,000
1,328,000	1,200,000
796,000	720,000
36,000	30,000
334,000	330,000
28,000	25,000
	\$ 248,000 62,000 406,000 222,000 (104,000) 46,000 18,000 520,000 116,000 1,328,000 796,000 36,000 334,000

Additional information:

- i. Equipment is purchased for \$24,000 cash.
- ii. 16,000 common shares are issued for cash at \$2.50 per share.
- iii. Declared and paid \$74,000 of cash dividends during the year.

**Required**: Prepare a statement of cash flows for 2016.

### EXERCISE 11–9 (LO2)

Below is an unclassified balance sheet and income statement for Tubric Corp. for the year ended December 31, 2016:

Balance Sheet		
	December 31	
	2016	2015
Cash	\$ 40,000	\$ 20,800
Petty cash	14,400	8,000
Accounts receivable	73,600	31,200
Inventory	95,200	69,600
Long-term investment	0	14,400
Land	64,000	64,000
Building and equipment	370,400	380,000
Accumulated depreciation	98,400	80,800
Total assets	\$559,200	\$507,200
Accounts payable	16,600	31,500
Dividends payable	1,000	500
Bonds payable	20,000	0
Preferred shares	68,000	68,000
Common shares	338,400	338,400
Retained earnings	115,200	68,800
Total liabilities and equity	\$559,200	\$507,200

### Tubric Corp. Balance Sheet

#### Tubric Corp. **Income Statement** For the year ended December 31, 2016 Sales \$720,000 Cost of goods sold 480,000 240,000 Gross profit \$110,600 **Operating expenses** Depreciation expense 34,400 Loss on sale of equipment 3,200 Income tax expense 15,000 Gain on sale of long-term investment (9,600) 153,600

\$ 86,400

During 2016, the following transactions occurred:

i. Purchased equipment for \$16,000 cash.

Net income

- ii. Sold the long-term investment on January 2, 2016, for \$24,000.
- iii. Sold equipment originally costing \$25,600 for \$5,600 cash. Equipment had \$16,800 of accumulated depreciation at the time of the sale.

iv. Issued \$20,000 of bonds payable at par.

### Required:

- **a.** Calculate the cash paid dividends for 2016.
- **b.** Prepare a statement of cash flows for Tubric Corp. for the year ended December 31, 2016.

### EXERCISE 11–10 ()

This exercise uses the direct method for creating Statements of Cash Flows as explained in Section 11.5.

Below are the unclassified financial statements for Rorrow Ltd. for the year ended December 31, 2015:

### Rorrow Ltd. Balance Sheet As at December 31, 2015

	2015	2014
Cash	\$ 152,975	\$ 86,000
Accounts receivable (net)	321,640	239,080
Inventory	801,410	855,700
Prepaid insurance expenses	37,840	30,100
Equipment	2,564,950	2,156,450
Accumulated depreciation, equipment	(625,220)	(524,600)
Total assets	\$3,253,595	\$2,842,730
Accounts payable	\$ 478,900	\$ 494,500
Salaries and wages payable	312,300	309,600
Accrued interest payable	106,210	97,180
Bonds payable, due July 31, 2023	322,500	430,000
Common shares	1,509,300	1,204,000
Retained earnings	524,385	307,450
Total liabilities and shareholders' equity	\$3,253,595	\$2,842,730

Rorrow Ltd.	
Income Statement	
For the Year Ended December 3	1, 2015
Sales	\$5,258,246
Expenses	
Cost of goods sold	3,150,180
Salaries and benefits expense	754,186
Depreciation expense	100,620
Interest expense	258,129
Insurance expense	95,976
Income tax expense	253,098
	4,612,189
Net income	\$ 646,057

### **Required:**

- **a.** Complete the direct method worksheet for the operating activities section for the year ended December 31, 2015.
- **b.** Prepare the operating activities section for Rorrow Ltd. for the year ended December 31, 2015.

### EXERCISE 11–11 ()

This exercise is similar to Exercise 11–4 except that it uses the direct method for creating Statements of Cash Flows as explained in Section 11.5.

The following trial balance has been prepared from the ledger of Lelie Ltd. at December 31, 2019, following its first year of operations.

	(in \$000's)	
	Debits	Credits
Cash	\$ 40	
Accounts receivable	100	
Merchandise inventory	60	
Prepaid rent	10	
Equipment	160	
Accumulated depreciation – equipment		\$44
Patent	-0-	
Accounts payable		50
Dividends payable		10
Income taxes payable		8
Note payable – due 2023		80
Common shares		140
Retained earnings		-0-
Cash dividends	20	
Sales		225
Depreciation	44	
Cost of goods sold	100	
Selling and administrative expenses	28	
Income taxes expense	10	
Gain on sale of land		15
	\$ 572	\$ 572

Additional information:

- i. A patent costing \$30,000 was purchased, and then sold during the year for \$45,000.
- ii. Lelie assumed \$100,000 of long-term debt during the year.
- iii. Some of the principal of the long-term debt was repaid during the year.
- iv. Lelie issued \$40,000 of common shares for equipment. Other equipment was purchased for \$120,000 cash. No equipment was sold during the year.

### Required:

- **a.** Prepare a statement of cash flows for the year ended December 31, 2019 using the direct method.
- **b.** Explain what the statement of cash flows tells you about Lelei Ltd. at the end of December 31, 2019.

### EXERCISE 11–12 ()

This exercise is similar to Exercise 11–7 except that it uses the direct method for creating Statements of Cash Flows as explained in Section 11.5.

Nueton Ltd.

Below is a comparative statement of financial position for Nueton Ltd. as at June 30, 2016:

Balance Sheet					
	June 30				
	2016 2015				
Cash	\$ 55 <i>,</i> 800	\$ 35,000			
Accounts receivable (net)	80,000	62,000			
Inventory	66,800	96,800			
Prepaid expenses	5,400	5,200			
Equipment	130,000	120,000			
Accumulated depreciation	28,000	10,000			
Accounts payable	6,000	32,000			
Wages payable	7,000	16,000			
Income taxes payable	2,400	3,600			
Notes payable (long-term)	40,000	70,000			
Common shares	230,000	180,000			
Retained earnings	24,600	7,400			

Nueton Ltd.				
Income Statement				
For Year Ended June 30,	2016			
Sales	\$500,000			
Cost of goods sold	300,000			
Gross profit	200,000			
Operating expenses:				
Depreciation expense	58,600			
Other expenses	80,000			
Total operating expenses	138,600			
Income from operations	61,400			
Gain on sale of equipment	2,000			
Income before taxes	63,400			
Income taxes	19,020			
Net income	\$ 44,380			

Additional Information:

- i. A note is retired at its carrying value.
- ii. New equipment is acquired during 2016 for \$58,600.
- iii. The gain on sale of equipment costing \$48,600 during 2016 is \$2,000.
- iv. Assume that Other expenses includes salaries expense of \$30,000, interest expense of \$5,000 and the remaining for various purchases of goods and services.

**Required**: Use the Neuton Ltd. information given above to prepare a statement of cash flows for the year ended June 30, 2016 using the direct method.

## **Problems**

### PROBLEM 11–1 (LO2)

Assume the following income statement information:

Sales (all cash)	\$35
Operating Expenses	
Depreciation	10
Income before Other Item	25
Other Item	
Gain on Sale of Equipment	8
Net Income	\$33

### Required:

- 1. Assume the equipment that was sold for a gain of \$8 originally cost \$20, had a book value of \$4 at the date of disposal, and was sold for \$12. Prepare the journal entry to record the disposal. What is the cash effect of this entry?
- 2. Calculate cash flow from operating activities.

### PROBLEM 11–2 (LO2)

Assume the following selected income statement and balance sheet information for the year ended December 31, 2019:

#### 466 The Statement of Cash Flows

Sales	\$2	00		
Cost of Goods Sold	1	20		
Gross Profit		80		
Operating Expenses				
Rent		30		
Net Income	\$50			
	2019	2018		
	Dr. (Cr.)	Dr. (Cr.)		
Cash	\$100	\$86		
Accounts Receivable	60	40		
Inventory	36	30		
Prepaid Rent	10	-0-		
Retained Earnings	(206)	(156)		

### Required:

- 1. Reconcile the change in retained earnings from December 31, 2018 to December 31, 2019.
- 2. Calculate cash flow from operating activities.

### PROBLEM 11–3 (LO2)

Assume the following income statement and balance sheet information:

Revenue	\$-0-	
Depreciation Expense	(100)	
Net Loss	\$(100)	
	2019	2018
	Dr. (Cr.)	Dr. (Cr.)
Cash	\$350	\$650
Machinery	500	200
Accumulated Depreciation – Machinery	(250)	(150)
Retained Earnings	(600)	(700)

No machinery was disposed during the year. All machinery purchases were paid in cash.

### Required:

- 1. Prepare a journal entry to record the depreciation expense for the year. Determine the cash effect.
- 2. Prepare a journal entry to account for the change in the Machinery balance sheet account. What is the cash effect of this entry?
- 3. Prepare a statement of cash flows for the year ended December 31, 2019.

### PROBLEM 11–4 (LO2)

Assume the following income statement and balance sheet information:

Service Revenue (all cash)	\$175
Operating Expenses	
Salaries (all cash)	85
Net Income	\$90

	2019	2018
	Dr. (Cr.)	Dr. (Cr.)
Cash	\$1,350	\$1,800
Borrowings	(800)	(1,300)
<b>Retained Earnings</b>	(550)	(500)

Other information: All dividends were paid in cash.

### Required:

- 1. Calculate cash flow from operating activities.
- 2. Calculate the amount of dividends paid during the year.
- 3. Calculate cash flow used by financing activities.

### PROBLEM 11–5 (LO2)

The following transactions occurred in the Hubris Corporation during the year ended December 31, 2019.

(a)	Net income for the year (accrual basis)	\$800
(b)	Depreciation expense	120
(c)	Increase in wages payable	20
(d)	Increase in accounts receivable	40
(e)	Decrease in merchandise inventory	50
(f)	Amortization of patents	5
(g)	Payment of non-current borrowings	250
(h)	Issuance of common shares for cash	500
(i)	Payment of cash dividends	30

Other information: Cash at December 31, 2019 was \$1,200.

**Required**: Prepare a statement of cash flows.

### PROBLEM 11–6 (LO2,3)

During the year ended December 31, 2019, the Wheaton Co. Ltd. reported \$95,000 of revenues, \$70,000 of operating expenses, and \$5,000 of income taxes expense. Following is a list of transactions that occurred during the year:

- (a) Depreciation expense, \$3,000 (included with operating expenses)
- (b) Increase in wages payable, \$500
- (c) Increase in accounts receivable, \$900
- (d) Decrease in merchandise inventory, \$1,200
- (e) Amortisation of patent, \$100
- (f) Non-current borrowings paid in cash, \$5,000
- (g) Issuance of common shares for cash, \$12,500
- (h) Equipment, cost \$10,000, acquired by issuing common shares
- (i) At the end of the fiscal year, a \$5,000 cash dividend was declared but not paid.
- (j) Old machinery sold for \$6,000 cash; it originally cost \$15,000 (one-half depreciated). Loss reported on income statement as ordinary item and included in the \$70,000 of operating expenses.
- (k) Decrease in accounts payable, \$1,000.
- (I) Cash at January 1, 2019 was \$1,000; increase in cash during the year, \$37,900
- (m) There was no change in income taxes owing.

## Required:

- 1. Prepare a statement of cash flows.
- 2. Explain what this statement tells you about Wheaton Co. Ltd.



## **Financial Statement Analysis**

Financial statements can be used by shareholders, creditors, and other interested parties to analyze a corporation's liquidity, profitability, and financial structure compared to prior years and other similar companies. As part of this analysis, financial evaluation tools are used. Some of these tools are discussed in this chapter.

## **Chapter 12 Learning Objectives**

LO1 – Describe ratio analysis, and explain how the liquidity, profitability, leverage, and market ratios are used to analyze and compare financial statements.

LO2 – Describe horizontal and vertical trend analysis, and explain how they are used to analyze financial statements.

## **Concept Self-Check**

Use the following as a self-check while working through Chapter 12.

- 1. What is working capital?
- 2. What is meant by liquidity?
- 3. What are some ratios commonly used to evaluate liquidity?
- 4. What is a company's revenue operating cycle and how is it measured?
- 5. What profitability ratios can be used to evaluate a corporation?
- 6. How is the amount of shareholder claims against a corporation's assets compared to the amount of creditor claims?
- 7. What are the relative advantages of short-term and long-term debt?
- 8. What are some measures used to evaluate the future financial prospects of a company for investors?
- 9. What is a horizontal analysis? How does it differ from a vertical analysis?
- 10. What is a common-size analysis?

**NOTE:** The purpose of these questions is to prepare you for the concepts introduced in the chapter. Your goal should be to answer each of these questions as you read through the chapter. If, when you complete the chapter, you are unable to answer one or more the Concept Self-Check questions, go back through the content to find the answer(s). Solutions are not provided to these questions.

## **12.1** Introduction to Ratio Analysis

LO1 -	Describe
ratio	analysis,
and ex	plain how
the	liquidity,
profital	bility,
leverag	e, and
market	ratios
are	used to
analyze	and com-
pare	financial
statem	ents.

A common way to evaluate financial statements is through **ratio analysis**. A *ratio* is a relationship between two numbers of the same kind. For example, if there are two apples and three oranges, the ratio of the number of apples to the number of oranges is 2:3 (read as "two to three"). A *financial ratio* is a measure of the relative magnitude of two selected numerical values taken from a company's financial statements. For instance, the gross profit percentage studied in Chapter 6, also known as the gross profit ratio, expresses the numerical relationship between gross profit and sales. If a company has a gross profit ratio of 0.25:1, this means that for every \$1 of sales, the company earns, on average, \$0.25 to cover expenses other than cost of goods sold. Another way of stating this is to say that the gross profit ratio is 25%.<sup>1</sup>

Financial ratios are effective tools for measuring the financial performance of a company because they provide a common basis for evaluation — for instance, the amount of gross profit generated by each dollar of sales for different companies. Numbers that appear on financial statements need to be evaluated in context. It is their relationship to other numbers and the relative changes of these numbers that provide some insight into the financial health of a business. One of the main purposes of ratio analysis is to highlight areas that require further analysis and investigation. Ratio analysis alone will not provide a definitive financial evaluation. It is used as one analytic tool, which, when combined with informed judgment, offers insight into the financial performance of a business.

For example, one business may have a completely different product mix than another company even though both operate in the same broad industry. To determine how well one company is doing relative to others, or to identify whether key indicators are changing, ratios are often compared to *industry averages*. To determine trends in one company's performance, ratios are often compared to past years' ratios of the same company.

To perform a comprehensive analysis, qualitative information about the company as well as ratios should be considered. For example, although a business may have sold hundreds of refrigerators last year and all of the key financial indicators suggest growth, qualitative information from trade publications and consumer reports may indicate that the trend will be towards refrigerators us-

<sup>&</sup>lt;sup>1</sup>Any ratio in the form X:1 can be expressed as a percentage by multiplying both the numerator and denominator by 100. For example, a 0.25:1 ratio would equal 25% [ $(0.25 \times 100)/(1 \times 100) = 25/100 = 25\%$ ]

ing significantly different technologies in the next few years. If the company does not have the capacity or necessary equipment to produce these new appliances, the present positive financial indicators may not accurately reflect the likely future financial performance of the company.

An examination of qualitative factors provides valuable insights and contributes to the comprehensive analysis of a company. An important source of qualitative information is also found in the notes to the financial statements, which are an integral part of the company's financial statements.

In this chapter, financial ratios will be used to provide insights into the financial performance of Big Dog Carworks Corp. (BDCC). The ratios will focus on financial information contained within the income statement, statement of changes in equity, and balance sheet of BDCC for the three years 2019, 2020, and 2021. This information is shown below. Note that figures in these statements are reported in thousands of dollars (000s). *For consistency, all final calculations in this chapter are rounded to two decimal places.* 

Big Dog Carworks Corp. Balance Sheet At December 31 (\$000s)

	AJJCIJ					
		2021	2	2020		2019
Current						
Cash	\$	20	\$	30	\$	50
Short-term Investments		36		31		37
Accounts Receivable		544		420		257
Inventories		833		503		361
		1,433		984		705
Property, Plant, and Equipment, net		1,053		1,128		712
Total Assets	\$	2,486	\$	2,112	\$	1,417
	Liabilitie	25				
Current						
Borrowings	\$	825	\$	570	\$	100
Accounts Payable		382		295	\$	219
Income Taxes Payable		48		52	\$	50
		1,255		917		369
Equity						
Share Capital	. ,	1,063		1,063		963
Retained Earnings		168		132		85
-		1,231		1,195		1,048
Total Liabilities and Equity	\$	2,486	\$	2,112	\$	1,417

#### Big Dog Carworks Corp. Income Statement For the Year Ended December 31 (\$000s)

	2021	2020	2019
Sales (net)	\$ 3,200	\$ 2,800	\$ 2,340
Cost of Goods Sold	2,500	2,150	1,800
Gross Profit	700	650	540
Operating Expenses			
Selling, General, and Administration	212	183	154
Employee Benefits	113	109	119
Depreciation	75	84	63
	400	376	336
Income from Operations	300	274	204
Financing Costs			
Interest	89	61	-0-
Income Before Income Taxes	211	213	204
Income Taxes	95	96	92
Net Income	\$ 116	\$ 117	\$ 112

#### Big Dog Carworks Corp. Statement of Changes in Equity For the Year Ended December 31 (\$000s)

		2021		2020	2019
	Share Retained Total			Total	Total
	Capital	Earnings	Equity	Equity	Equity
Opening Balance	\$1,063	\$132	\$1,195	\$1,048	\$ 43
Common Shares Issued				100	953
Net Income		116	116	117	112
Dividends Declared		(80)	(80)	(70)	(60)
Ending Balance	\$1,063	\$168	\$1,231	\$1,195	\$1,048

Assume that 100,000 common shares are outstanding at the end of 2019, 2020, and 2021. Shares were issued in 2020, but at the end of year the number of outstanding shares was still 100,000.

There are four major types of financial ratios: a) *liquidity ratios* that measure the ability of a corporation to satisfy demands for cash as they arise in the near-term (such as payment of current liabilities); b) *profitability ratios* that measure various levels of return on sales, total assets employed, and shareholder investment; c) *leverage ratios* that measure the financial structure of a corporation, its amount of relative debt, and its ability to cover interest expense; and d) *market ratios* that measure financial returns to shareholders, and perceptions of the stock market about the corporation's value.

Initial insights into the financial performance of BDCC can be derived from an analysis of relative amounts of current and non-current debt. This analysis is addressed in the following sections.

# **12.2** Liquidity Ratios: Analyzing Short-term Cash Needs

## **Current (Short-term) versus Non-current (Long-term) Debt**

Short-term and long-term financing strategies both have their advantages. The advantage of some short-term debt (repayable within one year of the balance sheet date) is that it often does not require interest payments to creditors. For example, accounts payable may not require payment of interest if they are paid within the first 30 days they are outstanding. Short-term debt also has its disadvantages; payment is required within at least one year, and often sooner. Interest rates on short-term debt are often higher than on long-term debt. An increase in the proportion of short-term debt is more risky because it must be renewed and therefore renegotiated more frequently.

The advantages of long-term debt are that payment may be made over an extended period of time. Risk may be somewhat reduced through the use of a formal contractual agreement that is often lacking with short-term debt. The disadvantages of long-term debt are that interest payments must be made at specified times and the amounts owing may be secured by assets of the company.

## **Analyzing Financial Structure**

As a general rule, long-term financing should be used to finance long-term assets. Note that in BDCC's case, property, plant, and equipment assets amount to \$1,053,000 at December 31, 2021 yet the firm has no long-term liabilities. This is unusual. An analysis of the company's balance sheet reveals the following:

	(000s)					
	2021	2020	2019			
Current Liabilities	\$1,255	\$917	\$369			
Non-current Liabilities	-0-	-0-	-0-			

2021 information indicates that BDCC's management relies solely on short-term creditor financing, part of which is \$382,000 of accounts payable that may bear no interest and \$825,000 of borrowings that also need to be repaid within one year. The risk is that management will likely need to replace current liabilities with new liabilities. If creditors become unwilling to do this, the ability of BDCC to pay its short-term creditors may be compromised. As a result, the company may experience a liquidity crisis — the inability to pay its current liabilities as they come due. The ratios used to evaluate liquidity of a corporation are discussed below.

Even though a company may be earning net income each year (as in BDCC's case), it may still be unable to pay its current liabilities as needed because of a shortage of cash. This can trigger various problems related to current and non-current liabilities and equity.

**Current Liabilities** 

- Creditors can refuse to provide any further goods or services on account.
- Creditors can sue for payment.
- Creditors can put the company into receivership or bankruptcy.

### Non-current Liabilities

- Long-term creditors can refuse to lend additional cash.
- Creditors can demand repayment of their long-term debts, under some circumstances.

### Equity

- Shareholders may be unwilling to invest in additional share capital of the company.
- Shareholders risk the loss of their investments if the company declares bankruptcy.

There are several ratios that can be used to analyze the liquidity of a company.

## **Working Capital**

**Working capital** is the difference between a company's current assets and current liabilities at a point in time. BDCC's working capital calculation is as follows:

(000s)						
)						
50						
37						
57						
51						
)5						
00						
19						
50						
59						
36						

In the schedule above, working capital amounts to \$178,000 at December 31, 2021. Between 2019 and 2021, working capital decreased by \$158,000 (\$336,000 – 178,000). BDCC is less liquid in 2021 than in 2019, though its liquidity position has improved since 2020 when it was only \$67,000.

In addition to calculating an absolute amount of working capital, ratio analysis can also be used. The advantage of a ratio is that it is usually easier to interpret.



An exploration is available on the Lyryx site. Log into your Lyryx course to run Working Capital.

### **Current Ratio**

Is BDCC able to repay short-term creditors? The **current ratio** can help answer this question. It expresses working capital as a proportion of current assets to current liabilities and is calculated as:

### Current assets Current liabilities

The relevant BDCC financial data required to calculate this ratio is taken from the balance sheet, as follows:

		(000s)					
		2021 2020 2019					
Current Assets	(a)	\$1,433	\$984	\$705			
<b>Current Liabilities</b>	(b)	1,255	917	369			
Current Ratio	(a/b)	1.14:1	1.07:1	1.91:1			

This ratio indicates how many current asset dollars are available to pay current liabilities at a point in time. The expression "1.14:1" is read, "1.14 to 1." In this case it means that at December 31, 2021, \$1.14 of current assets exist to pay each \$1 of current liabilities. This ratio is difficult to interpret in isolation. There are two types of additional information that could help. First, what is the trend within BDCC over the last three years? The ratio declined between 2019 and 2020 (from 1.91 to 1.07), then recovered slightly between the end of 2020 and 2021 (from 1.07 to 1.14). The overall decline may be a cause for concern, as it indicates that in 2021 BDCC had fewer current assets to satisfy current liabilities as they became due.

A second interpretation aid would be to compare BDCC's current ratio to a similar company or that of BDCC's industry as a whole. Information is available from various trade publications and business analysts' websites that assemble financial ratio information for a wide range of industries.

Some analysts consider that a corporation should maintain a 2:1 current ratio, depending on the industry in which the firm operates. The reasoning is that, if there were \$2 of current assets to pay each \$1 of current liabilities, the company should still be able to pay its current liabilities as they become due, even in the event of a business downturn. However, it is recognized that no one current ratio is applicable to all entities; other factors — such as the composition of current assets — must also be considered to arrive at an acceptable ratio. This is illustrated below.

### **Composition of Specific Items in Current Assets**

In the following example, both Corporation A and Corporation B have a 2:1 current ratio. Are the companies equally able to repay their short-term creditors?

	C	orp. A	Corp. B		
Current Assets					
Cash	\$	1,000	\$ 10,000		
Accounts Receivable		2,000	20,000		
Inventories		37,000	10,000		
Total Current Assets	\$	40,000	\$ 40,000		
Current Liabilities	\$	20,000	\$ 20,000		
Current Ratio		2:1	 2:1		

The companies have the same dollar amounts of current assets and current liabilities. However, they have different short-term debt paying abilities because Corporation B has more liquid current assets than does Corporation A. Corporation B has less inventory (\$10,000 vs. \$37,000) and more in cash and accounts receivable. If Corporation A needed more cash to pay short-term creditors quickly, it would have to sell inventory, likely at a lower-than-normal gross profit. So, Corporation B is in a better position to repay short-term creditors.

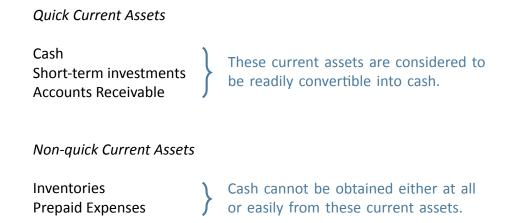
Since the current ratio doesn't consider the components of current assets, it is only a rough indicator of a company's ability to pay its debts as they become due. This weakness of the current ratio is partly remedied by the acid-test ratio discussed below.



An exploration is available on the Lyryx site. Log into your Lyryx course to run Current Ratio.

## **Acid-Test Ratio**

A more rigid test of liquidity is provided by the **acid-test ratio**; also called the **quick ratio**. To calculate this ratio, current assets are separated into *quick* current assets and *non-quick* current assets.



Inventory and prepaid expenses cannot be converted into cash in a short period of time, if at all. Therefore, they are excluded in the calculation of this ratio. The acid-test ratio is calculated as:

### Quick current assets Current liabilities

The BDCC information required to calculate this ratio is:

		(000s)						
			2021	2	020		2019	
Cash		\$	20	\$	30	\$	50	
Short-term investments			36		31		37	
Accounts receivable			544		420		257	
Quick current assets	(a)	\$	600	\$	481	\$	344	
Current liabilities	(b)	\$	1,255	\$	917	\$	369	
Acid-test ratio	(a/b)	0.48:1		0.	0.52:1		.93:1	

This ratio indicates how many quick asset dollars exist to pay each dollar of current liabilities. What is an adequate acid-test ratio? It is generally considered that a 1:1 acid test ratio is adequate to ensure that a firm will be able to pay its current obligations. However, this is a fairly arbitrary guideline and is not appropriate in all situations. A lower ratio than 1:1 can often be found in successful companies. However, BDCC's acid-test ratio trend is worrisome.

There were \$0.48 of quick assets available to pay each \$1 of current liabilities in 2021. This amount appears inadequate. In 2020, the acid-test ratio of \$0.52 also seems to be too low. The 2019 ratio of \$0.93 is less than 1:1 but may be reasonable. Of particular concern to financial analysts would be BDCC's declining trend of the acid-test ratio over the three years.

Additional analysis can also be performed to determine the source of liquidity issues. These are discussed next.



An exploration is available on the Lyryx site. Log into your Lyryx course to run Acid-test Ratio.

## **Accounts Receivable Collection Period**

Liquidity is affected by management decisions related to trade accounts receivable. Slow collection of receivables can result in a shortage of cash to pay current obligations. The effectiveness of management decisions relating to receivables can be analyzed by calculating the *accounts receivable collection period*.

The calculation of the **accounts receivable collection period** establishes the average number of days needed to collect an amount due to the company. It indicates the efficiency of collection procedures when the collection period is compared with the firm's sales terms (in BDCC's case, the sales terms are *net 30* meaning that amounts are due within 30 days of the invoice date).

The accounts receivable collection period is calculated as:

 $\frac{\text{Average net accounts receivable}^2}{\text{Net credit sales (or revenues)}} \times 365$ 

The BDCC financial information required to make the calculation is shown below (the 2019 calculation cannot be made because 2018 Accounts Receivable amount is not available). Assume all of BDCC's sales are on credit.

		(000s)			
		2021	2020		
Net credit sales	(a)	\$3,200	\$2,800		
Average accounts receivable					
[(Opening balance + closing balance)/2]	(b)	\$ 482 <sup>3</sup>	\$ 338.5 <sup>4</sup>		
Average collection period					
[(b/a) $ imes$ 365 days]		54.98 days	44.13 days		

When Big Dog's 30-day sales terms are compared to the 54.98-day collection period, it can be seen that an average 24.98 days of sales (54.98 days – 30 days) have gone uncollected beyond the regular credit period in 2021. The collection period in 2021 is increasing compared to 2020. Therefore, some over-extension of credit and possibly ineffective collection procedures are indicated by this ratio. Quicker collection would improve BDCC's cash position. It may be that older or uncollectible amounts are buried in the total amount of receivables; this would have to be investigated.

<sup>&</sup>lt;sup>2</sup>Average balance sheet amounts are used when income statement amounts are compared to balance sheet amounts in a ratio. This is because the income statement item is realized over a fiscal year, while balance sheet amounts are recorded at points in time at the end of each fiscal year. Averaging opening and ending balance sheet amounts is an attempt to match numerators and denominators to an approximate midpoint in the fiscal year.

<sup>&</sup>lt;sup>3</sup>(\$420 + 544)/2 = \$482

<sup>&</sup>lt;sup>4</sup>(\$257 + 420)/2 = \$338.5

Whether the increase in collection period is good or bad depends on several factors. For instance, more liberal credit terms may generate more sales (and therefore profits). The root causes of the change in the ratio need to be investigated. However, the calculation does provide an indication of the change in effectiveness of credit and collection procedures between 2020 and 2021.



An exploration is available on the Lyryx site. Log into your Lyryx course to run Accounts Receivable Collection Period.

## Number of Days of Sales in Inventory

The effectiveness of management decisions relating to inventory can be analyzed by calculating the number of days of sales that can be serviced by existing inventory levels.

The **number of days of sales in inventory** is calculated by dividing average inventory by the cost of goods sold and multiplying the result by 365 days.

 $\frac{\text{Average merchandise inventory}}{\text{Cost of goods sold}} \times 365$ 

The BDCC financial data for 2020 and 2021 required to calculate this ratio are shown below.

		(000s)			
		2021	2020		
Cost of goods sold	(a)	\$2,500	\$2,150		
Average inventory					
[(Opening balance + closing balance)/2]	(b)	\$ 668 <sup>5</sup>	\$ 432 <sup>6</sup>		
Cost of goods sold		365	365		
Number of days sales in inventory					
[(b/a) $ imes$ 365 days]		97.53 days	73.34 days		

The calculation indicates that BDCC is investing more in inventory in 2021 than in 2020 because there are 97.53 days of sales in inventory in 2021 versus 73.34 days in 2020. BDCC has approximately 3 months of sales with its existing inventory (98 days represents about 3 months). The increase from 2020 to 2021 may warrant investigation into its causes.

A declining number of days of sales in inventory is usually a sign of good inventory management because it indicates that the average amount of assets tied up in inventory is lessening. With lower inventory levels, inventory-related expenses such as rent and insurance are lower because less storage space is often required. However, lower inventory levels can have negative consequences since items that customers want to purchase may not be in inventory resulting in lost sales.

Increasing days of sales in inventory is usually a sign of poor inventory management because an excessive investment in inventory ties up cash that could be used for other purposes. Increasing

<sup>&</sup>lt;sup>5</sup>(\$503 + 833)/2 = \$668

 $<sup>^{6}(\$361 + 503)/2 = \$432</sup>$ 

levels may indicate that inventory is becoming obsolete (consider clothing) or deteriorating (consider perishable groceries). Obsolete and/or deteriorating inventories may be unsalable. However, the possible positive aspect of more days of sales in inventory is that there can be shorter delivery time to customers if more items are in stock.

Whether Big Dog's increasing days of sales in inventory is positive or negative depends on management's objectives. Is management increasing inventory to provide for increased sales in the next year, or is inventory being poorly managed? Remember that ratio analyses identify areas that require investigation. The resulting investigation will guide any required action.



An exploration is available on the Lyryx site. Log into your Lyryx course to run Number of Days of Sales in Inventory Ratio.

## The Revenue Portion of the Operating Cycle

As discussed in Chapter 4, the sale of inventory and resulting collection of receivables are part of a business's operating cycle as shown in Figure 12.1.

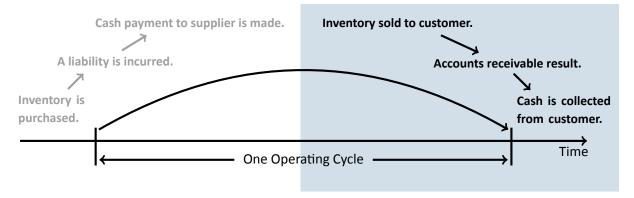


Figure 12.1: Sales and Collection Portion of the Operating Cycle

A business's **revenue operating cycle** is a subset of the operating cycle and includes the purchase of inventory, the sale of inventory and creation of an account receivable, and the generation of cash when the receivable is collected. The length of time it takes BDCC to complete one revenue operating cycle is an important measure of liquidity and can be calculated by adding the number of days of sales in inventory plus the number of days it takes to collect receivables. The BDCC financial data required for this calculation follows.

	2021	2020
Average number of days of sales in inventory	97.53 days	73.34 days
Average number of days to collect receivables	54.98 days	44.13 days
Number of days to complete the revenue cycle	152.51 days	117.47 days

In 2021, 152.51 days were required to complete the revenue cycle, compared to 117.47 days in

2020. So, if accounts payable terms require payment within 60 days, BDCC may not be able to pay them because the number of days to complete the revenue cycle for both 2020 (117.47 days) and 2021 (152.51 days) are significantly greater than 60 days.

### Analysis of BDCC's Liquidity

Reflecting on the results of all the liquidity ratios, it appears that Big Dog Carworks Corp. is growing less liquid. Current assets, especially quick assets, are declining relative to current liabilities. The revenue operating cycle is increasing.

## **12.3** Profitability Ratios: Analyzing Operating Activities

*Profitability ratios* compare various expenses to revenues, and measure how well the assets of a corporation have been used to generate revenue.

### **Gross Profit Ratio**

The **gross profit ratio**, as introduced briefly in Chapter 6, indicates the percentage of sales revenue that is left to pay operating expenses, creditor interest, and income taxes after deducting cost of goods sold. The ratio is calculated as:

Gross profit Net sales	ΩÞ	Gross profit	$\sim$	100
Net sales	Οň	Net sales	×	100

BDCC's gross profit ratios for the three years are:

			(000s)						
			2021	2020		2019			
Gross profit	(a)	\$	700	\$	650	\$	540		
Net sales	(b)	\$	3,200	\$	2,800	\$	2,340		
Gross profit ratio	(a/b)	0.2188:1 or 21.88%		0.2321:1 or 23.21%		0.2308:1 or or 23.08%			

In other words, for each dollar of sales BDCC has \$0.22 of gross profit left to cover operating, interest, and income tax expenses (\$0.23 in each of 2020 and 2019). The ratio has not changed significantly from year to year. However, even a small decline in this percentage can affect net income significantly because the gross profit is such a large component of the income statement. Changes in the gross profit ratio should be investigated, as it will impact future financial performance.



An exploration is available on the Lyryx site. Log into your Lyryx course to run Gross profit ratio.

## **Operating Profit Ratio**

The **operating profit ratio** is one measure of relative change in these other expenses. This ratio indicates the percentage of sales revenue left to cover interest and income taxes expenses after deducting cost of goods sold and operating expenses. In other words:

 $\frac{\text{Income from operations}}{\text{Net sales}} \text{ OR } \frac{\text{Income from operations}}{\text{Net sales}} \times 100$ 

BDCC's operating profit ratio for the 2019, 2020, and 2021 fiscal years is calculated as follows:

			(000s)					
		2021		2020		2019		
Income from operations	(a)	\$	300	\$	274	\$	204	
Net sales	(b)	\$	3,200	\$	2,800	\$	2,340	
Operating profit ratio	(a/b)	0.0938	3:1 or 9.38%	0.0979	):1 or 9.79%	0.0872	:1 or or 8.72%	

For each dollar of sales revenue in 2021, the company had \$0.09 left to cover interest and income tax expenses after deducting cost of goods sold and operating expenses. A review of the company's operating expenses (selling, general, and administrative expenses; employee benefits, and depreciation) show that they have all increased. As a result, and despite increasing sales revenue and gross profit, operating income has remained relatively flat. Although it seems reasonable that an increase in operating expenses would follow an increase in sales, the reasons for the operating expenses increases should be investigated.



An exploration is available on the Lyryx site. Log into your Lyryx course to run Operating Profit Ratio.

## **Net Profit Ratio**

The **net profit ratio** is the percentage of sales revenue retained by the company after payment of operating expenses, interest expenses, and income taxes. It is an index of performance that can be used to compare the company to others in the same industry. This ratio is calculated by the following formula:

 $\frac{\text{Net income}}{\text{Net sales (or revenues)}} \ \textit{OR} \ \frac{\text{Net income}}{\text{Net sales (or revenues)}} \times 100$ 

BDCC's net profit ratios for the three years are calculated as follows:

			(000s)						
			2021		2020	2019			
Net income	(a)	\$	116	\$	117	\$	112		
Net sales	(b)	\$	3,200	\$	2,800	\$	2,340		
Net profit ratio	(a/b)	0.0363	3:1 or 3.63%	0.418:	1 or 4.18%	0.0479::	1 or or 4.79%		

For each \$1 of sales in 2021, BDCC earned \$0.04 of net income. The net profit ratio has been relatively stable but needs to be compared with industry or competitors' averages for a better perspective.

Recall that revenues are generated from a business's asset holdings. The financial strength and success of a corporation depends on the efficient use of these assets. An analysis of asset investment decisions can be made by calculating several ratios, and is discussed next.



An exploration is available on the Lyryx site. Log into your Lyryx course to run Net Profit Ratio.

## Sales to Total Assets Ratio

Are BDCC's sales adequate in relation to its assets? The calculation of the sales to total assets ratio helps to answer this question by establishing the number of sales dollars earned for each dollar invested in assets. The ratio is calculated as:

 $\frac{\text{Net sales}}{\text{Average total assets}} \ \textit{OR} \ \frac{\text{Net sales}}{\text{Average total assets}} \times 100$ 

BDCC's ratios are calculated as follows:

		(000s)				
		2021		2020		
Net sales	(a)	\$	3,200	\$	2,800	
Average total assets	(b)	\$	2,299 <sup>7</sup>	\$	1,764.50 <sup>8</sup>	
Sales to total assets ratio	(a/b)	1.39	19:1 or 139.19%	1.586	9:1 or 158.69%	

The ratio has decreased from 2020 to 2021. Each \$1 of investment in assets in 2020 generated sales of \$1.59. In 2021, each \$1 of investment in assets generated only \$1.39 in sales. Over the same period, BDCC's investment in assets increased. The ratios indicate that the additional assets are not producing revenue as effectively as in the past. It may be too soon to tell whether the increase in assets in 2020 will eventually create greater sales but an investigation is required.

As noted earlier, comparison with industry averages would be useful. A low ratio in relation to other companies in the same industry may indicate an over-investment in or inefficient use of assets by BDCC. On the other hand, a higher ratio in comparison to other companies would be a positive indicator.



An exploration is available on the Lyryx site. Log into your Lyryx course to run Sales to Total Assets Ratio.

<sup>&</sup>lt;sup>7</sup>(\$2,112 + 2,486)/2 = \$2,299 <sup>8</sup>(\$1,417 + 2,112)/2 = \$1,764.50

## **Return on Total Assets Ratio (ROA)**

The return on total assets ratio or ROA is designed to measure the efficiency with which all of a company's assets are used to produce income from operations. The ratio is calculated as:

 $\frac{\text{Income from operations}}{\text{Average total assets}} OR \frac{\text{Income from operations}}{\text{Average total assets}} \times 100$ 

Note that expenses needed to finance the company operations are excluded from the calculation, specifically interest and income taxes. This is because all the assets of the company are considered in the ratio's denominator, whether financed by investors or creditors. Average Total Assets are used in the calculation because the amount of assets used likely varies during the year. The use of averages tends to smooth out such fluctuations.

BDCC's returns on total assets for 2020 and 2021 are calculated as follows:

		(000s)				
			2021		2020	
Income from operations	(a)	\$	300	\$	274	
Average total assets	(b)	\$	2,299 <sup>9</sup>	\$	1,764.50 <sup>10</sup>	
Return on total assets ratio	(a/b)	0.130	5:1 or 13.05%	0.15	53:1 or 15.53%	

The ratios indicate that Big Dog earned \$0.13 of income from operations for every \$1 of average total assets in 2021, a decrease from \$0.16 per \$1 in 2020. This downward trend indicates that assets are being used less efficiently. However, it may be that the increased investment in assets has not yet begun to pay off. On the other hand, although sales are increasing, it is possible that future sales volume will not be sufficient to justify the increase in assets. More information about the company's plans and projections would be useful. Recall that ratio analysis promotes the asking of directed questions for the purpose of more informed decision making.



An exploration is available on the Lyryx site. Log into your Lyryx course to run Return on Total Assets Ratio.

## **Return on Equity Ratio (ROE)**

The return on equity ratio measures the return to shareholders — how much net income was earned for the owners of a business. It is calculated as:

 $\frac{\text{Net income}}{\text{Average equity}} ~ \textit{OR} ~ \frac{\text{Net income}}{\text{Average equity}} \times 100$ 

<sup>&</sup>lt;sup>9</sup>(\$2,112 + 2,486)/2 = \$2,299

<sup>10(\$1,417 + 2,112)/2 = \$1,764.50</sup> 

The 2020 and 2021 returns on equity ratios for BDCC are calculated as follows (note that the 2019 ratio is excluded because average equity cannot be calculated since 2018 ending balances are not provided):

		(000s)				
			2021	2020		
Net income	(a)	\$	116	\$	117	
Average equity	(b)	\$	1,213 <sup>11</sup>	\$	1,121.50 <sup>12</sup>	
Return on equity ratio	(a/b)	0.09	956:1 or 9.56%	0.104	43:1 or 10.43%	

In both years, shareholders earned, on average, \$0.10 for every \$1 invested in BDCC, or 10%. Industry averages could help with this analysis. For instance, if the industry as a whole earned only a 5% return on equity in 2021, it could be concluded that BDCC performed better than the industry average in terms of return on equity.



An exploration is available on the Lyryx site. Log into your Lyryx course to run Return on Equity Ratio.

## **12.4** Leverage Ratios: Analyzing Financial Structure

The accounting equation expresses a relationship between assets owned by an entity and the claims against those assets. Although shareholders own a corporation, they alone do not finance the corporation; creditors also finance some of its activities. Together, creditor and shareholder capital are said to form the financial structureFinancial structure of a corporation. At December 31, 2021, the balance sheet of BDCC shows the following financial structure:

ASSETS	=	LIABILITIES	+	EQUITY
\$2,486	=	\$1,255	+	\$1,231

## **Debt Ratio**

The proportion of total assets financed by debt is called the debt ratio, and is calculated by dividing total liabilities by total assets.

```
\frac{\text{Total liabilities}}{\text{Total assets}} \text{ OR } \frac{\text{Total liabilities}}{\text{Total assets}} \times 100
```

In BDCC's case, these amounts are:

<sup>&</sup>lt;sup>11</sup>(\$1,195 + 1,231)/2 = \$1,213

 $<sup>^{12}(\$1,048 + 1,195)/2 = \$1,121.50</sup>$ 

		(000s)						
			2021	2020				
Total liabilities	(a)	\$	1,255	\$	917			
Total assets	(b)	\$	2,486	\$	2,112			
Debt ratio	(a/b)	0.504	48:1 or 50.48%	0.4342:1 or 43.42%				

In other words, 50.48% of BDCC's assets are financed by debt. Therefore, because assets are financed by debt (aka liabilities) and equity, we intuitively know that 49.52% of BDCC's assets must be financed by equity which is the topic of the next section.



An exploration is available on the Lyryx site. Log into your Lyryx course to run Debt Ratio.

## **Equity Ratio**

The proportion of total assets financed by equity is called the equity ratio, and is calculated by dividing total equity by total assets. In BDCC's case, these amounts are:

		(000s)					
			2021	2020			
Total equity	(a)	\$	1,231	\$	1,195		
Total assets	(b)	\$	2,486	\$	2,112		
Equity ratio	(a/b)	0.49	52:1 or 49.52%	0.565	8:1 or 56.58%		

In 2021, 49.52% of the assets were financed by equity while in 2020 56.58% of the assets were financed by equity. Generally, this is considered an unfavourable trend because as equity financing decreases, we know that debt financing must be increasing as evidenced by the debt ratio above. The greater the debt financing, the greater the risk because principal and interest payments are part of debt financing.

Notice that the sum of the debt and equity ratios will always equal 100% because of the accounting equation relationship: A = L + E where A = 100% and, in the case of BDCC, L = 43.42% in 2020 and E = 56.58% in 2020.



An exploration is available on the Lyryx site. Log into your Lyryx course to run Equity Ratio.

## **Debt to Equity Ratio**

The proportion of creditor to shareholders' claims is called the debt to equity ratio, and is calculated by dividing total liabilities by equity. In BDCC's case, these amounts are:

#### 12.4. Leverage Ratios: Analyzing Financial Structure 489

		(000s)						
		202	1		2020	2019		
Total liabilities	(a)	\$ 1,	255	\$	917	\$	369	
Equity	(b)	\$1,	231	\$	1,195	\$	1,048	
Debt to equity ratio	(a/b)	1.02:1		0.77:1		C	0.35:1	

In other words, BDCC has \$1.02 of liabilities for each dollar of equity at the end of its current fiscal year, 2021. The proportion of debt financing has been increasing since 2019. In 2019 there was only \$0.35 of debt for each \$1 of equity. In 2021, creditors are financing a greater proportion of BDCC than are shareholders. This may be a cause for concern.

On the one hand, management's reliance on creditor financing is good. Issuing additional shares might require existing shareholders to give up some of their control of BDCC. Creditor financing may also be more financially attractive to existing shareholders if it enables BDCC to earn more with the borrowed funds than the interest paid on the debt.

On the other hand, management's increasing reliance on creditor financing increases risk because interest and principal have to be paid on this debt. Before deciding to extend credit, creditors often look at the total debt load of a company, and therefore the company's ability to meet interest and principal payments in the future. Total earnings of BDCC could be reduced if high interest payments have to be made, especially if interest rates rise. Creditors are interested in a secure investment and may evaluate shareholder commitment by measuring relative amounts of capital invested. From the creditors' perspective, the more capital invested by owners of the company, the greater the relative risk assumed by shareholders thus decreasing risk to creditors.

Although there is no single most appropriate debt to equity ratio, there are techniques for estimating the optimum balance. These are beyond the scope of introductory financial accounting. For now, it is sufficient to note that for BDCC the debt to equity ratio has increased considerably over the three-year period which is generally unfavourable because of the risk associated with debt financing.



An exploration is available on the Lyryx site. Log into your Lyryx course to run Debt to Equity Ratio.

# **Times Interest Earned Ratio**

Creditors are interested in evaluating a company's financial performance, in order to project whether the firm will be able to pay interest on borrowed funds and repay the debt when it comes due. Creditors are therefore interested in measures such as the times interest earned ratio. This ratio indicates the amount by which income from operations could decline before a default on interest may result. The ratio is calculated by the following formula:

> Income from operations Interest expense

Note that income from operations is used, so that income before deduction of creditor payments in the form of income taxes and interest is incorporated into the calculation. BDCC's 2020 and 2021 ratios are calculated as follows:

		(000s)							
		2021	2020	2019					
Income from operations	(a)	\$ 300	\$ 274	\$ 204					
Interest expense	(b)	\$89	\$ 61	-0-					
Times interest earned ratio	(a/b)	3.37:1	4.49:1	n/a					

The larger the ratio, the better creditors are protected. BDCC's interest coverage has decreased from 2020 to 2021 (3.37 times vs. 4.49 times), but income would still need to decrease significantly for the company to be unable to pay its obligations to creditors. The analysis does indicate, though, that over the past two years interest charges have increased compared to income from operations. Creditors need to assess company plans and projections, particularly those affecting income from operations, to determine whether their loans to the company are at risk. As discussed above, it may be that significant investments in assets have not yet generated related increases in sales and income from operations.



An exploration is available on the Lyryx site. Log into your Lyryx course to run Times Interest Earned Ratio.

# **12.5** Market Ratios: Analysis of Financial Returns to Investors

Investors frequently consider whether to invest or divest in shares of a corporation. There are various ratios that help them make this decision. These are called market ratios, because the stock market plays an important role in allocating financial resources to corporations that offer their shares to the public.

# Earnings-per-Share (EPS)

Measures of efficiency can focus on shareholder returns on a per-share basis. That is, the amount of net income earned in a year can be divided by the number of common shares outstanding to establish how much return has been earned for each outstanding share. This earnings-per-share (EPS) value is calculated as:

Net income

Number of common shares outstanding

EPS is quoted in financial markets and is disclosed on the income statement of publicly-traded companies. If there are preferred shareholders, they have first rights to distribution of dividends.

Therefore, when calculating EPS, preferred shareholders' claims on net income are deducted from net income to calculate the amount available for common shareholders:

# Net income – preferred share dividends Number of common shares outstanding

BDCC has no preferred shares and thus no preferred share dividends. Recall that 100,000 common shares are outstanding at the end of 2019, 2020, and 2021. For BDCC, EPS calculations for the three years are:

		(000s)						
		2	2021	2	2020		2019	
Net income	(a)	\$	116	\$	117	\$	112	
Number of common shares outstanding	(b)		100		100		100	
Earnings per share	(a/b)	\$	1.16	\$	1.17	\$	1.12	

Big Dog's EPS has remained relatively constant over the three-year period because both net income and number of outstanding shares have remained fairly stable. Increasing sales levels and the resulting positive effects on net income, combined with unchanged common shares issued, has generally accounted for the slight increase from 2019 to 2020.



An exploration is available on the Lyryx site. Log into your Lyryx course to run Earnings Per Share.

# Price-earnings (P/E) Ratio

A price at which a common share trades on a stock market is perhaps the most important measure of a company's financial performance. The market price of one share reflects the opinions of investors about a company's future value compared to alternative investments.

The earnings performance of common shares is often expressed as a price-earnings (P/E) ratio. Price-earnings (P/E) ratio It is calculated as:

# Market price per share Earnings per share

This ratio is used as an indicator of the market's expectation of a company's future performance. Assume Company A has a current market value of \$15 per share and an EPS of \$1 per share. It will have a P/E ratio of 15. If Company B has a market value of \$4 per share and an EPS of \$0.50 per share, it will have a P/E ratio of 8. This means that the stock market expects Company A to earn relatively more in the future than Company B. For every \$1 of net income generated by Company A, investors are willing to invest \$15. In comparison, for every \$1 of net income generated by Company B, investors are willing to pay only \$8. Investors perceive shares of Company A as more valuable because the company is expected to earn greater returns in the future than is Company B.

Assume that BDCC's average market price per common share was \$4 in 2019, \$5 in 2020, and \$6 in 2021. Its P/E ratio would be calculated as:

		(000s)							
		2	2021	2020		2019			
Market price per common share	(a)	\$	6.00	\$	5.00	\$	4.00		
Earnings per share (see above)	(b)	\$	1.16	\$	1.17	\$	1.12		
Price-earnings ratio	(a/b)		5.17		4.27		3.57		

BDCC's P/E ratio has increased each year. Although industry and competitor's P/E ratio comparisons would be important to compare, BDCC's increasingly positive ratio also indicates that investors are "bullish" on BDCC. That is, the stock market indicates that it expects BDCC to be increasingly profitable in the coming years. Despite a relatively constant EPS ratio from 2019 to 2021, investors are willing to pay more and more for the company's common shares. This must be because future financial prospects are anticipated to be better than in the past three years.



An exploration is available on the Lyryx site. Log into your Lyryx course to run Price-Earnings Ratio.

# **Dividend Yield**

Some investors' primary objective is to maximize dividend revenue from share investments, rather than realize an increasing market price of the shares. This type of investor is interested in information about the earnings available for distribution to shareholders and the actual amount of cash paid out as dividends rather than the market price of the shares.

The dividend yield ratio is a means to determine this. It is calculated as:

### Dividends per share Market price per share

This ratio indicates how large a return in the form of dividends can be expected from an investment in a company's shares. The relevant information for BDCC over the last three years is shown in the financial statements, as follows:

		(000s – except per share values)							
		2	2021	2	2020	2	2019		
Dividends declared	(a)	\$	80	\$	70	\$	60		
Outstanding common shares	(b)		100		100		100		
Dividends per share	(a/b)	\$	0.80	\$	0.70	\$	0.60		

The dividend yield ratio is therefore:

		2021		2020		2019	
Dividends per share	(a)	\$	0.80	\$	0.70	\$	0.60
Market price per share (given)	(b)	\$	6.00	\$	5.00	\$	4.00
Dividend yield ratio	(a/b)	0.	13:1	0.	.14:1	0.	15:1

The company's dividend yield ratio decreased from 2019 to 2021. In 2019, investors received \$0.15 for every \$1 invested in shares. By 2021, this had decreased to \$0.13 for every \$1 invested. Though the decline is slight, the trend may concern investors who seek steady cash returns. Also notice that total dividends declared increased from 2019 to 2021 even though net income did not substantially increase, and despite the company's poor liquidity position noted in an earlier analysis. Investors might ask why such high levels of dividends are being paid given this situation.



An exploration is available on the Lyryx site. Log into your Lyryx course to run Dividend Yield.

# **12.6** Overall Analysis of Big Dog's Financial Statements

Results of ratio analysis are always more useful if accompanied by other information such as overall industry performance, the general economy, financial ratios of prior years, and qualitative factors such as analysts' opinions and management's plans.

However, there are some interpretations that can be made about BDCC from the foregoing ratio analyses even without other information. Although BDCC is experiencing growth in sales, net income has not substantially increased over the three-year period 2019 to 2021. The gross profit ratio is relatively constant. Their increasing operating expenses appear to be an issue. The sales to total assets and return on assets ratios have decreased due to a recent investment in property, plant and equipment assets and growth in current assets. Income from operations has not increased with the growth in the asset base. However, it may be premature to make conclusions regarding the timing of outlays for property, plant, and equipment.

The most immediate problem facing BDCC is the shortage of working capital and its poor liquidity. BDCC expanded its property, plant, and equipment in 2020 and experienced increases in revenue that did not correspond to increases in accounts receivable and inventories. The company should therefore review its credit policies and monitor its investment in inventory to ensure that these expand in proportion to sales.

The plant expansion produced an increase in current liabilities (mainly borrowings). The company's ability to meet its debt obligations appears to be deteriorating. The ability of income from operations to cover interest expense has declined. The company's liquidity position is deteriorating, even though it continues to produce net income each year. BDCC should investigate alternatives to short-term borrowings, such as converting some of this to long-term debt and/or issuing additional share capital to retire some of its short-term debt obligations. Despite these challenges, the stock market indicates that it expects BDCC to be increasingly profitable in the future. Perhaps it views the negative indicators noted above as only temporary or easily rectified by management.

The next section provides further insights into BDCC's operations through trend analysis of the company's financial statements.

# **12.7** Horizontal and Vertical Trend Analysis

LO2 – D	escribe
horizontal	and
vertical	trend
analysis,	and
explain	how
they are u	used to
analyze fi	nancial
statement	s.

Trend analysis is the evaluation of financial performance based on a restatement of financial statement dollar amounts to percentages. Horizontal analysis and vertical analysis are two types of trend analyses.

**Horizontal analysis** involves the calculation of percentage changes from one or more years over the base year dollar amount. The base year is typically the oldest year and is always 100%. The following two examples of horizontal analysis use an abbreviated income statement and balance sheet information where 2019 represents the base year. *For demonstration purposes, the percentages have been rounded to the nearest whole number.* 

			$\neg$			
	20	)21	20	020	2019	
Sales <sup>1</sup>	\$100	200%	\$70	140%	\$50	100%
Gross profit	\$48 160%		\$45	150%	\$30	100%
Net income	\$ 14	140%	\$12	120%	\$10	100%

1. Sales in 2020 were 140% of 2019 sales calculated as (\$70/\$50)x100. Sales in 2021 were 200% of 2019 sales calculated as (\$100/\$50)x100.

					Ţ	]
	2021		2020		2019	
Current assets <sup>2</sup>	\$ 18	90%	\$ 22	110%	\$ 20	100%
Long-term investments	\$-0-	N/A	\$ 48	60%	\$80	100%
Total assets	\$252	105%	\$228	95%	\$240	100%

2. Current assets in 2020 were 110% of 2019 current assets calculated as (\$22/\$20)x100. Current assets in 2021 were 90% of 2019 current assets calculated as (\$18/\$20)x100.

An alternate method of performing horizontal analysis calculations is to simply calculate the per-

centage change between two years as shown in the following example.

	2021	% Change	2020
Sales <sup>3</sup>	\$100	43%	\$70
Gross profit	\$48	7%	\$45
Net income	\$ 14	17%	\$12

3. Sales in 2021 increased 43% over 2020 calculated as (\$100-\$70)=\$30; (\$30/\$70)x100=43%.



An exploration is available on the Lyryx site. Log into your Lyryx course to run Horizontal Analysis.

**Vertical analysis** requires numbers in a financial statement to be restated as percentages of a base dollar amount. For income statement analysis, the base amount used is sales. For balance sheet analysis, total assets, or total liabilities and equity, are used as the base amounts. When financial statements are converted to percentages, they are called common-size financial statements. The following two examples of vertical analysis use information from an abbreviated income statement and balance sheet.

	20	21	20	20	20.	19 <sup>1</sup>	-
Sales	\$100	100%	\$70	100%	\$50	100%	$\leftarrow$
Gross profit	\$48	48%	\$45	64%	\$30	60%	
Net income	\$ 14	14%	\$12	17%	\$10	20%	

1. 2019 Gross profit was 60% of Sales calculated as (\$30/\$50)x100; 2019 Net income was 20% of Sales calculated as (\$10/\$50)x100.

	20	21	20	020	20	19 <sup>2</sup>	-
Current assets	\$ 18	7%	\$ 22	10%	\$ 20	8%	
Long-term investments	\$-0-	N/A	\$48	21%	\$80	33%	
Total assets	\$252	100%	\$228	100%	\$240	100%	$\leftarrow \Box$

2. 2019 Current assets were 8% of Total assets calculated as (\$20/\$240)x100. 2019 Long-term investments were 33% of Total assets calculated as (\$80/\$240)x100.



An exploration is available on the Lyryx site. Log into your Lyryx course to run Vertical Analysis.

Notice that the same information was used for both the horizontal and vertical analyses examples but that the results are different because of how the dollar amounts are being compared.

Horizontal and vertical analyses of the balance sheets of Big Dog Carworks Corp. are as follows:

Horizontal Analysis: Balance Sheet				<i>Vertical Analysi</i> Ba	<i>is (Comi</i> lance	mon-size):		
			Chu	ange				
				Per			%	%
	2021	2020	Difference	Cent			2021	2020
Current assets	\$1,433	(a) \$984 (b)	+\$449	(a-b) +45.6	[(a-b)/b]	Current assets	57.6	46.6 (b/c)
PPE assets	1,053	1,128	-75	-6.6		PPE assets	42.4	53.4
Total	\$2,486	\$2,112 (c)	+\$374	+17.7		Total	100.0	100.0
Current liabilitie	es \$1,255	\$917	+\$338	+36.9		<b>Current liabilities</b>	50.5	43.4
Equity	1,231	1,195	+36	+3.0		Equity	49.5	56.6
Total	\$2,486	\$2,112	+\$374	+17.7		Total	100.0	100.0
			1	1				
Notice the two columns introduced here. Analysis of the changes indicates a large increase in current assets (45.6%) together with a large increase in current liabilities (36.9%). There was a small decline in PPE assets (6.6%) and a small increase in equity (3%). The percentage change must always be interpreted together with the absolute dollar amount of change to avoid incorrect conclusions; percentage can sometimes be misleading.					In the common-si sheet, the compose assets has change all shift to current (57.6% vs. 46.6%) crease in the perce rent liabilities has sulting in an overa equity financing to from 2020 to 202	sition o d with assets Also, centage occurre all shift o debt	f the an over- in 2019 an in- of cur- ed, re- from	

The same analysis of BDCC's income statement is as follows:

Horizon	tal Analy	vsis: Income	Sto	atements				<i>Vertical Analysis</i> Income Sta	•		e):
				Ch	ange		-				
						Per	-		%	%	
	2021	2020		Amount		Cent			2021	2020	
Sales	\$3,200	(a) \$2,800	(b)	+\$400	(a-b)	+14	[(a-b)/b]	Sales	100	100	(b/c)
Cost of Goods Sold	2,500	2,150		+\$350		+16		Cost of Goods Sold	78	77	
Gross Profit	700	650	(c)	+\$ 50		+8		Gross Profit	22	23	
Expenses	584	533		+\$ 51		+10		Expenses	18	19	
Net Income	\$ 116	\$ 117		-\$ 1		-1		Net Income	4	4	

Although sales and gross profit increased in dollar amounts, net income decreased slightly from 2020 to 2021 (1%). This net decrease resulted because cost of goods sold increased at a faster rate than sales (16% vs. 14%). Notice the relative change in the components. For example, cost of goods sold increased in 2021 relative to sales (78% vs. 77%), while expenses in 2021 relative to sales decreased (18% vs. 19%). The overall changes were almost offsetting, as net income remained fairly stable. The percentages calculated become more informative when compared to earlier years. Further analysis is usually undertaken in order to establish answers to the following questions:

What caused this change?	How do the percentages of this
Is this change favourable or	company compare with other
unfavourable?	companies in the same industry?
	In other industries?

These and similar questions call attention to areas that require further study. One item of note becomes more apparent as a result of the trend analysis above. Initially, it was stated that operating expenses were increasing between 2019 and 2021. Based on trend analysis, however, these expenses are actually declining as a percentage of sales. As a result, their fluctuations may not be as significant as first inferred. Conversely, the increases each year in cost of goods sold may be worrisome. Initial gross profit ratio calculations seemed to indicate little variation, and thus little effect on income from operations. The increase in cost of goods sold (78% vs. 77% of sales) may warrant further investigation.

Analysis of liquidity:	Calculation of ratio:	Indicates:
1. Working Capital	Current assets – Current liabilities	The excess of current assets available after covering current liabilities (expressed as a dollar amount).
2. Current ratio	<u>Current assets</u> Current liabilities	The amount of current assets available to pay current liabilities.
3. Acid-test ratio	Quick current assets Current liabilities	Whether the company is able to meet the immediate demands of creditors. (This is a more severe measure of liquidity.)
4. Accounts receivable collection period	Average net <u>accounts receivable</u> × 365 Net credit sales (or revenues)	The average time needed to collect receivables.
5. Number of days of sales in inventory	$\frac{\text{Average inventory}}{\text{Cost of goods sold}} \times 365$	How many days of sales can be made with existing inventory
6. Revenue operating cycle	Average number of days to collect receivables + Average number of days of sales inventory	Length of time between the purchase of inventory and the subsequent collection of cash.

The ratios covered in this chapter are summarized in Figure 12.2.

Analysis of profitability:	Calculation of ratio:	Indicates:
1. Gross profit ratio	Gross profit Net sales	The percentage of sales revenue that is left to pay operating expenses, interest, and income taxes after deducting cost of goods sold.
2. Operating profit ratio	Income from operations Net sales	The percentage of sales revenue that is left to pay interest and income taxes expenses after deducting cost of goods sold and operating expenses.
3. Net profit ratio	$\frac{\text{Net income}}{\text{Net sales (or revenues)}} \times 100$	The percentage of sales left after payment of all expenses.
4. Sales to total assets ratio	Net sales Average total assets	The adequacy of sales in relation to the investment in assets.
5. Return on total assets	Income from operations Average total assets	How efficiently a company uses its assets as resources to earn net income.
6. Return on equity	<u>Net income</u> Average equity	The adequacy of net income as a return on equity.
Leverage ratios:	Calculation of ratio:	Indicates:
1. Debt ratio	Total liabilities Total assets	The proportion of total assets financed by debt.
2. Equity ratio	<u>Total equity</u> Total assets	The proportion of total assets financed by equity.
3. Debt to equity ratio	<u>Total liabilities</u> Equity	The proportion of creditor financing to shareholder financing.
4. Times interest earned ratio	Income from operations Interest expense	The ability of a company to pay interest to long-term creditors.
Market ratios:	Calculation of ratio:	Indicates:
1. Earnings per share	Net income-Preferred share dividends Average number of common shares outstanding	The amount of net income that has been earned on each common share after deducting dividends to preferred shareholders.
2. Price-earnings ratio	Market price per share Earnings per share	Market expectations of future profitability.
3. Dividend yield ratio	Dividends per share Market price per share	The short-term cash return that can be expected from an investment in a company's shares.

### Figure 12.2: Summary of Financial Statement Analysis Ratios

Lic	luidity	Prof	itability	Financial Structure	Market Measures	Trend Analysis
Short-term cash needs	Current asset performance	Returns on sales	Returns on balance sheet items			
Current ratio	A/R collection period	Gross profit ratio	Sales to total assets ratio	Debt to equity ratio	Earnings per share	Horizontal
Acid-test ratio	Number of days of sales in inventory	Operating income ratio	Return on total assets	Times interest earned ratio	Price- earnings ratio	Vertical
	Revenue operating cycle	Net profit ratio	Return on equity		Dividend yield ratio	

Schematically, the various analytical tools can be illustrated as shown in Figure 12.3.

Figure 12.3: Categorization of Financial Statement Analytical Tools

# **Summary of Chapter 12 Learning Objectives**

# LO1 – Describe ratio analysis, and explain how the liquidity, profitability, leverage, and market ratios are used to analyze and compare financial statements.

Ratio analysis measures the relative magnitude of two selected numerical values taken from a company's financial statements and compares the result to prior years and other similar companies. Financial ratios are an effective tool for measuring: (a) liquidity (current ratio, acid-test ratio, accounts receivable collection period, and number of days of sales in inventory); (b) profitability (gross profit ratio, operating profit ratio, net profit ratio, sales to total assets ratio, return on total assets, and return on equity); (c) leverage (debt ratio, equity ratio, debt to equity ratio, and times interest earned ratio); and (d) market ratios (earnings per share, price-earnings ratio, and dividend yield ratio). Ratios help identify the areas that require further investigation.

# LO2 – Describe horizontal and vertical trend analysis, and explain how they are used to analyze financial statements.

Horizontal analysis involves the calculation of percentage changes from one or more years over the base year dollar amount. The base year is typically the oldest year and is always 100%. Vertical analysis requires that numbers in a financial statement be restated as percentages of a base dollar amount. For income statement analysis, the base amount used is sales. For balance sheet analysis, total assets, or total liabilities and equity, are used as the base amounts. When financial statements are converted to percentages, they are called common-size financial statements.

# **Discussion Questions**

- 1. Ratios need to be evaluated against some base. What types of information can be used to compare ratios against?
- 2. Explain what *liquidity* means. When a corporation is illiquid, what are the implications for shareholders? ...for creditors?
- 3. How is it possible that a corporation producing net income each year can be illiquid?
- 4. What ratios can be calculated to evaluate liquidity? Explain what each one indicates.
- 5. **a.** Define working capital. Distinguish between the current ratio and the acid-test ratio.
  - **b.** "The current ratio is, by itself, inadequate to measure liquidity." Discuss this statement.
- 6. Two firms have the same amount of working capital. Explain how it is possible that one is able to pay off short-term creditors, while the other firm cannot.
- 7. Management decisions relating to accounts receivable and inventory can affect liquidity. Explain.
- 8. What is one means to evaluate the management of accounts receivable? ... inventory?
- 9. Discuss the advantages and disadvantages of decreasing number of days of sales in inventory.
- 10. What is the revenue operating cycle? How is its calculation useful in evaluating liquidity?
- 11. **a.** Identify and explain six ratios (and any associated calculations) that evaluate a corporation's profitability.
  - **b.** What does each ratio indicate?
- 12. Why are analysts and investors concerned with the financial structure of a corporation?
- 13. Is the reliance on creditor financing good or bad? Explain its impact on net income.
- 14. Discuss the advantages and disadvantages of short-term debt financing compared to long-term debt financing.
- 15. Identify and explain ratios that evaluate financial returns for investors.
- 16. Distinguish between horizontal and vertical analyses of financial statements.

# **Exercises**

### EXERCISE 12–1 (LO1)

The following are condensed comparative financial statements of Stockwell Inc. for the three years ended December 31, 2015.

Balance Sheet			
At December 31			
Assets			
Assets	2015	2014	2013
Current	2015	2014	2015
Cash	\$ 21	\$8	\$ 17
Accounts Receivable	. 38	30	20
Merchandise Inventory	60	40	30
Prepaid Expenses	1	2	3
Total Current Assets	120	80	70
Property, plant and equipment assets,	260	150	76
at carrying amount			
Total Assets	\$380	\$230	\$146
Liabilities			
Current			
Accounts Payable	\$100	\$ 80	\$ 50
Non-current			
Bonds Payable, 4%	50	50	-0-
	150	130	50
Equity			
Common Shares	200	80	80
Retained Earnings	30	20	16
	230	100	96
Total Liabilities and Equity	\$380	\$230	\$146

	2015	2014	2013
Sales	\$210	\$120	\$100
Cost of Goods Sold	158	80	55
Gross Profit	52	40	45
Operating Expenses	35	32	33
Income from Operations	17	8	12
Interest Expense	2	2	-0-
Income before Income Taxes	15	6	12
Income Taxes	5	2	4
Net Income	\$ 10	\$4	\$8

### Income Statement For the Years Ended December 31

#### Additional information:

- i. The company's accounts receivable at December 31, 2012 totalled \$20.
- ii. The company's merchandise inventory at December 31, 2012 totalled \$20.
- iii. The company's property, plant and equipment assets at December 31, 2012 totalled \$70.
- iv. Credit terms are net 60 days from date of invoice.
- v. Number of common shares outstanding: 2013–80, 2014–80, 2015–400.

#### Required:

- a. Calculate liquidity ratios and discuss.
- b. What is your evaluation of
  - i. The financial structure of the corporation?
  - ii. The proportion of shareholder and creditor claims to its assets?
  - iii. The structure of its short-term and long-term credit financing?
- **c.** What are some other observations you can make about the financial performance of Stock-well?

### EXERCISE 12–2 (LO1)

The following information relates to three companies in the same industry:

	Latest	Earnings	Dividends
Company	market price	per share	per share
А	\$ 35	\$ 11	\$ -0-
В	40	5	4
С	90	10	6

**Required**: Explain and calculate the price-earnings and dividend yield ratios. On the basis of only the foregoing information, which company represents the most attractive investment opportunity to you? Explain.

### EXERCISE 12–3 (LO1)

Consider the following information:

# Salinas Limited Balance Sheet At December 31, 2012

Assets	Liabilities and Equity		
Cash	\$ 72	Accounts Payable	\$ 60
Accounts Receivable	88	Bank Loan, non-current	150
Merchandise Inventory	100		
Prepaid Expenses	40	Preferred Shares	60
Property, Plant, and Equipment,		Common Shares	250
at carrying amount	320	Retained Earnings	100
Total Assets	\$620	Total Liabilities and Equity	\$620

#### Salinas Limited Income Statement For the Year Ended December 31, 2012

For the year Ended December	31, 2012	
Sales		\$240
Cost of Goods Sold		144
Gross Profit		96
Operating Expenses		
Salaries	\$ 44	
Depreciation	6	50
Income from Operations		46
Less: Interest		8
Income before Income Taxes		38
Less: Income Taxes		18
Net Income		\$ 20

Assume that 80% of sales are on credit, that the average of all balance sheet items is equal to the year-end figure, that all preferred share dividends have been paid and the total annual preferred dividend entitlement is \$6, and that the number of common shares outstanding is 10.

**Required**: Calculate the following ratios and percentages

- a. Current ratio
- **b.** Return on total assets
- c. Sales to total assets
- d. Acid-test ratio
- e. Times interest earned
- f. Earnings per common share
- g. Accounts receivable collection period
- h. Return on equity

### EXERCISE 12–4 (LO2)

The following data are taken from the records of Cronkite Corp.:

	2012	2011
Sales	\$2,520	\$1,440
Cost of Goods Sold	1,890	960
Gross Profit	630	480
Other Expenses	510	430
Net Income	\$ 120	\$ 50

**Required**: Perform horizontal analysis on the above date and interpret your results.

#### EXERCISE 12–5 (LO2)

Assume you are an accountant analysing Escalade Corporation. Escalade has expanded its production facilities by 200% since 2010. Its income statements for the last three years are as follows:

# Escalade Corporation Comparative Income Statements For the Years Ending December 31

	0		
	2012	2011	2010
Sales	\$250	\$150	\$120
Cost of Goods Sold	190	100	60
Gross Profit	60	50	60
Other Expenses	35	34	35
Net Income	\$ 25	\$ 16	\$ 25

#### Required:

- a. Prepare a vertical analysis of Escalade Corporation's income statement for the three years.
- b. What inferences can be drawn from this analysis?

#### EXERCISE 12–6 (LO1)

The following information is taken from the partial balance sheet of Quail Productions Corp.

	2018	2017
Current assets		
Cash	\$ <b>10</b>	\$ 15
Marketable investments	35	35
Accounts receivable	200	150
Inventory	600	400
Current liabilities		
Accounts payable	500	400
Borrowings	245	180

#### Required:

- **a.** Describe the purpose of and calculate the current ratio for each year.
- **b.** Describe the purpose of and calculate the acid-test ratio for both years.
- c. What observations can you make from a comparison of the two types of ratios?

The following information is taken from the records of Black Spruce Co. Ltd.:

	2019	2018	2017
Sales	\$252	\$141	\$120
Gross profit	63	48	54
Net income	12	5	15

**Required**: Analyse the gross profit and net profit ratios using the above data. Comment on any trends that you observe.

#### EXERCISE 12–8 (LO1)

In the left-hand column, a series of independent transactions is listed. In the right-hand column, a series of ratios is listed.

Transaction	Ratio	Effect on ratio
Declared a cash dividend	Current ratio	
Wrote-off an uncollectible account	Accounts receivable collection period	
receivable		
Purchased inventory on account	Acid-test ratio	
Issued 10-year bonds to acquire	Return on total assets	
property, plant, and equipment		
Issued additional shares for cash	Debt to shareholders' equity ratio	
Declared a share dividend on	Earnings per share	
common shares		
Purchased supplies on account	Current ratio	
Paid a current creditor in full	Acid-test ratio	
Paid an account payable	Number of days of sales in inventory	

**Required**: For each transaction indicate whether the ratio will increase (I), decrease (D), or remain unchanged (No Change). Assume all ratios are greater than 1:1 before each transaction where applicable.

#### EXERCISE 12–9 (LO1)

Consider the following financial statement data:

Balance Sheet	
Cash	\$ 20
Accounts receivable	20
Merchandise inventory	40
Plant, at carrying amount	140
	\$220
Accounts payable	\$ 20
Non-current borrowings	60
Common shares (8 shares issued)	80
Retained earnings	60
	\$220

Income Statement	
Sales	\$100
Cost of goods sold	50
Gross profit	50
Operating expenses	14
Income from operations	36
Less: Interest	6
Income before income taxes	30
Less: Income taxes	10
Net income	\$ 20

Assume that the average of all balance sheet items is equal to the year-end figure and that all sales are on credit.

#### Required:

- **a.** Calculate the following ratios:
  - i. Return on total assets (assume interest has been paid)
  - ii. Return on shareholders' equity
  - iii. Times interest earned ratio
  - iv. Earnings per share
  - v. Number of days of sales in inventory
  - vi. Accounts receivable collection period
  - vii. Sales to total assets ratio
  - viii. Current ratio
  - ix. Acid-test ratio

- x. Debt to shareholders' equity ratio.
- **b.** Which of these ratios are measures of liquidity?

### EXERCISE 12–10 (LO1)

Assume a company has the following financial information:

Cash and short-term investments	\$	6
Prepaid expenses		-0-
Capital assets		90
Total liabilities		40
Shareholders' equity		140
Sales		420
Credit sales		300
Current ratio	2	2.5:1
Acid-test ratio		1:1
Gross profit ratio		30%

Assume current assets consist of cash, short-term investments, accounts receivable, inventory, and prepaid expenses, and that ending balances are the same as average balances for the year.

Required: Calculate

- a. Current liabilities
- **b.** Inventory
- c. Accounts receivable collection period
- **d.** Number of days of sales in inventory
- e. Revenue operating cycle

#### EXERCISE 12–11 (LO1)

A company began the month of May with \$200,000 of current assets, a 2.5 to 1 current ratio, and a 1.25 to 1 acid-test ratio. During the month, it completed the following transactions:

		Effect on
	Transaction	current ratio
i.	Bought \$20,000 of merchandize on account (the company uses a	
	perpetual inventory system)	
ii.	Sold for \$10,000 cash, merchandize that cost \$5,000	
iii.	Collected a \$2,500 account receivable	
iv.	Paid a \$10,000 account payable	
V.	Wrote off a \$1,500 bad debt against the allowance for doubtful accounts	
vi.	Declared a \$1 per-share cash dividend on the 10,000 outstanding	
	common shares	
vii.	Paid the dividend declared above	
viii.	Borrowed \$10,000 from a bank by assuming a 60-day, 10-per cent loan	
ix.	Borrowed \$25,000 from a bank by placing a 10-year mortgage on the	
	plant	
х.	Used the \$25,000 proceeds of the mortgage to buy additional machinery	

### Required:

- **a.** Indicate the effect on current ratio assuming each transaction is independent of the others: Increase, Decrease, or No Change.
- **b.** At the end of May, and taking all the above transactions into account, what was the current ratio and acid-test ratio?

Use the following format. The opening current ratio calculation and effects of the first transaction are provided:

Current ratio:

			Bal												Bal
	In thousands of dollars		May 1	i	i	i ii	i i	v	v	vi	vii	vii	ix	x	May 31
	Current assets	Х	200	+20											
_	Current liabilities	у	80	+20											
	Current ratio	x/y	2.5												
Aci	d-test ratio: In thousands of dollars		Bal May 1	i	ii	iii	iv	V	vi	, v	ii	viii	ix	x	Bal May 31
	Quick assets	x	illiay 1	'			10	V	VI	V		• • • • •		~	indy 51
		~													
	Current liabilities	У													
	Acid-test ratio	x/y		=											

# **Problems**

#### PROBLEM 12–1 (LO1)

Belafonte Corporation's books were destroyed in a fire on April 20, 2011. The comptroller of the corporation can only remember a few odd pieces of information:

- a. The current ratio was 3.75 to 1.
- b. Sales for the year were \$73,000.
- c. Inventories were \$20,000 and were equal to property, plant and equipment at carrying amount, and also equal to bonds payable.
- d. The accounts receivable collection period was 40 days.
- e. The bonds payable amount was 10 times cash.
- f. Total current assets were twice as much as common shares.

**Required**: Using this information, prepare Belafonte Corporation's balance sheet at April 30, 2011. Assume balances at April 30, 2011 are the same as average balances for the year then ended, and besides retained earnings, there are no accounts other than those mentioned above.

#### PROBLEM 12–2 (LO1)

The incomplete balance sheet of Hook Limited is given below.

### Hook Limited Balance Sheet At December 31, 2011 *Assets*

Current			
Cash	\$30,000		
Accounts Receivable	?		
Merchandise Inventory	?		
		\$	?
Property, plant and equipment assets	?		
Less: Accumulated Depreciation	100,000		?
Total Assets		\$	?
Liabilities			
Current			
Accounts Payable	\$50,000		
Accrued Liabilities	?		
		\$120,	000
Non-current			
8% Bonds Payable			?
Equity			
Common Shares			?
Retained Earnings			?
Total Liabilities and Equity		\$	?

Additional information for 2011 year-end:

- a. The amount of working capital is \$150,000.
- b. The issued value of the shares is \$10 per share.
- c. Market price per share is \$15.
- d. Price-earnings ratio is 3.
- e. Income before payment of interest and income tax is \$80,000.
- f. The ratio of shareholder's equity to total assets is 0.60 to 1.
- g. Income tax expense equals \$30,000.
- h. The acid-test ratio is 1.5 to 1.
- i. The times interest earned ratio is 8 to1.

**Required**: Complete Hook Limited's balance sheet.

Chapter 1 introduced the three forms of business organizations — corporations, proprietorships, and partnerships. The corporation has been the focus in Chapters 1 through 12. This chapter will expand on some of the basic accounting concepts as they apply to proprietorships and partnerships.

# **Chapter 13 Learning Objectives**

LO1 – Describe the characteristics of a proprietorship, including how its financial statements are different from those of a corporation.

LO2 – Describe the characteristics of a partnership including how its financial statements are different from those of a corporation.

# **Concept Self-Check**

Use the following questions as a self-check while working through Chapter 13.

- 1. What are some of the characteristics of a proprietorship, that are different from those of a corporation?
- 2. What is the journal entry to record the investment of cash by the owner into a proprietorship?
- 3. How are the closing entries for a proprietorship different than those recorded for a corporation?
- 4. Why is there only one equity account on a sole proprietorship's balance sheet and multiple accounts in the equity section of a corporate balance sheet?
- 5. What is mutual agency as it relates to a partnership?
- 6. How is a partnership different than a corporation?

**NOTE:** The purpose of these questions is to prepare you for the concepts introduced in the chapter. Your goal should be to answer each of these questions as you read through the chapter. If, when you complete the chapter, you are unable to answer one or more the Concept Self-Check questions, go back through the content to find the answer(s). Solutions are not provided to these questions.

# 13.1 Proprietorships

LO1 – Describe the characteristics of а proprietorship including, how financial its statements different are from those of a corporation.

As discussed in Chapter 1, a proprietorship is a business owned by one person. It is not a separate legal entity, which means that the business and the owner are considered to be the same entity. As a result, for example, from an income tax perspective, the profits of a proprietorship are taxed as part of the owner's personal income tax return. Unlimited liability is another characteristic of a proprietorship meaning that if the business could not pay its debts, the owner would be responsible even if the business's debts were greater than the owner's personal resources.

# **Investing in a Proprietorship**

When the owners of a corporation, known as shareholders, invest in the corporation, shares are issued. The shares represent how much of the corporation is owned by each shareholder. In a proprietorship, there is only one owner. When that owner invests in their business, the journal entry is:

General Journal						
Date Account/Explanation PR Debit Cr						
	Cash Owner's Capital To record the owner's investment into their business.		XXX	xxx		

# **Distribution of Income in a Proprietorship — Withdrawals**

A corporation distributes a portion of income earned to its owners, the shareholders, in the form of dividends. In a proprietorship, the owner distributes a portion of the business's income to her/himself in the form of **withdrawals**. Typically, the owner will withdraw cash but they can withdraw other assets as well. The journal entry to record a cash withdrawal is:

General Journal						
Date	Account/Explanation	PR	Debit	Credit		
	Withdrawals Cash To record the owner's withdrawal of cash.		XXX	xxx		

# **Closing Entries for a Proprietorship**

The closing entries for a corporation involved four steps:

#### Entry 1: Close the revenue accounts to the Income Summary account

This would be identical for a proprietorship.

#### Entry 2: Close the expense accounts to the Income Summary account

This would also be identical for a proprietorship.

#### Entry 3: Close the income summary to retained earnings

Instead of closing the balance in the income summary to retained earnings, a proprietorship would close the income summary to the Owner's Capital account.

#### Entry 4: Close dividends to retained earnings

The equivalent to dividends for a proprietorship is withdrawals. There is no Retained Earnings account in a proprietorship. A corporation separates investments made by the owners (shareholders) into a Share Capital account while dividends and accumulated net incomes/losses are recorded in retained earnings. In a proprietorship, all owner investments, withdrawals, and net incomes/losses are maintained in the Owner's Capital account. Therefore, the fourth closing entry for a proprietorship closes withdrawals to this Owner's Capital account.

Figure 13.1 compares the closing entries for a proprietorship and a corporation.

Proprietorship		Corporation				
Entry 1: Close the revenue acco	unts to the In-					
come Summary account.						
Revenues	XXX	Revenues	XXX			
Income Summary	XXX	Income Summary		XXX		
Entry 2: Close the expense acco	unts to the In-					
come Summary account.						
Income Summary	XXX	Income Summary	XXX			
Expenses	XXX	Expenses		XXX		
Entry 3: Close the Income Summa	ary account					
to the Owner's Capital account.		to the Retained Earnings account.				
Income Summary	XXX	Income Summary	XXX			
Owner's Capital	XXX	Retained Earnings		ххх		
When there is a net incom	e.	When there is a net income.				
OR		OR				
Owner's Capital	XXX	Retained Earnings	ххх			
Income Summary	XXX	Income Summary		ххх		
When there is a net loss.		When there is a net loss.	•			
Entry 4: Close						
withdrawals to the Owner's Cap	pital account.	dividends to the Retained Earnings	saccou	nt.		
Owner's Capital	XXX	Retained Earnings	XXX			
-		5		ххх		
Withdrawals	XXX	Dividends	70	···		

Figure 13.1: Comparing Closing Entries for a Proprietorship and Corporation



An exploration is available on the Lyryx site. Log into your Lyryx course to run Closing Entries.

# **Financial Statements**

The financial statements for a proprietorship are much the same as for a corporation with some minor differences. As shown in Figure 13.2, the income statements only differ in that the proprietorship does not include income tax expense since its profits are taxed as part of the owner's personal income tax return.

Proprietorship		Corporation		
ABC Consulting Income Statement		ABC Inc. Income Statement		
Year ended December 31, 2	2015	Year ended December 31, 2015		
Revenues	\$400	Revenues	\$400	
Operating expenses	180	Operating expenses	180	
Income from operations	\$220	Income from operations	\$220	
Other revenues and expenses		Interest revenue \$2	20	
Interest revenue \$	20	Loss on sale of equipment (	5)	
Loss on sale of equipment (	5) 15		15	
Net income	\$235	Income before tax	\$235	
		Income tax expense	50	
		Net income	\$185	

#### Figure 13.2: Comparing the Income Statement for a Proprietorship and for a Corporation

The statement of changes in equity for each of a proprietorship and corporation includes the same elements: beginning equity, additional investments by the owner(s), net income/loss, distribution of income to the owner(s), and the ending balance in equity. However, the statements are structured differently because in a proprietorship, all the equity items are combined in one account, the Owner's Capital account. In a corporation, equity is divided between share capital and retained earnings. These differences are illustrated in Figure 13.3.

Proprietorship	Cor	poration				
ABC Consulting	A	BC Inc.				
Statement of Changes	n Equity		Statement of	f Changes in	Equity	
Year ended December 31, 2015			Year ended D	ecember 31	, 2015	
			Share	Retained	Total	
Owner's capital, January 1, 2015		\$12,000		Capital	Earnings	Equity
Add: Owner investment	\$1,000		Balance, January 1, 2015	\$9,000	\$3,000	\$12,000
Net income	235	1,235	Issuance of share capital	1,000		1,000
Total		\$13,235	Net income/loss		185	185
Less: Withdrawals		150	Dividends		(150)	(150)
Owner's capital, December 31, 201	5	\$13,085	Balance, December 31, 201	5 \$10,000	\$3,035	\$13,035

# Figure 13.3: Comparing the Statement of Changes in Equity for a Proprietorship and for a Corporation

Although both statements are based on identical dollar amounts, notice that the total equity at December 31, 2015 for the proprietorship is \$13,085 which is \$50 more than the \$13,035 shown for the corporation. The \$50 difference is the income tax expense deducted on the corporation's income tax.

The balance sheet for each of a proprietorship and corporation includes the same elements: assets, liabilities, and equity. However, the equity section of the statement differs because in a proprietorship, all the equity items are combined in one account, the owner's capital account. In a corporation, equity is divided between share capital and retained earnings. These differences are illustrated in Figure 13.4.

Proprietorship		Corporat	ion		
ABC Consulting Balance Sheet December 31, 20		ABC Inc. Balance Sheet December 31, 2015			
Assets Cash Other assets Total assets	\$ 4,000 86,000 \$90,000	Assets Cash Other assets Total assets		\$ 3,950 86,000 \$89,950	
Liabilities Equity Owner's capital Total liabilities and equity	\$76,915 13,085 y <u>\$90,000</u>	Liabilities Equity Share capital Retained earnings Total equity Total liabilities and equity	\$10,000 <u>3,035</u>	\$76,915 13,035 \$89,950	

#### Figure 13.4: Comparing the Balance Sheet for a Proprietorship and for a Corporation

The \$50 difference between the proprietorship's and corporation's balances in each of cash and total equity is because the corporation paid \$50 income tax which the proprietorship is not subject to. The equity sections of the two balance sheets are different only in terms of the types of accounts used.



An exploration is available on the Lyryx site. Log into your Lyryx course to run Financial Statements.

# **13.2** Partnerships

LO2 – Describe the characteristics of a partnership, including how its financial statements are different from those of a corporation. As discussed in Chapter 1, a partnership is a business owned by more than one person. Partners should have a partnership contract that details their agreement on things such as each partner's rights and duties, the sharing of incomes/losses and withdrawals, as well as dispute and termination procedures. A partnership is not a separate legal entity, which means that the business and the partners are considered to be the same entity. As a result, for example, from an income tax perspective, each partner's share of the profits is taxed as part of that partner's personal income tax return. Unlimited liability is another characteristic of a partnership, meaning that if the business could not pay its debts, the partners would be responsible even if the business's debts were greater than their personal resources.

The exception to this would be the formation of a **limited liability partnership (LLP)** that that is permitted for professionals such as lawyers and accountants. In an LLP, the **general partner(s)** is/are responsible for the management of the partnership and assume(s) unlimited liability, while the **limited partners** have limited liability but also limited roles in the partnership as specified in the partnership agreement. Partnerships also have a limited life and are subject to *mutual agency*. **Mutual agency** means that a partner can commit the partnership to any contract because each partner is an authorized agent of the partnership. For example, one partner could sign a contract to purchase merchandise that falls within the scope of the business's operations.

# **Investing in a Partnership**

Recall that when the owners of a corporation, known as shareholders, invest in the corporation, shares are issued. Recall as well that in a proprietorship there is only one owner whose investments into the business are credited to their capital account. A partnership is similar to a proprietorship in that each partner's investment into the business is credited to an owner's capital account. The difference is that in a partnership there will be more than one owner's capital account. For example, assume Doug Wharton, Lisa Bartwiz, and Tahanni Butti started a partnership called WBB Consulting and invested cash of \$20,000, \$15,000, and \$40,000, respectively. The journal entry to record the investment is:

General Journal							
Date	Account/Explanation	PR	Debit	Credit			
	Cash		75,000				
	Wharton, Capital			20,000			
	Bartwiz, Capital			15,000			
	Butti, Capital			40,000			
	To record each partner's investment into						
	the business.						

# **Distribution of Income in a Partnership** — Withdrawals

Recall that a corporation distributes a portion of income earned to its owners, the shareholders, in the form of dividends. In a proprietorship and partnership, the owner/partners distribute a portion of the income to themselves in the form of withdrawals. Assume Wharton, Bartwiz, and Butti each withdraw \$5,000. The journal entry is:

General Journal						
Date	Account/Explanation	PR	Debit	Credit		
	Wharton, Withdrawals		5,000			
	Bartwiz, Withdrawals		5,000			
	Butti, Withdrawals		5,000			
	Cash			15,000		
	To record the partners' withdrawal of					
	cash.					

# **Closing Entries for a Partnership**

The closing entries for a partnership are much the same as those for a proprietorship except that for a partnership there is more than one withdrawals account and more than one capital account. The only complexity with the closing entries for a partnership is with closing the Income Summary account to the capital accounts. The complexity stems from the partnership agreement which details how incomes/losses are to be allocated. Let us review several scenarios.

**Example 1:** Assume WBB Consulting earned \$60,000 during the year and the partnership agreement stipulates that incomes/losses are to be allocated equally. The journal entry to close the income summary to the partners' capital accounts would be:

General Journal							
Date	Account/Explanation	PR	Debit	Credit			
	Income Summary		60,000				
	Wharton, Capital			20,000			
	Bartwiz, Capital			20,000			
	Butti, Capital			20,000			
	To close the income summary based on						
	equal allocation.						



An exploration is available on the Lyryx site. Log into your Lyryx course to run Allocating Income - No Partnership Agreement.

**Example 2:** Assume WBB Consulting had a net loss of \$70,000 during the year and the partnership agreement stipulates that incomes/losses are to be allocated on a fractional basis of 2:1:4, respectively. The journal entry to close the income summary to the partners' capital accounts would be:

General Journal						
Date	Account/Explanation	PR	Debit	Credit		
	Wharton, Capital		20,000			
	Bartwiz, Capital		10,000			
	Butti, Capital		40,000			
	Income Summary			70,000		
	To close the income summary based on					
	2:1:4 fractional allocation; calculations:					
	$2/(2+1+4) \times 70,000 = 20,000; 1/(2+1+4)$					
	x 70,000 = 10,000; 4/(2+1+4) x 70,000 =					
	40,000.					



An exploration is available on the Lyryx site. Log into your Lyryx course to run Allocating Income/Loss – Fractional Basis.

**Example 3:** Assume WBB Consulting had a net income of \$100,000 during the year and the partnership agreement stipulates that incomes/losses are to be allocated on the ratio of capital investments. The journal entry to close the income summary to the partners' capital accounts would be:

	General Journal						
Date	Account/Explanation	PR	Debit	Credit			
	Income Summary		100,000	26,667 20,000 53,333			



An exploration is available on the Lyryx site. Log into your Lyryx course to run Allocating Income – Ratio of Investments.

**Example 4:** Assume WBB Consulting had a net income of \$60,000 during the year and the partnership agreement stipulates that incomes/losses are to be allocated based on salaries of \$70,000 to Wharton; \$20,000 to Bartwiz; zero to Butti; and the remainder equally. The journal entry to close the income summary to the partners' capital accounts would be:

#### 522 Proprietorships and Partnerships

General Journal						
Date	Account/Explanation	PR	Debit	Credit		
	Income Summary		60,000			
	Butti, Capital		10,000			
	Wharton, Capital			60,000		
	Bartwiz, Capital			10,000		
	To close the income summary with the al-					
	location based on salaries and the remain-					
	der allocated equally; calculations:					

	Wharton	Bartwiz	Butti	Total	
Net income				60,000	
Salaries:	70,000	20,000	0	-90,000	The sum of the to-
Remainder to be allocated:				-30,000	tals <b>must</b> reconcile (be equal to) the
-30,000x1/3	-10,000	-10,000	-10,000	30,000	net income/loss
Balance of net income to be allocated				0	being allocated.
Total to be allocated to each partner	60,000	10,000	-10,000	60,000	

Notice in Example 4 that Butti is receiving a negative allocation which results in a debit to her Capital account.



An exploration is available on the Lyryx site. Log into your Lyryx course to run Allocating Income – Remainder to be Allocated.

**Example 5:** Assume WBB Consulting had a net income of \$90,000 during the year and the partnership agreement stipulates that incomes/losses are to be allocated based on a combination of: (a) 20% interest of each partner's beginning-of-year capital balance; (b) salaries of \$70,000 to Wharton, \$20,000 to Bartwiz, \$15,000 to Butti; and (c) the remainder equally. The journal entry to close the income summary to the partners' capital accounts would be:

General Journal						
Date	Account/Explanation	PR	Debit	Credit		
	Income Summary		90,000			
	Wharton, Capital			64,000		
	Bartwiz, Capital			13,000		
	Butti, Capital			13,000		
	To close the income summary with the al-					
	location based on a combination of inter-					
	est and salaries with the remainder allo-					
	cated equally; calculations:					

	Wharton	Bartwiz	Butti	Total	
Net income				90,000	
Interest:					The sum of
20%x20,000; 20%x15,000; 20%x40,000	4,000	3,000	8,000	-15,000	the totals must recon-
Salaries:	70,000	20,000	15,000	-105,000	cile (be equal
Remainder to be allocated:				-30,000	to) the net income/loss
-30,000x1/3	-10,000	-10,000	-10,000	30,000	being allo-
Balance of net income to be allocated				0	cated.
Total to be allocated to each partner	64,000	13,000	13,000	90,000	
· · · · · · · · · · · · · · · · · · ·					
The total income allocated to each partner is carried into the net income line of the Statement of Changes in Eq- uity (as shown next).					



An exploration is available on the Lyryx site. Log into your Lyryx course to run Allocating Incomes/Losses – Interest, Salaries, Remainder.

# **Financial Statements**

The income statement for a partnership is identical to that for a proprietorship. The statement of changes in equity for a partnership is similar to a proprietorship's except that there is a Capital account and Withdrawals account for each of the partners.

Assume that on January 1, 2015, the first year of operations for WBB Consulting, the partners, Wharton, Bartwiz, and Butti, invested \$20,000, \$15,000, and \$40,000, respectively. During 2015 they each withdrew \$5,000. The statement of changes in equity would appear as illustrated in Figure 13.5 given a net income for the year of \$90,000 allocated as shown in Example 5 previously.

	WBB Consulting Statement of Changes in Equity Year Ended December 31, 2015						
	Wharton	Bartwiz	Butti	Totals			
Capital, January 1, 2015	\$ 0	\$ 0	\$ 0	\$ 0			
Add: Investments by partners	20,000	15,000	40,000	75,000			
>Net income	64,000	13,000	13,000	90,000			
Subtotals	\$84,000	\$28,000	\$53,000	\$165,000			
Less: Withdrawals by partners	5,000	5,000	5,000	15,000			
Capital, December 31, 2015	\$79,000	\$23,000	\$48,000	\$150,000			
			-	-			



An exploration is available on the Lyryx site. Log into your Lyryx course to run Allocating Income – Remainder to be Allocated.

In the equity section on the balance sheet there will be more than one owner's capital account as shown in Figure 13.6.

WBB Consulting Balance Sheet December 31, 2015						
Assets						
Cash		\$	35,000			
Other assets			143,000			
Total assets		\$	178,000			
Liabilities		\$	28,000			
Equity						
Wharton, capital	\$79 <i>,</i> 000					
Bartwiz, capital	23,000					
Butti, capital	48,000		150,000			
Total liabilities and equity		\$	178,000			

### Figure 13.6: Balance Sheet for a Partnership

# **Summary of Chapter 13 Learning Objectives**

# LO1 – Describe the characteristics of a proprietorship, including how its financial statements are different from those of a corporation.

A proprietorship is a business owned by one person. It is not a separate legal entity, which means that the business and the owner are considered to be the same entity. The profits of a proprietorship are taxed as part of the owner's personal income tax return. Unlimited liability is another characteristic of a proprietorship meaning that if the business could not pay its debts, the owner would be responsible even if the business's debts were greater than the owner's personal resources. Owner investments, owner withdrawals, and net incomes/losses are closed to one permanent account: the Owner's Capital account.

# LO2 – Describe the characteristics of a partnership, including how its financial statements are different from those of a corporation.

A partnership is a business owned by more than one person. Partners should have a partnership contract that details their agreement on things such as each partner's rights and duties, the sharing of incomes/losses and withdrawals, as well as dispute and termination procedures. A partnership is not a separate legal entity, which means that the business and the partners are considered to be the same entity. Each partner's share of the profits is taxed as part of that partner's personal income tax return. Unlimited liability is another characteristic of a partnership meaning that if the business could not pay its debts, the partners would be responsible even if the business's debts were greater than the partners' personal resources. The exception to this would be the formation of a limited liability partnership (LLP) that is permitted for professionals such as lawyers and accountants. In an LLP, the general partner(s) is/are responsible for the management of the partnership and assume(s) unlimited liability while the limited partners have limited liability but also limited roles in the partnership as specified in the partnership agreement. Partnerships also have a limited life and are subject to *mutual agency*. Mutual agency means that a partner can commit the partnership to any contract because each partner is an authorized agent of the partnership. The closing entries for a partnership are the same as those for a proprietorship except there is more than one capital account and more than one withdrawals account. The closing of the income summary to each partner's capital account is based on the allocation details in the partnership agreement.

# **Discussion Questions**

- 1. Define a partnership and briefly explain five characteristics.
- 2. What are the advantages and disadvantages of partnerships?

- 3. How does accounting for a proprietorship, partnership, and corporation differ?
- 4. How can partnership profits and losses be divided among partners?
- 5. Why are salary and interest bases used as a means to allocate profits and losses in a partnership?
- 6. How are partners' capital balances disclosed in the balance sheet?

## **Exercises**

## EXERCISE 13–1 (LO2)

You are given the following data for the partnership of B. White and C. Green.

B. White and C. Green Partnership Trial Balance				
Decembe	er 31, 2015			
Cash	\$41,000			
Accounts Receivable	68,400			
Merchandise Inventory	27,000			
Accounts Payable		\$45,800		
B. White, Capital		30,000		
B. White, Withdrawals	7,000			
C. Green, Capital		20,000		
C. Green, Withdrawals	5,000			
Sales		322,000		
Cost of Goods Sold	160,500			
Rent Expense	36,000			
Advertising Expense	27,200			
Delivery Expense	9,600			
Office Expense	12,800			
Utilities Expense	23,300			
Totals	\$417,800	\$417,800		

Each partner contributed \$10,000 cash during 2015. The partners share profits and losses equally.

## Required:

a. Prepare an income statement for the year.

**b.** Prepare a statement of changes in equity for the year in the following format:

Statement of Changes in Equity For the Year Ended December 31, 2015						
	White	Green	Total			
Opening Balance Add: Investments during 2015 Net Income	\$	\$	\$			
	\$	\$	\$			
Deduct: Withdrawals						
Ending Balance	\$	\$	\$			

- c. Prepare a balance sheet at December 31, 2015.
- **d.** Prepare closing entries at year end.

### EXERCISE 13–2 (LO1,2)

Refer to EXERCISE 13–1.

**Required**: Prepare the equivalent statement of changes in equity at December 31, 2015 assuming that the partnership is instead:

- **a.** A proprietorship owned by B. White called White's (Combine C. Green balances and transactions with those of B. White.)
- **b.** A corporation named BW and CG Ltd. with 100 common shares issued for \$1 per share to each of B. White and C. Green. Assume opening retained earnings equal \$29,800 and that 20,000 common shares were issued during 2015 for \$20,000. Assume the net income of \$52,600 is net of income tax.

## EXERCISE 13–3 (LO2)

Refer to EXERCISE 13–1.

**Required**: Prepare the journal entry to allocate net income to each of the partners assuming the following unrelated scenarios:

**a.** Net income is allocated in a fixed ratio of 5:3 (White: Green).

**b.** Net income is allocated by first paying each partner 10% interest on opening capital balances, then allocating salaries of \$30,000 for White and \$10,000 for Green, then splitting the remaining unallocated net income in a fixed ratio of 3:2 (White:Green).

# EXERCISE 13–4 (LO2) Watch video

Walsh and Abraham began a partnership by investing \$320,000 and \$400,000, respectively. They agreed to share net incomes/losses by allowing a 10% interest allocation their investments, an annual salary allocation of \$75,000 to Walsh and \$150,000 to Abraham, and the balance 1:3.

**Required**: Prepare the journal entry to allocate net income to each of the partners assuming the following unrelated scenarios:

- **a.** Net income for the first year was \$210,000.
- **b.** A net loss for the first year was realized in the amount of \$95,000.

## EXERCISE 13–5 (LO1)

You are given the following data for the proprietorship of R. Black.

R. Black Prop Trial Ba December		
Detember	Debit	Credit
Cash	\$ 10,000	
Accounts receivable	20,000	
Merchandise inventory	30,000	
Accounts payable		\$ 25,000
R. Black, capital		5,000
R. Black, withdrawals	7,000	
Sales		166,000
Cost of goods sold	100,000	
Rent expense	24,000	
Income taxes expense	5,000	
Totals	\$196,000	\$196,000

Black contributed \$5,000 capital during the year.

## Required:

- a. Prepare an income statement for the year.
- **b.** Prepare a statement of proprietor's capital for the year in the following format:

R. Black Proprietorship Statement of Proprietor's Capital For the Year Ended December 31, 2018

Balance at Jan. 1, 2018 \$ Contributions Net income Withdrawals Balance at Dec 31, 2018 \$

- c. Prepare a balance sheet at December 31, 2018.
- **d.** Prepare closing entries at year-end.

### EXERCISE 13–6 (LO1)

Refer to EXERCISE 13–5. Assume that the proprietorship is instead a corporation named R. Black Ltd., with 1,000 common shares issued on January 1, 2018 for a stated value of \$5 per share. Assume there are no opening retained earnings and consider withdrawals to be dividends. Assume income taxes expense applies to corporate earnings.

#### Required:

- **a.** Prepare an income statement for the year ended December 31, 2018.
- **b.** Prepare a statement of changes in equity.
- c. Prepare a balance sheet at December 31, 2018.
- **d.** Prepare closing entries at year-end.

#### EXERCISE 13–7 (LO2)

Assume the following information just prior to the admission of new partner *I*:

Assets			Liabilities	
Cash	\$ 5 <i>,</i> 000	Accounts payal	ble	\$ 8,000
Accounts receivable	43,000			
		Pa	rtners' Capital	
		G, Capital	\$30,000	
		H, Capital	10,000	40,000
	\$48,000			\$48,000

**Required**: Prepare journal entries to record the following unrelated scenarios:

- **a.** New partner *I* purchases partners G's partnership interest for \$40,000.
- **b.** New partner *I* receives a cash bonus of \$2,000 and a one-tenth ownership share, allocated equally from the partnership interests of G and H.
- **c.** New partner *I* contributes land with a fair value of \$100,000. Relative ownership interests after this transaction are:

Partner	Ownership interest
G	20%
Н	5%
I	75%
	100%

## EXERCISE 13–8 (LO2)

Assume the following information just prior to the withdrawal of Partner X:

Ass	ets		Liabilities	
Cash	\$20 <i>,</i> 000	Accounts paya	ble	\$ 5,000
Inventory	50 <i>,</i> 000			
		Ра	irtners' Capital	
		X, Capital	\$10,000	
		Y, Capital	20,000	
		Z, Capital	35,000	65,000
	\$70,000			\$70,000

**Required**: Prepare journal entries to record the following unrelated scenarios:

**a.** Partner X sells his interest to new partner T for \$25,000.

**b.** Partner X sells his interest to partner Y for \$30,000.

c. Partner X sells his interest and is paid a share of partnership net assets as follows:

Cash	\$ 5,000
Inventory	5,000
Accounts payable	(2,000)
	\$ 8,000

Partner Y receives a 60% share of the partnership interest of X. Partner Z receives 40%.

## EXERCISE 13–9 (LO2)

Smith, Jones, and Black are partners, sharing profits equally. They decide to admit Gray for an equal partnership (25%). The balances of the partners' capital accounts are:

Smith, capital	\$ 50,000
Jones, capital	40,000
Black, capital	10,000
	\$100,000

**Required**: Prepare journal entries to record admission of Gray, using the bonus method:

- **a.** assuming the bonus is paid to the new partner; Gray invests \$5,000 cash;
- **b.** assuming the bonus is paid to existing partners; Gray invests \$60,000 cash; the remaining partners benefit equally from the bonus.

## **Problems**

#### PROBLEM 13–1 (LO2)

On January 1, 2015, Bog, Cog, and Fog had capital balances of \$60,000, \$100,000, and \$20,000 respectively in their partnership. In 2015 the partnership reported net income of \$40,000. None of the partners withdrew any assets in 2013. The partnership agreed to share profits and losses as follows:

- a. A *monthly* salary allowance of \$2,000, \$2,500, and \$4,000 to Bog, Cog and Fog respectively.
- b. An annual interest allowance of 10 per cent to each partner based on her capital balance at the beginning of the year.
- c. Any remaining balance to be shared in a 5:3:2 ratio (Bog:Cog:Fog).

## Required:

- 1. Prepare a schedule to allocate the 2015 net income to partners.
- 2. Assume all the income statement accounts for 2015 have been closed to the income summary account. Prepare the entry to record the division of the 2015 net income.

# **Chapter 1 Solutions**

- 1. Generally accepted accounting principles (GAAP) are a set of principles and assumptions that guide the preparation of financial statements, and that have gained wide-spread acceptance among users and practitioners.
- 2. The revenue recognition principle assumes that revenue is earned by the entity at the time when a service is provided or when a sale is made, not necessarily when cash is received.
- 3. The matching concept states that revenue is recognized in the time period when goods and services are provided and that the assets of the entity that have been used up during the time period (expenses) must be matched with the asset inflows (revenues) during the same period.
- 4. Accounting information should be comparable, verifiable, timely and understandable. Accounting information should only be disclosed if it is material that is, of sufficient size or importance to influence the judgement of a reasonably knowledgeable user. Accounting information should also be disclosed in such a manner that the benefits of doing so outweigh the costs.
- 5. An asset is anything of value that is owned by the entity. Assets are economic resources controlled by an entity. They have some future value to the entity, usually for generating revenue.
- 6. A liability is an obligation to pay an asset or to provide services or goods in the future. Until the obligations are paid, creditors have claims against the assets of the entity.

Equity represents the amount of assets owing to the owners of the entity. The total assets of an entity belong either to the shareholders or to the creditors.

- 7. The exchange of assets or obligations by a business entity, expressed in monetary terms like dollars, is called a financial transaction. The exchange of cash for land or a building is an example of such a transaction.
- 8. The three forms of business organization are corporations, sole proprietorships, and partnerships.
- 9. A business entity is a unit of accountability that exists independently from other units. A set of accounting records is kept for each unit or entity. The entity exists separately from its owners. This concept is important because it keeps separate all the various activities

in which the owner is involved; lumping all the activities together would not yield useful information for keeping track of the financial performance each financial unit.

- 10. Financial statements evaluate the performance of an entity and measure its progress. Financial information is collected, then summarized and reported in the financial statements (balance sheet, income statement, statement of cash flows, and statement of changes in equity).
- 11. The date line on the income statement, statement of changes in equity, and statement of cash flows represents a period of time. The income statement details the revenues and expenses that occurred over a given period of time. The statement of changes in equity shows how equity changed over a given period of time. The statement of cash flows shows how the balance in cash changed over a given period of time. The date line on the balance sheet is a point in time because each account listed on the balance sheet identifies the account balance on a specific date.
- 12. The purpose of the income statement is to communicate the inflow of assets, in the form of revenues, and the outflow or consumption of assets, in the form of expenses, over a period of time. Total inflows greater than total outflows creates net income or profit, which is reported on the Income statement and in retained earnings in the equity section of the balance sheet. The purpose of the balance sheet is to communicate what the entity owns (its assets), what the entity owes (its liabilities), and the difference between assets and liabilities (its equity) at a point in time.

If revenue is recorded on the income statement, there is usually a corresponding increase in assets on the balance sheet. Similarly, if expenses are recorded on the income statement, there is generally a decrease in assets or increase of liabilities on the balance sheet.

- 13. Revenue is an increase in an entity's assets or a decrease in liabilities in return for services performed or goods sold, expressed in monetary units like dollars. An expense is an asset belonging to the entity that is used up or obligations incurred in selling goods or performing services.
- 14. Net income is the difference between revenues and expenses. It communicates whether the activities of the entity are being conducted profitably. Thus it is one measure of the success of the entity. Net income is one of the criteria used to determine the amount of dividends to be declared.
- 15. The statement of changes in equity shows why share capital and retained earnings have changed over a specified period of time for instance, when shares are issued or net income is earned. The statement of cash flows explains to the users of the financial statements the entity's sources (inflows) and the uses (outflows) of cash over a specified period of time.
- 16. Financial statements are prepared at regular intervals to keep a number of interested groups informed about the financial performance of an entity. The timing is determined in response to the needs of management in running the entity or of outside parties, such as bankers to aid in granting loans to the entity, shareholders, or others interested in evaluating the

progress of the entity. They are generally used as a means to inform investing and lending decisions.

17. The accounting equation has the following form:

ASSETS	=	LIABILITIES	+	EQUITY
(economic resources		(creditors' claims to assets)		(owners' claims to assets –
owned by an entity)				residual claims)

The entity has assets, which are the resources it owns. The total assets owned by an entity must always equal the total claims of creditors and owners, who have the residual claims.

A company's accounting equation is expanded to include major categories of the balance sheet, like cash and share capital. An expanded form of the accounting equation could be as follows:

ASSETS	=	LIABILITIES	+	EQUITY
Cash+Accounts Receivable		Accounts Payable		Share Capital
+Equipment+Truck				+Retained Earnings

- 18. The double entry accounting system reflects the fact that each financial transaction affects at least two items in the accounting equation, in order to maintain the equality of the equation. For example,
  - **a.** A truck is sold for cash: The asset truck decreases and the asset cash increases.
  - **b.** An obligation is paid: The liability accounts payable decreases and the asset cash decreases.
  - **c.** An account is collected: The asset cash increases and the asset accounts receivable decreases.

In this way, the equation always remains in balance after each transaction is recorded.

- 19. A year-end is the last day of the fiscal year of the entity. The income statement, statement of cash flows, and statement of changes in equity reflect financial translations for the year up to this date. The balance sheet reflects the financial position of the entity at the year-end date. Interim financial statements may be prepared more frequently, say quarterly or monthly; these are prepared for each entity only if required by certain users, usually shareholders of large corporations with many shareholders. Year-end financial statements must be prepared for all entities.
- 20. A fiscal year refers to a 12-month accounting period and that may not coincide with the calendar year. A company whose fiscal year-end coincides with the calendar year has a December 31 year-end.

# **Chapter 2 Solutions**

1. The use of a transactions worksheet is impractical in actual practice because the record

keeping and the calculation of totals becomes convoluted. This method is therefore not very efficient or convenient, especially for a business with a high volume of transactions.

- 2. An *account* is an accounting record designed to classify and accumulate the dollar effect of financial transactions. In a simplified account called a T-account, the term "debit" is used to describe the left side of the account, while the term "credit" refers to the right side.
- 3. The association of "good" and "bad" or "increase" and "decrease" with credits and debits is not a valid association. To an accountant, "debit" means only "place an amount of the left side of an account" and "credit" means only "place an amount on the right side of an account."
- 4. A debit, which is always on the left side, records an increase in assets and expenses. A credit, which is always on the right side, records a decrease in assets and expenses. For example,
  - **a.** If an asset like a truck is purchased for cash, the asset account "Truck" is debited and the Cash account is credited.
  - **b.** If rent expense is incurred and paid with cash, the account "Rent Expense" is debited. The Cash account is credited.
- 5. A debit, which is always on the left side, records a decrease in liabilities, equity, and revenue. A credit, which is always on the right side, records an increase in liabilities, equity, and revenue. For example,
  - a. A cash sale is made. Cash is debited, Sales is credited.
  - **b.** We incur an expense, so we debit the expense account and credit a liability account like Accounts Payable.
  - **c.** We issue some share capital for cash. The general ledger account Share Capital is credited and Cash is debited.

	Assets, Expenses	Liabilities, Equity, Revenues
6.	Increases are debited.	Increases are credited.
	Decreases are credited.	Decreases are debited.

- 7. A trial balance is a list of each account contained in the general ledger of an entity, together with its individual debit or credit balance. It is prepared in order to establish the equality of debits with credits before the preparation of the financial statements
- 8. A trial balance is used to prepare the financial statements. It shows the totals of each revenue and expense account that will appear on the income statement and the asset, liability, and equity balances that will appear on the balance sheet.
- 9. A general journal is a chronological record of an entity's financial transactions. It is often called a book of original entry because each transaction is recorded in the general journal first before it is posted to the entity's accounts.

10. The positioning of a debit-credit entry in the journal is similar in some respects to programming methods. In the following entry,

General Journal					
Date	Account/Explanation	PR	Debit	Credit	
Dec. 1	Accounts Receivable		XX		
	Sales			XXX	
	To record a sale on account.				

The positions represent the instructions "Post \$XX to the debit side of the Accounts Receivable account" (thus increasing the accounts receivable) and "Post \$XXX to the credit side of the Sales account" (thus increasing sales).

- 11. A general ledger is a book that contains the separate asset, liability, equity, revenue, and expense accounts of an entity. It is often referred to as a *book of final entry* and it is prepared so that the balance of each account can be found easily at any time.
- 12. A chart of accounts is a list of account names and numbers used in the general ledger, normally listed in the order of presentation on the financial statements. For example, accounts that appear on the balance sheet or on the income statement are grouped together. This facilitates the preparation of the financial statements.
- 13. The steps in the accounting cycle involve analyzing transactions, journalizing them in the general journal, posting from the general journal into the general ledger, preparing the trial balance, and generating financial statements are steps followed each accounting period. These steps form the core of the accounting cycle. Additional steps involved in the accounting cycle will be introduced in Chapter 3.

# **Chapter 3 Solutions**

- 1. The sequence of financial transactions that occurs continuously during an accounting time period is called the *operating cycle*. Operations begin with some cash on hand. The cash is used to purchase supplies and pay expenses while revenue is being generated. When revenue is earned, cash is collected, beginning the cycle over again. While some transactions are being completed, others are only beginning.
- 2. No, the operating cycle does not have to be complete before income can be measured. Revenue can be recorded as earned when the product is sold or the service performed regardless of whether cash is collected. To measure income, expenses must be matched to revenues or the relevant time period. This usually can be done whether or not the operating cycle is complete.
- 3. Accrual accounting matches expenses to revenues for a particular time period. The accrual method is the basis on which accounts are adjusted to reach this objective. Under this method, expenses are matched to the revenues during the period that the revenues

are generated. The revenue recognition assumption helps determine when revenues are earned, thus allowing expenses to be matched to these revenues. Revenues are not generally matched to expenses by convention. The rationale is that revenues are recognised before expenses; therefore expenses should be matched to revenues.

- 4. Under the going concern concept, it is assumed that operating cycles that are incomplete at the end of financial periods will be completed during the (assumed) unlimited life of the entity. Since accountants must prepare financial statements even though operating cycles are incomplete, accrual accounting techniques are employed to more accurately measure economic activity during a given time period.
- 5. **a.** The cost of goods that are transferred to customers (such as items sold); these expenses can be matched to revenue generated relatively easily.
  - **b.** The cost of assets only partially consumed during the time period like trucks and equipment; these expenses are as easily matched with revenue.
  - **c.** Some expenses incurred during the accounting period are not easily identified with revenue generated, such as salaries of administrative staff. These are matched to the period in which they are incurred, rather than to related revenue.
- 6. Adjusting entries are changes made at the end of an operating cycle to more accurately reflect economic activity during the period. For instance, depreciation is calculated on plant and equipment assets and charged to the income statement.
- 7. At the end of the accounting period, an accountant must determine the amount of future benefits (assets like Prepaid Insurance) that belong on the balance sheet and how much should be recorded in the income statement (as Insurance Expense, in this example). The appropriate amounts must be transferred by means of adjusting entries.
- 8. Plant and equipment accounts and are handled differently than other asset accounts. The expired portion of the cost of such an asset is estimated based on its useful life and recorded as depreciation expense. This requires no cash outlay, despite being an expense. Plant and equipment asset accounts themselves are not reduced by the depreciation expense; rather, a contra asset account is set up in order to show a reduced balance on the balance sheet.
- 9. A contra account is used to reduce the value of a related balance sheet item. For instance, the account Accumulated Depreciation-Equipment is credited by the amount of depreciation expense recorded each year. The balance in this account is netted against the related account (Equipment, in this example) so that the asset is shown at carrying amount on the balance sheet.
- 10. At the end of the accounting period, the amount of the liability that belongs on the balance sheet must be determined. The account balance is adjusted through the use of an adjusting entry to the related revenue account (Repair Revenue, in this example).
- 11. Accruals are assets and liabilities that increase during an accounting period but are not recognised in the normal course of recording financial transactions. They are recorded

through the use of accrual adjusting entries at the end of the accounting period. Examples of accounts that accrue are:

	Examples of Income Statement Account	Related Balance Sheet Account		
Revenues:	Interest Earned Rent Earned	Interest Receivable Unearned Rent		
Revenue				
Expenses:	Interest Expense Rent Expense Insurance Expense Salaries Expense	Interest Payable Prepaid Rent Prepaid Insurance Salaries Payable		

Related balance sheet accounts are eventually reduced when cash is received or paid, as applicable.

- 12. An adjusted trial balance is prepared after posting the adjusting entries in order to establish the equality of debits and credits, and before preparing the financial statements.
- 13. The adjusted trial balance conveniently summarises the general ledger accounts in order of their appearance in the financial statements. This facilitates preparation of the financial statements.
- 14. The eight steps in the accounting cycle are:
  - **a.** Transactions are analysed and recorded in the general journal.
  - **b.** The journal entries are posted to general ledger accounts.
  - c. An unadjusted trial balance is prepared to ensure debits equal credits.
  - **d.** The account balances are analysed, and adjusting entries are prepared and posted.
  - e. An adjusted trial balance is prepared to prove the equality of debits and credits.
  - **f.** The adjusted trial balance is used to prepare financial statements.
  - g. Closing entries are journalized and posted.
  - **h.** A post-closing trial balance is prepared to ensure closing entries have been appropriately recorded and to ensure equality of debits and credits.
- 15. The first two steps in the accounting cycle occur continuously throughout the accounting period:
  - **a.** Transactions are analysed and recorded in the general journal.
  - **b.** The journal entries are posted to general ledger accounts.
- 16. The next six steps in the accounting cycle occur only at the end of the accounting period:
  - a. An unadjusted trial balance is prepared to ensure debits equal credits.

- **b.** The account balances are analysed, and adjusting entries are prepared and posted.
- **c.** An adjusted trial balance is prepared to prove the equality of debits and credits.
- d. The adjusted trial balance is used to prepare financial statements.
- e. Closing entries are journalized and posted.
- **f.** A post-closing trial balance is prepared to ensure closing entries have been appropriately recorded and to ensure equality of debits and credits.

These steps differ from the others because they don't deal with individual transactions but address account balances. The adjusted balances are used to prepare financial statements.

- 17. Revenues must be accrued during the current accounting period if they have been earned and even if they have not yet been satisfied with cash during in the current accounting period. An account receivable is an example. Expenses must be accrued during the current accounting period if they relate to the revenue recognised during the current period or the current time period itself (for example, salaries) even if they have not yet been paid in cash. An account payable is an example. Cash outlays are recorded as prepaid expenses if cash is paid in advance of expense recognition. Prepaid Insurance is an example. For each such asset and liability, the accountant must determine at the end of the accounting period the appropriate balance that should be recorded on the balance sheet. These accounts are adjusted as appropriate through adjusting entries.
- 18. The need for regular financial information requires that revenue and expense accounts of a business be accumulated for usually no more than one year by convention, and that financial statements be prepared for that period. Using a consistent time period allows revenue and expenses for one period to be compared to a preceding period. A one-year cycle reduces effects of seasonal variations in business activity, for instance, but also allows for business performance to be evaluated by owners and creditors regularly and predictably.
- 19. Temporary accounts include all revenues and expense categories that are reduced to zero at the end of the fiscal year when they are closed to the Retained Earnings account. Permanent accounts have a continuing balance from one fiscal year to the next: these include all balance sheet accounts.
- 20. An income summary account is an account used only at year-end to accumulate all revenue and expense balances, and to reduce their general ledger accounts to zero at the end of the fiscal year. This account summarises the Net Income (or Net Loss) for the period. It is closed to the Retained Earnings account at year-end.
- 21. A post-closing trial balance is a listing of balance sheet accounts and their balances after all temporary accounts have been closed. It proves the equality of general ledger debit and credit balances before the next accounting period commences.

## **Chapter 4 Solutions**

- 1. The economic resources of Big Dog Carworks Corp. are its assets: cash, accounts receivable, inventories, prepaid expenses and property, plant and equipment.
- 2. The financial statements are the balance sheet, the income statement, the statement of changes in equity, and the statement of cash flows. Notes to the financial statements are also included. The statements report the financial position of the company at year-end, the results of operations for the year, changes in share capital and retained earnings, sources and uses of cash during the year, and information in the notes that is not quantifiable or that provides additional supporting information to the financial statements.
- 3. Fundamentally, accounting measures the financial progress of an entity. The purpose of financial statements is to communicate information about this progress to external users, chiefly investors and creditors.
- 4. ASSETS = LIABILITIES + EQUITY

\$284,645 = 241,145 + 43,500.

- 5. Net assets equal \$43,500 (\$284,645 241,145). Net assets are synonymous with equity. They represent the amount of total assets attributable to the shareholders after taking into account the claims of creditors.
- 6. The individual assets of Big Dog Carworks Corp. as shown on the balance sheet are cash, accounts receivable, inventories, prepaid expenses, and property, plant, and equipment. Its liabilities are borrowings, accounts payable, and income taxes payable.
- 7. Per Note 3(d), property, plant, and equipment are depreciated on a straight-line basis over their estimated useful lives. Land is not depreciated.
- 8. a. Current asset accounts: Per Note 3(a) and (b), revenue and expenses are accrued. This will give rise to current assets and current liabilities like accounts receivable, inventory, prepaid expenses, accounts payable, income taxes payable, and accrued liabilities. In addition, accounts receivable are carried at net realizable value. Inventory is carried at lower of cost and net realizable value. These amounts must be adjusted to the correct balance. Prepaid expenses would be adjusted to reflect the unused portion at the end of the period.
  - **b.** Non-current asset accounts: Per Note 3(d), buildings are depreciated at 4% per year using the straight-line method. Equipment is depreciated at 10% per year on a straight-line basis; motor vehicles are depreciated on a straight-line basis over five years.
  - **c.** Current liability accounts: income taxes payable are adjusted at the end of the period to reflect the estimated amount of taxes incurred for the period. All expenses that are incurred but not yet paid are added to the unrecorded accrual accounts. Examples are salaries payable for partial periods and interest owed but not yet paid.

- **d.** Non-current liability accounts: borrowings must be analysed to determine current and non-current amounts, as shown in Note 5.
- 9. The balance sheet is classified in order to facilitate the analysis of its information. For instance, comparing amounts that will be needed to be satisfied within the upcoming year (current liabilities) with resources available to satisfy these claims (current assets) allows readers to assess the relative ability of the corporation to meets its short-term obligations as they become due.
- 10. Big Dog Carworks Corp. makes it easier to compare financial information from period to period by presenting comparative annual financial data for two years.
- 11. The auditor is H. K. Walker, Chartered Professional Accountant. The audit report states that the financial statements of BDCC have been examined in accordance with generally accepted auditing standards. It also states that, in the auditor's opinion, the statements present fairly the financial position of BDCC and the results of its operations and changes in financial position for the year just ended. There are no concerns raised in the report.
- 12. The auditor's report indicates that GAAP have been consistently applied in BDCC's financial statements (see last sentence of the report).
- 13. Management's responsibilities for financial statements are to ensure that they are prepared in accordance with GAAP, in this case International Financial Reporting Standards.

Though the financial statements are produced under the direction of management, they belong to the shareholders. Shareholders are the owners of the company.

## **Chapter 5 Solutions**

- A business providing a service holds no inventory for resale. Thus, a business that sells goods must match the cost of the goods sold with the revenue the sales generate. The Income Statement will show this, as well as the Gross Profit (also known as Gross Margin) the difference between Sales and Cost of Goods Sold. A service business Income Statement would not show these items.
- 2. Gross Profit is the result of deducting Cost of Goods Sold from Sales (or Net Sales). For example, if a car is sold for \$16,000 but cost \$12,000, the Gross Profit calculation would be

Sales	\$16,000
Cost of Goods Sold	12,000
Gross Profit	4,000

The profit on the sale, before considering operating and other expenses, is \$4,000. The Gross Profit percentage is \$4,000/16,000 or 25 per cent. That means for every \$1 of Sales, the business earns \$0.25 on average to cover operating and other expenses.

- 3. The Merchandise Inventory account collects information regarding the purchase of inventory, return to supplier of inventory, purchase discounts, transportation costs, and inventory shrinkage adjustments.
- 4. The sales and collection cycle starts off when a sale is made, often creating an Account Receivable. The Account Receivable is subsequently removed when cash is collected. If merchandise is returned because it is say, the wrong model or defective, a Sales Returns and Allowances records this amount and the Account Receivable is reduced. To speed up collections, discounts may be offered in return for prompt payments. If so, a Sales Discount may be given.

Assuming a perpetual inventory system, the purchase and payment cycle starts with the purchase of merchandise, which becomes the inventory held for resale; the purchase generally creates an Account Payable. The Account Payable is removed once the account is paid by a cash disbursement. Purchases may be returned if the inventory item is wrong or defective. If so, the Account Payable would be reduced and a credit to Merchandise Inventory would be recorded. Discounts may be offered by the supplier to speed up payment by the purchaser. If so, the purchaser would be given a purchase discount which is debited to Account Payable and credited to Merchandise Inventory.

- 5. The contra accounts used for sales are
  - **a.** Sales Returns and Allowances, which accumulates merchandise returned to the seller by the customer because of some defect or error.
  - **b.** Sales Discounts, which accumulates discounts taken by customers when payments are made to the seller within the discount period.

In a perpetual inventory system, there are no contra accounts used for purchases.

6. (Appendix) In a perpetual inventory system, the balances in Merchandise Inventory and Cost of Goods Sold are updated with each transaction involving purchases and sales. In a periodic inventory system, the balances in Merchandise Inventory and Cost of Goods Sold are not known until an inventory count is performed. The advantage of a perpetual system is that account balances are maintained in real time and therefore always known which is not the case for a periodic system where account balances have to be estimated until an inventory count is performed.

# **Chapter 6 Solutions**

1. **a.** The amount of inventory on hand is important to management for two reasons. First, management wants to ensure there is ample inventory to meet all customers' orders. Second, because the cost of carrying inventory (for instance, rental of warehouse space, insurance) can be quite high, management wants to keep the inventory as low as possible.

- **b.** Investors and creditors are concerned with the inventory because inventory is a large asset. They will want to assess its current amount and trends compared to other years and competitors' levels to help determine the financial strength of the company before investing or lending money, or for use as collateral, for instance.
- 2. Accountants must ensure the inventory is not obsolete or unsalable and that it is properly counted and valued, using an acceptable inventory cost flow assumption that is applied consistently from year to year.
- 3. The laid-down cost of inventory is the invoice price of the goods less purchase discounts, plus transportation-in, insurance while in transit, and any other expenditure made by the purchaser to get the merchandise to the place of business and ready for sale.
- 4. Flow of goods is the physical movement of the goods themselves as they enter the firm and are sold, especially when dealing with similar items, while the flow of costs is the costs assigned to the flow of goods in the firm using specific identification, FIFO, or average cost bases.

GAAP does not require that the flow of costs basis be similar to the physical flow of goods, except when individual units of inventory can be identified by, for example, serial numbers. However, it does require that once the cost basis is selected, that it be followed consistently from period to period.

- 5. Two factors are considered in costing inventory: the quantity and the assigned value per unit. Assigning the value is often the more difficult aspect, as this involves tracking the laid-down costs of many items. Physical quantities can be tracked by computerised accounting systems and verified or determined by physical count at year-end.
- 6. Consistency in inventory costing is necessary for comparing a company's performance from year to year. GAAP does allow a company to change its inventory valuation method; however, the company must restate inventory and cost of goods sold effects on prior years using the new method. In practise this change is rarely made.
- 7. If the ending inventory is overstated at the end of 2018, then cost of goods sold is understated; therefore, the 2018 net income is overstated by \$5,000. In 2019, the opening inventory would be overstated and cost of goods sold would be overstated; therefore, the net income would be understated by \$5,000.
- 8. Inventory should be valued at less than cost when the lower of cost and net realisable value (LCNRV) principle is applied, perhaps due to factors such as physical deterioration, obsolescence, or changes in price levels.
- 9. The primary reason for the use of the LCNRV method of inventory valuation is to prevent overstatement. If the likely value of inventory has declined below cost, it is prudent to recognize the loss immediately, rather than when the goods are eventually sold. Net realisable value is the expected selling cost of inventory, less any applicable costs related to the sale.
- 10. When inventory is valued at LCNRV, cost refers to the laid-down cost.

- 11. The inventory cost flow assumptions permissible under GAAP are specific identification, FIFO or average cost.
- 12. Estimating inventory is useful for two reasons:
  - **a.** It is useful for inventory control. When a total inventory amount is calculated under a periodic inventory system through physical count and valuation, an estimate can help check the accuracy.
  - **b.** It is useful for the preparation of interim financial statements. Under a periodic inventory system, inventory on hand at any point in time is not readily available. To take a physical count often would be costly and inconvenient. An estimate offers a way of determining a company's inventory at any point in time in a cost-effective manner.
- 13. Under the gross profit method, the percentage of profit remaining after accounting for cost of goods sold (the gross profit percentage) is assumed to remain the same from year to year. By applying the rate to sales, gross profit and then cost of goods sold can be estimated. Opening inventory and purchases will be known from the accounting records, so cost of goods available for sale can be determined. The difference between the cost of goods sold and cost of goods available for sale is the ending inventory amount.

Under the retail inventory method, mark-up on goods purchases then sold is considered to be constant. Both cost and selling prices of goods acquired are then valued at retail by using the mark-up amount. From this, the ending inventory at retail is calculated. By applying the cost percentage (costs of goods available for sale divided by retail costs of goods available for sale) to the retail ending inventory, its value at cost can be calculated.

i. Example – gross profit method:

Sales		\$100
Cost of Goods Sold:		
Opening Inventory (from records)	80	
Purchases (from records)	70	
Cost of Goods Available for Sale	150	
Ending Inventory	(a)?	(b)?
Gross Profit		\$(c)?

If the gross profit percentage average is 25%, the following can be estimated:

(c) Gross profit	= 25% of \$100	= \$25
(b) Cost of goods sold	= \$100 - \$25 (c)	= \$75
(a) Ending inventory	= \$150 $-$ \$75 (b)	= \$75

Ending inventory (a) would be \$75.

ii. Example – retail inventory method; assumed mark-up = 200%:

	At R	At Retail		At Cost	
Sales		\$500		\$500	
Cost of Goods Sold:					
Opening Inventory (records)	\$(b)		\$80		
Purchases (records)	(b)		300		
Cost of Goods Available for Sale	(c)		380		
Ending Inventory	(d)?		(e)?		
Cost of Goods Sold		(a)?		(f)?	
Gross Profit (same as Sales)		\$-0-		(g)?	
(a) Cost of Goods restated at retail to equal	sales	= \$50	00		
(b) Opening Inventory and Purchases re-sta	nted at reta	nil = \$30	$00 \times 200$	% = \$600;	
		= 80	× 200% :	= 160	
(c) Cost of Goods Available at retail		= \$60	= \$600 (b) $+$ 160 (b)		
		= \$76	50		
(d) Ending Inventory at retail		= \$76	50 (c) — 5	500 (a)	
= Cost of Goods Available at retail		= \$26	50		
<ul> <li>Cost of Goods Sold at reta</li> </ul>	ail				
(e) Inventory at $cost = Inventory$ at retail/2	.00%	= \$26	50 (c)/20	0%	
		= \$13	80		
(f) Cost of Goods Sold at cost		= \$38	80 - 130	(e) = \$250	
(e) Gross Profit at cost		= \$50	0 – \$25	0(e) = \$250	

- 14. The gross profit method is particularly useful in cases where goods have been stolen or lost in a fire; in such cases it is not possible to determine the balance in the ending inventory by a physical count when the periodic inventory system is used.
- 15. The retail inventory method assumes an average inventory cost flow assumption because the cost percentage used to calculate ending inventory and cost of goods sold is based on a constant mark-up.

# **Chapter 7 Solutions**

- 1. Internal control is the system, plan, or organization established to ensure, as far as practical, the orderly and efficient conduct of business. In part, it is used to ensure accurate record-keeping and the timely preparation of financial statements, safeguard the assets of the business, and promote efficiency.
- 2. A bank reconciliation is a comparison of the items shown on the bank statement with the entries made in the records of the entity. A reconciliation leads to the update of the accounting records and the correction of errors, if any. Thus, control over cash is enhanced.
- 3. Different reconciling items that may appear in a bank reconciliation are as follows:

Book Reconciling Items	Bank Reconciling Items
Book errors	Outstanding deposits
NSF cheques	Outstanding cheques
Bank charges	Bank errors

- 4. The steps in preparing a bank reconciliation are (for which there is no specific order):
  - **a.** Cancelled cheques returned by the bank are compared with cheques recorded as cash disbursements (both outstanding cheques from previous months and cheques written in current month's cash disbursements). Any outstanding cheques must be deducted from the bank statement ending balance.
  - **b.** Other disbursements made by the bank are examined. These could include NSF (not sufficient funds) cheques or bank service charges. These must be deducted from the companies Cash account balance in the general ledger.
  - **c.** The deposits shown on the bank statement are compared with the amounts recorded in the company records.
  - **d.** The prior month's bank reconciliation is reviewed for outstanding deposits at the current date.
  - e. Errors in the bank statement and in the company's record must be entered on the reconciliation.
- 5. A cheque received from trade customers that has been deposited but cannot be cleared by the bank because the customer's own bank balance is less than the amount of the cheque is an NSF (Not Sufficient Funds) cheque.
- 6. A petty cash system reimburses petty cash for an amount equal to the amounts disbursed when the fund has been depleted.
- 7. When a petty cash fund is established, a regular cheque is written for the amount to be held in the petty cash fund. The general ledger account Petty Cash is debited and Cash is credited. The cheque is cashed and the funds are held by the petty cash fund custodian.

When the balance of cash in the funds held by the custodian is low, a cheque is written to reimburse the fund for the amount of all receipts held. The cheque is recorded as a debit to the applicable expense accounts and a credit to the Cash account in the general ledger.

- 8. Allowance for doubtful accounts is a contra accounts receivable account showing the estimated amount that will not be collected. To set it up, bad debt expense is debited and the allowance is credited for the estimated amount. In this way, the bad debt expenses for the period are matched with revenues for that period.
- 9. The income statement method for calculating the estimated amount of doubtful accounts assumes that a certain percentage of sales made on account will become uncollectible. The percentage is applied to credit sales and is chosen on the basis of bad debt experience of previous years. The estimated bad debt expense is calculated independently of any current balance in the Allowance for Doubtful Accounts general ledger account.

- 10. Ageing of accounts receivable is the detailed analysis of trade accounts receivable based on time that has elapsed since the creation of the receivable. An estimated loss percentage is applied to each time category to estimate an uncollectible amount. The estimated bad debt expense consists of the difference between the current balance in the Allowance for Doubtful Accounts general ledger account and the amount required to be set up based on this analysis.
- 11. The usual balance in the Accounts Receivable general ledger account is a debit. Occasionally, as a result of double payments, merchandise returns, or allowances granted for example, a credit balance occurs in some accounts. Theoretically, the credit balance should be transferred to liabilities. In practice, the net amount of accounts receivable is reported on the balance sheet unless the credits would materially distort the numbers reported.

# **Chapter 8 Solutions**

- 1. To capitalize a cost means to record an expenditure as an asset instead of an expense.
- 2. An expenditure is a cash disbursement. A capital expenditure is one that
  - Benefits more than the current accounting period, and these benefits are reasonably assured;
  - **b.** Is material in amount.

A revenue expenditure is an expense and does not have the characteristics belonging to a capital expenditure. NOTE: An expense is known as a revenue expenditure because its purpose is to generate revenue in the period in which it was expended (i.e., the current accounting period).

- 3. The purchase of a computer for business use qualifies as a capital expenditure when it benefits more than one accounting period. However, its purchase price may not be immaterial, depending on the company's capitalization policy. The annual maintenance or repairs made to the computer to keep it running are revenue expenditures if the cash disbursements are frequent, small, and do not extend the life of the computer. Purchase of a part that significantly enhances performance or extends the useful life of the computer might be capitalized, again depending on materiality.
- 4. Purchasing land and buildings for a lump sum means that no distinction is made between the two items at the time the purchase price is negotiated. The purchase price must be apportioned between the Land and Building accounts because buildings are subject to depreciation. The purchase price, therefore, is allocated on the basis of relative fair values of the land and the buildings.
- 5. As a matter of expediency, large companies set a dollar limit to help determine whether a disbursement is to be treated as a revenue or a capital expenditure because efforts required to capitalize and amortize an inexpensive item are so much greater than the benefits to be

derived. The concept of materiality is used to determine the amount at which an expenditure is considered capital in nature.

- 6. The three criteria are life of the part (whether it will benefit more than the current accounting period), the effect of the expenditure (whether it will enhance the service potential of the asset), and whether it is a material amount.
- 7. When one asset is exchanged for another, the cost of the asset acquired is determined by the fair value of the asset given up. If the fair value of the asset given up is not known, then the fair value of the asset acquired becomes the cost of the new asset.
- 8. Depreciation is the process of allocating the cost of a tangible, long-lived asset to each accounting period that will benefit from its use. The amount to be allocated is based on an estimate of the asset's useful life, residual value, and method of depreciation to be used.
- 9. As time elapses, the economic benefits provided by an asset may decrease, so that the efficiency of the asset is greater during its initial years and less later on. If a car is free from initial defect, it should not require any repairs in its first year of use, but it will need regular maintenance (e.g., oil changes). Eventually, it will likely require repairs, such as a replacement battery or new valves. The annual maintenance costs will increase, costing the user more to use the car. Therefore, the value of the car or the value of its services each year will decrease, so depreciation should be lower in subsequent years.
- 10. A usage method of depreciation is useful when the use of an asset varies from period to period and when wear and tear is the major cause of depreciation. A time-based method, such as straight-line depreciation, assumes that each period receives services of equal value from the use of the asset; time-based methods ignore asset usage. The preferable method is a matter of judgement.

The sports car may wear out in two ways. The distance travelled has a large bearing on the value of the car; however, the passage of time also does, as an older model generally sells for less than its original cost. In terms of the useful life of the car, it will only last for a certain number of kilometres and it only renders services if it is driven. A usage method is likely best to measure depreciation, since the car is not necessarily driven for equal times during each period; the less it is driven, the more periods it will last.

- 11. Under the declining balance method, the calculation of depreciation is made without an adjustment for residual value. The asset cannot be depreciated below a reasonable residual value. The arithmetic of this formula is such that it will never reduce the asset balance to zero. Under the straight-line method, there is an adjustment made for residual value. This difference is not inconsistent, since both methods eventually result in a balance considered to be the residual value.
- 12. Under the declining balance method, a constant depreciation rate is applied in each accounting period to the remaining carrying amount (cost less accumulated depreciation). Both the depreciation expense and the carrying amount decline every period. Therefore, it is called the declining balance method.

Under the straight-line method, the depreciation expense for each accounting period is the same over the useful life of the asset.

- 13. If an asset is expected to have a 10-year life, then, each year 10 per cent of its life is over (100%/10 years = 10%). The double-declining balance is double this rate or 20% per year, calculated on the carrying amount of the asset at the end of the previous year.
- 14. Partial-year depreciation can be calculated using the half-year rule or by pro-rating depreciation expense over the number of months (rounded) that the asset was in use.
- 15. Either changes in estimated residual value or useful life may affect the calculation of depreciation expense. In both cases, no change is made to depreciation expense already recorded. The effects of the changes are spread over the remaining future periods.
- 16. Subsequent capital expenditures affect depreciation calculations in the same manner as changes in accounting estimates. The effects are accounted for prospectively (over the remaining future periods).
- 17. At the end of each reporting period, the recoverable amount (fair value less estimated costs of disposal) of an asset must be compared to its carrying value. If the recoverable amount is lower, the carrying value must be adjusted downward (a credit to the asset account) and an impairment loss must be recorded (a debit to an expense account). Subsequent years' depreciation expense calculations must also be adjusted.
- 18. Estimates of future events are commonplace in accounting, and necessary to provide more meaningful information to financial statement users, within reason. Depreciation is one example. The benefits of matching the use of a capital asset to the revenue of future periods which it helps to produce is deemed to be useful information under GAAP. To facilitate this, depreciation methods rely on estimates, and estimates of future events are subject to error. Accounting is intended to produce financial information that are not precise but rather that present a fair representation of the entity. If the estimates used subsequently prove to be incorrect, accountants change them.
- 19. Significant parts may have different estimated usage patterns, useful lives, and residual values. They may be replaced at different points in the useful life of the long-lived asset. Separate accounting for significant parts allows for these differences to be reflected in the financial statements.
- 20. A gain or loss on disposal does not occur when the carrying amount of an asset is the same as the proceeds of disposition.
- 21. A trade-in involves acquiring a long-lived asset by giving up a similar asset to the one being acquired (i.e., exchanging it) as part of the purchase price. It is not quite the same as an outright sale, which involves giving up a long-lived asset and receiving just cash for it.
- 22. The trade-in allowance may be higher or lower than the fair value of the used asset on the open market. Dealers often give more trade-in allowance on a used car than it is actually worth to make purchasers think that they are getting a better deal on the new car.

- 23. The cost of the new asset is calculated as the sum of cash paid plus the fair value of the trade-in.
- 24. Intangible assets, unlike property, plant, and equipment, cannot be touched or otherwise sensed. They are the same as PPE in that they represent future economic benefits to an entity over more than one accounting period, and so are similarly capitalized.
- 25. A patent is an exclusive right granted by the state to an inventor to produce and sell an invention for a specified period of time. A patent's useful life may be affected by economic factors based on demand and competition. The 20-year life may be excessive; a shorter life may be more realistic. For example, if a company develops a unique computer and patents it, even though it cannot be reproduced by other firms for 20 years, nothing stops a competitor from studying it, improving it, and patenting this improved computer. Although the "unique" computer may be useful for many years, it may be technologically obsolete before the patent expires.
- 26. A copyright is the exclusive right granted by the state to publish a literary or artistic work. It exists for the lifetime of the author and for a specific period of time after death. Similarly, a trademark is a legal right granted by the state, in this case for an entity to use a symbol or a word as a trademark to identify one of its products or services. A copyright would be granted for a piece of music or a novel. Examples of trademarks are the word "Coke"®on soft drink bottles and the stylised 'M'®of the McDonald's®logo.
- 27. Goodwill is a long-lived asset that represents the capitalized value of superior earnings potential of an acquired company. Goodwill is an asset but it is not an intangible asset. Such factors as favourable customer relations, loyal and competent employees, possession of valuable patents or copyrights, high-quality products, or effective management help create goodwill. Goodwill cannot be identified separately because it relates to the total entity acquired. Its useful life is considered indefinite unless its value is impaired because these attributes are assumed to continue into the future. Goodwill can only be purchased in an arms-length transaction because it is otherwise difficult to attach a value to it.
- 28. Intangible assets are generally measured and recorded at cost. The measurement basis should be disclosed, along with
  - the type of amortization method for each class of intangible asset;
  - opening and ending balances for cost, accumulated amortization, and carrying value, and disclosure of any changes;
  - whether they are internally generated; and
  - whether they have finite or indefinite lives.

# **Chapter 9 Solutions**

1. A current liability is a form of debt that is expected to be paid within the longer of one year of the balance sheet date or one operating cycle. A long-term liability is also a form of debt but

it is expected to be paid beyond one year of the balance sheet date or the next operating cycle, whichever is longer. Current and long-term liabilities must be shown separately on the balance sheet.

- 2. Examples of known current liabilities are accounts payable, sales taxes payable, short-term notes payable, and payroll liabilities.
- 3. Known current liabilities are those where the payee, amount, and timing of payment are known. These are different from estimated current liabilities where the amount is not known and must be estimated.
- 4. Examples of estimated current liabilities include warranties and income taxes.
- 5. Estimated current liabilities are those where the amount is not known and must be estimated. The amount of an estimated current liability is probable and can be reliably estimated. A contingent liability is either not probably or it cannot be reliably estimated. Contingent liabilities are not recorded whereas estimated current liabilities are recorded.
- 6. A bond is a debt security that necessitates periodic interest payments during its life as well as a future repayment of the borrowed amount. A bond indenture is the contract that binds the corporation to the bondholders; it specifies the terms with which the corporation must comply and may restrict further borrowing by the corporation. A trustee may be used to serve as an impartial intermediary between the corporation and the bondholders, and so better balance the rights and needs of these two groups.
- 7. A bondholder has the following rights:
  - **a.** The right to receive the face value of the bond at a specified maturity date in the future, that is, the right to receive the amount of money that was invested;
  - **b.** The right to receive periodic interest payments at a specified per cent of the bond's face value; this interest represents the bondholder's return on investment; and
  - **c.** The right to have the corporation pledge some secured assets to protect the bondholder's investment; this safeguard restricts excess borrowing and, in the event that interest or the face amount of the bonds cannot be paid, allows for the sale of these assets to generate the funds necessary for repayment.
- 8. Bond issues with different characteristics are disclosed separately in the financial statements, or more usually, in a note. The interest rate, maturity date, and any restrictions imposed on the corporation in the bond indenture, together with any assets pledged, also must be disclosed.
- 9. The different possibilities in the redemption of bonds before their maturity follow:
  - **a.** The bonds can be repurchased on the open market if this option is financially advantageous to the issuer.
  - **b.** The issuer may exercise a call provision if it is financially advantageous. A call provision, sometimes included in a bond indenture, permits early redemption at a specified price, usually higher than the face value.

- **c.** The bondholder or issuer may exercise a conversion feature if provided for in the bond indenture, whereby the bonds can be converted into corporate shares.
- 10. If the bond contract interest rate is the same as the prevailing market interest rate, the bond will sell "at par". If the bond contract interest rate is higher than the prevailing market interest rate, the bond will sell at a premium. Prospective bondholders will bid up the price of the bonds because the bonds pay a rate of interest higher than other securities with similar features and risks. This creates a premium over the face value of the bonds. If the bond contract interest rate is lower than the prevailing market interest rate, the bond will sell at a discount because prospective bondholders will not be willing to pay the face value of the bonds. The issuer will have to accept a lower price so the effective interest rate will equal that of other securities with similar features and risks.
- 11. Under GAAP, an unamortised premium (discount) is added to (deducted from) the face value of the bond so that the liability is recorded at its carrying amount on the balance sheet.
- 12. If the bond contract interest rate is greater than that required in the market, then the bonds are sold at a premium. If the investment market operates efficiently, investor should earn only the market rate of interest. By paying a premium over the face value, the overall return to the investor is reduced from the bond contract rate to the market rate in effect at the issue date.
- 13. The *effective interest method* of amortisation calculates different amounts of amortisation from one period to another.
- 14. A loan, like a bond issue, is a means for an entity to raise investment capital through creditors. Both can be secured, and generally have fixed rates of interest and specified terms of repayment. However, loans are repaid with blended payments of interest and principal over the life of the liability. While the total payment on a loan is constant, the relative portion of interest decreases with each payment because loan principal is being reduced with each preceding payment. The portion of principal repayment increases. Bonds pay interest only to investors at regular intervals over the life of the issue plus a payment for the face value of the bond when it matures.
- 15. If money is borrowed today for one year, at the end of that year the money to be repaid is increased by the amount of interest charged. The future value is therefore the principal plus interest. If a certain sum must be repaid in one year, the value in today's money would exclude the interest to be earned in the future. This is its present value. The time value of money is represented by interest. Interest is added to the principal to obtain the future value, and it is removed from a future sum to arrive at the present value.
- 16. The price of a bond is determined by combining the present value of the following future cash flows associated with the bond:
  - a. a single amount, the face value, to be paid at maturity; and
  - **b.** semi-annual interest payments made during the bond's life.

# **Chapter 10 Solutions**

- 1. The corporate form of organization offers the following advantages:
  - **a.** It is a legal entity with unlimited life; its existence is separate from its owners; and it has many of the rights and responsibilities of an individual.
  - **b.** It has limited liability; the owners are liable only for the amount they invest in the corporation.
  - **c.** Acquiring capital is facilitated by being able to issue shares (ownership units) with different risk and reward structures to many owners.
  - **d.** Corporations may pay income taxes at rates that may be lower than rates for individuals.
- 2. The owners of the corporation are liable for only the amount they have each invested. If the corporation fails, its assets are used to pay the creditors. If assets are not sufficient to pay all creditors, the shareholders have no further liability. Creditors are protected to some degree by disclosure of the corporation's limited liability.
- 3. Some of the rights of common shareholders are as follows:
  - **a.** The right to participate in the management of the corporation by voting at shareholders' meetings (1 share generally equals 1 vote).
  - **b.** The right to participate in dividends when they are declared by the corporation's board of directors.
  - **c.** The right to participate in a distribution of assets on liquidation.
  - **d.** The right to appoint auditors.

The rights may be printed on the share certificate itself; they are detailed in the articles of incorporation.

- 4. The shareholders elect a board of directors, which appoints the officers of the corporation. The officers execute the policies approved by the board of directors. The directors are not involved in the daily management of the corporation.
- 5. **a.** The two main classes of shares are:
  - Preferred Shares a class of shares that has a preference over common shares. Holders of preferred shares are entitled to payment of dividends before common shareholders and usually have prior claims on a corporation's assets on liquidation. A fixed dividend rate may be attached to the shares. Some preferred shares may have voting privileges.
  - ii. Common Shares the class of shares that are the basic ownership units in a corporation. Ownership of common shares carries the right to vote, to share in dividends, and to share in the assets of the corporation if it is liquidated; however, all other claims to the assets of a corporation rank ahead of the common shareholders' claims.

- **b.** Terms relating to the present status of a corporation's shares:
  - i. Authorized Shares the designated number of shares within each class of shares that a corporation may issue.
  - ii. Unissued Shares the shares of share capital in each class that a corporation is authorized to issue but has not yet issued.
  - iii. Issued Shares the total number of authorized shares that have been issued in the name of shareholders; issued shares may not actually be in the hands of shareholders (e.g., treasury shares).
  - iv. Outstanding Shares authorized shares that have been issued and are actually in the hands of shareholders.
  - v. Reacquired Shares shares that have been re-purchased from shareholders, have not been cancelled, and have not been reissued (also called treasury shares).
- 6. Shares are preferred in that their owners
  - **a.** Generally assume less risk than common shareholders. When a corporation is dissolved, preferred shareholders have first claim on the remaining assets after the creditors have been paid; and
  - **b.** Have a prior claim to the earnings of the corporation. Preferred shareholders must be paid specified dividends before any payments are made to common shareholders.

Preferred shareholders are similar to common shareholders in that both

- a. Own share certificates, evidence of corporate ownership;
- **b.** Have the legal guarantee that all shares of the same class will be treated equally with respect to rights and privileges attached to them;
- c. Have the right to dividends declared by the board of directors; and
- **d.** Have the right to participate in distribution of assets on liquidation of the corporation.

Preferred shareholders differ from common shareholders in that

- **a.** Common shareholders can participate in the management of the corporation by voting at shareholders' meetings (though some preferred shares may have voting privileges);
- b. Common shareholders can appoint auditors;
- **c.** Common shareholders assume more risk than preferred shareholders. However, common shareholders have more potential for receiving substantial dividends and increases in the value of their shares if the corporation is successful; and
- **d.** Common shareholders receive the balance of assets after other claims have been satisfied in the case of a bankruptcy or liquidation, there are usually few or no other assets to distribute to common shareholders; preferred shareholders have prior claims.
- 7. When the shares of a corporation are selling at a high price on the stock market, management may opt for a share split in order to put them more easily within the reach of more investors.

- 8. The major components of the equity section of the balance sheet are share capital (preferred shares and common shares) and retained earnings. These two major components are distinguished because share capital represents invested capital not available for distribution to owners, while retained earnings are available for distribution as dividends.
- 9. Retained earnings represent net assets that are earned by a corporation over its life that have not been distributed as dividends to shareholders. As such, they can be used to invest in productive activities of the business.
- 10. Some of the main considerations involving the declaration of dividends are
  - **a.** Whether or not there is enough cash, or whether the dividends can be paid by distribution of some other assets;
  - **b.** Whether the policy of the corporation precludes dividend payments; and
  - **c.** Whether there is a legal requirement that dividends must be declared.
- 11. A corporation may decide not to pay cash dividends even though it has a substantial net income because financial conditions may make it impractical or impossible.
  - a. There may be insufficient cash, due to a significant investment in capital assets or reduction of debt, for instance. In a growth-oriented corporation, shareholders benefit from this strategy through increased earnings, which increase market prices for the shares.
  - **b.** The policy of the corporation may preclude dividend payments.
  - **c.** There is no legal requirement that dividends must be paid, unless otherwise specified by the various classes of shares.
  - **d.** Dividends may be issued in shares of the corporation rather than in cash. A share dividend helps to preserve cash or to increase the number of shares traded on the stock market.
- 12. *The date of dividend declaration*: the corporation is legally required to pay the dividend; a liability is established.

*The date of record*: shareholders who own the shares on this date will receive the dividend. *The date of payment*: the dividend is actually paid on this date.

- 13. A cash dividend reduces both the asset Cash and the equity account Retained Earnings. A share dividend does not affect Cash; the Retained Earnings account is still reduced, but the account Common Shares (or Preferred, if applicable) is increased. A share dividend has no net effect on equity.
- 14. Dividend preferences that may be attached to preferred shares are
  - **a.** Preferred shareholders are entitled to dividends before any dividends are distributed to common shareholders;

- **b.** Preferred shares may be cumulative; undeclared dividends can accumulate from one year to the next; and
- **c.** Preferred shareholders may participate with common shareholders in dividend distributions beyond their usual preferred dividends.

Preferred shares have returns that are more predictable and thus attract investors with a lower tolerance for risk. These advantages do not mean that purchasing preferred shares are necessarily better than purchasing common shares. Holding common shares has its own advantages. Common shareholders generally have legal control of the corporation. Ownership of commons shares carries the right to vote, to earn potentially unlimited dividends, and to have share values increase on stock markets.

- 15. If preferred shares are cumulative, undeclared dividends from previous years are accumulated and must be paid along with the current dividend. The unpaid dividends are called dividends in arrears. They are not a liability of the corporation unless dividends have been declared by the board of directors.
- 16. A share dividend is a dividend in the form of shares of the corporation. Retained earnings decrease and share capital increases. A share split is an action taken by the corporation to increase the number of shares outstanding and reduce the per-share market value. No journal entry is required to record a share split, and there is no effect on the accounting records.
- 17. A share dividend increases the number of shares held by each shareholder but the ownership percentage remains the same. If a 10 per cent share dividend is distributed, each shareholder holds more shares but the percentage of ownership remains the same, illustrated as follows:

			Ownership		
	Before	Before Share		After Share	
	Divid	Dividend		Dividend	
Shareholders	Shares	%		Shares	%
W	250	25%		275	25%
Х	250	25%		275	25%
Y	250	25%		275	25%
Z	250	25%		275	25%
	1,000	100%		1,100	100%

# **Chapter 11 Solutions**

 A statement of cash flows (SCF) provides external readers of a corporation's financial statements with a summary of the cash transactions that took place in the company in a particular period. For example, a reader could determine the amount of proceeds from the sale of plant and equipment assets, or whether plant and equipment assets were acquired. It communicates how the company is financing its activities (internally from operations or externally from other sources), and why cash increased or decreased.

Its advantage over the balance sheet is that the balance sheet reports the financial position of the company at a particular point in time, while the SCF reports the changes in cash that occurred from one balance sheet date to another.

An income statement reports earnings on an accrual basis, which is important. However, investors and creditors are also interested in determining how a corporation has generated and used cash during a fiscal period, because cash is an important determinant of liquidity. The SCF provides this information succinctly to readers.

- 2. These activities are important to readers who wish to evaluate the financial position and the results of operations of a particular company in order to make certain decisions, such as whether or not to invest in it. The extent of cash flows resulting from financing and investing decisions can help readers identify the underlying, longer-range activities of the firm that may affect future earnings, such as whether plant and equipment assets are being acquired, or debt is being retired. The SCF makes these activities explicit.
- 3. An increase in accounts receivable during a fiscal year is recorded by a debit. The offsetting credit to the Cash account denotes a use of cash. In effect, cash has been diminished because amounts owing by customers has increased, instead of being collected.
- 4. The declaration of cash dividends has no effect on cash flow, since it does not involve the use of cash; it merely sets up a dividend payable in the books of the company. The payment of a dividend declared decreases cash flow, since it involves the outlay of cash. Whether the dividend was declared in prior years or in the current year has no effect; only the payment reduces cash. Changes in the dividends payable account balance from one year to the next also affect cash flows. A net reduction in dividends payable (a debit) increases cash outflow (a credit). A net increase in dividends payable decreases cash outflow.
- 5. Buying or selling short-term investments may decrease or increase the amount of cash available to the company if they are considered part of cash and cash equivalents. If they are considered part of C&CE, transactions involving short-term investments have no effect on cash flow from operating activities.
- 6. Net income for a period usually consists of sales less cost of sales, operating expenses, and other expenses like interest and income taxes. If there are a large number of credit sales and the amount of accounts receivable over the last year has increased, then there is less cash inflow compared to sales revenue recorded on the income statement. If many expenses are prepaid, then cash has been used but the expenses have not decreased net income. Similarly, if inventory levels have increased from one year-end to the next, cash has decreased but cost of goods sold is unaffected on the income statement.

Depreciation of property, plant, and equipment decreases net income but not cash. Losses and gains on sale of property, plant, and equipment assets affect net income, but do not affect cash flows. Cash may also be used to purchase property, plant, and equipment, pay off borrowings, and pay dividends, as examples. These investing and financing activities affect cash, but are not reflected on the income statement. 7. Main balance sheet account transactions that use cash are (a) operations of the company (net cash outflow from operating activities during the period), (b) purchase of property, plant and equipment assets, (c) retirement of debt and share capital, and (d) payment of dividends. The balance sheet accounts are analysed by looking at the opening and ending balances of the account, determining the reasons for the change in the account, and recording the effects as a cash inflow or outflow from operating, financing, or investing activities.

# **Chapter 12 Solutions**

- 1. Comparisons can be made using published industry statistics, statistics of previous years, statistics of leading competitors, or internally-developed ratios.
- 2. Liquidity is a corporation's ability to pay current liabilities as they become due. Being "illiquid" means creditors that have provided the corporation with goods and services on account, or with other forms of short-term borrowing, cannot be paid. Implications of being illiquid:

Creditors:

- **a.** Can refuse to provide further goods or services on account.
- **b.** Can sue for payment.
- c. Can put the corporation into receivership or bankruptcy.
- d. Can refuse to lend additional cash.
- e. Can demand repayment of all debts, including long-term debt.

Shareholders:

- **a.** May be unwilling to invest in additional share capital of the corporation
- **b.** Risk the loss of their investments if the company becomes bankrupt
- 3. Net income is based on accrual accounting and not cash basis accounting. For example, if \$1,000,000 of sales are on account, this transaction increases net income but not cash. As an additional example, the corporation may have large sums of capital tied up in inventory which means there is less cash available to pay the liabilities.
- 4. Current ratio: Indicates how many current asset dollars exist to pay current liabilities.

Acid-test ratio: Indicates whether or not the corporation is able to meet the immediate demands of creditors, without considering current assets tied up in inventory or prepaid expenses.

Accounts receivable collection period: Indicates the average time needed to collect receivables.

*Number of days of sales in inventory*: Indicates how many days of sales can be made with inventory on hand.

*Revenue operating cycle*: Indicates how long it is between the purchase of inventory and the subsequent collection of cash from sales of inventory.

5. **a.** Working capital is the difference between current assets and current liabilities.

The current ratio is computed by dividing current assets by current liabilities. It is one measure of whether or not the corporation is able to repay short-term creditors. The acid-test ratio, on the other hand, is a more severe test of liquidity. It is computed by dividing quick assets (cash, short-term investments, accounts receivable) by current liabilities.

- **b.** The current ratio is only a rough indication of how able an entity is to pay its current liabilities as they become due. The relative liquidity of components of current assets is not considered in the calculation of this ratio. The acid-test ratio is often used as a more severe test of liquidity.
- 6. The ability to pay short-term creditors as amounts become due depends on the liquidity of the current assets. If, for example, company X's current assets consist of cash and company Y's current assets consist of inventory, company Y will not be able to pay its creditors easily because of a lack of cash.
- 7. Taking too long to collect accounts receivable will reduce the amount of cash available to pay liabilities as they become due. The same is true if there is an over-investment in inventory.
- 8. An acceptable number of days to collect accounts receivable and to convert inventory to sales depends on several factors, including the industry in which the corporation does business and the state of the economy. Management judgement and experience are crucial. If accounts receivable are collected too slowly, or if credit is extended to liberally, debts may not be collected in a timely manner, or at all. If accounts receivable collections are too short, potential credit sales may be lost. Similarly, higher number of days of sales in inventory indicates that more cash is tied up in inventory. On the other hand, a lower number of days of sales in inventory may indicate that inventory levels are too low. Potential sales may be lost.
- 9. Advantages of decreasing number of days of sales in inventory might be that
  - **a.** The amount of assets tied up in inventory is reduced.
  - **b.** The dangers of obsolescence or deterioration are reduced.
  - c. Less storage space is used for inventory, so that warehousing expenses are reduced.

A disadvantage of decreasing number of days of sales in inventory is that stock can be reduced to the point where sales are lost.

10. The revenue operating cycle indicates the number of days that elapse between the purchase of inventory and the subsequent collection of cash after a sale is made. It is computed by adding the average number of days needed to turn over inventory and the average number of days needed to collect receivables. It is useful in evaluating liquidity because a comparison can be made of the number of days needed to complete the cycle and the number of days needed to complete the cycle and the number of days needed to complete the cycle and the number of days needed to complete the cycle and the number of days needed to complete the cycle and the number of days needed to complete the cycle and the number of days needed to complete the cycle and the number of days needed to complete the cycle and the number of days needed to complete the cycle and the number of days needed to complete the cycle and the number of days needed to complete the cycle and the number of days needed to complete the cycle and the number of days needed to cycle and the number of days ne

days within which the payables are due. Management can determine how long it will take the corporation to pay reinvest in inventory with cash generated by the revenue operating cycle.

- 11. **a.** Ratios that measure margins on sales:
  - i. *Gross profit ratio*: indicates the amount of revenue left to cover other expenses after deducting cost of goods sold. It is calculated by dividing gross profit by net sales.
  - ii. *Operating profit ratio*: indicates the amount of revenue left to cover interest and income taxes expenses after deducting cost of goods sold and operating expenses. It is calculated by dividing income from operations by net sales.
  - iii. *Net profit ratio*: Indicates the percentage of sales revenue left in the business after payment of operating expenses, interest, and income taxes. It is calculated by dividing net income by net sales.
  - **b.** Ratios that measure returns on balance sheet items:
    - i. Sales to total assets ratio: Indicates the adequacy of sales in relation to average total assets. It is calculated by dividing net sales by average total assets. In the longer term, typically investments in property, plant and equipment assets make up the majority of assets that generate sales and so PPE is sometimes used as a good estimate when calculating this ratio.
    - ii. Return on total assets ratio: Indicates how efficiently a company uses all of its balance sheet assets to earn income from operations. It is calculated by dividing income from operations by average total assets.
    - iii. Return on equity ratio: Indicates the amount of income that is generated by shareholders' proportion of total assets. It is calculated by dividing net income by average equity.
- 12. Analysts and investors are concerned with the financial structure of a corporation because the higher the reliance on debt, the more substantial claim the creditors have against the assets of the corporation. The corporation is also more vulnerable to rises in interest rates and economic downturns, which in turn affects future earnings expectations.
- 13. Reliance on creditor financing can be positive, since financing a corporation by issuing additional shares results in a dilution of existing shareholders' control of the corporation. Also, creditor financing is beneficial to shareholders when the return is greater than the interest paid on the debt. However, interest has to be paid on the debt and, ultimately, the debt itself has to be repaid. Interest reduces the income of the corporation. If interest rates paid on debt are higher than the returns generated from the borrowed funds, net income is reduced. The corporation is more susceptible to economic downturns and interest rate increases as its reliance on debt grows.
- 14. Short-Term Financing Advantages:
  - a. Usually does not require interest payment to the creditors
  - **b.** Easily obtained

Disadvantages:

- a. Payment is required within a short time
- b. More risky, because it has to be renewed more frequently

Long-Term Financing Advantages:

- a. More secure, because renewal is infrequent
- **b.** Principal repayment not required for a long time

#### Disadvantages:

- a. Must pay interest, and legal documents are often signed to enforce this.
- b. More work to acquire (must present financial statements, may have to be audited)
- 15. **a.** *Earnings per share*: Indicates the amount of net income that has been earned on each common share. It is calculated by dividing (net income less preferred share dividends) by number of common shares outstanding.
  - **b.** *Price-earnings ratio*: Indicates the reasonableness of the market price in relation to per-share earnings. It is calculated by dividing market price per share by earnings per share.
  - **c.** *Dividend yield*: Indicates the short-term cash return that could be expected from an investment in a company's shares. It is calculated by dividing dividends declared by outstanding common shares.
- 16. Horizontal analysis is the comparison of the change in one item on financial statements (such as merchandise inventory) during two or more accounting periods. Vertical analysis is the analysis of the composition of a financial statement by restating all items in that statement as percentages of a total. Generally sales is used as the income statement base and total assets (or total liabilities and equity) is used as the balance sheet base. Comparing the percentages of a particular item between two or more years shows the change in composition of the statement components.

# **Chapter 13 Solutions**

- 1. A partnership is an unincorporated form of business organisation in which the entity is owned by two or more persons. Five characteristics of a partnership are:
  - **a.** *Limited life* if a partner is admitted, withdraws, or dies, the existing partnership is dissolved and the business continues under a new partnership agreement.
  - **b.** Unlimited liability in general, each partner is personally liable for the debts that the partnership cannot pay. In the event that a partner cannot pay his/her share of partnership debts, the other partners can be called on to pay personally for such debts.

- **c.** *Mutual agency* each partner can make binding agreements not only on the partnership, but also on the other partners.
- **d.** *Co-ownership of assets* all assets contributed to the partnership by individual partners are jointly owned by all partners.
- **e.** Sharing of profits and losses if the partnership agreement does not stipulate how profits and losses will be shared, all profits and losses are shared equally.
- 2. The advantages of a partnership are:
  - a. The knowledge, skills, and financial resources of two or more persons can be combined.
  - **b.** Partnerships can be formed relatively easily and quickly.
  - **c.** A partnership can act promptly as a business enterprise in all matters. A corporation may be restricted in its actions on certain matters by its charter, by laws, or by statute.
  - **d.** Many of the formal government reports required of a corporation are not required of the partnership.
  - **e.** Income taxes are not levied against partnerships. The partners, however, report on their individual tax returns their share of partnership income.

The disadvantages of partnerships are:

- **a.** Liability is usually unlimited. Partners are liable for all debts of the partnership.
- **b.** The life of the partnership is limited. Death, withdrawal, or admission of a partner; agreement to terminate; bankruptcy; and incapacity of a partner are all terminate a partnership.
- **c.** The partnership is a mutual agency; that is, each partner may act in business matters as the agent of the partnership.
- **d.** The ability of a partnership to raise funds may be limited.
- 3. Although a proprietorship, partnership, and corporation engage in the same equity transactions of investment, distribution of income, and incomes/losses, how they are recorded is different.

In a proprietorship, there is only one equity account: owner's capital. Investments by the owner, distributions of income known as withdrawals, and incomes/losses are all recorded in the owner's capital account.

In a partnership, there is a capital account for each partner. A partner's investments, distributions of income in the form of withdrawals, and a share of incomes/losses are all recorded in the partner's capital account.

In a corporation, there are two types of equity accounts: share capital and retained earnings. Investments by the owners, known as shareholders, are recorded in share capital. Distributions of income, known as dividends, along with incomes/losses are recorded in retained earnings.

- 4. Profits and losses are divided equally among partners if no agreement exists. Otherwise, several methods may be followed to allocate profits or losses Formulas often consider three factors a return to each partner based on relative levels of services rendered, a return on capital invested, and a further division of remaining profits and losses according to a fixed ratio.
- 5. Salary and interest allocations are included in the division of profits and losses because the time and effort contributed by individual partners to the business and the amount of contributed capital may differ among partners.
- 6. The balance sheet of a partnership merely shows the ending capital balance of each partner. If many partners exist, a total capital amount is shown and the details of each partner's capital account appear in a statement of changes in equity.

# **Chapter 1 Solutions**

## EXERCISE 1-1

- a. Partnership
- b. International Financial Reporting Standards
- c. Ethics
- d. Financial accounting
- e. Managerial accounting
- f. Separate legal entity
- g. Limited liability
- h. Unlimited liability

#### EXERCISE 1-2

- a. Violation Cost principle
- b. Violation: Business entity principle
- c. Violation: Business entity principle
- d. Violation: Revenue recognition principle
- e. Correct: Materiality principle
- f. Correct: Monetary unit principle
- g. Correct: Matching principle

- h. Violation: Consistency principle
- i. Violation: Full disclosure principle and possibly going concern principle if the company is no longer viable

- **a.** 30,000
- **b.** 9,000
- **c.** 95,000
- **d.** In **a**, debt financing =  $(20,000/50,000) \times 100=40\%$ . In **b**, debt financing =  $(9,000/10,000) \times 100=90\%$ . In **c**, debt financing =  $(15,000/95,000) \times 100 = 15.79\%$  (rounded to two decimal places). Therefore, the greatest percentage of debt financing is reflected in **b**.
- e. In a, equity financing = 100 40 = 60%. In b, equity financing = 100 90 = 10%. In c, equity financing = 100 15.79 = 84.21%. Therefore, the greatest percentage of equity financing is reflected in c.

#### EXERCISE 1-4

ASSETS	= LIABILITIES +	EQUITY
Cash + Equipmer	t = Accounts Payable +	Share Capital + Retained Earnings
<ul> <li>A. Retained earning</li> <li>B. Accounts payable</li> <li>C. Cash</li> <li>D. Retained earning</li> <li>E. Equipment</li> </ul>	= \$3,000 (1,000 + 6,000 - = \$1,000 (4,000 - 1,500 -	3,000 - 1,000) 3,000 - 500) 3,000 - 4,000)

## EXERCISE 1-5

**a.** ASSETS = LIABILITIES + EQUITY

Equity at Jan. 1 = \$10,000 (\$50,000 - 40,000)

Equity at Dec. 31 = \$20,000 (\$40,000 - 20,000)

The increase in equity during the year was \$10,000 (\$20,000 ending equity - 10,000 beginning equity). Given that during the year no share capital was issued and no dividends were declared, \$10,000 is the amount of net income earned during 2015.

**b.** ASSETS = LIABILITIES + EQUITY

Equity at Jan. 1 =\$10,000 (\$50,000 - 40,000)

Equity at Dec. 31 = \$20,000 (\$40,000 - 20,000)

The increase in equity during the year was \$10,000 (\$20,000 ending equity - 10,000 beginning equity). Given that during the year no share capital was issued and \$5,000 of dividends were declared, \$15,000 is the amount of net income earned during 2015 [calculated as net income - \$5,000 dividends = \$10,000 increase in equity; net income = 10,000 + 5,000 or 15,000].

**c.** ASSETS = LIABILITIES + EQUITY

Equity at Jan. 1 = \$10,000 (\$50,000 - 40,000)

Equity at Dec. 31 = \$20,000 (\$40,000 - 20,000)

The increase in equity during the year was \$10,000 (\$20,000 ending equity - 10,000 beginning equity). Given that during the year \$12,000 of share capital was issued and no dividends were declared, a net loss of \$2,000 was realized for 2015 (calculated as net income + \$12,000 share capital issued = \$10,000 increase in equity; net income = \$10,000 - \$12,000; net income is therefore a negative \$2,000 which represents a net loss).

**d.** ASSETS = LIABILITIES + EQUITY

Equity at Jan. 1 = \$10,000 (\$50,000 - 40,000)

Equity at Dec. 31 = \$20,000 (\$40,000 - 20,000)

The increase in equity during the year was \$10,000 (\$20,000 ending equity - 10,000 beginning equity). Given that during the year \$8,000 of share capital was issued and \$12,000 of dividends were declared, \$14,000 is the amount of net income earned during 2015 (calculated as net income + \$8,000 share capital issued - \$12,000 dividends = \$10,000 increase in equity; net income = \$10,000 - \$8,000 + \$12,000; net income = \$14,000).

#### EXERCISE 1–6

a. b. c. d.	A L A	h. i. j. k.	A E E	o. p. q. r.	E A E
e.	A	Ι.	A	s.	E
f.	E	m.	E	t.	А
g.	L	n.	E		

#### EXERCISE 1–7

568 Solutions To Exercises

1.	ASSETS	=	Cash + Accounts Receivable + Unused Supplies + Land + Building
			+ Equipment
		=	\$33,000 + \$82,000 + \$2,000 + \$25,000 + \$70,000 + \$30,000
		=	\$242,000 Total Assets
2.	LIABILITIES	=	Bank Loan + Accounts Payable
		=	\$15,000 + \$27,000
		=	\$42,000 Total Liabilities
3.	ASSETS	=	LIABILITIES + EQUITY
	EQUITY	=	\$242,000 Total Assets — \$42,000 Total Liabilities
		=	\$200,000 Total Equity

Since equity is \$200,000 and retained earnings is \$40,000, share capital must be \$160,000.

## EXERCISE 1–8

EDW Inc. Income Statement Month Ended March 31, 2015			EDW Inc. Statement of Changes in Equity Month Ended March 31, 2015			
Revenues				Share	Retained	Total
Service Revenue		\$20,000		Capital	Earnings	Equity
Expenses			<b>Opening Balance</b>	\$-0-	\$-0-	\$-0-
Wages Expense	\$9,000		Shares Issued	2,000		2,000
Miscellaneous Expense	2,500		Net Income		6,000	6,000
Insurance Expense	1,500		Ending Balance	\$2,000	\$6,000	\$8,000
Office Supplies Expense	1,000	14,000		=		
Net Income		\$6,000				

EDW Inc. Balance Sheet March 31, 2015						
Assets		Liabiliti	es			
Cash	\$1,000	Accounts Payable		\$5,000		
Accounts Receivable	4,000					
Equipment	8,000	Equit	y			
		Share Capital	\$2,000			
		Retained Earnings	6,000			
		Total Equity		8,000		
Total Assets	\$13,000	Total Liabilities and Equity		\$13,000		

#### NOTE:

The \$2,000 amount for shares issued was calculated using A = L + E or, using the accounts in the order given in the alphabetized information; 4,000 + 1,000 + 8,000 = 5,000 - 1,500 - 2,500 - 1,000 + 20,000 + Share Capital - 9,000; 13,000 = 11,000 + Share Capital; 13,000 - 11,000 = 2,000 Share Capital.

Alternatively, you could have inserted all the values from the alphabetized information into the financial statements and then solved for the unknown Share Capital amount. There is often more than one approach to solving math related questions.

#### EXERCISE 1–9

Algonquin Income State Year Ended July	S	Algonquin In Statement of Change Year Ended July 3	s in Equity		
Revenues			Share	Retained	Total
Service Revenue	\$81	,000	Capital	Earnings	Equity
Expenses		Opening Balance	e \$10,000	\$6,000	\$16,000
Advertising Expense	\$5,000	Net Income		5,000	5,000
Insurance Expense	7,000	Dividends		(2,000)	(2,000)
Salaries Expense	64,000 76	6,000 Ending Balance	\$10,000	\$9,000	\$19,000
Net Income	\$5	,000			
		Algonguin Inc			
		Algonquin Inc. Balance Sheet			
		July 31, 2015			
Asse	ts		Liabilities		
Cash	\$9,000		Accounts Payable \$3,000		
Accounts Receival	. ,	,	18,000		
Machinery	14,000			\$21,000	
	,			+/	
			Equity		
		Share Capital	\$10,000		
		<b>Retained Earnings</b>	9,000		
		Total Equity		19,000	
Total Assets	\$40,000	Total Liabilities and Equ	uity	\$40,000	
				-	

## EXERCISE 1–10

Algonqui Income Sta			Statam	Algonquin In		
				ent of Change		
Year Ended Ju	ly 31, 2015		Year	Ended July 3:	1, 2015	
Revenues				Share	Retained	Total
Service Revenue		\$81,000		Capital	Earnings	Equity
Expenses			Opening Balance	\$7,000	\$6,000	\$13,000
Advertising Expense	\$5,000		Shares Issued	3,000		3,000
Insurance Expense	7,000		Net Income		5,000	5,000
Salaries Expense	64,000	76,000	Dividends		(2,000)	(2,000)
Net Income		\$5,000	Ending Balance	\$10,000	\$9,000	\$19,000

		Algonquin Inc. Balance Sheet July 31, 2015			
Assets			Liabilities		
Cash	\$9,000	Accounts Payable		\$3,000	
Accounts Receivable	17,000	Note Payable		18,000	
Machinery	14,000	Total Liabilities			\$21,000
			Equity		
		Share Capital		\$10,000	
		Retained Earnings		9,000	
		Total Equity			19,000
Total Assets	\$40,000	Total Liabilities and E	quity		\$40,000

#### NOTE:

Given that additional shares were issued for cash of \$3,000 during the year ended July 31, 2015 and share capital had a balance of \$10,000 at July 31, 2015, the end of the year, the beginning balance in share capital must have been \$7,000.

## EXERCISE 1–11

Wallaby Inc. Income Statement Month Ended March 31, 2015				Wallaby Ind ent of Change Ended Marcl	es in Equity	
Revenues				Share	Retained	Total
Fees Earned		\$12,000		Capital	Earnings	Equity
Expenses			<b>Opening Balance</b>	\$6,400	\$4,000	\$10,400
Equipment Rental Expense	\$9 <i>,</i> 400		Net Loss		(1,300)	(1,300)
Wages Expense	3,400		Ending Balance	\$6,400	\$2,700	\$9,100
Fuel Expense	500	13,300				
Net Loss		\$1,300				

#### Wallaby Inc. Balance Sheet March 31, 2015

Assets		Liabilities	5	
Cash	\$6,000	Rent Payable	\$2,500	
Accounts Receivable	1,600	Note Payable	18,000	
Truck	22,000	Total Liabilities		\$20,500
		Equity		
		Share Capital	\$6,400	
		Retained Earnings	2,700	
		Total Equity		9,100
Total Assets	\$29,600	Total Liabilities and Equity		\$29,600

#### Adams Ltd. Income Statement For the Month Ended January 31, 2015 Revenue \$3,335 Service Revenue Expenses \$300 Rent expense Repairs expense 500 Salaries expense 1,000 Miscellaneous expense 335 Total expenses 2,135 Net Income \$1,200

## Adams Ltd. Statement of Changes in Equity For the Month Ended January 31, 2015

Share	Retained	Total
Capital	Earnings	Equity
\$-0-	\$-0-	\$-0-
3,000	-0-	3,000
-0-	1,200	1,200
\$3,000	\$1,200	\$4,200
	Capital \$ -0- 3,000 -0-	Capital         Earnings           \$ -0-         \$ -0-           3,000         -0-           -0-         1,200

# Adams Ltd. Balance Sheet At January 31, 2015

Assets		
Cash	\$1,000	
Land	1,000	
Building	2,500	
Total assets		\$4,500
Liabilities		
Accounts payable		\$300
Equity		
Share capital	\$3,000	
Retained earnings	1,200	
Total equity		4,200
Total liabilities and equity		\$4,500

## Mitch's Architects Ltd. Income Statement For the Year Ended December 31, 2015

<b>Revenues</b> Consulting fees earned		\$150,000
Expenses		
Office rent expense	\$60,000	
Salaries and benefits expense	40,000	
Utilities expense	12,000	
Insurance expense	5,000	
Supplies and postage expense	2,400	119,400
Net income		\$ 30,600

#### EXERCISE 1–14

## Mitch's Architects Ltd. Statement of Changes in Equity For the Year Ended December 31, 2015

	Share	Retained	Total
	Capital	Earnings	Equity
Opening balance*	\$20,400	\$ 6,000	\$26,400
Shares issued**	10,000		10,000
Net income		30,600	30,600
Dividends***		(1,000)	(1,000)
Ending balance	\$30,400	\$ 35,600	\$66,000

\* Share capital opening balance (\$30,400 - 10,000)

\* Retained earnings opening balance (\$5,000 balance + 1,000 dividends)

\*\* Share capital issued during the current year given in the question as \$10,000

\*\*\* Dividends paid during the current year given in the question as \$1,000

## Mitch's Architects Ltd. Balance Sheet At December 31, 2015

Assets		Liabilities		
Cash	\$ 23 <i>,</i> 000	Accounts payable	\$30,000	
Accounts receivable	24,000	Unearned consulting fees	15,000	
Office supplies inventory	2,000	Total liabilities		\$ 45 <i>,</i> 000
Prepaid insurance	7,000	Equity		
Truck	40,000	Share capital	\$30,400	
Office equipment	15,000	Retained earnings	35,600	
		Total equity		66,000
Total assets	\$111,000	Total liabilities and equity		\$111,000

## EXERCISE 1–16

# Gillespie Corp. Income Statement For the Year Ended May 31, 2015

## Revenues

Service revenue	\$382,000
Rent revenue	90,000
Total Revenue	472,000
Expenses	
Warehouse rent expense	100,000
Salaries and benefits expense	110,000
Utilities expense	42,000
Insurance expense	15,000
Shop supplies expense	6,000
Net income	\$199,000

Statement of Changes in Equity At May 31, 2015							
Opening balance Net income Dividends Ending balance	Share Capital \$5,000 \$5,000	Retained Earnings \$140,000 199,000 (10,000) \$329,000	Total Equity \$145,000 199,000 (10,000) \$334,000				

Gillespie Corp.

## Gillespie Corp. Balance Sheet For the Year Ended May 31, 2015

Assets		Liabilities		
Cash	\$ 50,000	Accounts payable	\$130,000	
Accounts receivable	85,000	Unearned service revenue	25,000	
Prepaid advertising	17,000	Total liabilities		\$155,000
Shop supplies	52,000	Equity		
Building	240,000	Share capital	\$    5,000	
Office equipment	45,000	Retained earnings	329,000	
		Total equity		334,000
Total assets	\$489,000	Total liabilities and equity		\$489,000

#### EXERCISE 1–17

Using the same calculation as the retained earnings column in the statement of changes in equity:

Opening retained earnings + Net income (or minus net loss) - Dividends = Ending retained earnings

- **a.** \$50,000 + Net income ? 20,000 = \$40,000 Net income = \$40,000 - 50,000 + 20,000 = \$10,000
- **b.** Retained earnings opening balance ? + 150,000 40,000 = \$130,000 Retained earnings opening balance = \$130,000 - 150,000 + 40,000 = \$20,000
- **c.** \$75,000 35,000 Dividends ? = \$40,000 Dividends = \$40,000 - 75,000 + 35,000 = 0

<b>a.</b> Balances at April 1, 2015	<b>Assets</b> \$100,000	=	Liabilities \$60,000	+	<b>Equity</b> \$40,000
					10,000 April net income(loss)
Balances at April 30, 2015	\$180,000	=	\$130,000	+	\$50,000
<b>b.</b> Balances at April 1, 2015	<b>Assets</b> \$100,000	=	Liabilities \$60,000	+	<b>Equity</b> \$40,000 \$50,000 Shares issued in April
					(40,000) April net income(loss)
Balances at April 30, 2015	\$180,000	=	\$130,000	+	\$50,000
<b>c.</b> Balances at April 1, 2015	<b>Assets</b> \$100,000	=	<b>Liabilities</b> \$60,000	+	<b>Equity</b> \$40,000
					14,000 April net income(loss)
					(4,000) Dividends paid in Apri
Balances at April 30, 2015	\$180,000		\$130,000	+	\$50,000

<b>a.</b> Balances at June 1, 2015	<b>Assets</b> \$160,000	=	<b>Liabilities</b> \$100,000	+	<b>Equity</b> \$60,000 \$70,000	June net income(loss)
					(20,000)	Dividends paid in June
Balances at June 30, 2015	\$200,000		\$90,000	+	\$110,000	-
<b>b.</b> Balances at June 1, 2015	<b>Assets</b> \$160,000	=	<b>Liabilities</b> \$100,000	+	<b>Equity</b> \$60,000 \$40,000 \$90,000	Shares issued in June June net income(loss)
					(80,000)	Dividends paid in June
Balances at June 30, 2015	\$200,000		\$90,000	+	\$110,000	
<b>c.</b> Balances at June 1, 2015	<b>Assets</b> \$160,000	=	Liabilities \$100,000	+	<b>Equity</b> \$60,000 \$130,000 (\$80,000)	Shares issued in June June net income(loss)
					-0-	Dividends paid in June
Balances at June 30, 2015	\$200,000	=	\$90,000	+	\$110,000	

- 3 Purchased a truck for cash. a. 1 Issued share capital for cash. b. 2 c. Incurred a bank loan as payment for equipment. 3 d. Made a deposit for electricity service to be provided to the company in the future. 4 Paid rent expense. e. f. NT Signed a new union contract that provides for increased wages in the future. NT Wrote a letter of complaint to the prime minister about a mail strike and hired g. a messenger service to deliver letters. Received a collect telegram from the prime minister; paid the messenger. h. 4 1 i. Billed customers for services performed. 5 Made a cash payment to satisfy an outstanding obligation. j. 3 Received a payment of cash in satisfaction of an amount owed by a customer. k.
- I. Collected cash from a customer for services rendered.

m.	4	Paid cash for truck operation expenses.
n.	5&4	Made a monthly payment on the bank loan; this payment included a payment
		on part of the loan and also an amount of interest expense. (Hint: This
		transaction affects more than two parts of the accounting equation.)
о.	7	Issued shares in the company to pay off a loan.

# **Chapter 2 Solutions**

## EXERCISE 2–1

a.	b.				
L	CR	Unearned consulting fees	Α	DR	Vehicles
Α	DR	Prepaid insurance	E	DR	Depreciation expense
Α	DR	Office supplies	R	CR	Interest income
Α	DR	Notes receivable	E	DR	Interest expense
R	CR	Insurance fee revenue	Α	DR	Furniture
L	CR	Unearned insurance fee revenue	L	CR	Utilities payable
E	DR	Salary and benefits expense	L	CR	Unearned rent revenue
Α	DR	Small tools and supplies	E	CR	Retained earnings
R	CR	Service fees earned	L	CR	Salaries and benefits payable
R	CR	Service fees revenue	E	DR	Compensation expense
L	CR	Notes payable	R	CR	Interest earned
Α	DR	Buildings	E	DR	Meals and mileage expense
L	CR	Rent payable	L	CR	Unearned service fees
Ε	CR	Share capital	Α	DR	Equipment

EXERCISE 2–2

a.	b.				
L	DR	Unearned consulting fees	Α	CR	Vehicles
Α	CR	Prepaid insurance	Ε	CR	Depreciation expense
Α	CR	Office supplies	R	DR	Interest income
Α	CR	Notes receivable	Ε	CR	Interest expense
R	DR	Insurance fee revenue	Α	CR	Furniture
L	DR	Unearned insurance fee revenue	L	DR	Utilities payable
E	CR	Salary and benefits expense	L	DR	Unearned rent revenue
Α	CR	Small tools and supplies	Ε	DR	Retained earnings
R	DR	Service fees earned	L	DR	Salaries and benefits payable
R	DR	Service fees revenue	Ε	CR	Compensation expense
L	DR	Notes payable	R	DR	Interest earned
Α	CR	Buildings	Ε	CR	Meals and mileage expense
L	DR	Rent payable	L	DR	Unearned service fees
E	DR	Share capital	Α	CR	Equipment

Assets		Liabi	lities	Equity	
Debit	Credit	Debit	Credit	Debit	Credit
(increase)	(decrease)	(decrease)	(increase)	(decrease)	(increase)
5,000			5,000		
	2,000	2,000			
600	600				
500			500		
	Debit (increase) 5,000	DebitCredit(increase)(decrease)5,0002,000600600	DebitCreditDebit(increase)(decrease)(decrease)5,0002,0002,0006006001	DebitCredit (lacrease)DebitCredit (lacrease)5,0002,0002,0005,000600600600600	Debit (increase)Credit (decrease)Debit (decrease)Credit (decrease)5,0002,0002,0005,000600600600600

## EXERCISE 2-4

	Debit	Credit
2. Purchased equipment on credit.	Equipment	Accounts Payable
<ol><li>Paid for a one-year insurance policy.</li></ol>	Prepaid Expenses	Cash
4. Billed a customer for repairs completed today.	Accounts Receivable	Repair Revenue
5. Paid this month's rent.	Rent Expense	Cash
6. Collected the amount billed in transaction 4 above.	Cash	Accounts Receivable
7. Collected cash for repairs completed today.	Cash	Repair Revenue
8. Paid for the equipment purchased in transaction	Accounts Payable	Cash
2 above.		
9. Signed a union contract.	No Entry	No Entry
10. Collected cash for repairs to be made for	Cash	Unearned Revenue
customers next month.		
11. Transferred this month's portion of prepaid	Insurance Expense	Prepaid Expenses
insurance that was used to Insurance Expense.		

										Office S	upplies			
#		ash	#		s Receivable	#		id Rent	#	Inven	tory	#		pment
1	3,000		6	12,000		22	5,000		19	3,000		8	1,000	
3	10,000		7	7,000										
4		2,000	9		12,000									
8		1,000	13		5,000									
9	12,000		20	8,000										
10		5,000	Bal	10,000	:	Bal	5,000		Bal	3,000		Bal	1,000	
11		1,500												
12		25	#	V	ehicle	#	Furn	iture	#	Comp	uter	#	Accoun	ts Payable
13	5,000		14	30,000		16	3,000		21	2,500		2		200
14		10,000										15	200	
15		200										16		3,000
17	2,000											19		3,000
18	2,000		Bal	30,000	_	Bal	3,000		Bal	2,500		Bal	-	6,000
22		5,000			-								-	
Bal	9,275													
							Unearne	d Service						
#	Loan	Payable	#	Note	s Payable	#		enue	#	Share C		#	Service	Revenue
# 3		Payable 10,000	5	Note	5,000	# 18			# 1	Share C	Capital 3,000	6	Service	12,000
	<b>Loan</b> 1,350		5 14	Note	5,000 20,000			enue	-	Share C		6 7	Service	12,000 7,000
3			5	Note	5,000			enue	-	Share C		6 7 17	Service	12,000 7,000 2,000
3		10,000	5 14	Note	5,000 20,000 2,500	18		enue 2,000	-	Share C	3,000	6 7	Service	12,000 7,000 2,000 8,000
3			5 14	Note	5,000 20,000			enue	-	Share C		6 7 17	Service	12,000 7,000 2,000
3 11		10,000	5 14 21	<u>Note</u>	5,000 20,000 2,500	18		enue 2,000	1	Share C	3,000	6 7 17 20	Service	12,000 7,000 2,000 8,000
3 11	1,350	10,000 8,650	5 14 21		5,000 20,000 2,500	18	Reve	2,000 2,000	1	=	3,000	6 7 17 20		12,000 7,000 2,000 8,000 29,000
3 11	1,350	10,000	5 14 21 Bal	Vehic	5,000 20,000 2,500 27,500	18 Bal	Repairs	enue 2,000	Bal	=	3,000	6 7 17 20	Salarie	12,000 7,000 2,000 8,000
3 11 Bal	1,350	10,000 8,650	5 14 21 Bal	Vehic Ex 25	5,000 20,000 2,500 27,500	18 Bal	Repairs 5,000	2,000 2,000	1 Bal	=	3,000	6 7 17 20 Bal		12,000 7,000 2,000 8,000 29,000
3 11 Bal #	1,350	10,000 8,650	5 14 21 Bal	Vehic	5,000 20,000 2,500 27,500	18 Bal	Repairs	2,000 2,000	Bal	=	3,000	6 7 17 20 Bal	Salarie	12,000 7,000 2,000 8,000 29,000
3 11 Bal # 2 Bal	1,350 Electricit 200 200	10,000 8,650 ty Expense	5 14 21 Bal # 12	Vehic Ex 25	5,000 20,000 2,500 27,500	18 Bal # 5	Repairs 5,000	2,000 2,000	1 Bal # 10		3,000	6 7 17 20 Bal #	Salarie 2,000	12,000 7,000 2,000 8,000 29,000
3 11 Bal # 2 Bal #	1,350 Electricit 200 200 Interest	10,000 8,650	5 14 21 Bal # 12	Vehic Ex 25	5,000 20,000 2,500 27,500	18 Bal # 5	Repairs 5,000 5,000	enue 2,000 2,000 Expense	1 Bal # 10		3,000	6 7 17 20 Bal #	Salarie 2,000	12,000 7,000 2,000 8,000 29,000
3 11 Bal # 2 Bal	1,350 Electricit 200 200	10,000 8,650 ty Expense	5 14 21 Bal # 12	Vehic Ex 25	5,000 20,000 2,500 27,500	18 Bal # 5	Repairs 5,000	2,000 2,000	1 Bal # 10		3,000	6 7 17 20 Bal #	Salarie 2,000	12,000 7,000 2,000 8,000 29,000

## BOLA Co. Trial Balance At August 31, 2016

	Debit	Credit
Cash	\$ 9,275	
Accounts receivable	10,000	
Prepaid rent	5,000	
Office supplies inventory	3,000	
Equipment	1,000	
Vehicle	30,000	
Furniture	3,000	
Computer	2,500	
Accounts payable		\$ 6,000
Loan payable		8,650
Notes payable		27,500
Unearned service revenue		2,000
Share capital		3,000
Service revenue		29,000
Electricity expense	200	
Vehicle/travel expense	25	
Repairs expense	5,000	
Rent expense	5,000	
Salaries expense	2,000	
Interest expense	150	
	\$76,150	\$76,150

EXERCISE 2–7

## BOLA Co. Income Statement For the Month Ended August 31, 2016

Revenues		
Service revenue		\$29,000
Expenses		
Electricity expense	\$ 200	
Vehicle/Travel expense	25	
Repairs expense	5,000	
Rent expense	5 <i>,</i> 000	
Salaries expense	2,000	
Interest expense	150	12,375
Net income		\$16,625

## BOLA Co. Statement of Changes in Equity For the Month Ended August 31, 2016

	Share	Retained	Total
	Capital	Earnings	Equity
Opening balance	\$ -	\$ -	\$ -
Shares issuance	3,000		3,000
Net income		16,625	16,625
Ending balance	\$3,000	\$ 16,625	\$19,625

## BOLA Co. Balance Sheet At August 31, 2016

Assets		Liabilities		
Cash	\$ 9,275	Accounts payable	\$ 6,000	
Accounts receivable	10,000	Loan payable	8 <i>,</i> 650	
Prepaid rent	5,000	Note payable	27,500	
Office supplies inventory	3,000	Unearned service revenue	2,000	
Equipment	1,000	Total liabilities		\$44,150
Vehicle	30,000	Equity		
Furniture	3,000	Share capital	\$ 3,000	
Computer	2,500	Retained earnings	16,625	
		Total equity		19,625
Total assets	\$63,775	Total liabilities and equity		\$63,775

Cash	Bank Loan	Share Capital	Repair Revenue		
(1) 5,000 (2) 900	(8) 2,500 (5) 7,500	(1) 5,000	(3) 1,500		
(5) 7,500 (8) 2,500					
(6) 500 (10) 2,000					
A securite Desciusible	Assessmente Develate		Electricity European		
Accounts Receivable	Accounts Payable		Electricity Expense		
(3) 1,500 (6) 500	(10) 2,000 (4) 2,000		(7) 200		
	(7) 200				
Prepaid Expense			Rent Expense		
(2) 900 (11) 300			(11) 300		
Unused Supplies			Supplies Expense		
(4) 2,000 (9) 800			(9) 800		

## EXERCISE 2–9

Cross Corporation Trial Balance							
At December	31, 2015						
	Account	Balances					
	Debits	Credits					
Cash	\$120,400						
Accounts Receivable	26,000						
Unused Supplies	6,000						
Land	8,000						
Building	120,000						
Accounts Payable		\$30,000					
Loan Payable		80,000					
Share Capital		170,000					
Commissions Earned		5,000					
Insurance Expense	100						
Rent Expense	1,000						
Salaries Expense	3,000						
Supplies Expense	300						
Telephone Expense	200	_					
Total	\$285,000	\$285,000					

General Journal							
Date	Account/Explanation	PR	Debit	Credit			
	Cash		3,000	3,000			
	Equipment Accounts Payable (b) To record the purchase of equipment on account.		2,000	2,000			
	Cash		400	400			
	Supplies Accounts Payable		4,000	4,000			
	Accounts Receivable Repair Revenue (e) To record repair revenue.		2,500	2,500			
	Accounts Payable Cash		2,000	2,000			
	Cash Accounts Receivable (g) To record collection of an amount		500	500			
	owed. Cash		1,000	1,000			

EXERCISE 2–11

	General Journal			
Date	Account/Explanation	PR	Debit	Credit
	Cash		XX	
	Share Capital			XX
	(1) To record issuance of share capital			
	Unused Supplies		XX	
	Cash			XX
	Accounts Payable			XX
	(2) To record the purchase of supplies.			
	Cash		XX	
	Repair Revenue			XX
	(3) To record revenue earned.			
	Accounts receivable		XX	
	Repair Revenue			XX
	(4) To record revenue earned.			
	Prepaid Expense		XX	
	Cash			XX
	(5) To record expense paid in advance.			
	Supplies Expense		XX	
	Accounts Payable			XX
	(6) To record supplies purchased and			
	used.			
	Rent Expense		XX	
	Accounts Payable			XX
	(7) To record rent expense.			
	Cash		XX	
	Unused Supplies			XX
	(8) To record the sale of supplies.			
	Electricity Expense		XX	
	Prepaid Expense			XX
	(9) To record electricity expense for the			
	month.			
	Accounts Payable		XX	
	Cash			XX
	(10) To record payment on account.			
	Cash		XX	
	Bank Loan			XX
	(11) To record the issuance of a bank loan.			

# a. General Ledger T-accounts with transactions:

	Cas	h		Accounts Payable	Sha	re Capita	ıl		Service	e Revenue	
Jan. 1	10,000	Jan. 5	200	Jan. 28 450		Jan. 1	10,000			Jan. 11	1,300
11	1,300	4	4,000							31	1,600
		30	1,800								
Bal.	5,300									Bal.	2,900
A	ccounts R	eceivable							Rent	Expense	
Jan. 31	1,600							Jan. 5	200		
	Unused S	upplies						Truc	k Oper	ation Expe	ense
Jan. 9	4,000	Jan. 31	200					Jan. 28	450		
Bal.	3,800										
									Salarie	s Expense	
								Jan. 30	1,800		
									Supplie	s Expense	2
								Jan. 31	200		

## **b.** Trial balance is as follows:

Elgert Corporat Trial Balance January 31, 20		
, , , , , , , , , , , , , , , , , , ,	Debit	Credit
Cash	\$5 <i>,</i> 300	
Accounts receivable	1,600	
Unused supplies	3,800	
Accounts payable		\$450
Share capital		10,000
Service revenue		2,900
Rent expense	200	
Truck operation expense	450	
Salaries expense	1,800	
Supplies expense	200	
Total	\$13,350	\$13,350

**c.** Income statement, statement of changes in equity, and the balance sheet are as follows:

Elgert Corporation Income Statement					
For the Month Ended Ja	nuary 31, 2015				
Revenue					
Service revenue		\$2 <i>,</i> 900			
<i>Expenses</i> Rent expense Truck operation expense Salaries expense Supplies expense	\$200 450 1,800 200				
Total expenses		2,650			
Net income		\$250			

## Elgert Corporation Statement of Changes in Equity For the Month Ended January 31, 2015

For the Month Ended January 51, 2015							
	Share		Retai	ned	Tot	al	
	Capital		Earnings		Equ	ity	
Opening balance	\$	0	\$	0	\$	0	
Shares issued	10,000			0		000	
Net income	0			250	25		
Ending balance	\$10,	\$10,000		250	\$10,25		

Elgert Corporation Balance Sheet At January 31, 2015						
Assets						
Cash	\$5 <i>,</i> 300					
Accounts receivable	1,600					
Unused supplies	3,800					
Total assets	\$10,700					
Liabilities						
Accounts payable	\$450					
Equity						
Share capital \$10,000						
Retained earnings 250	10,250					
Total liabilities and equity	\$10,700					

1. Adjusting Entry required to correct the error:

General Journal					
Date	Account/Explanation	PR	Debit	Credit	
	Cash		1,500		
	Accounts payable			150	
	Advertising expense			1,350	

# 2. Adjusting Entry required to correct the error:

General Journal					
Date	Account/Explanation	PR	Debit	Credit	
	Salaries expense		4,400		
	Cash			4,400	

3. Adjusting Entry required to correct the error:

General Journal					
Date	Account/Explanation	PR	Debit	Credit	
	Repairs expense		1,500		
	Prepaid repairs			1,500	

4. Adjusting Entry required to correct the error:

General Journal					
Date	Account/Explanation	PR	Debit	Credit	
	Accounts receivable		3,400		
	Revenue			3,400	

5. Adjusting Entry required to correct the error:

General Journal					
Date	Account/Explanation	PR	Debit	Credit	
	Rent expense		5,500		
	Cash			5,500	

## 6. Adjusting Entry required to correct the error:

General Journal					
Date	Account/Explanation	PR	Debit	Credit	
	Revenue		4,000		
	Unearned revenue			4,000	

## 7. Adjusting Entry required to correct the error:

General Journal					
Date	Account/Explanation	PR	Debit	Credit	
	Accounts receivable		8,000		
	Accounts payable			8,000	

## 8. Adjusting Entry required to correct the error:

General Journal					
Date	Account/Explanation	PR	Debit	Credit	
	Prepaid rent		10,000		
	Rent expense			10,000	

# **Chapter 3 Solutions**

#### EXERCISE 3–1

**a.** and **c.** 

## Graham Corporation General Ledger

ASS	ASSETS		LIABILI	TIES	_ +		EQUITY	/
Interest R (a) 110	eceivable		Interest P	Payable (c) 9	0	Int	erest Eai	rned a) 110
Prepaid II 1,800			Salaries P	Payable (d) 45	0	R	Rent Earn	ed e) 500
Bal. 600	(b) 1,200		Unearne			Insurance Expense		
			(e) 500	70			L,200	
				Bal. 20	0	(c)	erest Exp 90	ense
						Salaries Expense (d) 450		

b.

General Journal					
Date	Account/Explanation	PR	Debit	Credit	
	Interest Receivable		110	110	
	Insurance Expense Prepaid Insurance		1,200	1,200	
	Interest Expense Interest Payable		90	90	
	Salaries Expense Salaries Payable		450	450	
	Unearned Rent Rent Earned		500	500	

Revenues	
Interest Earned	\$110
Rent Earned	500
Expenses	
Insurance Expense	\$1,200
Interest Expense	90
Salaries Expense	450

# **a.** The adjustments column is as follows:

	Lauer Corporation							
	Tri	ial					Adju	sted
	Bala	nce		Adju	ıstm	ents	Trial B	alance
	Dr.	Cr.		Dr.		Cr.	Dr.	Cr.
Cash	\$4,000						\$4,000	
Accounts Receivable	5,000						5,000	
Prepaid Insurance	3,600				(a)	\$300	3,300	
Prepaid Rent	1,000				(b)	500	500	
Truck	6,000						6,000	
Accumulated								
Depreciation – Truck					(c)	1,500		\$1,500
Accounts Payable		\$7,000			(d)	400		7,400
Salaries Payable					(e)	1,000		1,000
Unearned Rent		1,200	(f)	\$600				600
Share Capital		2,700						2,700
Revenue		25,000						25,000
Rent Earned					(f)	600		600
Advertising Expense	700						700	
Commissions Expense	2,000						2,000	
Depreciation Expense			(c)	1,500			1,500	
Insurance Expense			(a)	300			300	
Interest Expense	100		(d)	400			500	
Rent Expense	5,500		(b)	500			6,000	
Salaries Expense	8,000		(e)	1,000			9,000	
Totals	\$35,900	\$35,900		\$4,300		\$4,300	\$38,800	\$38,800

**b.** The general journal is as follows:

#### 592 Solutions To Exercises

General Journal						
Date	Account/Explanation	PR	Debit	Credit		
	Insurance Expense Prepaid Insurance (a) To record expiry of prepaid insurance.		300	300		
	Rent Expense Prepaid Rent (b) To record expiry of prepaid rent.		500	500		
	Depreciation Expense Accumulated Depreciation – Truck (c) To record truck depreciation.		1,500	1,500		
	Interest Expense		400	400		
	Salaries Expense		1,000	1,000		
	(f) To record expiry of unearned rent.		600	600		

#### EXERCISE 3–3

**a.** The general journal is as follows:

	General Journal					
Date	Account/Explanation	PR	Debit	Credit		
	Rent Expense Prepaid Rent (a) To adjust prepaid rent account to the proper balance.		200	200		
	Office Supplies Expense Unused Office Supplies (b) To record the ending balance of sup- plies on hand.		400	400		
	Income Taxes Expense Income Taxes Payable (c) To record income taxes for the period.		5,000	5,000		
	Unearned Commissions Commissions Earned (d) To record the proper balance in the Un-		1,000	1,000		
	earned Commissions account. Salaries Expense Salaries Payable (e) To accrue salaries for the period.		300	300		

b. Assets would be overstated by \$600 [(a): 200 + (b): 400].
Liabilities would be understated by \$4,300 [(c): 5,000 - (d): 1,000 + (e): 300].

Revenue would be understated by \$1,000 (d).

Expenses would be understated by \$5,900 [(a): 200 + (b): 400 + (c): 5,000 + (e): 300]. Equity would be overstated by \$4,900 [(a):200 + (b):400 + (c):5,000 - (d):1,000 + (e):300].

## EXERCISE 3–4

	General Journal			
Date	Account/Explanation	PR	Debit	Credit
Dec. 31	Advertising Expense Prepaid Advertising To record the expired portion of advertis-		500	500
31	ing for the period. Supplies Expense Unused Supplies To record the remaining amount of sup- plies on hand.		400	400
31	Depreciation Expense – Equipment Accumulated Depreciation – Equip- ment To record the depreciation for the period.		250	250
31	Maintenance Expense Telephone Expense Utilities Expense Commissions Expense		200 100 400 800	
	Accounts Payable To record expenses incurred but not yet paid for the period.			1,500
31	Salaries Expense Salaries Payable To record salaries accrued for the period.		700	700
31	Unearned Subscriptions Subscription Revenue To record subscriptions earned for the pe- riod.		5,000	5,000

#### EXERCISE 3–5

General Journal						
Date	Account/Explanation	PR	Debit	Credit		
Dec. 31	Depreciation Expense – Truck		1,200			
	Accumulated Depreciation – Truck			1,200		
	To record additional truck depreciation					
	for the year ( $$2,500 - 1,300$ ) ( $$10,000/4$					
	years = $$2,500/year$ ).					

Interest expense for the year should be  $12,000 \times 10\% = 1,200$ . The needed adjusting entry is:

	General Journal						
Date	Account/Explanation	PR	Debit	Credit			
Dec. 31	Interest Expense Interest Payable To record interest accrued at December 31 (\$1,200 - 1,100).		100	100			

# EXERCISE 3–7

	General Journal					
Date	Account/Explanation	PR	Debit	Credit		
	Insurance Expense Prepaid Insurance (a) To record expiry of 6 months insur-		600	600		
	ance. Supplies Expense Unused Supplies (b) To adjust supplies on hand to physical count		200	200		
	count. Telephone Expense Accounts Payable (c) To record account payable at year end.		50	50		

#### EXERCISE 3–8

1.

General Journal					
Date	Account/Explanation	PR	Debit	Credit	
	Accounts receivable		Dr		
	Revenue			Cr	

## 2.

General Journal					
Date	Account/Explanation	PR	Debit	Credit	
	Cash		Dr		
	Unearned revenue			Cr	

General Journal					
Date	Account/Explanation	PR	Debit	Credit	
	Unearned revenue		Dr		
	Revenue			Cr	

4.

General Journal					
Date	Account/Explanation	PR	Debit	Credit	
	Repairs expense		Dr		
	Accounts payable			Cr	

# 5.

General Journal					
Date	Account/Explanation	PR	Debit	Credit	
	Prepaid repairs expense		Dr		
	Cash			Cr	

# 6.

General Journal					
Date	Account/Explanation	PR	Debit	Credit	
	Repairs expense		Dr		
	Prepaid repairs expense			Cr	

## 7.

General Journal					
Date	Account/Explanation	PR	Debit	Credit	
	Salaries expense		Dr		
	Accrued salaries payable			Cr	

# 8.

General Journal					
Date	Account/Explanation	PR	Debit	Credit	
	Depreciation expense		Dr		
	Accumulated depreciation, equipment			Cr	

# EXERCISE 3–9

3.

- Last pay date was Monday, March 28, 2016, for work done until Friday, March 25, 2016. Number of remaining business days from last pay date to March 31, 2016 is 4 days. Total payroll per day: 65 employees × \$80 day = \$5,200 per day Total accrued salaries to March 31, 2016: \$5,200 per day × 4 days = \$20,800 Total payroll per week: \$5,200 × 5 working days per week = \$26,000 per week
- 2.

General Journal						
Date	Account/Explanation	PR	Debit	Credit		
Mar 31, 2016	Salaries expense		20,800			
	Accrued salaries payable			20,800		

3.

General Journal						
Date	Account/Explanation	PR	Debit	Credit		
Apr 4, 2016	Salaries expense*		5,200			
	Accrued salaries payable		20,800			
	Cash			26,000		

\* 5 days per week - 4 days accrued = 1 day not yet expensed imes \$5,200 per day = \$5,200

## EXERCISE 3–10

1. Adjusting entry for \$70,000 of revenue earned but not yet billed to the customer.

General Journal						
Date	Account/Explanation	PR	Debit	Credit		
	Accounts receivable		70,000			
	Revenue			70,000		

2. Adjusting entry for \$4,500 of salaries from the last pay date of October 14.

General Journal					
Date	Account/Explanation	PR	Debit	Credit	
	Salaries expense		4,500		
	Accrued salaries payable			4,500	

3. Adjusting entry for \$40,000 of cash received from a customer for revenue not yet earned.

General Journal					
Date	Account/Explanation	PR	Debit	Credit	
	Cash		40,000		
	Unearned revenue			40,000	

4. Adjusting entry for \$500 of utilities for October, but not yet paid.

General Journal				
Date	Account/Explanation	PR	Debit	Credit
	Utilities expense		500	
	Accounts payable			500

5. Adjusting entry for \$1,300 of cash paid to a supplier for advertising not yet published.

General Journal				
Date	Account/Explanation	PR	Debit	Credit
	Prepaid advertising expenses		1,300	
	Cash			1,300

6. Adjusting entry for October depreciation expense for equipment.

General Journal				
Date	Account/Explanation	PR	Debit	Credit
	Depreciation expense		1,000	
	Accumulated depreciation, equipment			1,000

## Self-Check Trail balance accounts:

Quertin Quick Fix Ltd. Trial Balance						
		At October 31				
		Trial Balance		ments	Adjusted T	rial Balance
	Debit	Credit	Debit	Credit	Debit	Credit
Accounts payable		\$225,000		\$ 500		\$225,500
Accounts receivable	\$325,000		\$ 70,000		\$395,000	
Accrued salaries payable		5,000		4,500		9,500
Accumulated depreciation,						
equipment	1,500			1,000		2,500
Advertising expense	1,500				1,500	
Cash	80,000		40,000	1,300	118,700	
Depreciation expense	800		1,000		1,800	
Equipment	150,000				150,000	
Land	150,000				150,000	
Maintenance service expenses	1,000				1,000	
Notes payable		210,000				210,000
Office supplies	5,000				5,000	
Prepaid expenses	15,000		1,300		16,300	
Rent expense	14,000				14,000	
Retained earnings		37,800				37,800
Salaries expense	45,000		4,500		49,500	
Service revenue		300,000		70,000		370,000
Share capital		10,000				10,000
Unearned service revenue		10,000		40,000		50,000
Utilities expense	12,000		500		12,500	
	\$799,300	\$799,300	\$117,300	\$117,300	\$915,300	\$915,300

## EXERCISE 3–11

Bernard Inc. Adjusted Trial Balance December 31, 2015		
	Debits	Credits
Prepaid advertising	\$1,000	
Supplies	750	
Equipment	21,750	
Accumulated depreciation – equipment		\$1,500
Accounts payable		13,250
Salaries payable		700
Unearned subscriptions		10,000
Share capital		8,000
Subscription revenue		5,000
Advertising expense	500	
Commissions expense	800	
Depreciation expense – equipment	250	
Maintenance expense	200	
Salaries expense	10,200	
Supplies expense	2,500	
Telephone expense	100	
Utilities expense	400	
Totals	\$38,450	\$38,450

## EXERCISE 3–12

1. Close revenue accounts to income summary account.

	General Journal					
Date	Account/Explanation	PR	Debit	Credit		
	Services revenue		276,000			
	Income summary			276,000		

2. Close expense accounts to income summary account.

	General Journal						
Date	Account/Explanation	PR	Debit	Credit			
	Income summary		110,780				
	Salaries expense			41,700			
	Insurance expense			3,700			
	Interest expense			150			
	Shop supplies expense			750			
	Advertising expense			4,050			
	Depreciation expense			2,380			
	Repairs expenses			7,800			
	Rent expense			22,500			
	Income tax expense			4,500			
	Utilities expense			23,250			

3. Close the income summary account to retained earnings.

General Journal				
Date	Account/Explanation	PR	Debit	Credit
	Income summary		165,220	
	Retained earnings			165,220

4. Close dividends to retained earnings.

General Journal				
Date	Account/Explanation	PR	Debit	Credit
	Retained earnings		5,000	
	Cash dividends			5,000

EXERCISE 3–13

	General Journal			
Date	Account/Explanation	PR	Debit	Credit
Dec. 31	Commissions Earned		20,000	
	Subscriptions Revenue		17,630	
	Income Summary			37,630
	To close revenue accounts to income sum-			
	mary.			
31	Income Summary		58,400	
	Depreciation Expense – Machinery			900
	Depreciation Expense – Warehouse			1,200
	Insurance Expense			1,800
	Interest Expense			2,365
	Salaries Expense			33,475
	Supplies Expense			15,800
	Utilities Expense			2,860
	To close expense accounts to income sum-			
	mary.			
31	Retained Earnings		20,770	
	Income Summary			20,770
	To close net loss in income summary to re-			
	tained earnings.			
31	Retained Earnings		14,000	44.000
	Dividends			14,000
	To close dividends to retained earnings.			

# Willis Inc. Post-Closing Trial Balance December 31, 2015

December 51, 2015		
	Debits	Credits
Accounts payable		\$4,400
Accounts receivable	\$3 <i>,</i> 600	
Accumulated depreciation – machinery		\$2,800
Accumulated depreciation – warehouse		8,000
Bank loan		47,600
Cash	12,000	
Interest payable		1,200
Land	15,000	
Machinery	20,000	
Retained earnings*		1,230
Salaries payable		1,970
Share capital		52,100
Supplies	2,500	
Unearned fees		800
Warehouse	67,000	
Totals	\$120,100	\$120,100

\*calculated as \$36,000 adjusted retained earnings balance +\$37,630 total revenues closed to re-

tained earnings -\$58,400 total expenses closed to retained earnings -\$14,000 dividends closed to retained earnings.

# **Chapter 4 Solutions**

### EXERCISE 4-1

**a.** The balance sheet is as follows:

# Joyes Enterprises Ltd. Balance Sheet At December 31, 2016

#### Assets

Current			
Cash		\$2,000	
Accounts Receivable		8,000	
Merchandise Inventory		19,000	
Prepaid Insurance		1,000	
Total Current Assets			\$30,000
Property, Plant, and Equipment			
Land		5 <i>,</i> 000	
Buildings	\$25 <i>,</i> 000		
<i>Less</i> : Accum. Dep'n.	1,000	24,000	
Equipment	20,000		
<i>Less</i> : Accum. Dep'n.	4,000	16,000	
Net Property, Plant, and Equipment			45,000
Total Assets			\$75,000
Liabilities			
Current Liabilities			
Bank Loan		\$5,000	
Accounts Payable		7,000	
Income Taxes Payable		3,000	
Total Current Liabilities			\$15,000
Non-current Liabilities			
Mortgage Payable			5,000
Total Liabilities			20,000
Equity			
Share Capital		48,000	
Retained Earnings		7,000	
Total Equity			55,000
Total Liabilities and Equity			\$75,000

- **b.** Current assets total \$30,000. Current liabilities total \$15,000. The company appears to have sufficient resources to meet its obligations in the next year.
- c. Total equity is \$55,000. Total liabilities equal \$20,000. The ratio is 55,000/20,000 = 2.75 to 1.

#### EXERCISE 4–2

- a. The building should likely be a non-current asset, as its useful life is generally greater than one fiscal year. Short-term investments are current assets because they are readily marketable, by definition. Unused office supplies are likely current assets, as they will usually be used in the next fiscal period. The bank loan payable is due in 2022 and therefore a non-current liability, as it will not be paid within the next fiscal year. Salaries payable is likely a current liability, as it will be paid in the next fiscal year in all likelihood. The last line on the balance sheet should read "Total Liabilities and Equity". The balance sheet lists a building account but not a land account. Sometimes a company owns a building without owning land, but it is more likely that these two assets should have been separated when they were acquired. Retained earnings should be shown in the equity section. There is no accumulated depreciation recorded for the long-lived assets and there are no income taxes payable recorded. The reasons for these omissions should be investigated.
- **b.** The balance sheet is as follows:

# Abbey Limited Balance Sheet At November 30, 2015

#### Assets

,,,,,,,,,,,,,,,,,,,,,,,,,,,,,,,,,,,,,,,		
Current		
Cash	\$1,000	
Short-term Investments	3,000	
Accounts Receivable	6,000	
Merchandise Inventory	3,000	
Unused Supplies	100	
Total Current Assets		\$13,100
Property, Plant, and Equipment		
Building*	12,000	
Equipment	1,500	
Truck	1,350	
Net Property, Plant, and Equipment		14,850
Total Assets		\$27,950
Liabilities		
Current		
Accounts Payable	\$5,600	
Notes Payable	2,000	
Salaries Payable	250	
Total Current Liabilities		\$7,850
Non-current		
Bank Loan	1,000	
Mortgage Payable	7,000	
Total Non-current Liabilities		8,000
Total Liabilities		15,850
Equity		
Share Capital	11,100	
Retained Earnings	1,000	
Total Equity		12,100
Total Liabilities and Equity		\$27,950

# \*Land may need to be separated out.

- c. Additional disclosure should be considered for:
  - depreciation rates for plant and equipment.
  - details about cost and accumulated depreciation amounts for property, plant, and equipment.

- details about debt, including interest rates, due dates, any assets securing the debt, repayment amounts and intervals, and when terms will be re-negotiated.
- details about share capital.

#### EXERCISE 4–3

3	Land used in the normal course of	5	Accrued salaries payable
	business operations		
5	Notes payable, due in four months	1	Prepaid advertising
3	Truck	8	Advertising expense
2	Land held for investment	5	Unearned revenue
4	Copyright	8	Service revenue
5	Accounts payable	1	Cash
8	Cash dividends	6	Mortgage payable, due in fifteen years
3	Building	5	Mortgage payable, due in six months
3	Furniture	7	Share capital
1	Accounts receivable, from customer sales	1	Shop supplies
4	Franchise	3	Accumulated depreciation, building
8	Utilities expense	8	Depreciation expense
5	Utilities payable	1	Office supplies

#### EXERCISE 4–4

**a.** 1. Close revenue accounts to income summary account.

General Journal							
Date	Account/Explanation	PR	Debit	Credit			
Dec 31	Revenue		35,000				
	Income summary			35,000			

2. Close expense accounts to income summary account.

General Journal							
Date	Account/Explanation	PR	Debit	Credit			
Dec 31	Income summary		16,600				
	Salaries expense			8,000			
	Insurance expense			600			
	Supplies and postage expense			3,000			
	Rent expense			3,000			
	Travel expense			1,500			
	Utilities expense			500			

3. Close the income summary account to retained earnings.

	General Journal						
Date	Account/Explanation	PR	Debit	Credit			
Dec 31	Income summary		18,400				
	Retained earnings			18,400			

4. Close dividends to retained earnings: No entry required.

b.

#### Abled Appliance Repair Ltd. Balance Sheet At December 31, 2016

Assets			Liabilities		
Cash		\$ 80,000	Accounts payable		\$ 35,000
Accounts receivable		66,000	Unearned consulting fees		10,000
Office supplies		2,000	Total current liabilities		\$ 45,000
Prepaid insurance expense		5,000			
Total current assets		153,000			
			Equity		
Property, Plant and Equipment			Share capital	\$ 1,000	
Land	\$20,000		Retained earnings	135,000*	
Office equipment	10,000		Total equity		-
Accumulated depreciation,			Total liabilities and equity		136,000
office equipment	(2,000)	28,000			
Total assets		\$181,000			\$181,000

\*Net income (35,000 - 3,000 - 8,000 - 500 - 1,500 - 600 - 3,000) = \$18,400Retained earnings (\$116,600 + 18,400) = 135,000

с.

# Abled Appliance Repair Ltd. Post-closing Trial Balance At December 31, 2016

	Debit	Credit
Cash	\$ 80,000	
Accounts receivable	66,000	
Office supplies	2,000	
Prepaid insurance expense	5,000	
Land	20,000	
Office equipment	10,000	
Accumulated depreciation, office equipment		\$ 2,000
Accounts payable		35,000
Unearned consulting fees		10,000
Share capital		1,000
Retained earnings		135,000
	\$183,000	\$183,000

## EXERCISE 4–5

Mystery Company Ltd. Balance Sheet At November 30, 2016

Assets			Liabilities		
Cash		\$150,650	Accounts payable		\$ 95,960
Accounts receivable		99,520	Accrued salaries payable		58,580
Office supplies		1,300	Current portion of long-ter	m	
Prepaid insurance expense		10,000	note payable		72,000
Prepaid rent expense		12,000	Income taxes payable		32,500
Total current assets		273,470	Interest payable		12,000
			Unearned revenue		150,000
Property, Plant and Equipment			Total current liabilities		421,040
Building	\$270,000				
Accumulated depreciation, building	(43,530)	226,470	Long-term Liabilities		
Vehicle	108,000	-	Note payable, due 2025		145,000
Accumulated depreciation, vehicle	(8 <i>,</i> 650)	99,350	Total liabilities		566,040
Total property, plant and					
equipment		325,820	Equity		
			Share capital	\$10,000*	
Intangible Assets			Retained earnings	74,850	84,850
Copyright		51,600	Total liabilities and equity		\$650,890
Total assets		\$650,890			

\* Share capital: Assets = Liabilities + Equity

Total assets	\$ 650,890
Less total liabilities	(566,040)
Less retained earnings	(74,850)
Share capital	\$ 10,000

#### **EXERCISE 4–6**

#### Hitalle Heights Corp. Statement of Changes in Equity For the Period Ended May 31, 2016

Share	Retained	Total
Capital	Earnings	Equity
\$ 640	\$192,355	\$192,995
200		200
	(2,800)	(2,800)
	47,759	47,759
\$ 840	\$237,314	\$238,154
	Capital \$ 640 200	Capital Earnings \$ 640 \$192,355 200 (2,800) 47,759

Net income (\$94,000 - 1,333 - 2,520 - 2,072 - 84 - 12,600 - 840 - 23,352 - 420 - 3,020) = \$47,759

Hitalle Heights Corp. Balance Sheet At May 31, 2016

Assets			Liabilities	
Cash		\$ 8,888	Accounts payable	\$ 13,020
Accounts receivable		59,808	Accrued salaries payable	4,872
Shop supplies		1,008	Current portion of long-term	5,200
Prepaid rent expense		7,162	note payable*	5,200
Total current assets		76,866	Income taxes payable	3,320
			Interest payable	224
			Unearned revenue	21,000
Property, Plant and Equipment			Total current liabilities	47,636
Land		58,048		
Furniture	\$ 8,400		Long-term Liabilities	
Accumulated depreciation, furniture	(1,792)	6,608	Note payable, due 2025*	11,600
Total property, plant and equipment		64,656	Total liabilities	59,236

		Equity		
Intangible Assets		Share capital	\$ 840	
Franchise	155,868	Retained earnings	237,314	238,154
Total assets	\$297,390	Total liabilities and equity		\$297,390

# **Chapter 5 Solutions**

### EXERCISE 5–1

**a.** The completed table is as follows:

	2014	2013	2012	2011
Sales	\$10,000	\$9,000	\$8,000	\$7,000
Cost of Goods Sold	7,500	6,840	6,160	5 <i>,</i> 460
Gross Profit	2,500	2,160	1,840	1,540
Gross Profit Percentage	25%	24%	23%	22%

 b. The company's gross profit percentage has increased each year from 2011 to 2014 inclusive. This means it is earning more per sales dollar each year (from 22 cents per dollar in 2011 to 25 cents per dollar in 2014). This is a favourable trend because the company is generating more gross profit to apply against operating and other expenses which hopefully results in greater net income.

#### EXERCISE 5–2

	General Journal				
Date	Account/Explanation	PR	Debit	Credit	
Jul. 6	Merchandise Inventory Accounts Payable To record purchase of inventory on ac- count.		600	600	
9	Accounts Payable Merchandise Inventory To record returns made on goods pur- chased.		200	200	
15	Accounts Payable Cash Merchandise Inventory To record payment made within discount period.		400	396 4	

#### EXERCISE 5–3

**a.** The Horne Inc. general journal is as follows:

#### 610 Solutions To Exercises

Account/Explanation	PR		
	FIV	Debit	Credit
eceivable		4,000	
			4,000
ods Sold		2,500	
andise Inventory			2,500
rns and Allowances		500	
ts Receivable			500
se Inventory		300	
Goods Sold			300
		3,430	
ounts		70	
ts Receivable			3,500
ods Sold		100	
			100
$m_{\rm m}$ sinning MI $-$ 2,500 $+$ 300 $=$ 800			
I MI balance; 800 – 700 = 100			
	Receivable ods Sold rns and Allowances its Receivable Goods Sold bunts its Receivable ods Sold andise Inventory ginning MI – 2,500 + 300 = 800 d MI balance; 800 – 700 = 100	ods Sold andise Inventory rns and Allowances its Receivable Goods Sold bunts its Receivable ods Sold andise Inventory ginning $MI - 2,500 + 300 = 800$	ods Sold2,500andise Inventory500rns and Allowances500its Receivable300Goods Sold3,430ounts70its Receivable100andise Inventory300 = 800

**b.** The Sperling Renovations Ltd. general journal is as follows:

General Journal				
Date	Account/Explanation	PR	Debit	Credit
May 5	Merchandise Inventory		4,000	
	Accounts Payable			4,000
7	Accounts Payable		500	
	Merchandise Inventory			500
15	Accounts Payable		3,500	
	Merchandise Inventory			70
	Cash			3,430
	The shrinkage adjustment recorded by			
	Horne Inc. does not impact Sperling in			
	any way therefore no adjusting entry is re-			
	quired in Sperling's records.			

# EXERCISE 5-4

	General Journal				
Date	Account/Explanation	PR	Debit	Credit	
Mar 1	Merchandise inventory Accounts payable (Purchase, terms 2/10, net 30)		25,000	25,000	
Mar 3	Accounts receivable Cost of goods sold Sales Merchandise inventory (Sale, terms 1/10, n30)		5,000 2,600	5,000 2,600	

	General Journal			
Date	Account/Explanation	PR	Debit	Credit
Mar 4	Merchandise inventory		100 200	200 100
Mar 5	Merchandise inventory		15,000	15,000
Mar 6	Merchandise inventory Cash (Freight)		200	200
Mar 7	Cash Merchandise inventory (Allowance for damaged inventory)		500	500
Mar 8	Accounts receivable Cost of goods sold Sales Merchandise inventory (Sale, terms 1.5/10, n30)		25,000 13,000	25,000 13,000
Mar 9	Delivery expense or freight-out	- - -	500	500
Mar 11	Accounts payable Merchandise inventory Cash (50% payment of Mar 1 purchase)		12,500	250 12,250
Mar 13	Cash Sales discount Accounts receivable (Collect Mar 3 sale)	- - -	4,950 50	5,000
Mar 15	Office supplies inventory Account payable (Purchase 1/10, n30)		540	540
Mar 18	No Entry			
Mar 20	Cash		6,010	6,010
Mar 25	Account payable Office supplies inventory Cash (Payment of Mar 15 purchase)		540	5.40 534.60

#### 612 Solutions To Exercises

General Journal					
Date	Account/Explanation	PR	Debit	Credit	
Mar 27	Cash		12,500		
	Cost of goods sold		5,000		
	Sales			12,500	
	Merchandise inventory			5,000	
	(Cash sale)				
Mar 31	Account payable Cash (Payment of Mar 1 balance, discount ex- pired)		12,500	12,500	

# EXERCISE 5–5

General Journal				
Date	Account/Explanation	PR	Debit	Credit
Apr 1	Merchandise inventory Cash (Cash purchase)		15,000	15,000
Apr 3	Cash Cost of goods sold Sales Merchandise inventory (Cash sale)		8,000 4,600	8,000 4,600
Apr 5	Merchandise inventory Accounts payable (Purchase, terms 1/10, n30)		10,000	10,000
Apr 7	Accounts payable Merchandise inventory (Purchase returns)		2,000	2,000
Apr 8	Accounts receivable Cost of goods sold Merchandise inventory Sales (Sale, terms 2/10, n30)		8,000 4,000	4,000 8,000
Apr 9	Delivery expense or freight-out Cash		500	500
Apr 10	Merchandise inventory Sales returns and allowances Cost of goods sold Cash (Sale return)		1,000 400	400 1,000

	General Journal				
Date	Account/Explanation	PR	Debit	Credit	
Apr 10	Sales allowance		200	200	
Apr 12	Merchandise inventory Accounts payable (Purchase, terms 1/10, n30)		22,000	22,000	
Apr 15	Accounts payable Merchandise inventory Cash ( $$10,000 - 2,000$ ) $\times$ 0.99 (Paid Apr 5 purchase)		8,000	7,920	
Apr 16	Merchandise inventory		600	600	
Apr 18	Cash Sales discount Accounts receivable (\$5,000 ÷ 0.98) (Partial payment on account)		5,000 102	5,102	
Apr 27	Accounts payable Cash (Paid account, discount forfeited)		22,000	22,000	
Apr 27	Cash Cost of goods sold Merchandise inventory Sales (Cash sale)		20,000 10,000	10,000 20,000	

# EXERCISE 5–6

**a.** The income statement is as follows:

# Smith Corp. Income Statement Year Ended June 30, 2015

Sales			\$72,000
Less: Sales returns and allowances			2,000
Net sales			\$70,000
Cost of goods sold			50,000
Gross profit			\$20,000
Operating expenses:			
Selling expenses:			
Advertising expense	\$1,500		
Commissions expense	4,000		
Delivery expense	500		
Rent expense - store	1,500		
Sales salaries expense	2,000		
Total selling expenses		\$9,500	
General and administrative expenses:			
Depreciation expense - equipment	500		
Insurance expense	1,000		
Office salaries expense	3,000		
Rent expense - office	1,000		
Total general and administrative expenses		5,500	
Total operating expenses			15,000
Income before income tax expense			5,000
Income tax expense			1,000
Net income			\$4,000

**b.** The gross profit percentage, rounded to two decimal places, is 28.57% calculated as 100  $\times$  (20,000/70,000).

EXERCISE 5-7

Inventory, opening balance	\$ 10,000	\$ 53 <i>,</i> 000	\$ 561,800	\$ 168,540	50,562
Plus: purchases	30,000	159,000	1,685,400	1,011,240	606,744
Total goods available for sale	40,000	212,000	2,247,200	1,179,780	657,306
Less: ending inventory	15,000	79,500	842,700	556,180	100,000
Cost of goods sold	25,000	132,500	1,404,500	623,600	557,306
Sales	55,000	240,000	1,600,000	900,000	700,000
Less: cost of goods sold	25,000	132,500	1,404,500	623,600	557,306
Gross profit	30,000	107,500	195,500	276,400	142,694
Less: operating expenses	12,000	63,600	275,000	250,000	145,000
Net income/(loss)	18,000	43,900	(79,500)	26,400	(2,306)
Gross profit/sales (%)	54.55%	44.79%	12.22%	30.71%	0

# EXERCISE 5–8

# a. Closing entries:

	General Journal				
Date	Account/Explanation	PR	Debit	Credit	
June 30	Sales Income Summary (to close credit balance temporary ac- counts)		72,000	72,000	
30	Income Summary		68,000	2,000 50,000 1,500 4,000 500 1,500 2,000 500 1,000 3,000 1,000 1,000	
30	counts) Income Summary Retained Earnings (to close balance in Income Summary to Retained Earnings)		4,000	4,000	
30	Retained Earnings, Dividends (to close Dividends to Retained Earnings)		2,000	2,000	

Retained Earnings						
		18,000	Beginning Balance			
Dividends	2,000	4,000	Net Income			
		20,000	Ending Balance			

**b.** The June 30, 2015 post-closing balance in Retained Earnings is \$20,000 calculated as:

### EXERCISE 5–9

	Α	В	С	D
Opening Inventory	500	184	112	750
Purchases	1,415	344	840	5,860
Transportation-In	25	6	15	10
Cost of Goods Available for Sale	1,940	534	967	6,620
Ending Inventory	340	200	135	880
Cost of Goods Sold	1,600	334	832	5,740

#### EXERCISE 5–10

Opening Inventory	375
Purchases	2,930
Less: Purchases Discounts	5
Less: Purchases Returns and Allowances	20
Transportation-In	105
Less: Ending Inventory	440
Cost of Goods Sold	2,945

## EXERCISE 5–11

**a.** The completed table is as follows:

	A	В	С	D
Sales	\$300	\$150	\$195	\$90
Opening Inventory	80	40	40	12
Purchases	240	120	150	63
Cost of Goods Available for Sale	320	160	190	75
Ending Inventory	(120)	(60)	(60)	(15)
Cost of Goods Sold	200	100	130	60
Gross Profit	\$100	\$50	\$65	\$30
Gross Profit percentage	33.33%	33.33%	33.33%	33.33%

**b.** All four companies have the same gross profit percentage of 33.33% which means each is contributing equally to operating expenses. In terms of real dollars, Company A is doing the best because its gross profit is \$100.

# **Chapter 6 Solutions**

## EXERCISE 6-1

		Purchased (Sold)					l	Balance	
				Unit				Unit	Total
Date		Units		Cost	COGS	Units		Cost	Cost
Jan. 1	<b>Opening Inventory</b>					100	×	\$1 =	\$100
7	Purchase #1	10	Х	\$2		<b>∫</b> 100	Х	1 \	
						10	Х	2 ∫	120
9	Sale #1	(80)	Х	1	(\$80)	<b>f</b> 20	Х	1 \	
						10	Х	2 ∫	40
21	Purchase #2	20	X	3		20	X	1)	
						<b>1</b> 0	Х	2	100
						20	Х	3 丿	
24	Sale #2	(20)	Х	1)					
		(10)	Х	2	(70)	10	Х	<b>3</b> =	30
		(10)	×	3				:	
	Total COGS				\$150				

		Р	urch	ased (Sol	d)		l	Balance	
				Unit				Unit	Total
Date		Units		Cost	COGS	Units		Cost	Cost
Jan. 1	<b>Opening Inventory</b>					100	Х	\$1 =	\$100
7	Purchase #1	10	Х	\$2		<b>1</b> 100	Х	1	
						10	Х	2 ∫	120
9	Sale #1	(72)	Х	1	(\$72)	<b>f</b> 28	Х	1	
		(8)	×	2	(\$16)	2	Х	2 ∫	32
21	Purchase #2	20	Х	3		28	Х	1)	
						<b>4</b> 2	Х	2	92
						20	×	3 丿	
24	Sale #2	(23)	Х	1)		( 5	Х	1)	
		{		<pre>&gt;</pre>	(74)	< 2	×	2 >=	18
		(17)	×	3		3	×	3	
	Total COGS				\$162				

## EXERCISE 6–3

Weighted Average (per unit costs must be rounded to two decimal places)

		Purchased (Sold)						Balanc	e
				Unit				Unit	Total
Date		Units		Cost		COGS	Units	Cost	Cost
Jan. 1	<b>Opening Inventory</b>						2,000	\$0.50	= \$1,000
5	Sales #1	(1,200)	$\times$	\$0.50		(\$600)	800		400
6	Purchase #1	1,000	$\times$	2.00			1,800	1.33 <sup>1</sup>	2,400
10	Purchase #2	500	$\times$	1.00			2,300	1.26 <sup>2</sup>	2,900
16	Sale #2	(2,000)	$\times$	1.26	=	(2,520)	300		380
21	Purchase #3	1,000	$\times$	2.50			1,300	2.22 <sup>3</sup>	\$2,880

<sup>1</sup>[\$400 + (1,000 × \$2)]/(800 + 1,000) = \$1.33/unit (rounded) <sup>2</sup>[\$2,400 + (500 × 1)]/(1,800 + 500) = \$1.26/unit (rounded) <sup>3</sup>[\$380 + (1,000 × 2.50)]/(300 + 1,000) = \$2.22/unit (rounded)

**a.** The entry for the January 5 sale:

	General Journal							
Date	Account/Explanation	PR	Debit	Credit				
Jan. 5	Accounts Receivable		6,000					
	Sales			6,000				
	Cost of Goods Sold		600					
	Merchandise Inventory			600				
	To record Jan. 5 sales: 1,200 units $ imes$							
	5.00/unit selling price = \$6,000.							

**b.** The entry for the January 16 sale:

General Journal						
Account/Explanation	PR	Debit	Credit			
Accounts Receivable		12,000				
Sales			12,000			
Cost of Goods Sold		2,520				
Merchandise Inventory			2,520			
To record Jan. 16 sales: 2,000 units $\times$ \$6.00/unit selling price = \$12.000.						
	Account/Explanation Accounts Receivable Sales Cost of Goods Sold Merchandise Inventory	Account/ExplanationPRAccounts Receivable	Account/ExplanationPRDebitAccounts Receivable12,000Sales2,520Cost of Goods Sold2,520Merchandise Inventory70 record Jan. 16 sales: 2,000 units ×			

c. Per the above table, there are 1,300 units on hand @ \$2.22 (rounded), for a total ending inventory cost of \$2,880. Be careful to note that the total ending inventory cost of \$2,880 is *NOT* calculated as 1,300 units × the average unit cost of \$2.22. The \$2,880 is calculated as the inventory balance of \$380 on January 16 plus the January 21 purchase of \$2,500.

### **EXERCISE 6-4**

N/E = No Effect; O = Overstated; U = Understated

	2016 Statements 2017 Statemen					tements		
			2016	2016			2017	2017
	Opening	Ending	Total	Net	Opening	Ending	Total	Net
Errors	Invent.	Invent.	Assets	Income	Invent.	Invent.	Assets	Income
1. Goods purchased in 2016 were included in the December 31, 2016 inventory, but the transaction was not recorded until early 2017.	N/E	U	U	U	U	N/E	N/E	0
2. Goods purchased in 2017 were included in December 31, 2016 inventory, and the transaction was recorded in 2016.	N/E	0	Ο	0	0	N/E	N/E	U

#### EXERCISE 6-5

a. i. Ending inventory for 2021 was understated by \$2,000. Thus, cost of goods sold should have been \$18,000 and gross profit, \$12,000. Because of this mistake, the 2022 opening inventory was also understated by \$2,000, causing cost of goods sold to be understated

by \$2,000 and gross profit overstated by \$2,000; gross profit in 2022 should have been \$15,000. There is no impact on 2023 as a result of the error.

- ii. The 2023 ending inventory was overstated by \$5,000. Thus, cost of goods sold should have been \$30,000 and gross profit, \$20,000. This error does not impact 2021 or 2022.
- **b.** For 2021, the merchandise inventory on the balance sheet was understated by \$2,000. Thus, the total assets were \$2,000 less than they should have been. For 2022, there is no effect on the balance sheet, as the error is in opening inventory. For 2023, the ending inventory in the balance sheet is overstated by \$5,000, which means that total assets were overstated by \$5,000.

## EXERCISE 6–6

- a. LCNRV on a unit-by-unit basis:  $(2 \times \$50) + (3 \times \$75) + (4 \times \$20) = \$405$ Therefore, LCNRV = \$405 on a unit-by-unit basis.
- **b.** LCNRV on a group inventory basis: Total cost of the group:  $(2 \times \$50) + (3 \times \$150) + (4 \times \$25) = \$650$  Total NRV of the group:  $(2 \times \$60) + (3 \times \$75) + (4 \times \$20) = \$425$

Therefore, LCNRV = \$425 on a group inventory basis.

## EXERCISE 6-7

(i)

(ii)

a. Estimated amount of inventory lost in the fire:

Sales Cost of Goods S	old:		\$300,000	100%
Opening Invent	ory	\$80,000		
Purchases		150,000		
Cost of Goods /	Available	230,000		
Ending Invento	ry (estimated)	(iii)		
Cost of Goods S	Sold		(ii)	65%
Gross Profit			(i)	35%
Gross Profit $= 35^{\circ}$	% of Sales			
= 35	% × \$300,000			
=\$1	05,000			
Cost of Goods Sold	= Sales - G = \$300,000 = \$195,000			

(iii) Estimated Ending Inventory = Cost of Goods Available – Total Cost of Goods Sold = \$230,000 - 195,000= \$35,000

**b.** Balton lost about \$35,000 of inventory in the fire and is claiming \$45,000. This does not appear reasonable.

### EXERCISE 6-8

a. Merchandise inventory turnover for each of the years 2022 to 2025:

	2025	2024	2023	2022	2021
Cost of Goods Sold	370,000	400,000	420,000	440,000	450 <i>,</i> 000
Merchandise Inventory	120,000	111,250	88,750	111,250	88,750
Merchandise Inventory Turnover	3.2	4	4.2	4.4	

**b.** The change in Able Corp.'s Merchandise Inventory Turnover ratio is unfavourable because inventory is being sold at a slower rate from 2022 to 2025, from 4.4 times per year in 2022 to 3.2 times per year in 2025.

# **Chapter 7 Solutions**

#### EXERCISE 7-1

General Journal					
Date	Account/Explanation	PR	Debit	Credit	
Mar. 1	Petty Cash		200		
	Cash			200	
12	Office Supplies Expense		60		
	Maintenance Expense		35		
	Miscellaneous Selling Expense		25		
	Cash			120	
18	Petty Cash		200		
	Cash			200	
25	Office Supplies Expense		75		
	Delivery Expense		30		
	Cash			105	
28	Cash		50		
	Petty Cash			50	

## EXERCISE 7–2

Ferguson Corp. Bank Reconciliation					
	At Decemb	per 31, 2016			
Cash per general ledger, Dec. 31	\$5 <i>,</i> 005	Cash per bank statement, Dec. 31 \$7,000			
Add: Note collected by bank	1,300	Add: Error Fluet Inc. cheque 200			
Interest on note	25	Outstanding deposit 700			
Less: Bank service charges	(30)	Less: Outstanding cheques (1,600)			
Adjusted Cash balance, Dec. 31 \$6,300 Adjusted Cash balance, Dec. 31					

# Adjusting entries resulting from bank reconciliation:

	General Journal					
Date	Account/Explanation	PR	Debit	Credit		
Dec. 31	Cash		1,325			
	Note Receivable			1,300		
	Interest Earned			25		
	To record the note collected by the bank.					
31	Interest and Bank Charges Expense		30			
	Cash			30		
	To record service charges from the bank.					

## OR

	General Journal						
Date	Account/Explanation	PR	Debit	Credit			
Dec. 31	Cash		1,295				
	Interest and Bank Charges Expense		30				
	Note Receivable			1,300			
	Interest Earned			25			
	To record bank service charges and note						
	collected by the bank.						

# EXERCISE 7–3

		Gladsto	one Ltd.		
		Bank Reco	onciliatio	วท	
		At March	31, 201	8	
Cash p	er general ledger, Mar. 31	\$2,531	Cash p	per bank statement, Mar. 31	\$1,500
Add:	Error cheque No. 4302	27	Add:	Outstanding deposit	1,000
	Note receivable	250		Error re. Global	250
	Interest on note	50			
Less:	Service charges – March	(20)	Less:	Outstanding cheques	(622)
	Service charges – Note	(10)			
	NSF cheque	(700)			
Adjusted Cash balance, Mar. 31 \$2,128 Adjusted Cash balance, Mar.				ted Cash balance, Mar. 31	\$2,128

# Adjusting entries:

	General Journal					
Date	Account/Explanation	PR	Debit	Credit		
Mar. 31	Cash		27			
	Office Supplies Expense			27		
	To correct ck. no. 4302					
	Cash		290			
	Interest and Bank Charges Expense		10			
	Note Receivable			250		
	Interest Earned			50		
	To record note collected by the bank.					
	Interest and Bank Charges Expense		20			
	Cash			20		
	To record service charges for March.					
	Accounts Receivable		700			
	Cash			700		
	To record NSF cheque returned.					

OR

General Journal					
Date	Account/Explanation	PR	Debit	Credit	
Mar. 31	Interest and Bank Charges Expense		30		
	Accounts Receivable		700		
	Office Supplies Expense			27	
	Note Receivable			250	
	Interest Earned			50	
	Cash			403	
	To record adjustments resulting from				
	March 31, 2018 bank rec.				

**a.** i. Entry to record the estimated uncollectible accounts at December 31, 2015:

	General Journal					
Date	Account/Explanation	PR	Debit	Credit		
	Bad Debt Expense		15,000			
	Allowance for Doubtful Accounts			15,000		
	(2% × 750,000 = 15,000)					

- ii. Allowance for Doubtful Accounts = 3,000 + 15,000 = 18,000
- **b.** i. Entry to record the estimated uncollectible accounts at December 31, 2015:

General Journal					
Date	Account/Explanation	PR	Debit	Credit	
	Bad Debt Expense		11,700		
	Allowance for Doubtful Accounts			11,700	
	$[10\% \times 147,000] = 14,700 - 3,000 =$				
	11,700				

- ii. Allowance for Doubtful Accounts = 3,000 + 11,700 = 14,700 (or 10%  $\times$  147,000)
- **c.** There is a difference in the estimates because different methods are used. The first method is based on a percentage of sales; the second on percentage of accounts receivable, a simplified balance sheet method.
- **d.** The calculation made in part (a) above better matches revenues and expenses: the revenues (sales) is directly related to the amount that is written off as bad debt expense. The calculation made in part (b) above better matches accounts receivable to allowance for doubtful accounts and thus produces a better balance sheet valuation.

## EXERCISE 7–5

- Allowance for doubtful accounts, Dec. 31, 2018\$8,000Written off in 2019(2,400)Allowance for doubtful accounts, Dec. 31, 20195,600Bad debt expense for 2019\$3,400
- **a.** Amount of bad debt expense in 2019:

Allowance for Doubtful Accounts					
<b>8,000</b> Dec. 31/18 Adj. Bal					
2019 A/R Write-Offs	2,400				
		?	Adj. Entry Dec. 31/19		
		9,000	Dec. 31/19 Adj. Bal		

**b.** Entry recorded at December 31, 2019 to account for bad debts:

General Journal				
Date	Account/Explanation	PR	Debit	Credit
Dec. 31	Bad Debt Expense		3,400	
	Allowance for Doubtful Accounts			3,400

**c.** Amount of bad debt expense in 2020:

Allowance for doubtful accounts, Dec. 31, 2019	\$ 9,000
Written off in 2020	(1,000)
Recovered in 2020	300
	8,300
Allowance for doubtful accounts, Dec. 31, 2020	(10,000)
Bad debt expense for 2020	\$ 1,700

OR

Allowar	nce for I	Doubtful A	Accounts	¥
		9,000	Dec. 31/19 Adj. Bal.	<u>,                                     </u>
2020 A/R Write-Offs	1,000	300	2020 Recovery	Recall that the
		?	Adj. Entry Dec. 31/20	ending balance
		10,000	Dec. 31/20 Adj. Bal.	in one period becomes the be- ginning balance i the next.

# **d.** Entry recorded at December 31, 2020 to account for bad debts:

General Journal				
Date Account/Explanation PR Debit Cred			Credit	
Dec. 31	Bad Debt Expense		1,700	
	Allowance for Doubtful Accounts			1,700

#### EXERCISE 7–6

Part a:

	General Journal				
Date	Account/Explanation	PR	Debit	Credit	
Mar. 1	Notes Receivable – West Corp Accounts Receivable – West Corp To record 90-day, 3% note receivable.		40,000.00	40,000.00	
31	Interest Receivable Interest Revenue (or Interest Earned) . To record accrued interest; 40,000 $\times$ 3% $\times$ 30/365.		98.63	98.63	
May 30	Cash Interest Receivable Interest Revenue (or Interest Earned) . Notes Receivable – West Corp To record collection; $40,000 \times 3\% \times 60/365 = 197.26$ .		40,295.89	98.63 197.26 40,000.00	
Jun. 15	Notes Receivable – Jill Monte Accounts Receivable – Jill Monte To record 45-day, 3% note receivable.		50,000.00	50,000.00	
Jul.30*	Cash Notes Receivable – Jill Monte Interest Revenue (or Interest Earned) . To record collection; 50,000 × 3% × 45/365.		50,184.93	50,000.00 184.93	

\*July 30 is determined by: June 30 - June 15 = 15 days + 30 days in July = 45 days.

### Part b:

	General Journal					
Date	Account/Explanation	Debit	Credit			
May 30	Notes Receivable – West Corp.*		40,295.89			
	Interest Receivable			98.63		
	Interest Revenue (or Interest Earned).			197.26		
	Notes Receivable – West Corp			40,000.00		
	To record dishonoured note; 40,000 $ imes$ 3%					
	imes 60/365 = 197.26.					

\*When a note is dishonoured, a 'new' note is recorded that includes the interest and principal to be recovered.

## EXERCISE 7–7

a. Acid test ratio

2017: (30,000 + 20,000)/(12,000 + 8,000 + 9,000) = 1.72 2018: (42,000 + 25,000)/(14,000 + 9,000 + 11,000 + 17,000) = 1.31 Accounts receivable turnover ratio 2017: 367,000/[(20,000 + 14,000)/2] = 21.592018: 375,000/[(25,000 + 20,000)/2] = 16.67

b. The change in both the acid-test and accounts receivable turnover ratios was unfavourable. Although Salzl Corp.'s acid-test is greater than one indicating that it has sufficient quick current assets to cover current liabilities as they come due, that amount decreased from 2017 to 2018. The decrease in the accounts receivable turnover indicates that Salzl Corp. Is collecting receivables at a much slower rate in 2018 than in 2017 which is unfavourable. Receivables should be collected as quickly as possible so the accounts receivable turnover ratio should be as high as possible.

# **Chapter 8 Solutions**

### EXERCISE 8-1

- f Battery purchased for truck.
- a Commission paid to real estate agent to purchase land.
- c Cost of equipment test runs.
- b Cost to remodel building.
- b or c Cost to replace manual elevator with automatic elevator.
- a Cost of sewage system.
- c Equipment assembly expenditure.
- c Expenditures for debugging new equipment and getting it ready for use.
- e Installation of air-conditioner in automobile.
- b Insurance paid during construction of building.
- a Legal fees associated with purchase of land.
- f Oil change for truck.
- a Payment for landscaping.
- a Expenditures for removal of derelict structures.
- f Repair made to building after moving in.
- f Repair of collision damage to truck.
- f Repair of torn seats in automobile.
- e Replacement of engine in automobile.
- c Special floor foundations for installation of new equipment.
- f Tires purchased for truck.
- c Transportation expenditures to bring newly purchased equipment to plant.

#### EXERCISE 8–2

General Journal				
Date	Account/Explanation	PR	Debit	Credit
	Land		75,000	
	Building		225,000	
	Cash			300,000
	Land = $100,000/$ 400,000 × $300,000$			
	= \$75,000.			
	Building = $$300,000/$400,000 \times $300,000 = $225,000.$			

### EXERCISE 8–3

- **a.** Cost = \$3,575 + \$100 + \$350 = \$4,025.
- **b.** Straight-Line Method:

Year	Straight-Line	Double-Declining Balance
1	\$755*	\$4,025 × 40%** = \$1,610
2	\$755	2,415  imes 40% = 966
3	\$755	1,449 $ imes$ 40% $=$ 580
4	\$755	869  imes 40% = 348
5	\$755	521 imes40%=208

\*\* (Rate = 2/n where n = useful life; 2/5yrs. = .40 or 40%)

Under the straight-line method, each period is assumed to receive equal benefits from the use of the asset. Under the double-declining balance method, each period is charged a diminishing amount. The straight-line method would be more appropriate if the economic benefits would be used about equally over the years. The double-declining balance method would be better to use if the economic benefits were used up more in the first few years. The DDB method is likely the better choice, given the probability of technological obsolescence of this type of asset.

#### EXERCISE 8-4

a. Straight-Line Method:

(\$240,000 - 40,000)/5 years = \$40,000 per year

\$40 <i>,</i> 000
40,000
40,000
40,000
40,000
\$200,000*

\*Maximum allowable depreciation = Cost - Residual which is \$240,000 - \$40,000 = \$200,000.

**b.** Double-Declining Balance Method:

Rate = 2/n = 2/5 = 0.40 or 40%

2019 depreciation = \$240,000 $ imes$ 40% =	\$ 96 <i>,</i> 000
2020 depreciation = ( $$240,000 - 96,000$ ) $ imes$ 40% =	57,600
2021 depreciation = ( $$240,000 - 96,000 - 57,600$ ) $\times$ 40% =	34,560
2022 depreciation $=$	11,840*
2023 depreciation $=$	0
Total depreciation $=$	\$200,000

\*Maximum allowable depreciation = 200,000 which is Cost – Residual. Therefore, although the calculation of depreciation for 2022 is:

2022 depreciation =  $($240,000 - 96,000 - 57,600 - 34,560) \times 40\% = 20,736$ 

taking this amount would exceed the maximum allowable total depreciation of \$200,000. Therefore, only \$11,840 of depreciation can be recorded in 2022. This is calculated as \$200,000 maximum allowable - \$96,000 depreciation in 2019 - \$57,600 depreciation in 2020 - \$34,560 depreciation taken in 2021 = \$11,840.

#### EXERCISE 8-5

**a.** Straight-Line Method:

(\$110,000 - 40,000)/4 years = \$17,500 per year

2019 depreciation	=	\$17,500
2020 depreciation	=	17,500
2021 depreciation	=	17,500
2022 depreciation	=	17,500
Total depreciation	=	\$70,000*

\*Maximum allowable depreciation = Cost - Residual which is \$110,000 - \$40,000 = \$70,000.

**b.** Double-Declining Balance Method:

Rate = 2/n = 2/4 = 0.50 or 50%

2019 depreciation = $110,000 \times 50\%$ =	\$55 <i>,</i> 000
2020 depreciation $=$	15,000*
2021 depreciation $=$	0
2022 depreciation $=$	0
Total depreciation $=$	\$70,000

\*Maximum allowable depreciation = 70,000 which is Cost – Residual. Therefore, although the calculation of depreciation for 2020 is:

2020 depreciation = (\$110,000 - 55,000)  $\times$  50% = \$27,500

taking this amount would exceed the maximum allowable total depreciation of \$70,000. Therefore, only \$15,000 of depreciation can be recorded in 2020. This is calculated as \$70,000 maximum allowable - \$55,000 depreciation in 2019 = \$15,000.

## **EXERCISE 8–6**

- a. i. Straight-Line Method: (\$25,000 - 5,000)/5 years = \$4,000 per year 2019 depreciation = \$4,000 × 1/2 = \$2,000 2020 depreciation = \$4,000
  - ii. Units-of-Production Method:

(\$25,000 - 5,000)/500,000 km. = \$0.04/km. 2019 depreciation = 120,000 km.  $\times$  \$0.04 = \$4,800\*

2020 depreciation = 150,000 km.  $\times$  \$0.04 = **\$6,000** 

\*The 1/2 year rule does not apply under usage methods of calculating depreciation since depreciation is based on units produced and not time.

iii. Double-Declining-Balance Method:

2/n = 2/5 = 0.40 or 40% per year 2019 depreciation = \$25,000 × 40% = \$10,000 × 1/2 yr. = \$5,000 2020 depreciation = (\$25,000 - 5,000) × 40% = \$8,000

b. i. Straight-Line Method:

(\$25,000 - 5,000)/5 years = \$4,000 per year 2019 depreciation = \$4,000 × 10/12 = **\$3,333** 2020 depreciation = **\$4,000**  ii. Units-of-Production Method:

(\$25,000 - 5,000)/500,000 km. = \$0.04/km.

2019 depreciation = 120,000 km.  $\times$  \$0.04 = **\$4,800\*** 

2020 depreciation = 150,000 km.  $\times$  \$0.04 = **\$6,000** 

\*The 1/2 year rule does not apply under usage methods of calculating depreciation since depreciation is based on units produced and not time.

iii. Double-Declining-Balance Method:

2/n = 2/5 = 0.40 or 40% per year

2019 depreciation =  $$25,000 \times 40\% = $10,000 \times 10/12 = $8,333$ 

2020 depreciation = (\$25,000 - 8,333) × 40% = \$6,667

## EXERCISE 8-7

	General Journal				
Date	Account/Explanation	PR	Debit	Credit	
	Depreciation Expense – Machinery		3,333		
	Accumulated Depreciation – Machin-			3,333	
	ery				
	To record revised depreciation at Dec.				
	31, 2021; (60,000 $-$ 0)/3 years $=$ 20,000				
	depreciation for each of 2019 and 2020;				
	(60,000 - 20,000 - 20,000 - 10,000)/(5				
	- 2) = 3,333 revised depreciation 2021				

#### **EXERCISE 8–8**

**a.** General journal entry to record depreciation for the year ended December 31, 2019:

	General Journal				
Date	Account/Explanation	PR	Debit	Credit	
	Depreciation Expense – Machinery		28,000		
	Accumulated Depreciation – Machin-			28,000	
	ery				
	To record depreciation at Dec. 31, 2019;				
	(140,000 - 0)/5 years = 28,000 deprecia-				
	tion for December 31, 2019				

**b.** General journal entry to record revised depreciation for the year ended December 31, 2020:

#### 632 Solutions To Exercises

General Journal							
Date	Account/Explanation	PR	Debit	Credit			
	Depreciation Expense – Machinery		40,500				
	Accumulated Depreciation – Machin-			40,500			
	ery						
	To record revised depreciation at Dec. 31,						
	2020; Original Machinery: (140,000 – 0)/5						
	years $=$ 28,000 depreciation; New Compo-						
	nent: $(50,000 - 0)/4$ years = 12,500 de-						
	preciation; $28,000 + 12,500 = 40,500$ to-						
	tal depreciation at December 31, 2020						

**NOTE**: Because of componentization, depreciation will likely be recorded on the machinery and the new component separately. Therefore, it is acceptable to record two journal entries instead of one.

## EXERCISE 8–9

**a.** General journal entry to record any impairment losses at December 31, 2019:

General Journal						
Date	Account/Explanation	PR	Debit	Credit		
	Impairment Loss		22,917			
	Machinery			22,917		
	To record impairment at Dec. 31, 2019;					
	(\$400,000 Cost - \$27,083 Accum. Dep.					
	= \$372,917 Carrying or Book Value) $-$					
	350,000 Recoverable Amount = $22,917$					
	Impairment Loss					

The land's recoverable amount of \$115,000 is greater than its carrying or book value of \$100,000 therefore there is no impairment.

The building's recoverable amount of \$870,000 is greater than its carrying or book value of \$855,333 (\$890,000 - \$34,667) therefore there is no impairment.

**b.** General journal entry to record depreciation for the year ended December 31, 2020:

Date Account/Explanation PR De	ebit Credit
Depreciation Expense – Building32Accumulated Depreciation – Building32To record depreciation at Dec. 31, 2020; calculated as (\$890,000 – \$250,000)/20years = \$32,000	430 22,430

# EXERCISE 8-10

- **a.** Journal entries to record the exchange on the books of:
  - i. Freeman:

	General Journal						
Date	Account/Explanation	PR	Debit	Credit			
	Equipment		200,000				
	Land			125,000 75,000			
	Gain on Disposal			75,000			
	The equipment is valued at the fair value						
	of the asset given up.						

# ii. The developer:

	General Journal						
Date	Account/Explanation	PR	Debit	Credit			
	Land		240,000				
	Equipment			325,000			
	Accumulated Depreciation – Equipment		80,000				
	Loss on Disposal		5,000				
	To record loss on disposal calculated						
	as: [\$325,000 Cost – \$80,000 Accumu-						
	lated Depreciation = $$245,000$ Carrying						
	Amount] – [\$240,000 Proceeds [fair value						
	of equipment)] = $$5,000$ .						

**b.** The developer may be speculating that the land will increase in value in the future beyond the current fair value of the equipment exchanged for the land.

#### EXERCISE 8–11

**a.** Equipment sold for \$20,000:

	General Journal				
Date	Account/Explanation	PR	Debit	Credit	
	Cash		20,000		
	Accumulated Depreciation – Equipment		40,000		
	Equipment			60,000	
	To record sale of equipment for \$20,000.				

# **b.** Equipment sold for \$30,000:

	General Journal				
Date	Account/Explanation	PR	Debit	Credit	
	Cash		30,000		
	Accumulated Depreciation		40,000		
	Equipment			60,000	
	Gain on Disposal			10,000	
	To record gain on disposal calculated as:				
	[\$60,000 Cost of Equipment — \$40,000 Ac-				
	cumulated Depreciation = \$20,000 Carry-				
	ing Amount (or net book value)] – \$30,000				
	Proceeds of Disposal = $(10,000)$ .				

**c.** Equipment sold for \$5,000:

	General Journal				
Date	Account/Explanation	PR	Debit	Credit	
	Cash		5,000		
	Accumulated Depreciation		40,000		
	Loss on Disposal		15,000		
	Equipment			60,000	
	To record loss on disposal calculated as:				
	[\$60,000 Cost of Equipment — \$40,000 Ac-				
	cumulated Depreciation = \$20,000 Carry-				
	ing Amount (or net book value)] – \$5,000				
	Proceeds of Disposal $=$ \$15,000.				

To record loss on disposal calculated as:

Cost of equipment	\$60,000
Accumulated depreciation	(40,000)
Carrying amount (or net book value)	20,000
Proceeds of disposal	(5 <i>,</i> 000)
Loss on disposal	\$15,000

#### EXERCISE 8–12

**a.** March 1, 2019 to record the purchase of the copyright:

	General Journal				
Date	Account/Explanation	PR	Debit	Credit	
	Copyright Cash To record purchase of copyright.		50,000	50,000	

**b.** December 31, 2019, Willis's year-end, to record amortization of the copyright:

	General Journal				
Date	Account/Explanation	PR	Debit	Credit	
	Amortization Expense		8,333		
	Accumulated Amortization – Copyright			8,333	
	To record amortization; 50,000/5 =				
	$10,000 \times 10/12 = 8,333.$				

**c.** October 1, 2021, Willis's sale of the copyright to a movie producer for \$100,000:

General Journal					
Date	Account/Explanation	PR	Debit	Credit	
	Cash		100,000		
	Accumulated Amortization – Copyright		25,833		
	Copyright			50,000	
	Gain on Disposal			75,833	
	To record sale of copyright at a gain; Ac-				
	cumulated amortization $=$ 8,333 for 2019				
	+ 10,000 for 2020 $+$ 7,500 for 2021 $=$				
	25,833.				

# **Chapter 9 Solutions**

Ajam Inc. Partial Balance Sheet March 31, 2019		
Current liabilities:		
Accounts payable	\$58,000	
Wages payable	102,000	
Income taxes payable	92,000	
Note payable, due November 30, 2019	64,000	
Current portion of mortgage payable	80,000	
Total current liabilities		\$396,000
Long-term liabilities:		
Note payable, due May 15, 2021	\$108,000	
Long-term portion of mortgage payable	240,000	
Total long-term liabilities		348,000
Total liabilities		\$744,000

# EXERCISE 9–2

General Journal				
Date	Account/Explanation	PR	Debit	Credit
June 7	Accounts Receivable		56,000	
	PST Payable			3,500
	GST Payable			2,500
	Service Revenue			50,000
June 27*	Cash		56,000	
	Accounts Receivable			56,000

\* The PST and GST collected on June 27 will be paid when due and recorded in a separate entry.

# EXERCISE 9–3

**a.** Entry to record the issuance of the note on July 1, 2019:

General Journal					
Date	Account/Explanation	PR	Debit	Credit	
July 1	Cash		300,000.00		
	Notes Payable			300,000.00	
	To record 45-day, 3.5% note issued July 1.				

**b.** Entry to accrue interest on July 31, 2019:

General Journal				
Date	Account/Explanation	PR	Debit	Credit
July 31	Interest Expense		863.01	
	Interest Payable			863.01
	To record accrued interest; 300,000 $ imes$			
	3.5% × 30/365.			

- **c.** August 15, 2019 (July 31 July 1 = 30 days + August 15 = 45 days)
- **d.** Entry to record the payment of the note on the due date:

General Journal						
Date	Account/Explanation	PR	Debit	Credit		
Aug. 15	Notes Payable		300,000.00			
	Interest Payable		863.01			
	Interest Expense		431.51			
	Cash			301,294.52		
	To record payment of note; 300,000 $ imes$					
	$15/365 \times 3.5\% = 431.51.$					

# EXERCISE 9–4

**a.** Entry to record the estimated warranty liability for January:

General Journal				
Date	Account/Explanation	PR	Debit	Credit
Jan. 23	Warranty ExpenseEstimated Warranty LiabilityTo record estimated warranty liability; 2% $\times$ \$82,000 = \$1,640.		1,640	1,640

**b.** Entry to record the warranty expense incurred in January:

General Journal				
Date	Account/Explanation	PR	Debit	Credit
Jan. 29	Estimated Warranty Liability		2,000	
	Merchandise Inventory			2,000
	To record replacement of furniture cov-			
	ered by warranty.			

**c.** \$380 (calculated as: \$740 + 1,640 - 2,000).

#### a.

General Journal				
Date	Account/Explanation	PR	Debit	Credit
Dec 31, 2018	Salaries Expense		2,000	
	Employment Insurance Expense		56	
	Government Pension Expense		80	
	Employee Income Taxes Payable			500
	Employment Insurance Payable			96
Government Pension Payable				160
Salaries Payable				1,380
To record unpaid salary and benefits for J.				
	Smith at December 31.			

# Calculations:

Employment Insurance Expense:  $$2,000 \times 2\% = 40 \times 1.4$  times = \$56 Government Pension Expense:  $$2,000 \times 4\% = $80$ Employment Insurance Payable: \$40 + 56 = \$96Government Pension Payable: \$80 + 80 = \$160

# b.

	General Journal				
Date	Account/Explanation	PR	Debit	Credit	
Jan 5, 2019	Salaries Payable Cash To record payment of Dec 31 salary payable to J. Smith.		1,380	1,380	
Jan 5, 2019	<ul> <li>Employee Income Taxes Payable</li> <li>Employment Insurance Payable</li> <li>Government Pension Payable</li> <li>To record payment of amounts owing at</li> <li>Dec 31 to Government of Canada for J.</li> <li>Smith.</li> </ul>		500 96 160	756	

#### **EXERCISE 9–6**

a.

General Journal				
Date	Account/Explanation	PR	Debit	Credit
Feb 15, 2018	Feb 15, 2018         Corporate Income Taxes Payable			
	Cash			500

General Journal				
Date Account/Explanation			Debit	Credit
Dec 31, 2018 Corporate Income Taxes Expense			6,000	
	Corporate Income Taxes Payable			6,000
	(\$15,000 × 40% = \$6,000)			

с.

General Journal				
Date	Account/Explanation	PR	Debit	Credit
Jan 31, 2019	Corporate Income Taxes Payable		500	
	Cash			
	To record payment of 2018 corporate in-			
	come taxes owing.			

# Calculation:

2018 expense \$	6,000
Instalments paid (11 $ imes$ \$500)	(5 <i>,</i> 500)
Owing \$	500

EXERCISE 9–7

b.

	CASE A	CASE B	CASE C
	A. Investors purchase the bonds at par	B. Investors purchase the bonds at a premium	<i>C. Investors purchase the bonds at a discount</i>
a.	The corporation receives \$100,000 cash	The corporation receives \$112,000 cash	The corporation receives \$88,000 cash
	for the bonds.	for the bonds.	for the bonds.
b.	The corporation pays \$12,000 annual	The corporation pays \$12,000 annual	The corporation pays \$12,000 annual
	interest on the \$100,000 face value of	interest on the \$100,000 face value of	interest on the \$100,000 face value of
	the bonds.	the bonds.	the bonds.
с.	The following journal entry records the	The following journal entry records the	The following journal entry records the
	sale of the bonds.	sale of the bonds.	sale of the bonds.
	Cash 100,000	Cash	Cash 88,000
	Bonds Payable 100,000	Premium on Bonds12,000	Discount on Bonds 12,000
		Bonds Payable 100,000	Bonds Payable 100,000
d.	June 30, 2017	June 30, 2017	June 30, 2017
	The interest payment is recorded as	The interest payment is recorded as	The interest payment is recorded as
	follows:	follows:	follows:
	Interest Expense 6,000	Interest Expense 6,000	Interest Expense 6,000
	Cash	Cash	Cash
		Amortization is recorded as follows:	Amortization is recorded as follows:
		Premium on Bonds 2,000	Interest Expense 2,000
		Interest Expense	Discount on Bonds 2,000
	December 31, 2017	December 31, 2017	December 31, 2017
	The interest payment is recorded as	The interest payment is recorded as	The interest payment is recorded as
	follows:	follows:	follows:
	Interest Expense 6,000	Interest Expense 6,000	Interest Expense 6,000
	Cash	Cash	Cash
		Amortization is recorded as follows:	Amortization is recorded as follows:
		Premium on Bonds 2,000	Interest Expense 2,000
		Interest Expense 2,000	Discount on Bonds 2,000

#### EXERCISE 9–8

**a.** i. The issuance of bonds:

 $\begin{aligned} \text{Cash} &= \$100,\!000 \times 94\% = \$94,\!000 \\ \text{Discount} &= \$100,\!000 - \$94,\!000 = \$6,\!000 \end{aligned}$ 

General Journal					
Date	Account/Explanation	PR	Debit	Credit	
Jan 1, 2017	Cash		94,000		
	Discount on Bonds		6,000		
	Bonds Payable			100,000	

ii. The interest payment:

General Journal					
Date	Account/Explanation	PR	Debit	Credit	
Jun 30	Interest Expense		6,000		
	Cash			6,000	

iii. The amortization of the discount:

 $\mathsf{Discount} = \$6,000 \div 3 \text{ years} \times 6 \div 12 = \$1,000$ 

General Journal					
Date	Account/Explanation	PR	Debit	Credit	
Jun 30	Interest Expense		1,000		
	Discount on Bonds			1,000	

**b.** Interest paid in cash =  $100,000 \times 12\% = 12,000$ Interest expense for 2017 = Interest + amortization for the year = 12,000 + 2,000 = 14,000

с.

# Nevada Inc. Balance Sheet At December 31, 2017

#### Liabilities

. ....

• •

Non-current*	
Bonds payable (Note X)	\$100,000
Discount on bonds	(4,000)
Carrying amount	\$ 96,000

Note X would disclose pertinent information of the bond indenture including details of the face value and unamortized bond discount. Just the carrying amount is shown on the balance sheet.

\* If it was likely that the bonds would be called on January 1, 2018, they would be classified as current liabilities. If so, details of the redemption should be disclosed in a note to the December 31, 2017 financial statements.

**d.** Retirement of the bonds:

General Journal						
Date	Account/Explanation	PR	Debit	Credit		
Dec 31, 2019	Bonds Payable		100,000			
	Cash			100,000		

#### e. Calling of the bonds:

	General Journal						
Date	Account/Explanation	PR	Debit	Credit			
Jan 1, 2019	Bonds Payable		100,000				
	Loss on Bond Retirement		6,000				
	Discount on Bonds			4,000			
	Cash			102,000			
	To record retirement of bonds.						

Calculation for bonds at 102:

Face value	\$100,000
Unamortized discount	(4,000)
Carrying amount	96,000
Cash paid	102,000
Loss on retirement	\$ (6,000)

#### EXERCISE 9–9

- **a.** Prepare the journal entries to record the following transactions:
  - i. The issuance of the bonds:

 $\mathsf{Cash} = \$200,\!000 \times 112\% = \$224,\!000$ 

General Journal						
Date	Account/Explanation	PR	Debit	Credit		
Jan 1, 2019	Cash		224,000			
	Premium on Bonds			24,000		
	Bonds Payable			200,000		

#### ii. The interest payment:

Interest =  $200,000 \times 12\% \times 6 \div 12 = 12,000$ 

	General Journal					
Date	Account/Explanation	PR	Debit	Credit		
Jun 30	Interest Expense		12,000			
	Cash			12,000		

iii. The amortization of the premium:

Premium =  $($24,000 \div 3 \text{ years}) \times 6 \div 12 = $4,000$ 

General Journal					
Date	Account/Explanation	PR	Debit	Credit	
Jun 30	Premium on Bonds		4,000		
	Interest Expense			4,000	

**b.** Interest paid in cash =  $$200,000 \times 12\% = $24,000$ 

Interest expense for 2019 = Interest – amortization for the year =  $$24,000 - ($24,000 \div 3 \text{ years})$ = \$24,000 - \$8,000= \$16,000

These amounts are different because the amortization of the premium, which reduces Interest Expense, does not require cash.

с.

# Sydney Corp. Balance Sheet At December 31, 2019

#### Liabilities

Non-current	
Bonds payable	\$200,000
Premium on bonds	16,000
Carrying amount	\$216,000

**d.** Calling of the bonds:

Cash paid =  $200,000 \times 106\% = 212,000$ 

#### 644 Solutions To Exercises

General Journal					
Date	Account/Explanation	PR	Debit	Credit	
Jan 1, 2022	Bonds Payable		200,000		
	Premium on Bonds		8,000		
	Loss on Bond Retirement		4,000		
	Cash			212,000	

To record retirement of bonds at 106 as follows:

Face value	\$200,000
Unamortized premium	(8,000)
Carrying amount	208,000
Cash paid	212,000
Loss on retirement	\$ (4,000)

#### EXERCISE 9–10

**a.** The issuance of bonds:

Interest paid from last interest payment date (\$100,000  $\times$  8%  $\times$  4  $\div$  12 May 1 to Sep 1) = \$2,667 (rounded)

General Journal					
Date	Account/Explanation	PR	Debit	Credit	
Sep 1, 2017	Cash		102,667		
	Interest payable			2,667	
	Bonds payable			100,000	

**b.** The interest payment for 2018:

General Journal					
Date	Account/Explanation	PR	Debit	Credit	
Nov 1, 2018	Interest expense		1,333		
	Interest payable		2,667		
	Cash*			4,000	
	* (\$100,000 $ imes$ 8% $ imes$ 6 $\div$ 12)				

Accrued interest at December 31, 2018:

General Journal				
Date	Account/Explanation	PR	Debit	Credit
Dec 31	Interest expenseInterest payable $($100,000 \times 8\% \times 2 \div 12)$		1,333	1,333

#### c. Bond at Maturity:

General Journal					
Date	Account/Explanation	PR	Debit	Credit	
Sep 1, 2027	Bonds Payable		100,000		
	Cash			100,000	

d.

# Harvort Inc. Balance Sheet At December 31, 2018

Liabilities		
Current		
Interest payable	\$	1,333
Non-current*		
Bonds payable (Note X)	\$1	00,000

Note X would disclose pertinent information of the bond indenture including details of the face value and unamortized bond premium or discount if any. Just the carrying amount is shown on the balance sheet.

#### EXERCISE 9–11

**a.** Prepare the journal entries to record the following transactions:

i.

General Journal				
Date	Account/Explanation	PR	Debit	Credit
Jan 1, 2021	Cash		50,000	
	Loan Payable			50,000
	To record loan from Second Capital Bank.			

ii.

General Journal						
Date	Account/Explanation	PR	Debit	Credit		
Jan 1	Equipment		48,000	48,000		

Nosculle Corp.							
	Loan Repayment Schedule						
	A B C D						
(D – B)							
Year	Beginning	(A $ imes$ 6%)	Reduction	Total	Ending		
ended	loan	Interest	of loan	loan	loan		
Dec 31	balance	expense	payable	payment	balance		
2021	\$50 <i>,</i> 000	\$3,000	\$15 <i>,</i> 705	\$18,705	\$34,295		
2022	34,295	2,058	16,647	18,705	17,648		
2023	17,648	1,057	17,648	18,705	-0-		

# Rosedale Corp.

c.

General Journal				
Date	Account/Explanation	PR	Debit	Credit
Dec 31, 2021	Interest Expense		3,000	
	Loan Payable		15,705	
	Cash			18,705
	To record loan payment to Second Capital			
	Bank.			

d.

# Rosedale Corp. Balance Sheet At December 31 2021

\$16,647
17 <i>,</i> 648

\* Current portion is the principal amount of the liability owing for one year after the reporting date. Refer to the loan schedule above.

\*\* (\$34,295 - 16,647 current portion)

#### EXERCISE 9–12

**a.** discount

- **b.** premium
- c. discount
- d. premium
- e. premium
- f. discount

#### EXERCISE 9–13

 $Cash = $100,000 \times 94\% = $94,000$ 

Discount = \$100,000 - \$94,000 = \$6,000

	General Journal					
Date	Account/Explanation	PR	Debit	Credit		
Jan. 1	Cash		94,000 6,000			
	Discount on Bonds		6,000			
	Bonds Payable			100,000		

#### EXERCISE 9–14

 $Cash = $200,000 \times 112\% = $224,000$ 

Premium = \$224,000 - \$200,000 = \$24,000

	General Journal				
Date	Account/Explanation	PR	Debit	Credit	
Jan. 1	Cash		224,000		
	Premium on Bonds			24,000	
	Bonds Payable			200,000	

#### EXERCISE 9–15

**a.** (a) Entry to record receipt of loan proceeds from the bank:

	General Journal			
Date	Account/Explanation	PR	Debit	Credit
Jan. 1	Cash		50,000	50,000

(b) Entry to record purchase of the equipment:

	General Journal			
Date	Account/Explanation	PR	Debit	Credit
Jan. 1	Equipment		48,000	
	Cash			48,000
	To record the purchase of the equipment.			

# **b.** The loan repayment schedule is as follows:

			le Corp. ient Schedule		
	A	В	С	D	Е
			(D – B)		(A – C)
Year	Beginning	(A $ imes$ 6%)	Reduction	Total	Ending
Ended	Loan	Interest	of Loan	Loan	Loan
Dec. 31	Balance	Expense	Payable	Payment	Balance
2014	\$50,000	\$3,000	\$15,705	\$18,705	\$34,295
2015	34,295	2,058	16,647	18,705	17,648
2016	17,648	1,057*	17,648	18,705	-0-
			\$50,000		

# \* Adjusted for rounding

**c.** Entry to record the first loan payment:

	General Journal			
Date	Account/Explanation	PR	Debit	Credit
Dec. 31	Interest Expense		3,000 15,705	
	Loan Payable		15,705	18,705
	To record loan payment to Second Capital			
	Bank.			

# **Chapter 10 Solutions**

# EXERCISE 10-1

**a.** The completed schedule is as follows:

#### Chapter 10 Solutions 649

	12%	Preferred	Common	
	Bonds	Shares	Shares	
Income before interest and income taxes	\$12,000,000	\$12,000,000	\$12,000,000	
Less: Interest expense	4,800,000 <sup>1</sup>	-0-	-0-	
Income before taxes	7,200,000	12,000,000	12,000,000	
Less: Income taxes at 50%	3,600,000	6,000,000	6,000,000	
Net income	3,600,000	6,000,000	6,000,000	
Less: Preferred dividends	-0-	4,000,000 <sup>2</sup>	-0-	
Net income available to common shareholders (a)	\$3,600,000	\$2,000,000	\$6,000,000	
Number of common shares outstanding (b)	200,000	200,000	400,000	
Earnings per common share (a/b)	\$18	\$10	\$15	
	$1$40,000,000 \times 12\% = $4,800,000$			
	<sup>2</sup> 400,000 × \$10	= \$4,000,000		

b. Issuing bonds is the financing option that is most advantageous to the common shareholders, all other factors being considered equal. It results in higher earnings per common share. A second advantage of issuing bonds is that it does not disrupt current shareholder control. The option to issue more shares would distribute control over a larger number of shareholders causing the control held by the present shareholders to be diluted. A third advantage of issuing bonds is that interest expense is deductible for tax purposes, while dividends are paid out of after-tax dollars. One disadvantage of issuing bonds, which may make one of the other options more advantageous, is that interest expense is fixed. Issuing bonds increases interest expense and the company must earn enough income to cover the interest expense in any given year.

#### EXERCISE 10-2

**a.** Entry to record the transaction:

	General Journal				
Date	Account/Explanation	PR	Debit	Credit	
	Land		50,000		
	Preferred Shares			50,000	
	To record the purchase of a tract of land				
	in exchange for preferred shares.				

**b.** The credit part of the transaction would be classified on the balance sheet in the equity section as part of share capital. The debit part of the transaction would be recorded as an asset in the property, plant, and equipment section.

- **a.** The average price received for each issued preferred share is \$54 (\$3,456/64).
- **b.** The average price received for each issued common share is \$2.10 (\$1,680/800).
- **c.** The total contributed capital is \$5,136 (\$3,456 + 1,680).

#### EXERCISE 10-4

**a.** Entry to record the declaration of the dividend:

	General Journal					
D	Date	Account/Explanation	PR	Debit	Credit	
Ma	ay 25	Dividends Declared		100,000		
		Dividends Payable			100,000	
		To record the declaration of the dividend.				

# **b.** Entry to record the payment of the dividend:

General Journal					
Date	Account/Explanation	PR	Debit	Credit	
June 26	Dividends Payable		100,000		
	Cash			100,000	
	To record the payment of the dividend.				

# EXERCISE 10-5

**a.** Since the preferred shareholders have cumulative shares, they must receive all dividends in arrears *and* the current dividend before the common shareholders receive any dividends.

Dividends received by preferred shareholders (1,000 shares  $\times$  \$5/share = \$5,000/year dividend entitlement):

= Dividends in arrears for one year + Dividends for current year

= \$5,000 + 5,000 = \$10,000

Common shareholders receive the balance, or 4,000 (14,000 - 10,000).

b. Preferred shareholders receive dividends before the common shareholders. Since the preferred shareholders are not cumulative shares, they receive only the current dividend or \$5,000.

Common shareholders receive the balance, or 9,000 (14,000 - 5,000).

#### EXERCISE 10-6

- a. The \$15,000 of dividends in arrears at December 31, 2019 does not appear as a liability. Although the dividends pertain to cumulative shares, no liability exists until the board of directors declares a dividend. However, disclosure of dividends in arrears would be made in a note to the financial statements.
- **b.** The company may have sufficient retained earnings but may not have sufficient cash to pay the dividends, taking into consideration other needs of the company.
- c. The amount available for dividends to the common shareholders is calculated as follows:

Amount available for all dividends (1/2 $ imes$ \$35,000)	\$17,500
Priority given to cumulative preferred shareholders	
Arrears to December, 2019	(15,000)
Preferred dividends for 2020	(5,000)
Deficiency	\$(2,500)

The \$2,500 deficiency in 2020 preferred dividends has to be paid in the future before any dividends are paid to common shareholders. There will be no dividends available for common shareholders at December 31, 2020 based on the projections.

#### EXERCISE 10–7

General Journal				
Date	Account/Explanation	PR	Debit	Credit
Apr. 1	Share Dividend Declared		15,000	
	Common Share Dividend To Be Dis-			15,000
	tributed			
	To record the declaration of the share div-			
	idend. (10,000 shares $\times$ 10% = 1,000			
	shares $\times$ \$15)			

OR

	General Journal				
Date	Account/Explanation	PR	Debit	Credit	
	Retained Earnings		15,000		
	Common Share Dividend To Be Dis-			15,000	
	tributed				
	To record the declaration of the share div-				
	idend. (10,000 shares $\times$ 10% = 1,000				
	shares $ imes$ \$15)				

#### 652 Solutions To Exercises

General Journal					
Date	Account/Explanation	PR	Debit	Credit	
Apr. 15	Common Share Dividend To Be Distributed		15,000		
	Common Shares			15,000	
	To record the distribution of the dividend.				
Jun. 1	Cash Dividends Declared		22,000		
	Dividends Payable			22,000	
	To record the declaration of the cash div-				
	idend. [(10,000 shares $+$ 1,000 shares) $ imes$				
	\$2]				

OR

General Journal							
Date	e Account/Explanation PR Debit Credi						
	Retained Earnings		22,000	22,000			

	General Journal					
Date	Account/Explanation	PR	Debit	Credit		
Jun. 30	Dividends Payable		22,000	22,000		
Dec. 31	Retained Earnings Share Dividend Declared Cash Dividend Declared To close the Dividends Declared general ledger account to the Retained Earnings account.		37,000	15,000 22,000		

# OR

If Retained Earnings was debited on April 1 (instead of Share Dividends Declared) and June 1 (instead of Cash Dividends Declared), then no closing entry is required on December 31.

# EXERCISE 10-8

- a. i. Book value per preferred share = (\$300 + 30)/300 shares = \$1.10 per share
  - ii. Book value per common share = (\$992 330)/20 shares = \$33.10 per share
- **b.** Book value per common share after split = 662/40 shares = 16.55 per share

### EXERCISE 10-9

a. No journal entry.

Authorization of share issue:

Memorandum

The company is authorized under the [name of legislation] to issue an unlimited number of common shares and 10,000, 4% preferred shares.

# **b.** Issue of 10,000 common shares:

General Journal					
Date	Account/Explanation	PR	Debit	Credit	
Jan 2, 2018	Intangible Assets		10,000		
	Common Shares			10,000	

**c.** Issue of 1,000 preferred shares:

General Journal						
Date	Account/Explanation	PR	Debit	Credit		
Jan 2, 2018	Cash		3,000			
	Preferred Shares			3,000		

# EXERCISE 10-10

Common share dividend to be issued =  $(5,000 \text{ shares} \times 10\%) \times \$10 = \$5,000$ 

	General Journal			
Date	Account/Explanation	PR	Debit	Credit
Jan 15, 2018	Retained Earnings		5,000	
	Common Share Dividend to be Issued.			5,000
Feb 15, 2018	Common Share Dividend to be Issued		5,000	
	Common Shares			5,000

#### EXERCISE 10–11

General Journal				
Date	Account/Explanation	PR	Debit	Credit
Jan 5, 2018	Cash		150	150
Jan 12	Land Buildings Machinery Common Shares To record issue of 50 common shares in exchange for assets.		50 100 100	250
Feb 28	Share Dividend Declared Common Share Dividend to be Issued. To record the share dividend: $[(10+50) \times 10\% = 6$ shares $\times$ \$7] (An entry to record net income to date could be made, but is not necessary.)		42	42
Mar 15	Common Share Dividend to be Issued Common Shares		42	42
Dec 31	Income Summary Retained Earnings To close the income summary account.		200	200
Dec 31	Cash Dividend Declared Dividends Payable To record the cash dividend declared: $[(10 + 50 + 6) \times $1]$		66	66
Dec 31	Retained Earnings		108	42 66

**b.** i.

# Blitz Power Tongs Inc. Partial Statement of Financial Position At January 31, 2018

#### Shareholders' Equity

Common shares, stated value \$6.67 per share	
Authorized–unlimited shares	
Issued and outstanding–60 shares	\$400

ii.

# Blitz Power Tongs Inc. Partial Statement of Financial Position At February 28, 2018

# Shareholders' Equity

Common shares, stated value \$6.70 per share Authorized—unlimited shares		
Issued and outstanding – 60 shares	\$400	
Common share dividend to be issued – 6 shares	42	\$442
Retained earnings*		18
Total shareholders' equity		\$460

\* (\$60 net income – 42 dividends declared)

Blitz Power Tongs Inc. Partial Statement of Financial Position At December 31, 2018

Shareholders' Equity

Common shares, stated value \$7.37 per share	
Authorized – unlimited shares	
Issued and outstanding – 60 shares	\$442
Retained earnings*	92
Total shareholders' equity	\$534

iii. \* (\$200 net income - 66 dividends declared - 42 dividends declared)

#### EXERCISE 10–12

#### a.

	10% bonds		Preferred shares		Common shares
Income before interest and income taxes	\$750,000		\$750,000		\$750,000
Less: Interest expense	150,000	*	-0-		-0-
Income before income taxes	900,000		750,000		750,000
Less: Income taxes at 30%	270,000		225,000		225,000
	630,000	•	525,000		525,000
Less: Preferred dividends	-0-		160,000	**	-0-
Net Available to common shareholders	\$630,000	•	\$365,000		\$250,000
Number of common shares outstanding	20,000		20,000		50,000
Earnings per common share	\$ 31.50		\$ 18.25		\$ 5.00

\* \$1,500,000 x 10% = \$150,000 \*\* 15,000 x \$10 = \$160,000

**b.** From a common shareholders perspective, issuing bonds is the best option, since it maximizes net income (net income is available as potential dividends) and their earnings per share ratio.

#### EXERCISE 10–13

а.

	General Journal			
Date	Account/Explanation	PR	Debit	Credit
Feb 20	Cash Dividends Declared Dividends Payable – Preferred Shares . (100,000 $\times$ \$0.50)		50,000	50,000
Mar 1	Dividends Payable – Preferred Shares Cash		50,000	50,000
Apr 15	Cash Dividends Declared Dividends Payable – Common Shares . (1,250,000 $\times$ \$0.60)		750,000	750,000
Jun 10	Dividends Payable – Common Shares Cash		750,000	750,000
Aug 1	Cash		250,000	250,000
Dec 31	Cash Dividends – preferred shares <sup>1</sup> Cash dividends – common shares Cash (\$425,000 – \$50,000 preferred dividends*) = \$375,000 to common shareholders		50,000 375,000	425,000

\* Remaining cumulative dividends on preferred shares not yet declared for the current fiscal year; 100,000 shares  $\times$  (\$1.00 - \$.50 declared Feb 20) = \$50,000 to be allocated to preferred class before any allocation to common shareholders.

b.

<sup>1</sup>No preferred share dividends were declared on Dec. 15, but these are cumulative and only 50% was paid in the current fiscal year.

# Belfast Steel Ltd. Statement of Changes in Equity For the Year Ended December 31, 2019 ('000s)

	Common shares	Preferred shares		Retained Earnings		Total equity
Balance at Jan 1, 2019	\$ 25,000	\$	1,000	\$	4,000	\$30,000
Common shares Issued	250					250
Net income					500	500
Dividends						
Preferred					(100)*	(100)
Common				(1,	,125)**	(1,125)
Balance at Dec 31, 2019	\$ 25 <i>,</i> 250	\$	1,000	\$	3,275	\$29,525

* Feb 20 dividends	\$ 50,000
Dec 31 cumulative dividends allocated	50,000
Total	\$ 100,000
	<u> </u>
** Apr 15 dividends	\$ 750,000
Dec 31 dividends	375,000
Total	\$1,125,000

# EXERCISE 10-14

а.

	General Journal			
Date	Account/Explanation	PR	Debit	Credit
Jan 15	Organization Expenses Common Shares Issued common shares to promoters.		15,000	15,000
Feb 20	Cash Common Shares Issued common shares for cash: 15,000 shares × \$6/share		90,000	90,000
Mar 7	Cash		90,000	90,000
Apr 9	Land Building Common Shares Issued common shares in exchange for land and building.		300,000 120,000	420,000
May 1	Cash Preferred Shares Issued preferred shares: 3,500 × 18		63,000	63,000
May 15	Cash dividends* – preferred (4,500 +		16,000	
	3,500 × \$2) Cash dividends* – common (\$50,000 – 16,000) Cash		34,000	50,000
Jun 5	Cash		112,000	112,000
Jul 15	Cash Preferred Shares Common Shares Issued preferred and common shares: $2,000 \times 17.50 = 132,000; 20,000 \times 7.50 =$ 150,000		185,000	35,000 150,000
Dec 31	Retained Earnings		25,000	25,000
Dec 31	Retained Earnings Cash dividends Closed the temporary dividends account to Retained Earnings.		50,000	50,000

\* Debit dividends directly to retained earnings is also acceptable.

b.

# Bray Co. Equity Section of the Balance Sheet December 31, 2011

Contributed Capital:		
Preferred Shares, \$2.00; 10,000 shares authorized;		
10,000 shares issued and outstanding	\$	188,000*
Common Shares		
unlimited shares authorized;		
114,000 shares issued and outstanding	7	87 <i>,</i> 000**
Total contributed capital	\$	471,000
Deficit***		75,000
Total equity	\$	396,000

# Calculations:

* Prefer	red Shares:	Shares	Dollars
Mar 7	Issued 4,500 shares	4,500	\$ 90,000
May 1	Issued 3,500 shares	3,500	63,000
Jul 15	Issued 2,000 shares	2,000	35,000
	Totals	10,000	\$188,000
** Com	mon Shares:		
Jan 15	Issued 3,000 shares	3,000	\$ 15,000
Feb 20	Issued 15,000 shares	15,000	90,000
Apr 9	Issued 60,000 shares	60,000	420,000
Jun 5	Issued 16,000 shares	16,000	112,000
Jul 15	Issued 20,000 shares	20,000	150,000
	Totals	114,000	\$787,000

\*\*\* Retained earnings/(deficit): \$25,000 deficit – dividends declared \$50,000 = \$75,000 deficit balance

#### EXERCISE 10–15

General Journal				
Date	Account/Explanation	PR	Debit	Credit
Jan 4	Cash Common shares Issued 15,000 common shares at \$11.		165,000	165,000
Jan 8	Cash Dividends or Retained Earnings Preferred Dividend Payable Common Dividend Payable Declared dividend on preferred shares: $(10,000 \times $1.50 \times 3 \text{ years})$ and common shares (57,500 - 45,000)		57,500	45,000 12,500
Jan 31	Preferred Dividend Payable Common Dividend Payable Cash Paid cash dividends.		45,000 12,500	57,500
Jul 1	Cash Preferred Shares Issued preferred shares.		77,500	77,500
Aug 7	Cash Dividends or Retained Earnings Common Dividend Payable Declared dividend on common shares: $($1.00 \times 40,000)$		40,000	40,000
Aug 31	Common Dividend Payable Cash Paid cash dividends declared.		40,000	40,000

b.

#### Carman Corp. Statement of Changes in Equity For Year Ended December 31, 2017

	Preferred	Common	Retained	Total
	Shares	Shares	Earnings	Equity
Balance, January 1	\$150,000	\$250,000	\$250,000	\$650,000
Issuance of shares	77,500	165,000		242,500
Net income (loss)**			(50,000)	(50,000)
Dividends*			(97,500)	(97,500)
Balance, December 31	\$227,500	\$415,000	\$102,500	\$745,000

\* (\$57,500 + 40,000)

\*\* (\$102,500 - 250,000 + 97,500) = (50,000) loss

# Carman Corp. Equity Section of the Balance Sheet December 31, 2017

Contributed Capital:

Preferred shares, \$1.50 cumulative, unlimited shares authorized,	
15,000 shares issued and outstanding	\$227,500
Common shares, unlimited shares authorized	
40,000 shares issued and outstanding	415,000
Total contributed capital	\$642,500
Retained earnings	102,500
Total equity	\$745,000

Calculations:

Prefer	red Shares:	Shares	Dollars
Jan 1	Opening balance	10,000	\$150,000
Jul 1	Issued 5,000 shares (\$77,500 ÷ \$15.50)	5,000	77,500
	Totals	15,000	\$227,500
Comm	ion Shares:		
Jan 1	Opening balance	25,000	\$250 <i>,</i> 000
Jan 4	Issued 15,000 shares	15,000	\$165,000
	Totals	40,000	\$415,000

# d.

2016:

Book value per preferred share =  $\frac{\text{Paid-in capital for preferred shares} + \text{dividends in arrears}}{\text{Number of preferred shares outstanding}}$  $= \frac{\$150,000 + 30,000*}{10,000}$ = \$18,00 per share

\* (\$1.50  $\times$  10,000 shares  $\times$  2 years)

2017:

Book value per preferred share 
$$=\frac{\$227,500+0}{15,000}=\$15.17$$

2016:

```
Book value
per common share = \frac{\frac{\text{Shares paid-in capital}}{\text{Number of common shares outstanding}}}{\frac{\frac{1}{25,000}}{\frac{1}{25,000}}}= \frac{18,80 \text{ per share}}{100000}
```

2017:

Book value per common share  $=\frac{\$745,000 - 227,500}{40,000} = \$12.94$ 

# **Chapter 11 Solutions**

#### EXERCISE 11–1

F	A payment of \$5,000 was made on a bank loan.
0	Depreciation expense for equipment was \$1,000.
F	\$10,000 of share capital was issued for cash.
F	Cash dividends of \$2,500 were declared and paid to shareholders.
NC	Bonds were issued in exchange for equipment costing \$7,000.
I	Land was purchased for \$25,000 cash.
0	\$750 of accrued salaries was paid.
0	\$10,000 of accounts receivable was collected.
NC & I	A building was purchased for \$80,000: \$30,000 was paid in cash
	and the rest was borrowed.
I.	A long-term investment in shares of another company was sold
	for \$50,000 cash.
0&1	Equipment was sold for \$6,000. The related accumulation
	depreciation was \$3,000 with an original cost of \$10,000.
0	\$1,200 was paid for a 12-month insurance policy in effect next
	year.
0	A patent was amortized for \$500.
F	Bonds were issued for \$50,000 cash.

#### EXERCISE 11-2

**a.** The reconstructed entry to record the sale of the machinery:

#### 664 Solutions To Exercises

	General Journal			
Date	Account/Explanation	PR	Debit	Credit
	Accumulated Depreciation		?	
	Cash		?	
	Loss on Sale of Machinery (given)		3	
	Machinery (given)			20

Accumulated Depreciation				
		42	Dec. 31, Year 4 bal.	
Debit regarding sale	? = 12	25	Dep. Expense, Year 5	
		55	Dec. 31, Year 5 bal.	

Therefore, the debit to cash in the journal entry must be 5 (20-12-3).

**b.** The reconstructed entry to record the purchase of machinery:

	General Journal					
Date	Account/Explanation	PR	Debit	Credit		
	Machinery Cash		?	?		

Machinery						
Dec. 31, Year 4 bal.	138					
Debit regarding purch.	? = 7	20	Credit regarding sale			
Dec. 31, Year 5 bal.	125					

Therefore, the debit to Machinery and credit to Cash in the entry must be 7 (138-20-125).

**c.** The reconstructed entry to record the declaration of dividends:

	General Journal					
Date	Account/Explanation	PR	Debit	Credit		
	Dividends or Retained Earnings		?			
	Dividends Payable			?		

Retained Earnings						
		81	Dec. 31, Year 4 bal.			
Year 5 Net loss	2					
Year 5 Div. Declared	? = 35					
		44	Dec. 31, Year 5 bal.			

Therefore, the debit to Dividends or Retained Earnings is 35 and credit to Dividends Payable 35 (81-2-44).

**d.** The reconstructed entry to record the payment of dividends:

	General Journal					
Date	Account/Explanation	PR	Debit	Credit		
	Dividends Payable		?			
	Cash			?		

Dividends Payable						
5Dec. 31, Year 4 balDiv. Paid Year 5? = 3935Div. Declared Year 5						
Div. Paid Year 5	? = 39	35	Div. Declared Year 5			
		1	Dec. 31, Year 5 bal.			

Therefore, the debit to Dividends Payable is 39 and the credit to Cash 39 (5+35-1).

Calculations:					
		nce DOs)	Cha	nge	Explanation of Change
	Year 5	Year 4			
Account	Dr. (Cr.)	Dr. (Cr.)	Dr.	Cr.	
Cash	40	22	18		
Accounts receivable	34	39		5	Decrease in accounts receivable
Merchandise inventory	150	146	4		Increase in merchandise inventory
Prepaid expenses	3	2	1		Increase in prepaids
Machinery	125	138	7	20	Purchase in machinery for cash of 7; Sold ma-
					chinery
					for cash of 5; Loss on sale 3
Accumulated dep.	-55	-42	12	25	Depreciation expense 25
Accounts payable	-29	-31	2		Decrease in accounts payable
Dividends payable	-1	-5	39	35	Paid dividends of 39
Bonds payable	-15	-38	23		Paid bonds 23
Common shares	-208	-150		58	Issued common shares 58
			<b>/</b> 2		Net loss 2
Retained earnings	-44	-81	35		
Total			125	143	
Change in cash			18		Net increase in cash of 18

e. The statement of cash flows is as follows:

Larriet Inc.		
Statement of Cash Flows		
Year Ended December 31, Year 5		
Cash flows from operating activities:		
Net loss	\$(2)	
Adjustments to reconcile net loss		
to cash provided by operating activities:		
Decrease in accounts receivable	5	
Increase in merchandise inventory	(4)	
Increase in prepaids	(1)	
Decrease in accounts payable	(2)	
Depreciation expense	25	
Loss on sale of machinery	3	
Net cash inflow from operating activities		\$24
Cash flows from investing activities:		
Purchase of machinery	\$(7)	
Sale of machinery	5	
Net cash outflow from investing activities		(2)
Cash flows from financing activities:		
Issued common shares	\$58	
Paid bonds	(23)	
Paid dividends	(39)	
Net cash outflow from financing activities		(4)
Net increase in cash		\$18
Cash at beginning of year		22
Cash at end of year		\$40

# EXERCISE 11-3

a.

# Glacier Corporation Statement of Cash Flows For the Year Ended December 31, 2019

Operating activities		
Net income		\$ 14
Items not affecting cash flow		
Depreciation expense		6
Gain on sale of equipment (note 2)		(1)
Loss on sale of land (note 1)		4
Net changes in non-cash working capital:		
Accounts receivable, inventory and accounts payable ( $\$4-8-4$ )		(8)
Cash flow from operating activities		15
Investing activities		
Proceeds from sale of equipment (note 2)	\$6	
Proceeds from sale of land	10	
Purchase of property, plant, and equipment	(41)	
Cash flow used by investing activities		(25)
Financing activities		
Proceeds from borrowings	8	
Common shares issued	10	
Payment of dividends	(6)	
Cash flow from financing activities		12
Net increase in cash		2
Cash at beginning of year		8
Cash at end of year		\$ 10

# Note 1: The journal entry to record the sale of the land would be:

	General Journal					
Date	Account/Explanation	PR	Debit	Credit		
	Cash		10			
	Loss on Disposal		4			
	Land			14		

# Note 2:

Cost of equipment sold (given)	\$ <b>7</b>
Accumulated depreciation (derived)	(2)
Carrying amount (given)	5
Cash proceeds (derived)	(6)
Gain on sale (per income statement)	\$ 1

**b.** Cash flow from operating activities is almost identical to net income (\$15 vs \$14). The company appears to be embarking on a re-capitalization project, selling equipment and investing

in new property, plant, and equipment. Most of this (\$8 + 10) has been financed by issuing debt and common shares. Opening and ending cash balances are almost identical (\$8 vs \$10).

#### EXERCISE 11–4

а.

# Lelei Ltd. Statement of Cash Flows For the Year Ended December 31, 2019 (\$000s)

Operating activities		
Income from operations(225 $-$ 44 $-$ 100 $-$ 28 $-$ 10 $+$ 15)		\$58
Items not affecting cash flow		
Depreciation expense	44	
Gain on sale of patent	(15)	
Net changes in non-cash working capital:		
Increase in accounts receivable	(100)	
Increase in inventory	(60)	
Increase in prepaid rent	(10)	
Increase in accounts payable	50	
Increase in income taxes payable	8	(83)
Cash flow used by operating activities		(25)
Investing activities		
Proceeds from sale of patent	\$45	
Purchase of equipment	(120)	
Purchase of patent	(30)	
Cash flow used by investing activities		(105)
Financing activities		
Proceeds from non-current borrowings	100	
Common shares issued (140 – 40 non-cash)	100	
Repayment of non-current borrowings (100 $-$ 80)	(20)	
Dividends (20 $-$ 10 dividend payable)	(10)	
Cash flow from financing activities		170
Net increase in cash		40
Cash at beginning of year		-0-
Cash at end of year		\$ 40
		<del></del>

**b.** The statement of cash flows shows that the company used debt and equity to finance its operations, purchase equipment, and pay dividends. The company generated more cash

than it used (\$40), from solely its financing activities. The cash flow used by operating activities (\$25) is a concern, but on the other hand, this may be acceptable in the first year of operations.

#### EXERCISE 11-5

a.

## ZZ Corp. Statement of Cash Flows For the Year Ended December 31, 2019

Operating activities		
Income from operations		\$ 40,000
Items not affecting cash flow:		
Depreciation expense	27,000	
Loss on sale of equipment	11,000	
Gain on sale of land	(4,000)	
Net changes in non-cash working capital:		
Income taxes paid	(4,000)	
Increase in accounts receivable	(10,000)	
Decrease in inventory	4,000	
Decrease in prepaid expenses	2,000	
Decrease in accounts payable	(2,000)	24,000
Cash flow used by operating activities		64,000
Investing activities		
Proceeds from sale of land	\$ 26,000	
Proceeds from sale of equipment	15,000	
Building addition	(60,000)	
Purchase of equipment	(15,000)	
Cash flow used by investing activities		(34,000)
Financing activities		
Payment of dividends	(20,000)	
Cash flow from financing activities		(20,000)
Net increase in cash		10,000
Cash at beginning of year		30,000
Cash at end of year		\$ 40,000

b. ZZ Corp. has generated cash inflow of \$64,000 from operating activities, which is good. The company is advised to watch its management of accounts receivable as it has increased from \$30,000 to \$40,000 or 33% in one year. Management needs to ensure that it is collecting

the accounts receivable as efficiently as possible. In terms of investing activities, it has sold land and equipment, but overall there has been a cash outflow of \$34,000 because of the purchase of new equipment and the building addition. The company was able to pay its shareholders dividends of \$20,000. Overall, the company added \$10,000 more cash to its cash balance at the end of the year.

#### EXERCISE 11-6

a.

## Egglestone Vibe Inc. Statement of Cash Flows For the Year Ended December 31, 2016

Cash flows from operating activities		
Net income		\$ 24,700
Items not affecting cash flow:		
Depreciation expense	\$  55,900	
Loss on sale of equipment (Note 1)	10,100	
Gain on sale of land (Note 2)	(38,200)	
Impairment loss – goodwill	63,700	
Net changes in non-cash working capital:		
Increase in accounts receivable	(36,400)	
Increase in inventory	(67,600)	
Decrease in accounts payable	(28,200)	(40,700)
Net cash used by operating activities		(16,000)
Cash flows from investing activities		
Proceeds from sale of equipment	27,300	
Purchase of land	(62,400)	
Proceeds from sale of land	150,000	
Net cash provided by investing activities		114,900
Cash flows used by financing activities		
Payment of cash dividends (Note 3)	(89,900)	
Issuance of notes payable	10,500	
Net cash used by financing activities		(79,400)
Net increase in cash		19,500
Cash at beginning of year		146,900
Cash at end of year		\$166,400

\_\_\_\_\_

#### Notes:

1. \$27,300 - (\$53,000 - \$15,600)

- 2. \$150,000 \$111,800
- 3. \$430,000 + 24,700 net income 386,900 = 67,800 dividends declared \$41,600 + 67,800 19,500 = \$89,900
- b. Negative cash flows from operating activities may signal trouble ahead with regard to Egglestone's daily operations. Current assets such as accounts receivable, inventory, and accounts payable all increased the cash outflows over the year. The only positive cash flows was from the investing activities. Specifically, proceeds from the sale of equipment and land were used to fund operating and pay dividends. This may be cause for concern if the assets sold were actually still being used to earn revenues and generate net income. Shareholders did receive cash dividends, but was that appropriate, given the net cash outflows from operations? All this increases the pressure on the company to find ways to improve its profitability as well as its management of receivables, payables, and inventory.

EXERCISE 11-7

## Neuton Ltd. Statement of Cash Flows For Year Ended June 30, 2016

Cash flows from operating activities:		
Net income	\$ 44,380	
Items not affecting cash flow:		
Depreciation expense	58,600	
Net changes in non-cash working capital:		
Increase in accounts receivable	(18,000)	
Decrease in merchandise inventory	30,000	
Increase in prepaid expenses	(200)	
Decrease in accounts payable	(26,000)	
Decrease in wages payable	(9,000)	
Decrease in income taxes payable	(1,200)	
Gain on sale of equipment	(2,000)	
Net cash inflow from operating activities		\$ 76,580
Cash flows from investing activities:		
Cash received from sale of old equipment (Note 1)	\$ 10,000	
Cash paid for new equipment	(58,600)	
Net cash outflow from investing activities	(00)000)	(48,600)
Net cash outliow non investing activities		(40,000)
Cash flows from financing activities:		
Cash received from issuance of common shares	\$ 50,000	
Cash paid to retire notes payable	(30,000)	
Cash paid for dividends (Note 2)	(27,180)	
Net cash outflow from financing activities		(7,180)
Net increase in cash		\$ 20,800
Cash balance at beginning of year		35,000
Cash balance at end of year		\$ 55,800

## Note 1:

Cash Proceeds from Sale of Equipment:	
Cost of equipment sold	\$ 48,600
Accumulated depreciation of equipment sold (see below)	(40,600)
Book value of equipment sold	8,000
Gain on sale of equipment	2,000
Cash receipt from sale of equipment	\$ 10,000

Equipment					Accum. Depreciation, Equipment			
Bal 30/6/15	120,000			-			10,000	Bal 30/6/15
Purchase	58,600	48,600	Sale		Sale	40,600	58,600	Deprec. Exp
Bal 30/6/16	130,000			-			28,000	Bal 30/6/16

Note 2: Opening retained earnings + net income – dividends declared = Closing retained earnings \$7,400 + 44,380 - dividends = 24,600Dividends = 24,600 - 7,400 - 44,380 = 27,180

#### EXERCISE 11-8

### Yucotin Corp. Statement of Cash Flows For Year Ended December 31, 2016

Cash flows from operating activities:		
Net income	\$ 134,000	
Items not affecting cash flow:		
Depreciation	36,000	
Net changes in non-cash working capital:		
Increase in accounts receivable	(8,000)	
Increase in inventory	(145,000)	
Decrease in accounts payable	(18,000)	
Increase in income taxes payable	2,000	
Net cash inflow from operating activities		\$ 1,000
Cash flows from investing activities:		
Equipment purchase		(24,000)
Cash flows from financing activities:		
Common shares issued	\$ 40,000	
Dividends	(37,000)	
Net cash outflow from financing activities		(3,000)
Net increase in cash		\$(20,000)
Cash, beginning balance		268,000
Cash, ending balance		\$248,000

#### EXERCISE 11-9

a. Opening retained earnings + net income – dividends declared = closing retained earnings Dividends declared = 115,200 - 68,800 - 86,400 = \$40,000 Cash dividends paid = opening dividends payable+dividends declared-closing dividends payable Cash dividends paid =  $500 + 40,000 - 1,000 = \frac{$39,500}{1000}$ 

#### b.

## Tubric Corp. Statement of Cash Flows For Year Ended December 31, 2016

Cash flows from operating activities:		
Net income	\$ 86,400	
Items not affecting cash flow:		
Depreciation expense	34,400	
Loss on sale of equipment	3,200	
Gain on sale of long-term investment	(9,600)	
Net changes in non-cash working capital:		
Increase in accounts receivable	(42,400)	
Increase in inventory	(25,600)	
Decrease in accounts payable	(14,900)	
Net cash inflow from operating activities		\$ 31,500
Cash flows from investing activities:		
Proceeds from sale of long-term investment	\$ 24,000	
Proceeds from sale of equipment	5,600	
Purchase of equipment	(16,000)	
Net cash inflow from investing activities		13,600
Cash flows from financing activities:		
Issuance of bonds payable	\$ 20,000	
Payment of dividend (from part a above)	(39,500)	
Net cash outflow from financing activities		(19,500)
Net increase in cash and cash equivalents		\$ 25,600
Cash and cash equivalents, January 1, 2016		28,800
Cash and cash equivalents, December 31, 2016		\$ 54,400

#### EXERCISE 11–10

	Bal	orrow Ltd. ance Sheet	
		cember 31, 201	
	2015	2014	Total W/C accounts except Cash*
			Net Change
Current assets			
Cash	\$ 152,975	\$ 86,000	
Accounts receivable (net)	321,640	239,080	)
Inventory	801,410	855,700	1,160,890 1,124,880 (36,010)
Prepaid insurance expenses	37,840	30,100	)
Equipment	2,564,950	2,156,450	
Accumulated depreciation,			
equipment	(625,220)	(524,600)	
Total assets	\$3,253,595	\$2,842,730	
Current liabilities			
Accounts payable	\$ 478,900	\$   494,500	
Salaries and wages payable	312,300	309,600	897,410 901,280 (3,870)
Accrued interest payable	106,210	97,180	)
Bonds payable, due July 31,			
2023	322,500	430,000	
Common shares	1,509,300	1,204,000	
Retained earnings	524,385	307,450	
Total liabilities and			
shareholders' equity	\$3,253,595	2,842,730	Net change (39,880)
			<ul> <li>* exclude current portion of long-term debt as this account is not a working capital account</li> </ul>

Inco	Rorrow Ltd. ome Statement nded December 31	1 2015				
Sales	\$ 5,258,246	1, 2015				
	\$ 3,236,240					
Expenses	2 150 190					
Cost of goods sold	3,150,180					
Salaries and benefits expense	754,186					
Depreciation expense	100,620					
Interest expense	258,129					
Insurance expense	95,976					
Income tax expense	253,098					
	4,612,189					
Net income	\$ 646,057					
	Rorrow Ltd.					
-	ct Method Worksh	oot				
SCF – Direc			nanges to			
			-		Net	
			Norking	<b>C</b> .		
			Capital		ash Flow	
	I/S Accounts		accounts		n (Out)	
Cash received from sales	\$ 5,258,246	\$	(82,560)	Ş :	5,175,686	
Cash paid for goods and services	(3,150,180)		54,290			
	(95,976)		(7,740)	10		
			(15,600)	-	,215,206)	
Cash paid to or on behalf of employees	(754,186)		2,700		(751,486)	
Cash paid for interest	(258,129)		9,030		(249,099)	
Cash paid for income taxes	(253,098)				(253,098)	
Memo items:						
Depreciation expense	(100,620)					
Net cash flows from operating activities	\$ 646,057	\$	(39,880)	\$	706,797	
	↑		amount ances to			
		net	change			
			he balance			
 			et shown			
		abo				

b.

## Rorrow Ltd. Statement of Cash Flows – Operating Activities For the Year Ended December 31, 2015

Cash flows from operating activities	
Cash received from sales	\$5,175,686
Cash paid for goods and services	3,215,206
Cash paid to or on behalf of employees	751,486
Cash paid for interest	249,099
Cash paid for income taxes	253,098
Net cash flows from operating activities	\$ 706,797

#### EXERCISE 11–11

## **a.** Worksheet for operating activities, direct method:

Operatin	g Activities		
	Income	Changes to	Net
	Statement	Working Capital	Cash Flow
	Accounts	Accounts	
Cash received from sales	225,000	(100,000)	125,000
Cash paid for goods and services	(100,000)	(60,000)	
	(28,000)	(10,000)	
		50,000	(148,000)
Cash paid to employees	N/A		N/A
Cash received for interest income	N/A		N/A
Cash paid for interest	N/A		N/A
Cash paid for income taxes	(10,000)	8,000	(2,000)
Memo Items:			
Depreciation expense	(44,000)		
Gain on sale of buildings	15,000		
Dividend payable – financing activity therefore not a W/C account;		10,000	
Net cash flows from operating activities	58,000	(102,000)	(25,000)

# Lelie Ltd.

Note: Dividend payable and current portion of long-term debt are two accounts classified as a current liability for reporting purposes, but they are not sources of working capital because they relate to financing activities.

Lelei Ltd.
Statement of Cash Flows
For the Year Ended December 31, 2019
(\$000s)

Operating activities		
Cash received from sales	\$ 125	
Cash paid to supplier for goods and services	(148)	
Cash paid for income taxes	(2)	
Cash flow used by operating activities		\$ (25)
Investing activities		
Proceeds from sale of patent	\$45	
Purchase of equipment	(120)	
Purchase of patent	(30)	
Cash flow used by investing activities		(105)
Financing activities		
Proceeds from non-current borrowings	100	
Common shares issued (140 $-$ 40 non-cash)	100	
Repayment of non-current borrowings (100 $-$ 80)	(20)	
Dividends (20 $-$ 10 dividend payable)	(10)	
Cash flow from financing activities		170
Net increase in cash		40
Cash at beginning of year		-0-
Cash at end of year		\$ 40

NOTE: To see solution details for the Investing and Financing activities, refer to the Exercise 11-4 solution from the main chapter solutions.

b. The statement of cash flows shows that the company used debt and equity to finance its operations, purchase equipment, and pay dividends. The company generated more cash than it used (\$40), from solely its financing activities. The cash flow used by operating activities (\$25) is a concern, but on the other hand, this may be acceptable in the first year of operations.

#### EXERCISE 11–12

Worksheet for operating activities, direct method:

#### Nueton Ltd. Operating Activities

	Income	Changes to	Net Cash
	Statement	Working Capital	Flow In/(Out)
	Accounts	Accounts	
Cash received from sales	500,000	(18,000)	482,000
Cash paid for goods and services	(300,000)	30,000	
	(45,000)*	30,000	
		(26,000)	(341,200)
Cash paid to employees	(30,000)	(9,000)	(39,000)
Cash received for interest income	N/A		N/A
Cash paid for interest	(5,000)*		(5,000)
Cash paid for income taxes	(19,200)	(1,200)	(20,220)
<i>Memo Items:</i> Depreciation expense Gain on sale of land* Net cash flows from operating activiti	(58,600) 2,000 es 44,380	(24,400)	(76,580)
Not each flows from operating activiti	es <u>44</u> 380	(24 400)	(76 580)

\* Other expenses are separated into \$30,000 for salaries, \$5,000 for interest expense and \$45,000 for goods and services.

## Neuton Ltd. Statement of Cash Flows For Year Ended June 30, 2016

Cash flows from operating activities:		
Cash received from sales	\$ 482,000	
Cash paid for goods and services	(341,200)	
Cash paid to employees	(39,000)	
Cash paid for interest expense	(5,000)	
Cash paid for income taxes	(20,220)	
Net cash inflow from operating activities		\$ 76,580
Cash flows from investing activities:		
Cash received from sale of old equipment (Note 1)	\$ 10,000	
Cash paid for new equipment	(58,600)	
Net cash outflow from investing activities		(48,600)
Cash flows from financing activities:		
Cash received from issuance of common shares	\$ 50,000	
Cash paid to retire notes payable	(30,000)	
Cash paid for dividends (Note 2)	(27,180)	
Net cash outflow from financing activities		(7,180)
Net increase in cash		\$ 20,800
Cash balance at beginning of year		35,000
Cash balance at end of year		\$ 55,800

NOTE: To see solution details for the Investing and Financing activities refer to the Exercise 11–7 solution from the main chapter solutions.

## **Chapter 12 Solutions**

#### EXERCISE 12-1

The calculation of ratios as shown by the financial statements of Stockwell Inc. for each of the three years is as follows:

a. Liquidity ratios

		2015	2014	2013
Current ratio		1.2:1	1.0:1	1.4:1
Acid-test ratio		0.59:1	0.48:1	0.74:1
Sales		210 (a)	120	100
Accounts receivable	-opening	30	20	20
	-closing	38	30	20
	-average	34 (b)	25	20
Accounts receivable				
Collection period (b/a $ imes$ 365)		59 days	76 days	73 days
Cost of goods sold		158 (c)	80	55
Merchandise inventory	-opening	40	30	20
	-closing	60	40	30
	-average	50 (d)	35	25
Number of days of sales				
in inventory (d/c $ imes$ 36	55)	116 days	160 days	166 days
Revenue operating cycle		175 days	236 days	239 days

- The company's working capital position does not appear to be satisfactory, since the liquid assets appear to be insufficient to meet current obligations. The acid-test ratio is quite low, well below 1:1. The company could obtain additional cash by issuing shares or acquiring long-term debt. Alternately, it may need to seek short-term financing like an operating loan from a bank to provide cash to pay liabilities as they become due.
- Control over accounts receivable and inventories has improved. Even though the dollar value of both of these items has increased, average sales and collection periods have declined in 2015. The liquidity ratios for 2014 as compared with 2015 and 2013 suggest that not enough attention was given during that year to investments in inventories and to the collection of accounts receivable. However, the improvements shown in 2015 indicate that better control is now being exercised over these current assets.

#### **b.** i. Financial structure

	2015	2014	2013
Debt to equity ratio	\$150/230	\$130/100	\$50/96
	= 0.65:1	= 1.30:1	= 0.52:1

The appropriate financial structure for Stockwell Inc. cannot be adequately determined without knowledge of its industry, for instance. With the exception of 2014, Stockwell Inc.'s debt to equity ratio indicates a reliance on equity rather than debt financing due to the 2015 share issue. In 2014, however, a bond issue temporarily changed the financial structure. Market rates of interest for debt would need to be evaluated to see if there is potential for leverage (that is, if interest rates are lower than current return on

total assets). If not, it is less likely that any potential for positive leverage exists. In this circumstance a weighting toward equity is reasonable.

- ii. The proportion of assets provided by creditors is as follows: 2013 34.3% (50/146); 2014 56.5% (130/230), and 2015 39.5% (150/380).
- iii. A disproportionately high percentage of debt, over 60% in both 2014 and 2015, is in current liabilities.
- c. Other observations:
  - The gross profit ratio has declined over the past year, even though sales have more than doubled (2015: \$52/210 = 25%; 2014: \$40/120 = 33%). The decrease in this ratio suggests either that selling prices were reduced in order to dispose of the increased production or that the expansion in production facilities resulted in a higher unit cost; possibly there was a combination of both.
  - All funds derived from earnings during the last two years have been retained within the business, since no dividends have been paid. However, the investment in property, plant and equipment assets of \$190 (\$260 70) exceeds the \$170 received on the issue of bonds and shares [\$50 + (200 80)]. It appears that a substantial part of the funds derived from earnings have been used to finance additions to property, plant and equipment assets rather than to provide working capital. This has weakened the liquidity ratios.

(Other relevant observations are acceptable.)

#### EXERCISE 12-2

Price-earnings ratio = Market price per share Earnings per share

This ratio indicates the stock market's expectations of profitability for the company. A higher P/E ratio indicates that the market expects the company to be profitable despite relatively lower net income at present. On this basis, company C is preferred.

A: 35/11 = 3.2B: 40/5 = 8C: 90/10 = 9Dividend yield = <u>Dividends per share</u> Market price per share This ratio indicates what short-term cash return shareholders might expect on their investment in common shares of the company.

A: 0

B: \$4/40 = 0.1 or 10%

C: \$6/90 = 0.067 or 6.7%

The stock market indicates that company C is expected to be relatively more profitable than A or B in the future. However, if dividend yield is important to the shareholder, then company B should be chosen. On either basis, company A does not appear to be a good investment.

#### EXERCISE 12-3

a. Current ratio

=	Current assets							
	Current liabilities							
=	Cash + accounts receivable + inventory + prepaid expenses							
	Current liabilities							

- = \$300/60
- = 5:1
- **b.** Return on total assets
  - = Income from operations

Average total assets

- = 7.4%
- c. Sales to total assets ratio
  - = Net sales
    - Average total assets
  - = \$240/620
  - = 38/7%
- d. Acid-test ratio
  - = Quick assets
    Current liabilities
  - = Cash + accounts receivable Current liabilities
  - = (\$72 + 88)/60
  - = 2.7:1
- e. Times interest earned ratio

- = Income from operations
  - Interest expense
- = \$46/8
- = 5.75:1
- f. Earnings per common share
  - Net income preferred share dividends
     Number of common shares outstanding
  - = [\$20 (\$60 × 10%)]/10 shares
  - = \$1.40 per share
- g. Accounts receivable collection period
  - = Average accounts receivable × 365 days Net credit sales
  - = \$88/(80% × \$240) × 365 days
  - = 167 days
- h. Return on equity

=	Net income
	Equity
=	Net income
	Preferred shares + Common shares + Retained earnings
=	\$20/(60 + 250 + 100)
=	4.9%

#### EXERCISE 12-4

a. Horizontal analysis:

			Change				
	2012	2011	Amount Percentage				
	(a)	(b)	(a — b)	(a — b)/b			
Sales	\$2 <i>,</i> 520	\$1 <i>,</i> 440	\$+1,080	+ <b>75%</b>			
Cost of Goods Sold	1,890	960	+930	+96.9%			
Gross Profit	630	480	+150	+31.3%			
Other Expenses	510	430	+80	+18.6%			
Net Income	\$120	\$50	+70	+140%			

**b.** Although sales have increased, cost of goods sold has increased at a faster pace. However, operating expenses have increased at a slower pace, resulting in a substantially higher net income.

#### EXERCISE 12-5

**a.** Vertical analysis:

Escalade Corporation									
Vertical Analysis of the Income Statements									
For the Years Ending Dece	ember 31,	2010-201	2						
Common–Size Percentages									
2012 2011 2010									
Sales	100.0	100.0	100.0						
Cost of Goods Sold	76.0	66.7	50.0						
Gross Profit	24.0	33.3	50.0						
Other Expenses         14.0         22.7         29.									
Net Income	10.0	10.6	20.8						

b. Escalade's gross profit ratio has significantly declined over the past three years. This could be owing to the initial inefficiency of a larger plant or because of selling an increased number of units at a greatly reduced price to obtain a larger share of the market. At any rate, the reasons for this decline should be investigated further. Since other expenses have not increased proportionately, perhaps more money could be put into sales promotion to increase the number of units sold.

#### EXERCISE 12–6

a.

 $Current ratio = \frac{Current assets}{Current liabilities}$ 

The current ratio indicates how many dollars of current assets exist to pay a dollar of current liabilities. A ratio of 2 to 1 is often appropriate but this depends on the type of industry.

2018: (\$10 + 35 + 200 + 600) ÷ 745 = \$1.13 to 1 2017: (\$15 + 35 + 150 + 400) ÷ 580 = \$1.03 to 1

b.

Acid-test ratio =  $\frac{\text{Quick assets}}{\text{Current liabilities}}$ 

The acid-test ratio indicates how many dollars of current assets excluding inventory and prepaid expenses exist to pay a dollar of current liabilities. A ratio of at least 1 to 1 is often appropriate but this depends on the type of industry.

2018: (\$10 + 35 + 200) ÷ 745 = \$0.33 to 1 2017: (\$15 + 35 + 150) ÷ 580 = \$0.34 to 1 **c.** Both the current and acid-test ratios are below the suggested guidelines. The company's continuing low acid-test ratio in particular suggests that it will likely have problems meeting its liabilities as they become due, and that the company may be at risk of bankruptcy.

#### EXERCISE 12-7

 $Gross profit ratio = \frac{Gross profit}{Net sales}$ 

 $\begin{array}{l} 2019:\ \$63 \div 252 = 25\% \\ 2018:\ \$48 \div 141 = 34\% \\ 2017:\ \$54 \div 120 = 45\% \end{array}$ 

Net profit ratio  $= \frac{\text{Net income}}{\text{Net sales}}$ 

2019:  $$12 \div 252 = 4.7\%$ 2018:  $$5 \div 141 = 3.6\%$ 2017:  $$15 \div 120 = 12.5\%$ 

This company has a decreasing gross profit ratio. This significantly affects net income and the net profit ratio. Net income and the net profit ratio dipped significantly in 2018, but both have rebounded somewhat in 2019. The company may be facing significant competition in recent years; hence the overall decline in the gross profit and net profit ratios.

Transaction	Ratio	Effect on ratio
Declared a cash dividend	Current ratio	D
Wrote-off an uncollectible account	Accounts receivable collection period	I
receivable		
Purchased inventory on account	Acid-test ratio	D
Issued 10-year bonds to acquire	Return on total assets	D
property, plant, and equipment		
Issued additional shares for cash	Debt to shareholders' equity ratio	D
Declared a share dividend on	Earnings per share	NC
common shares		
Purchased supplies on account	Current ratio	D
Paid a current creditor in full	Acid-test ratio	I
Paid an account payable	Number of days of sales in inventory	NC

#### EXERCISE 12–8

#### EXERCISE 12–9

- a. i. Return on total assets = Income from operations Average total assets
  - = (\$36/220)
  - = 16.4%
  - ii. Return on shareholders' equity <u>Net income</u>
    - Average shareholders' equity
    - = \$20/(80 + 60)
    - = 14.3%
  - iii. Times interest earned ratio = Income from operations
    - Interest expense
    - = \$36/6
    - = 6 times
  - iv. Earnings per share
    - = <u>Net income</u> Number of common shares outstanding
    - = \$20/8 shares
    - = \$2.50
  - v. Number of days of sales in inventory
    - $= \frac{\text{Average inventory}}{\text{Cost of goods sold}} \times 365 \text{ days}$
    - = \$40/50  $\times$  365 days
    - $-340/50 \times 505$  (
    - = 292 days
  - vi. Accounts receivable collection period
    - $= \frac{\text{Accounts receivable}}{\text{Net credit sales}} \times 365 \text{ days}$
    - = \$20/100  $\times$  365 days
    - = 73 days
  - vii. Sales to total assets ratio \_ Net sales
    - = Average total assets
    - = \$100/220
    - = 45%
  - viii. Current ratio
    - = <u>Current assets</u> Current liabilities
    - = (\$20 + 20 + 40)/20
    - = 4:1
  - ix. Acid-test ratio =  $\frac{Quick assets}{Current liabilities}$ = (\$20 + 20)/20

- x. Debt to shareholders' equity ratio  $= \frac{\text{Total liabilities}}{\text{Shareholders' equity}}$  = \$(20 + 60)/140) = 0.57:1
- b. The following ratios are measures of liquidity:
  v. Number of days of sales in inventory
  vi. Accounts receivable collection period
  viii. Current ratio
  ix. Acid-test ratio

## EXERCISE 12-10

- a. Current assets + capital assets = Total liabilities + shareholders' equity Current assets + \$90 = \$40 + 140 Current assets = \$90 Current ratio = Current assets Current liabilities
  2.5 = \$90/Current liabilities Current liabilities = \$36
- b. From above: Current assets = \$90; Current liabilities = \$36 Acid-test Ratio = Quick current assets Current liabilities Since the Acid-test Ratio is 1:1,

```
Inventory = \frac{\$90-inventory+0}{\$36}
Inventory = \$90 - 36
Inventory = \$54
```

c. Accounts receivable = Quick current assets – (cash + short-term investments)
 \$36 - 6 = 30

Accounts rec. collection period =  $\frac{\text{Average accounts receivable}}{\text{Net credit sales}} \times 365 \text{ days}$ = \$30/300 × 365 days = 37 days

**d.** If gross profit is 30 per cent of sales, the cost of goods sold is 70 per cent of sales (70%  $\times$  \$420 = \$294). From above, inventory = \$54

Number of days of sales in inventory =  $\frac{\text{Average inventory}}{\text{Net credit sales}} \times 365 \text{ days}$  =  $\frac{54}{294} \times 365 \text{ days}$ 

= 12 days

- **e.** Revenue operating cycle = Accounts receivable collection period + number of days of sales in inventory
  - = 77 + 12 = 49 days

#### EXERCISE 12–11

a.

		Effect on
	Transaction	current ratio
i.	Bought \$20,000 of merchandize on account (the company uses a	D
	perpetual inventory system)	
ii.	Sold for \$10,000 cash, merchandize that cost \$5,000	I
iii.	Collected a \$2,500 account receivable	NC
iv.	Paid a \$10,000 account payable	I
٧.	Wrote off a \$1,500 bad debt against the allowance for doubtful accounts	NC*
vi.	Declared a \$1 per-share cash dividend on the 10,000 outstanding	D
	common shares	
vii.	Paid the dividend declared above	I
viii.	Borrowed \$10,000 from a bank by assuming a 60-day, 10-per cent loan	D
ix.	Borrowed \$25,000 from a bank by placing a 10-year mortgage on the	I
	plant	
х.	Used the \$25,000 proceeds of the mortgage to buy additional machinery	D

\* The journal entry is a debit from Allowance for Doubtful Accounts and a credit to Accounts Receivable.

#### **b.** At the end of May,

The current ratio was 2.15 to 1, calculated as follows:

		Bal											Bal
In thousands of dollars		May 1	i	ii	iii	iv	v	vi	vii	vii	ix	x	May 31
Current assets	х	200	+20	+10	+2.5	-10	+1.5	-	-10	+10	+25	-25	215
				-5	-2.5		-1.5						
Current liabilities	у	80	+20	-	_	-10	_	+10	-10	+10	_	-	100
Current ratio	x/y	2.5											2.15

#### The acid-test ratio was 1 to 1 calculated as follows:

		Bal											Bal
In thousands of dollars		May 1	i	ii	iii	iv	v	vi	vii	viii	ix	x	May 31
Quick assets	х	100	-	+10	+2.5	-10	+1.5	-	-10	+10	+25	-25	100
					-2.5		-1.5						
Current liabilities	у	80	+20	-	_	-10	-	+10	-10	+10	-	-	100
Acid-test ratio	x/y	1.25											1.0

## **Chapter 13 Solutions**

## EXERCISE 13–1

**a.** The income statement is as follows:

B. White and C. G	ireen Partnershij	C			
Income Statement					
For the Year Ended	December 31, 20	015			
Sales		\$322,000			
Cost of Goods Sold		160,500			
Gross Profit		161,500			
Operating Expenses					
Rent	36,000				
Advertising	27,200				
Delivery	9,600				
Office	12,800				
Utilities	23,300	108,900			
Net Income		\$ 52,600			

**b.** The statement of changes in equity is as follows:

B. White and C. Green Partnership							
Statement	of Changes i	n Equity					
For the Year E	nded Decemb	oer 31, 2015					
	White	Green	Total				
Opening Balance	Opening Balance \$20,000 \$10,000 \$30,000						
Investments	10,000	10,000	20,000				
Net Income	26,300	26,300	52 <i>,</i> 600				
	56,300 46,300 102,600						
Less: Withdrawals	Less: Withdrawals 7,000 5,000 12,00						
Ending Balance	\$49,300	\$41,300	\$90,600				

**c.** The balance sheet is as follows:

## B. White and C. Green Partnership Balance Sheet At December 31, 2015

Asset	ts	
Current		
Cash		\$41,000
Accounts Receivable		68,400
Inventory		27,000
Total Assets		\$136,400
Liabilit	ties	
Current		
Accounts Payable		\$45 <i>,</i> 800
Equit	<i>y</i>	
B. White, Capital	\$49,300	
C. Green, Capital	41,300	90,600
Total Liabilities and Equity		\$136,400

**d.** The closing entries for the year are as follows:

General Journal						
Date	Account/Explanation	PR	Debit	Credit		
	Sales		322,000			
	Income Summary			322,000		
	Income Summary		269,400			
	Cost of Goods Sold			160,500		
	Rent			36,000		
	Advertising			27,200		
	Delivery			9,600		
	Office			12,800		
	Utilities			23,300		
	Income Summary		52,600			
	B. White, Capital			26,300		
	C. Green, Capital			26,300		
	B. White, Capital		7,000			
	B. White, Withdrawals			7,000		
	C. Green, Capital		5,000			
	C. Green, Withdrawals			5,000		

## EXERCISE 13-2

**a.** The statement of changes in equity for White's is as follows:

White's					
Statement of Changes in Equity					
For the Year Ended December	r 31, 2015				
Opening Balance	\$ 30,000				
Investments	20,000				
Net Income	52,600				
	102,600				
Less: Withdrawals	12,000				
Ending Balance	\$ 90,600				

**b.** The statement in changes in equity for BW and CG Ltd. is as follows:

BW and CG Ltd.							
of Changes in	Equity						
led Decembe	r 31, 2015						
Share	Retained						
Capital	Earnings	Total					
Opening Balance \$200 \$29							
20,000		20,000					
	52,600	52,600					
Dividends Declared (12,000)							
\$20,200	\$70,400	\$ 90,600					
	f Changes in led Decembe <i>Share</i> <i>Capital</i> \$200 20,000	f Changes in Equity led December 31, 2015 Share Retained Capital Earnings \$200 \$29,800 20,000 52,600 (12,000)					

## EXERCISE 13-3

**a.** The journal entry is as follows:

	General Journal						
Date	Account/Explanation	PR	Debit	Credit			
	Income Summary		52,600				
	B. White, Capital			32,875			
	C. Green, Capital			19,725			
	To allocate net income as follows: White						
	(\$52,600 $ imes$ 5/8) + Green (\$52,600 $ imes$ 3/8)						
	= \$32,875 + 19,725 = \$52,600						

**b.** The journal entry is as follows:

	General Journal						
Date	Account/Explanation	PR	Debit	Credit			
	Income Summary B. White, Capital C. Green, Capital		52,600	37,760 14,840			

To allocate net income as follows:

	White	Green	Total
Profit to be allocated			\$52,600
Interest allocation:			
White: $$20,000 imes10\%$	\$ 2,000		
Green: \$10,000 $ imes$ 10%		\$1,000	(3,000)
Balance			49,600
Salary allocation:	30,000	10,000	(40,000)
Balance			9,600
Balance allocated in profit and			
loss sharing ratio:			
White: \$9,600 $ imes$ 3/5	5,760		
Green: \$9,600 × 2/5		3,840	(9,600)
Balance			\$ -0-
Total allocated to partners	\$37,760	\$14,840	

## EXERCISE 13-4

**a.** The journal entry is as follows:

	General Journal						
Date	Account/Explanation	PR	Debit	Credit			
	Income Summary		210,000				
	Walsh, Capital			85,250			
	Abraham, Capital			124,750			

Calculations to allocate net income:

Net income to be allocated	Walsh	Abraham	<i>Total</i> \$210,000 ←	
Interest allocation: Walsh: $$320,000 \times 10\%$ Abraham: $$400,000 \times 10\%$ Balance	\$32,000	\$40,000	<u>(72,000)</u> 138,000	The total actually al- located of \$210,000 must equal
Salary allocation: Balance	75,000	150,000	(225,000) (87,000)	the net income initially re- quired to
Balance allocated in profit and loss sharing ratio: Walsh: ( $$87,000$ ) $ imes$ 1/4	(21,750)			be allo- cated of \$210,000.
Abraham: (\$87,000) $\times$ 3/4 Balance	(21,730)	(65,250)	<u> </u>	
Total allocated to partners	\$85,250	+ \$124,750	= \$210,000 ←	

**b.** The journal entry is as follows:

General Journal				
Date	Account/Explanation	PR	Debit	Credit
	C. Abraham, Capital		104,000	
	B. Walsh, Capital			9,000
	Income Summary			9,000 95,000

#### Calculations to allocate net loss:

Net income to be allocated	Walsh	Abraham	<i>Total</i> \$(95,000) ←	
Interest allocation: Walsh: \$320,000 × 10% Abraham: \$400,000 × 10% Balance	\$32,000	\$40,000	(72,000) (167,000)	The total actually al- located of \$210,000 must equal
Salary allocation: Balance	75,000	150,000	(225,000) (392,000)	the net income initially re- quired to
Balance allocated in profit and loss sharing ratio: Walsh: ( $392,000$ ) $ imes$ 1/4	(98,000)			be allo- cated of \$210,000.
Abraham: (\$392,000) $\times$ 3/4 Balance		(294,000)	<u>392,000</u> <u>\$-0-</u>	
Total allocated to partners	\$9,000 +	- \$(104,000) =	\$(95,000)	

## EXERCISE 13-5

**a.** An adjusting entry is needed to reallocate personal income taxes:

General Journal				
Date	Account/Explanation	PR	Debit	Credit
	Proprietor's Withdrawals		5,000	
	Income Taxes Expense			5,000

The statement of profit and loss would then appear as follows:

## R. Black Proprietorship Income Statement For the Year Ended December 31, 2018

Sales	\$166,000
Cost of goods sold	100,000
Gross profit	66,000
Operating expenses	
Rent	24,000
Net income	\$ 42,000

b.

## R. Black Proprietorship Statement of Proprietor's Capital For the Year Ended December 31, 2018

Balance at Jan 1, 2018 (derived)	\$	-0-
Contributions		5,000
Net income	Z	2,000
Withdrawals	(1	2 <i>,</i> 000)
Balance at Dec 31, 2018	\$ 3	5,000

с.

## R. Black Proprietorship Balance Sheet At December 31, 2018

#### Assets

Current	
Cash	\$10,000
Accounts receivable	20,000
Inventory	30,000
Total assets	\$60,000

#### Liabilities

Current

Accounts payable	\$25,000
------------------	----------

#### Proprietor's Capital

R. Black, capital	35,000
Total liabilities and proprietor's capital	\$60,000

## d.

General Journal					
Date	Account/Explanation	PR	Debit	Credit	
	Sales		166,000		
	Cost of Goods Sold			100,000	
	Rent Expense			24,000	
	Income Summary			42,000	
	Income Summary		42,000		
	R. Black, Capital			42,000	
	P. Black Conital		12 000		
	R. Black, Capital		12,000	12 000	
	R. Black, Withdrawals			12,000	

#### EXERCISE 13-6

a.

## R. Black Ltd. Income Statement For the Year Ended December 31, 2018

Sales	\$166,000
Cost of goods sold	100,000
Gross profit	66,000
Operating expenses	
Rent	24,000
Income before income taxes	42,000
Income taxes	5 <i>,</i> 000
Net income	\$ 37,000

#### b.

## R. Black Ltd. Statement of Changes in Equity For the Year Ended December 31, 2018

	Share	Retained	Total
	Capital	Earnings	Equity
Balance at Jan 1, 2018	\$5 <i>,</i> 000	\$-0-	\$  5,000
Net income		37,000	37,000
Dividends		(7,000)	(7,000)
Balance at Dec 31, 2018	\$5,000	\$ 30,000	\$35,000

## R. Black Ltd. Balance Sheet At December 31, 2018

## Assets

Current Cash Accounts receivable Inventory Total assets		\$10,000 20,000 30,000 \$60,000
Liabilities		
Current Accounts payable		\$25,000
Shareholders' Equity		
Share capital	\$ 5,000	
Retained earnings	30,000	35,000
Total liabilities and shareholders' equity		\$60,000

## d.

General Journal						
Date	Account/Explanation	PR	Debit	Credit		
	Sales		166,000			
	Cost of Goods Sold			100,000		
	Rent Expense			24,000		
	Income Taxes Expense			5,000		
	Income Summary			37,000		
	Income Summary Retained Earnings		37,000	37,000		
	Income Summary Dividends		7,000	7,000		

## EXERCISE 13–7

с.

General Journal				
Date	Account/Explanation	PR	Debit	Credit
	G, Capital		30,000	
	I, Capital			30,000
	To record transfer of G's partnership inter-			
	est to new partner I.			

b.

General Journal				
Date	Account/Explanation	PR	Debit	Credit
	G, Capital (\$30,000 — 17,100)		12,900	
	H, Capital (\$10,000 — 17,100)			7,100
	I, Capital			3,800
	Cash			2,000
	To record payment of bonus to new part-			
	ner I and reallocation of partnership inter-			
	est.			

## Interest calculations:

G, Capital	\$30,000
H, Capital	10,000
Bonus payment	(2,000)
Capital of new partnership	\$38,000
Allocated as:	
G (45%)	\$17,100
H (45%)	17,100
l (10%)	3,800
	\$38,000

с.

General Journal					
Date	Account/Explanation	PR	Debit	Credit	
	Land		100,000		
	G, Capital (\$30,000 — 28,000)		2,000		
	H, Capital (\$10,000 — 7,000)		3,000		
	I, Capital			105,000	
	To record contribution of assets by new				
	partner I and reallocation of partnership				
	interest.				

Interest calculations:

G, Capital	\$ 30,000
H, Capital	10,000
l, Investment	100,000)
Capital of new partnership	\$ 140,000
Allocated as:	
G (20%)	\$ 28,000
Н (5%)	7,000
I (75%)	105,000
	\$ 140,000

## EXERCISE 13-8

a.

General Journal				
Date	Account/Explanation	PR	Debit	Credit
	X, Capital		10,000	
	T, Capital			10,000
	To record transfer of X's partnership inter-			
	est to new partner T.			

## b.

General Journal				
Date	Account/Explanation	PR	Debit	Credit
	X, Capital		10,000	
	Y, Capital			10,000
	To record transfer of X's partnership inter-			
	est to existing partner Y.			

с.

General Journal				
Date	Account/Explanation	PR	Debit	Credit
	X, Capital		10,000	
	Accounts Payable		2,000	
	Y, Capital			1,200
	Z, Capital			800
	Cash			5,000
	Inventory			5,000
	To record dispersal of partnership net as-			
	sets to withdrawing partner X and transfer			
	of X's partnership interest to existing part-			
	ners Y and Z.			

### EXERCISE 13–9

a.

Smith, capital	\$ 50,000
Jones, capital	40,000
Black, capital	10,000
Existing capital	100,000
Investment by Gray	5,000
Capital of new partnership (a)	\$105,000
Mood's capital (\$105,000 $ imes$ 25%)	\$ 26,250

The new partner's bonus is recorded as:

General Journal				
Date	Account/Explanation	PR	Debit	Credit
	Cash		5,000	
	Smith, Capital		7,083	
	Jones, Capital		7,083	
	Black, Capital		7,084	
	Gray, Capital			26,250

b.

\$ 50,000
40,000
10,000
100,000
60,000
\$160,000
\$ 40,000

The bonus to existing partners is recorded as:

General Journal						
Date	Account/Explanation	PR	Debit	Credit		
	Cash		60,000			
	Smith, Capital			6,667		
	Jones, Capital			6,667		
	Black, Capital			6,666 40,000		
	Gray, Capital			40,000		

## **Chapter 1 Solutions**

## PROBLEM 1-1

			-	oumont Inc	-		
			Balance Sheet				
Dumont Inc.			At Ja	nuary 31, 2	2015		
Income Statem	ent						
For the Month Ended Jan	uary 31, 2	2015		Assets			
			Cash		\$1,300		
Revenue			Accounts receivable		2,400		
Service revenue		\$7,500	Prepaid expenses		550		
			Unused supplies		750		
Expenses			Truck		9,000		
Advertising expense	\$500		Total assets			\$14,000	
Commissions expense	720						
Insurance expense	50						
Interest expense	80			Liabilities			
Rent expense	400		Bank loan		\$8,000		
Supplies expense	100		Accounts payable		1,000		
Telephone expense	150		Total liabilities			9,000	
Wages expense	2,500			Equity			
Total expenses		4,500	Share capital		\$2,000		
Net income		\$3,000	Retained earnings		3,000		
			Total equity			5,000	
			Total liabilities and e	quity		\$14,000	

## Dumont Inc. Statement of Changes in Equity For the Month Ended January 31, 2015

	Share	Retained	Total
	Capital	Earnings	Equity
Opening balance	\$-0-	\$-0-	\$-0-
Shares issued	2,000	-0-	2,000
Net income	-0-	3,000	3,000
Ending balance	\$2,000	\$3,000	\$5,000

#### PROBLEM 1-2

1. The income statement and statement of changes in equity are as follows:

Laberge Sheath	ing Inc		Bal	e Sheathing Iance Sheet ust 31, 201		
Income State	-			Assets		
		0015		Assels		
For the Month Ended A	lugust 31, 2	2015			÷	
			Cash		\$400	
			Accounts receivable		3,800	
Revenue			Unused supplies		100	
Service revenue		\$2,000	Equipment		8,700	
			Total assets			\$13,000
Expenses						
Advertising expense	\$300					
Interest expense	500		I	Liabilities		
Maintenance expense	475		Accounts payable			\$7,800
Supplies expense	125					
Wages expense	2,600			Equity		
Total expenses		4,000	Share capital		3,200	
Net loss		\$2,000	Retained earnings		2,000	5,200
			Total liabilities and	equity		\$13,000

## Laberge Sheathing Inc. Statement of Changes in Equity Month Ended August 31, 2015

	Share	Retained	Total
	Capital	Earnings	Equity
Opening balance	\$3,200	\$4,000	\$7,200
Net loss	-0-	(2,000)	(2,000)
Ending balance	\$3,200	\$2,000	\$5,200
			<u> </u>

2. The percentage of assets financed by equity is 40% calculated as  $(5,200/13,000) \times 100$ . Although part 2 of this question did not require that the percentage of assets financed by debt be calculated, it is 60% calculated as 100% - 40%.

Larson Services Inc. Transactions Worksheet At August 31, 2015																				
				ASS	SETS				-	ι Αu =	gust 51,		, ABILIT	IFS		+	F	QU	ΙТΥ	
			Acct.		pd.		Unused				Bank		Acct.		Unearneo	_ `	Share		Retained	
	Cash	+	Rec.		-		Supplies	+	Truck	=	Loan				Revenue			+	Earnings	
Aug. 1	+3,000				<u> </u>			-						-		_	+3,000			
1	+10,000										+10,000									
1	-,								+8,000											
3	No effect																			
4	-600			+	600															
5	,														+2,000					
7			+5,000																-	Fees earned
9																			-250	Supplies expense
12							+500						+500							
15	•		-1,000																	
16													250						-200	Advertising
20													-250						250	Death ann an an
25	-2,800																		-350	Rent expense
																			-2,150	Salaries
																			-50 -250	Telephone Truck operation
20	No Effect																		-250	Truck operation
29	NO LITECT		+6,000																+6,000	Fees earned
31			10,000												-500				+500	Fees earned
51	\$3,900		\$10,000	+ <u></u>	600	+ -	\$500		\$8 000		\$10,000		\$250	+	\$1,500	-+	\$3,000		\$8,250	
		= ' =	,000	: =		' =		: ' =	<i>40,000</i>	= :	910,000	= ' =	<i>7230</i>	: ' =	Ş1,500	= '		: ' :	<i>90,230</i>	
```										ノヽ										
										ור										1
			Ass	sets =	= \$23,	000	)						Liabi	litie	s + Equity	/=:	\$23,000			

Chapter 1 Solutions = 703

#### PROBLEM 1-4

			Ва	on Services Inc. alance Sheet .ugust 31, 2015	
Larson Services	s Inc.				
Income Staten	nent			Assets	
For the Month Ended Au	ugust 31, 20	015			
	-		Cash	\$3,90	00
			Accounts receivable	10,00	00
			Prepaid expenses	60	00
Revenues			Unused supplies	50	00
Fees earned		\$11,500	Truck	8,00	00
			Total assets		\$23,000
Expenses					
Advertising expense	\$200			Liabilities	
Rent expense	350		Bank loan	\$10,00	00
Salaries expense	2,150		Accounts payable	25	50
Supplies expense	250		Unearned revenue	1,50	00
Telephone expense	50		Total liabilities		11,750
Truck operation expense	250				
Total expenses		3,250		Equity	
Net income		\$8,250	Share capital	3,00	00
			Retained earnings	8,25	50
			Total equity		11,250
			Total liabilities and ed	quity	\$23,000

### Larson Services Inc. Statement of Changes in Equity For the Month Ended August 31, 2015

	Share	Retained	Total
	Capital	Earnings	Equity
Opening balance	\$-0-	\$-0-	\$-0-
Shares issued	3,000	-0-	3,000
Net income	-0-	8,250	8,250
Ending balance	\$3,000	\$8,250	\$11,250

PROBLEM 1-5

	Cash	Accounts	Office	Prepaid	Equipment	Office	Accounts	Note/Loan	Unearned	Share	Retained
		receivable	supplies	expenses		furniture	payable	payable	revenue	capital	earnings
Open	+10,000	+25,000	+2,000	0	+25,000	+15,000	+35,000	0	0	+8,000	+34,000
Bal											
1	+5,000								+5,000		
2	-5,000										-5,000
3			+3,000				+3,000				
4		+27,000									+27,000
5					+3,000			+3,000			
6											
7							+300				-300
8	+20,000							+20,000			
9	-8,000						-8,000				
10	-3,000										-3,000
11		+25,000									+25,000
12	+25,000	-25,000									
13											
14											
15	-3,500										-3,500
16	-5,000			+5,000							
17	-50										-50
18						+3,000	+3,000				
Bal	+35,450	+52,000	+5,000	+5,000	+28,000	+18,000	+33,300	+23,000	+5,000	+8,000	+74,150

#### PROBLEM 1-6

Olivier Bondar Ltd.
Balance Sheet
At May 31, 2016

0
0
0
(

# **Chapter 2 Solutions**

### PROBLEM 2-1

1. The trial balance is as follows:

## Fox Creek Service Limited Trial Balance At October 31, 2015

	Account	Balances
	Debit	Credit
Cash	\$1,000	
Accounts Receivable	6,000	
Equipment	7,000	
Truck	9,000	
Bank Loan		\$5,000
Accounts Payable		9,000
Wages Payable		1,500
Share Capital		2,000
Repair Revenue		19,000
Advertising Expense	2,200	
Commissions Expense	4,500	
Insurance Expense	500	
Supplies Expense	800	
Telephone Expense	250	
Truck Operation Expense	1,250	
Wages Expense	4,000	
	\$36,500	\$36,500

2. The income statement and statement of changes in equity are as follows:

#### Fox Creek Service Limited Income Statement For the Year Ended October 31, 2015

<i>Revenue</i> Repair revenue		\$19,000
Expenses		
Advertising expense	\$2,200	
Commissions expense	4,500	
Insurance expense	500	
Supplies expense	800	
Telephone expense	250	
Truck operation expense	1,250	
Wages expense	4,000	
Total expenses		13,500
Net income		\$ 5,500

Fox Creek Service Limited										
Statement of Changes in Equity										
For the Year Ended October 31, 2015										
Share Retained Total										
	E	Equity								
Opening Balance	\$	-0-	\$	-0-	\$	-0-				
Shares Issued		2,000		-0-		2,000				
Net Income	-0-		1	5 <i>,</i> 500		5,500				
Ending Balance	\$	2,000	\$!	\$5,500		\$7,500				

3. The balance sheet is as follows:

# Fox Creek Service Limited Balance Sheet At October 31, 2015

Asset	S
Cash	\$ 1,000
Accounts receivable	6,000
Equipment	7,000
Truck	9,000
Total assets	\$23,000

Liabilities									
Bank loan	\$5 <i>,</i> 000								
Accounts payable	9,000								
Wages payable	1,500	15,500							
Equit	<i>y</i>								
Share capital	2,000								
Retained earnings	5,500	7,500							
Total liabilities and equity		\$23,000							

#### PROBLEM 2-2

1. The general journal is as follows:

	General Journal			
Date	Account/Explanation	PR	Debit	Credit
May 1	Cash		5,000	
	Share Capital			5,000
	To record issuance of share capital.			
5	Accounts Receivable		3,000	
	Service Revenue			3,000
	To record billings to customers.			
6	Cash		2,000	
	Service Revenue			2,000
	To record cash payment by customers for			
10	work completed.		4 500	
10	Cash		1,500	1 500
	Accounts Receivable			1,500
	To record collections on account.		2 000	
11	Equipment		2,000	1 000
				1,000
	Accounts Payable			1,000
	To record purchase of equipment partially			
15	paid by cash, remainder on account.		1,200	
15	Cash		1,200	1,200
				1,200
16	To record payment received on account. Prepaid Advertising		500	
10	Cash		500	500
	To record payment of advertising in ad-			300
	vance.			
18	Accounts Receivable		2,500	
10	Service Revenue		2,300	2,500
	To record billings to customers.			2,300
20	Unused Supplies		300	
20	Cash		500	300
	To record purchase of supplies for inven-			
	tory.			
21	Cash		800	
	Equipment			800
	To record sale of equipment at cost.			
22	Accounts Payable		600	
	Cash			600
	To record payment of amounts owing.			
23	Telephone Expense		150	
	Accounts Payable			150
	To record receipt of telephone bill.			
24	Commissions Expense		1,100	
	Accounts Payable			1,100
	To record receipt of commissions bill.			
28	Rent Expense		400	
	Cash			400
	To record payment of rent for May.			
29	Salaries Expense		3,500	
	Cash			3,500
	To record payment of wages incurred.			

	General Journal								
Date	Account/Explanation	PR	Debit	Credit					
30	Supplies Expense		100						
	Unused Supplies			100					
	To record supplies used during the month.								
31	Advertising Expense		250						
	Prepaid Advertising			250					
	To record expiry of prepaid advertising.								

2. The Trial Balance is as follows:

### Davidson Tools Rentals Corporation Trial Balance May 31, 2015

	Account	Balances
	Debit	Credit
Cash	\$4,200	
Accounts Receivable	2,800	
Prepaid Advertising	250	
Unused Supplies	200	
Equipment	1,200	
Accounts Payable		\$1,650
Share Capital		5,000
Service Revenue		7,500
Advertising Expense	250	
Commissions Expense	1,100	
Rent Expense	400	
Supplies Expense	100	
Salaries Expense	3,500	
Telephone Expense	150	-
	\$14,150	\$14,150

C	Cash	101	Accounts Paya	able	210	Share C	apital	320	Service Revenue	5	460
5,0	000	1,000	600		1,000			5,000			3,000
2,0	000	500			150						2,000
1,5	500	300			1,100						2,500
1,2	200	600	E	Bal.	1,650				Bal.		7,500
8	800	400									
	-	3,500									
Bal. 4,2	200								Advertising Exper	ise	610
									250		
Accounts	s Receivable	110									
3,0	000	1,500							Commissions Expe	nse	615
2,5	500	1,200							1,100		
Bal. 2,8	800										
									Rent Expense		654
	Advertising	160							400		
	500	250									
Bal. 2	250								Salaries Expense	e	656
									3,500		
Unused	d Supplies	173									
	300	100							Supplies Expens	e	668
Bal. 2	200								100		
Equ	ipment	183							Telephone Expen	se	669
2,0	000	800							150		
Bal. 1,2	200										

#### PROBLEM 2–3

	General Journal			
Date	Account/Explanation	PR	Debit	Credit
Apr. 2015	Cash		2,000	2,000
	Accounts Receivable Service Revenue		3,000	3,000
	Advertising Expense Salaries Expense Telephone Expense Cash		300 2,000 100	2,400
	curred. Accounts payable		1,000	1,000
	Truck Operation Expense Accounts Payable (e) To record bill received for truck repair expense.		500	500
	Cash Accounts Receivable		2,500	2,500
	Accounts Receivable Service revenue		1,500	1,500
	Rent Expense Prepaid Rent (h) To record expiry of a portion of prepaid rent.		500	500
	Supplies Expense Unused Supplies (i) To record supplies used, based on count of unused supplies at end of month.		150	150

PROBLEM 2-4

	General Journal			
Date	Account/Explanation	PR	Debit	Credit
Aug. 1	Cash		3,000	
	Share Capital			3,000
	To record issuance of share capital.			
1	Cash		10,000	
	Bank Loan			10,000
	To record amount borrowed from bank.			
1	Truck		8,000	
	Cash			8,000
_	To record purchase of a used truck.			
4	Prepaid Insurance		600	
	Cash			600
	To record payment of a one-year insur-			
-	ance policy.		2 000	
5	Cash		2,000	2 000
	Fees Earned To record collection of cash fees from a			2,000
7	customer. Accounts Receivable		5,000	
/	Fees Earned		5,000	5,000
	To record billings to customers.			3,000
9	Supplies Expense		250	
5	Cash		230	250
	To record payment of supplies used.			250
12	Unused Supplies		500	
	Accounts Payable			500
	To record purchase of supplies on ac-			
	count.			
15	Cash		1,000	
	Accounts Receivable			1,000
	To record collection of customer accounts.			
16	Advertising Expense		200	
	Cash			200
	To record payment of advertising ex-			
	pense.			
20	Accounts Payable		250	
	Cash			250
	To record payment made on account.			
25	Rent Expense		350	
	Salaries Expense		2,150	
	Telephone Expense		50	
	Truck Operation Expense		250	2 000
	Cash			2,800
20	To record cash payment of expenses.		6.000	
29	Accounts Receivable		6,000	6 000
	Fees Earned To record billings to customers.			6,000
	to record billings to customers.			

General Journal				
Date	Account/Explanation	PR	Debit	Credit
31	Insurance Expense		50	
	Prepaid Insurance			50
	To record insurance expired for August			
	(\$600/12 months).			
31	Supplies Expense		400	
	Unused Supplies			400
	To record supplies used; \$500 purchased			
	on Aug. 12 less \$100 still on hand.			

**NOTE**: No entry is recorded for August 28 because a transaction did not occur.

#### PROBLEM 2–5

#### **Trial Balance** At August 31, 2016 **Correct Balance** Incorrect Adjustments Debit Credit Debit Credit Debit Credit Cash 102,000 102,000 3 55,000 Accounts receivable 59,730 270 1 5,000 Prepaid expenses 2,000 6 6,000 8,000 5,500 Office supplies inventory 5,500 115,000 5 125,000 Equipment 10,000 Accounts payable 74,500 4 500 85,000 5 10,000 Unearned revenue 50,000 2 5,000 45,000 25,000 25,000 Share capital **Retained earnings** 50,500 50,500 Revenue 245,000 250,000 2 5,000 **Repairs** expense 1,000 4 500 1,500 25,000 Rent expense 25,000 Advertising expense 24,500 6 6,000 18,500 115,000 115,000 Salaries expense 449,730 445,000 21,770 26,500 455,500 455,500

Cushio Corp.

#### **PROBLEM 2–6**

1.

a. No entry

b.

General Journal				
Date	Account/Explanation	PR	Debit	Credit
	Prepaid expense		12,000	
	Cash			12,000

# c.

General Journal				
Date	Account/Explanation	PR	Debit	Credit
	Accounts payable Cash (\$115,000 × 50%)		57,500	57,500

# d. No entry

#### e.

General Journal					
Date	Date Account/Explanation PR Debit C				
	Cash		200,000		
	Unearned service revenue			200,000	

# f. No entry

# g. No entry

### h.

General Journal				
Date	Account/Explanation	PR	Debit	Credit
	Accounts receivable		12,000	
	Service revenue			12,000

i.

General Journal				
Date	Account/Explanation	PR	Debit	Credit
	Cash		6,000	
	Accounts receivable			6,00

j.

General Journal				
Date	Account/Explanation	PR	Debit	Credit
	Cash		20,000	
	Unearned service revenue			20,000

# k.

General Journal				
Date Account/Explanation PR Debit Cre				
	Cash		150,000	
	Note payable			150,000

# ١.

General Journal					
Date	Account/Explanation	PR	Debit	Credit	
	Cash		30,000 10,000		
	Equipment		10,000		
	Share capital			40,000	

#### m.

General Journal				
Date	Account/Explanation	PR	Debit	Credit
	Prepaid rent		18,000	
	Cash			18,000

#### n.

	General Journal					
Date	Account/Explanation	PR	Debit	Credit		
	Land		250,000			
	Building/Warehouse		60,000			
	Note payable			260,000		
	Cash			260,000 50,000		

### o. No entry

# p.

	General Journal				
Date	Account/Explanation	PR	Debit	Credit	
	Accounts receivable		30,000		
	Service revenue			30,000	

#### q.

	General Journal					
Date	Account/Explanation	PR	Debit	Credit		
	Equipment		8,000			
	Equipment			3,000		
	Cash			3,000 5,000		

r.

General Journal				
Date	Account/Explanation	PR	Debit	Credit
	Retained earnings		1,000	
	Cash			1,000

s.

General Journal					
Date	Account/Explanation	PR	Debit	Credit	
	Service revenue		2,000		
	Accounts receivable			2,000	

#### t.

	General Journal					
Date	Account/Explanation	PR	Debit	Credit		
	Salaries expense		35,000			
	Cash			35,000		

#### u.

General Journal				
Date	Account/Explanation	PR	Debit	Credit
	Utilities expense		1,800	
	Accounts payable			1,800

#### v.

General Journal					
Date	Account/Explanation	PR	Debit	Credit	
	Office equipment		5,000		
	Office supplies		2,000		
	Accounts payable			7,000	

### w. No entry

2.

# Stellar Services Ltd. Income Statement For the Two Months Ended January 31, 2016

#### Revenues

	\$ 65,000
\$ 500	
67,000	
6,300	73,800
	\$ (8,800)
	67,000

### Stellar Services Ltd. Statement of Changes in Equity For the Two Months Ended January 31, 2016

	Share	Retained	Total
	Capital	Earnings	Equity
Opening balance, December 31, 2015	\$108,000	\$ 90,000	\$198,000
Shares issued	40,000		40,000
Net loss		(8,800)	(8,800)
Dividends***		(1,000)	(1,000)
Ending balance	\$148,000	\$ 80,200	\$228,200

### Stellar Services Ltd. Balance Sheet At January 31, 2016

Assets		Liabilities		
Cash	\$377,500	Accounts payable	\$ 66,300	
Accounts receivable	119,000	Note payable	430,000	
Office supplies	9,000	Unearned consulting fees	220,000	
Prepaid expenses	30,000	Total liabilities		\$716,300
Land	250,000			
Building/Warehouse	60,000			
Equipment	60,000	Equity		
Office equipment	5,000	Share capital	\$148,000	
Furniture	15,000	Retained earnings	80,200	
Vehicle	19,000	Total equity		
		Total liabilities and equity		228,200
Total assets	\$944,500			\$944,500

PROBLEM 2-7

Date	Transaction	Journal	Subledger
Dec 1	Issued shares to the company's founder for cash	CR	
1	Issued a cheque for rent to the building owner	CD	
2	Purchased 100 books on credit from the publisher	Р	AP and MI
4	Borrowed money from bank (i.e. a note payable)	CR	
5	Purchased office furniture on account	Р	AP
6	Return 5 books to the publisher due to missing pages	Р	AP and MI
12	Sold 20 books to Fred's Cigar Store on account (credit)	S	AR and MI
13	Paid cash for a two-year insurance policy effective immediately	CD	
15	Paid cash for some office supplies	CD	
19	Issued a cheque to the bank for the note payable interest	CD	
20	Hired an employee and paid her first week's salary in cash	CD	
22	Sold 10 books for cash	CR	MI
27	Fred's Cigar Store returned five of the books purchased earlier and the amount	S	AR and MI
	owing was adjusted (accounts receivable)		
27	Received cash from Fred's Cigar Store for amount owing	CR	AR
28	Found an error in the accounting records and recorded a correcting entry	GJ	
29	Received cash from a customer for 100 books. 50% of the books will be sent	CR	MI
	immediately and the remained to be sent in January		
30	A cheque was issued for rent for January, 2018	CD	
30	Dividends were paid in cash to the company founder	CD	

#### PROBLEM 2-8

	Credit Sales Journal										S1
Date	Billing #	Customer	Ref		counts eivable	S	nsulting ervices evenue	I	/intage Model ine Sales	Other	Desc
				D	ebit 🛛		Credit		Credit		
Jun 2	17001	Cooper Co.		\$	8,000	\$	8,000				
Jun 6	17002	Mr. F. Scott			12,500			\$	12,500		
Jun 25	17003	Boyzee Villages Corp.			35,000		35,000				
Totals			ĺ	\$	55,500	\$	43,000	\$	12,500		

	Credit Purchases Journal									P1
Date	Inv #	Creditor	Ref	Accounts Payable	•	uipment Irchases		vertising xpense	Other Purchases	Desc
				Credit		Debit		Debit	Debit	
Jun 1		Bradley & Co.		\$ 12,000	\$	12,000				Equipment
Jun 10		Daily Gazette		1,200			\$	1,200		Advertising exp
Totals			ĺ	\$ 13,200	\$	12,000	\$	1,200		

			CR1								
					Sales		A	counts	Cash		
Date	Billing #	Customer	Ref	Cash	Discount		Re	ceivable	Sales	Other	Desc
				Debit	De	bit	Credit		Credit	Credit	
Jun 7		Cash sale		\$ 2,000					\$2,000		
Jun 8	17001	Cooper Co.		7,920	\$	80	\$	8,000			
Jun 11	Dep	Ft Robbins Br Builders		5,000						\$ 5,000	Unearned Consulting Fees
Jun 14		Bank of Trust		10,000						10,000	Note Payable
Jun 18	17002	F. Scott		5,000				5,000			
Jun 22		Shares Issued		5,000						5,000	Share Capital
Totals				\$34,920	\$	80	\$	13,000	\$2,000	\$20,000	

		Casł	າ Disbເ	ursements J	ourna	al					CD1
					Pure	chase	Ac	counts		Other	
Date	Chq #	Payee	Ref	Cash	Disc	count	Pa	ayable	Dis	bursements	Desc
				Credit	Cr	edit	l	Debit		Debit	
Jun 3	601	LRS Properties Ltd.		\$ 3,500					\$	3,500	Rent expense
Jun 4	602	Office Supplies Ltd.		1,240						1,240	Office supplies
Jun 9	603	Salary		1,400						1,400	Salary expense
Jun 10	604	Bradley & Co.		2,400			\$	2,400			
Jun 23	605	HTC Power Corp.		350						350	Utilities expense
Jun 28	606	Daily Gazette		1,188	\$	12		1,200			
Jun 29	607	Bill Sloan		200						200	Cash dividends
Jun 30	608	Bank of Trust		1,000						30	Interest expense
										970	Note payable
Jun 30	609	Salary		1,600						1,600	Salary expense
Totals			ĺ	\$12,878	\$	12	\$	3,600	\$	9,290	

	General Journal			GJ1
Date	Account/Explanation	PR	Debit	Credit
Jun 30	Interest expense Note payable Correction to Interest expense for the bank loan		5	5
Totals			5	5

Accounts Receivable Subledger									
Name: 0	Name: Cooper Co.								
Date	Ref	Debit	Credit	Balance					
Jun 2	17001	8,000		8,000					
Jun 8	17001		8,000	-					
Name: Mr. F. Scott									
Date	Ref	Debit	Credit	Balance					
Jun 6	17002	12,500		12,500					
Jun 18	17002		5,000	7,500					
Name: I	Name: Boyzee Villages Corp.								
Date	Ref	Debit	Credit	Balance					
Jun 25	17003	35,000		35,000					

Accounts Payable Subledger								
Name: Bradley & Co.								
Date	Ref	Debit	Credit	Balance				
Jun 1			12,000	12,000				
Jun 10		2,400		9,600				
Name: I	Daily G	azette						
Date	Ref	Debit	Credit	Balance				
Jun 10			1,200	1,200				
Jun 28		1,200		_				

Balance CR 43,000

Balance CR 12,500 CR 14,500

Balance DR

Balance DR 1,200 DR 1,188

Balance DR 3,500

Balance DR 3,000

Balance DR

Balance

DR

DR

350

30

35

80

		General	Ledger						General	Ledger	
Name:	Cash						Name: C	onsultir	ng Service	es Revenu	e
Date	Ref	Debit	Credit	Ba	alance		Date	Ref	Debit	Credit	
Jun 30	CR1	34,920		DR	34,920		Jun 30	S1		43,000	(
Jun 30	CD1		12,878	DR	22,042						
Name: A	Accoun	ts Receiva	ble				Name: V	intage I	Model Pla	ane Sales	
Date	Ref	Debit	Credit	Ba	alance		Date	Ref	Debit	Credit	
Jun 30	S1	55,500		DR	55,500		Jun 30	S1		12,500	(
Jun 30	CR1		13,000	DR	42,500		Jun 30	CR1		2,000	0
Name:	Office S	upplies					Name: Sa	ales Dis	count		
Date	Ref	Debit	Credit	Ba	alance		Date	Ref	Debit	Credit	
Jun 30	CD1	1,240		DR	1,240		Jun 30	CR1	80		
Name: Equipment					Name: Advertising Expenses						
Date	Ref	Debit	Credit	Ba	alance		Date	Ref	Debit	Credit	
Jun 30	P1	12,000		DR	12,000		Jun 30	P1	1,200		C
							Jun 30	CD1		12	C
Name: Accounts Payable						Name: R	ent Exp	ense			
Date	Ref	Debit	Credit	Ba	alance		Date	Ref	Debit	Credit	
Jun 30	P1		13,200	CR	13,200		June 30	CD1	3,500		C
Jun 30	CD1	3,600		CR	9,600						
Name:	Unearn	ed Consul	ting Fees				Name: Sa	alary Ex	pense		
Date	Ref	Debit	Credit	Ba	alance		Date	Ref	Debit	Credit	
Jun 30	CR1		5,000	CR	5,000		Jun 30	CD1	3,000		
Name: I	 Note Pa	vahle				-	Name: U	tilities I			
Date	Ref	Debit	Credit	R	alance	-	Date	Ref	Debit	Credit	
Jun 30	CR1	Debit	10,000	CR	10,000	-	Jun 30	CD1	350		
Jun 30	CD1	970	10,000	CR	9,030		Jun Ju	CDI	550		-
Jun 30	GJ1	570	5	CR	9,035		Name: In	terest l	Expense		
Name: S		apital		••••	5,000		Date	Ref	Debit	Credit	
Date	Ref	Debit	Credit	Ba	alance		Jun 30	CD1	30		
Jun 30	CR1		5,000	CR	5,000		Jun 30	GJ1	5		
Name:											
Date	Ref	Debit	Credit	Ba	alance						
Jun 30	CD1	200		DR	200						

Harmand Ltd.							
Trial Bala							
As at June 30	th, 20XX						
	Debit	Credit					
Cash	\$22 <i>,</i> 042						
Accounts receivable	42 <i>,</i> 500						
Office supplies	1,240						
Equipment	12,000						
Accounts payable		9,600					
Unearned consulting fees		5,000					
Note payable		9,035					
Share capital		5,000					
Cash dividends	200						
Consulting services revenue		43,000					
Vintage Model Plane Sales		14,500					
Sales discount	80						
Advertising expense	1,188						
Rent expense	3 <i>,</i> 500						
Salary expense	3,000						
Utilities expense	350						
Interest expense	35						
	\$86,135	\$86,135					

4.

# Harmand Ltd. Income Statement For the Month Ended June 30, 20XX

Revenues		
Consulting services revenue	\$43,000	
Vintage Model Plane Sales	14,500	\$57,500
Expenses		
Sales discount	\$80	
Advertising expense	1,188	
Rent expense	3,500	
Salary expense	3,000	
Utilities expense	350	
Interest expense	35	8,153
Net income		\$49,347

#### Harmand Ltd. Statement of Changes in Equity For the Month Ended June 30, 20XX

	Share Capital	Retained Earnings	Total Equity
Balance, beginning of period	\$ <sup>′</sup> –	\$ -	\$ _
Shares Issued	5,000		5,000
Net Income		49,347	49,347
Dividends		(200)	(200)
Ending Balance	\$5,000	\$49,147	\$54,147

Harmand Ltd. Balance Sheet At June 30, 20XX

Asse	ts						
Cash	\$22,042						
Accounts receivable	42,500						
Office supplies	1,240						
Equipment	12,000						
Total assets		\$77,782					
Liabilities							
Accounts payable	\$ 9,600						
Unearned consulting fees	5,000						
Note payable	9,035						
Total liabilities		23,635					
Equit	ty .						
Share capital	\$ 5 <i>,</i> 000						
Retained earnings	49,147						
Total equity		54,147					
Total liabilities and equity		\$77,782					

# **Chapter 3 Solutions**

General Journal									
Date	Account/Explanation	PR	Debit	Credit					
	Rent Expense Prepaid Rent (a) To record rent expense at year end.		300	300					
	Wages Expense Wages Payable		200	200					
	(b) To record accrued wages at year-end. Income Taxes Expense Income Taxes Payable		1,000	1,000					
	(c) To record income taxes. Unearned Commissions Revenue Commissions Earned		1,000	1,000					
	(d) To record commissions earned at year- end. Other Unearned Revenue		5,000						
	Revenue (e) To adjust unearned revenue to actual at year end.			5,000					
	Prepaid Advertising Advertising Expense		1,500	1,500					
	record prepaid advertising at year-end. Depreciation Expense – Equipment Accumulated Depreciation – Equip-		500	500					
	ment		225	225					
	(h) To correct supplies expense and adjust for unused supplies. Truck Expense		500						
	Accounts Payable			500					

PROBLEM 3-2

	General Journal								
Date	Account/Explanation	PR	Debit	Credit					
	Unused Supplies		100	100					
	Telephone Expense		75	75					
	Wages Expense Wages Payable		125	125					
	Depreciation Expense – Equipment Accumulated Depreciation – Equip- ment		100	100					
	(d) Rent Expense		500	500					
	Unearned Advertising Revenue Other Revenue (f)		500	500					
	Prepaid Insurance <sup>*</sup> Insurance Expense (g)		525	525					

\*\$900/12 months = \$75/month; 5 months have been used (August 1 to December 31 = 5 months); therefore 7 months  $\times$  \$75/month = \$525 remains unused.

PROBLEM 3–3

General Journal									
Date	Account/Explanation	PR	Debit	Credit					
	Interest Receivable		250						
	Interest Earned			250					
	(a)								
	Insurance Expense		200						
	Prepaid Insurance			200					
	(b)								
	Supplies Expense		200						
	Unused Supplies			200					
	(c)								
	Interest Expense		25						
	Interest Payable			25					
	(d)								
	Subscription Revenue		7,500						
	Unearned Subscription Revenue			7,500					
	(e) $(\$9,000 \times 5/6 \text{ mos.} = \$7,500)$		200						
	Salaries Expense		300	200					
	Salaries Payable			300					
	(f)		200						
	Prepaid Rent		300	200					
	Rent Expense			300					
	(g) Truck Operation Expanse		400						
	Truck Operation Expense		400	400					
	Accounts Payable			400					
	(h)								

PROBLEM 3-4

	General Journal									
Date	Account/Explanation	PR	Debit	Credit						
	Depreciation Expense – Truck Accumulated Depreciation – Truck (a) ( $$6,000 \times 6/48 \text{ mos.} = $750 - 600 = $150$ )		150	150						
	(b) No Entry Required Unused Supplies Supplies Expense		300	300						
	Rent Expense Prepaid Rent		400	400						
	Wages Expense		250	250						
	<ul> <li>(e)</li> <li>Interest Expense</li> <li>Interest Payable</li> <li>(f) (\$8,000 × 10% = \$800 - 600 = \$200)</li> </ul>		200	200						
	Utilities Expense Utilities Payable		150	150						
	Insurance Expense Prepaid Insurance (h) $($1,200 \times 1/12 \text{ mos.} = $100 \text{ prepaid};$		500	500						
	\$600 - 100 = \$500) Unearned Rent Revenue Rent Earned		600	600						
	(i) Commissions Earned Other Unearned Revenue (j)		2,000	2,000						

PROBLEM 3-5

# 1., 3., 4., and 6.

						Ro	oth Contrac	ctors C	orporatio	on							
Cash			101	Accounts			Share			Repa	ir			Rent			
(a)	5,000	(b)	1,200	Payable		210	Capital		320	Revenue 450		Expense		654			
(g)	800	(e)	1,800		(c)	10,000		(a)	5,000	(r)	2,000	(f)	4,500	(p)	400		
(i)	2,000	(h)	3,450		(d)	1,000						(g)	800				
(m)	2,000	(I)	3,225		(n)	100						(j)	6,500	Supp	olies		
					Bal.	11,100						(m)	2,000	Expe			668
Bal.	125													(d)	1,000	(q)	350
				Wages								Bal.	11,800	Bal.	650		
Αссоι				Payable		237											
Recei			110		(s)	1,500					rtising				ohone		
(f)	4,500	(i)	2,000							Expe			610	Expe			669
(j)	6,500			Unearned						(h)	350			(h)	75		
				Revenue		249				(I)	200						
Bal.	9,000				(r)	2,000				Bal.	550				k Opera	tion	
														Expe			670
Prepa										•	eciatio			(h)	425		
Insura		1	161								nse – Ti	ruck	624	(I)	375		
(e)	1,800	(o)	150							(t)	208			Bal.	800		
Bal.	1,650																
										Insur				Utilit			
	id Rent		162							Expe			631	Expe			676
(b)	1,200	(p)	400							(o)	150			(n)	100		
Bal.	800																
										Inter				Wag			
Suppl		1	173							Expe			632	Expe			677
(q)	350									(h)	100			(h)	2,500		
										( )	150			(I)	2,500		
				Accum. De	ep'n					Bal.	250			(s)	1,500		
Truck			184	Truck		194								Bal.	6,500		
(c)	10,000				(t)	208											

	General Journal			
Date	Account/Explanation	PR	Debit	Credit
	Cash		5,000	
	Share Capital			5,000
	(a)			
	Prepaid Rent		1,200	
	Cash			1,200
	(b)			
	Truck		10,000	
	Accounts Payable			10,000
	(c)			
	Supplies Expense		1,000	
	Accounts Payable			1,000
	(d)			
	Prepaid Insurance		1,800	
	Cash			1,800
	(e)			
	Accounts Receivable		4,500	
	Repair Revenue			4,500
	(f)			
	Cash		800	000
	Repair Revenue			800
	(g)		250	
	Advertising Expense		350	
	Interest Expense		100 75	
	Telephone Expense Truck Operation Expense		425	
	Wages Expense		2,500	
	Cash		2,500	3,450
	(h)			3,430
	Cash		2,000	
	Accounts Receivable		2,000	2,000
	(i)			2,000
	Accounts Receivable		6,500	
	Repair Revenue		-,	6,500
	(j)			- ,
	Advertising Expense		200	
	Interest Expense		150	
	Truck Operation Expense		375	
	Wages Expense		2,500	
	Cash			3,225
	(I)			
	Cash		2,000	
	Repair Revenue			2,000
	(m)			
	Utilities Expense		100	
	Accounts Payable			100
	(n)			

General Journal									
Date	Account/Explanation	PR	Debit	Credit					
	Insurance Expense Prepaid Insurance (o)		150	150					
	Rent Expense Prepaid Rent		400	400					
	Supplies		350	350					
	(q) Repair Revenue		2,000	2,000					
	Wages Expense Wages Payable		1,500	1,500					
	<ul> <li>Depreciation Expense – Truck</li> <li>Accumulated Depreciation – Truck</li> <li>(t) \$10,000/48 mos. = \$208 per month*</li> </ul>		208	208					

\*Recall that depreciation is always rounded to the nearest whole dollar because it is not 'exact'; depreciation is based on estimated useful life and estimated residual value.

# Roth Contractors Corporation Adjusted Trial Balance December 31, 2015

Determber 51, 2015		
	Account	Balances
	Debit	Credit
Cash	\$ 125	
Accounts Receivable	9,000	
Prepaid Insurance	1,650	
Prepaid Rent	800	
Supplies	350	
Truck	10,000	
Accumulated Depreciation – Truck		\$ 208
Accounts Payable		11,100
Wages Payable		1,500
Unearned Revenue		2,000
Share Capital		5,000
Repair Revenue		11,800
Advertising Expense	550	
Depreciation Expense – Truck	208	
Insurance Expense	150	
Interest Expense	250	
Rent Expense	400	
Supplies Expense	650	
Telephone Expense	75	
Truck Expense	800	
Utilities Expense	100	
Wages Expense	6,500	
Totals	\$31,608	\$31,608

# PROBLEM 3–6

1. The general journal is as follows:

	General Journal								
Date	Account/Explanation	PR	Debit	Credit					
Dec. 31	Repair Revenue		11,800	11,800					
31	Income Summary         Advertising Expense         Depreciation Expense – Truck         Insurance Expense         Interest Expense         Rent Expense         Supplies Expense         Telephone Expense         Truck Expense         Utilities Expense         Wages Expense         To close expense accounts to income summary.		9,683	550 208 150 250 400 650 75 800 100 6,500					
31	Income Summary Retained Earnings To close net income in income summary to retained earnings.		2,117	2,117					

2. The post-closing trial balance is as follows:

# Roth Contractors Corporation Post-Closing Trial Balance December 31, 2015

	Debits	Credits
Cash	\$ 125	
Accounts receivable	9 <i>,</i> 000	
Prepaid insurance	1,650	
Prepaid rent	800	
Supplies	350	
Truck	10,000	
Accumulated depreciation – truck		\$ 208
Accounts payable		11,100
Wages payable		1,500
Unearned revenue		2,000
Share capital		5,000
Retained earnings		2,117
Totals	\$21,925	\$21,925

1., 3., 6., and 8.

					Ра	acker Co	orporation										
Cash	101	Furniture	182	Accounts			Share			Co	ommissic	ons		Ir	surance	9	
12,000		3,000		Payable		210	Capital		320		Earned		410	E	Expense		631
		, i				4,400			52,100				37,900		1,800	(a)	900
Accounts		Equipment	183									(g)	750	Bal.	900		
Receivable	110	20,000		Interest			Retaine	d		(j)	38,650		38,650			(k)	900
3,600				Payable		222	Earning		340			Bal.	0	Bal.	0		
		Accumulated		(	f)	208		(I)	6,967								
Prepaid		Depreciation									ubscripti				nterest		
Insurance	161	– Building	191	Salaries			Income				Revenue		480	E	Expense		632
(a) 900		(c)	1,200	Payable		226	Summar		360	(h)	2,000		32,700		2,365	1	
				(	i)	325	(k) 62,383	(j)	69,350	<i>.</i>		Bal.	30,700	(f)	208		
	470	Accumulated					(l) 6,967			<u>(j)</u>	30,700			Bal.	2,573		
Supplies	173	Depreciation	403	Unearned Co	mmis					Bal.	0					(k)	2,573
2,500		– Furniture	192	Revenue		242		Bal.	0		بالمتحاسم الم			Bal.	0		
(b) 350 Bal. 2,850		(d)	300	(g) 750	Bal.	1,200 450				Α	dvertisir	0	C10				
Bal. 2,850		Accumulated		6	odi.	450					Expense		<u>610</u> 4,300		Salaries		656
Land	180	Depreciation		Unearned Sul	hccrir	ations				Bal.	4,300		4,500		Expense 33,475		050
15,000	100	– Equipment	193	Revenue	nscrib	250				Dai.	0			(i)	325		
15,000			1,000	Revenue		800				Depreciation Expense		Doprociation Exponso			33,800		
Building	181	(e)	1,000	(	h)	2,000					– Buildin		621	Dai.	55,800		33,800
60,000	101				<u> </u>	2,800				(c)	1,200	0	1,200	Bal.	0		33,000
00,000				-		2,000				Bal.	0		1,200	Dun	Ū	I	
				Bank Loan						24.1	Ũ	I		S	Supplies		
				Long Term		271				De	epreciatio	on Ex	pense		Expense		668
						17,600					· · Furnitui		. 622		15,800		350
				I						(d)	300	(k)	300	Bal.	15,450		
										Bal.	0					(k)	15,450
														Bal.	0		
										De	epreciati	on Ex	pense				
											quipmer		623	, I	Utilities		
										(e)	1,000		1,000	E	Expense		676
										Bal.	0				2,860		2,860
														Bal.	0		

Chapter 3 Solutions 
733

# 2. Adjusting entries:

General Journal									
Date	Account/Explanation	PR	Debit	Credit					
Aug. 31	Prepaid Insurance Insurance Expense (a) (\$1,800 × 6/12 mos. = \$900)		900	900					
31	Supplies		350	350					
31	Depreciation Expense – Building Accumulated Depreciation – Building . (c) ( $$60,000 \times 12/600 \text{ mos.} = $1,200$ )		1,200	1,200					
31	Depreciation Expense – Furniture Accumulated Depreciation – Furniture (d) ( $$3,000 \times 12/120 \text{ mos.} = $300$ )		300	300					
31	Depreciation Expense – Equipment Accumulated Depreciation – Equip- ment		1,000	1,000					
31	(e) (\$20,000 × 12/240 mos. = \$1,000) Interest Expense Interest Payable (f)		208	208					
31	Unearned Commissions Revenue Commissions Earned		750	750					
31	Subscription Revenue Unearned Subscriptions Revenue (h)		2,000	2,000					
31	Salaries Expense Salaries Payable		325	325					

4. The adjusted trial balance is as follows:

# Packer Corporation Adjusted Trial Balance August 31, 2015

August 51, 2015		
	Account	Balances
	Debit	Credit
Cash	\$ 12,000	
Accounts Receivable	3,600	
Prepaid Insurance	900	
Supplies	2,850	
Land	15,000	
Building	60,000	
Furniture	3,000	
Equipment	20,000	
Accumulated Depreciation – Building		\$ 1,200
Accumulated Depreciation – Furniture		300
Accumulated Depreciation – Equipment		1,000
Accounts Payable		4,400
Interest Payable		208
Salaries Payable		325
Unearned Commissions Revenue		450
Unearned Subscriptions Revenue		2,800
Bank Loan- Long Term		47,600
Share Capital		52,100
Commissions Earned		38,650
Subscription Revenue		30,700
Advertising Expense	4,300	
Depreciation Expense – Building	1,200	
Depreciation Expense – Furniture	300	
Depreciation Expense – Equipment	1,000	
Insurance Expense	900	
Interest Expense	2,573	
Salaries Expense	33,800	
Supplies Expense	15,450	
Utilities Expense	2,860	
	\$179,733	\$179,733

5. The income statement, statement of changes in equity, and balance sheet are as follows:

# Packer Corporation Income Statement For the Year Ended August 31, 2015

\$38,650	
30,700	
	\$69,350
4,300	
1,200	
300	
1,000	
900	
2,573	
33,800	
15,450	
2,860	
	62,383
	\$ 6,967
	30,700 4,300 1,200 300 1,000 900 2,573 33,800 15,450

Packer Corporation Statement of Changes in Equity							
For the Yea	For the Year Ended August 31, 2015						
Share Retained Total							
	Capital Earnings Equity						
Opening Balance	\$	-0-	\$	-0-	\$	-0-	
Shares Issued 52,100 -0-					52	2,100	
Net Income	ne 6,967		e	5,967			
Ending Balance	\$52	2,100	\$6	5,967	\$59	9,067	

# Packer Corporation Balance Sheet At August 31, 2015

#### Assets

ASSELS		
Cash		\$12,000
Accounts Receivable		3,600
Prepaid Insurance		900
Supplies		2,850
Land		15,000
Buildings	\$60,000	
Less: Accum. Depreciation	1,200	58,800
Furniture	\$3,000	
Less: Accum. Depreciation	300	2,700
Equipment	\$20,000	
Less: Accum. Depreciation	1,000	19,000
Total Assets		\$114,850
Liabilities		
Accounts Payable		\$4,400
Interest Payable		208
Salaries Payable		325
Unearned Commissions Revenue		450
Unearned Subscriptions		2,800
Bank Loan – Long-Term		47,600
Total Liabilities		55,783
Equity		
Share Capital	\$52,100	
Retained Earnings	6,967	
Total Equity		59,067
Total Liabilities and Equity		\$114,850

6. Closing entries:

General Journal						
Date	Account/Explanation	PR	Debit	Credit		
Aug. 31	Commissions Earned		38,650			
	Subscription Revenue		30,700			
	Income Summary			69,350		
	(j)					
31	Income Summary		62,383			
	Advertising Expense			4,300		
	Depreciation Expense – Building			1,200		
	Depreciation Expense – Furniture			300		
	Depreciation Expense – Equipment			1,000		
	Insurance Expense			900		
	Interest Expense			2,573		
	Salaries Expense			33,800		
	Supplies Expense			15,450		
	Utilities Expense			2,860		
	(k)					
31	Income Summary		6,967			
	Retained Earnings			6,967		
	(I)					

Note: The closing entries were posted into the T-accounts as (j), (k), and (l).

7. The post-closing trial balance:

# Packer Corporation Post-Closing Trial Balance August 31, 2015

August 31, 2015		
	Account	Balances
	Debit	Credit
Cash	\$ 12,000	
Accounts Receivable	3,600	
Prepaid Insurance	900	
Unused Supplies	2,850	
Land	15,000	
Building	60,000	
Furniture	3,000	
Equipment	20,000	
Accumulated Depreciation – Building		\$ 1,200
Accumulated Depreciation – Furniture		300
Accumulated Depreciation – Equipment		1,000
Accounts Payable		4,400
Interest Payable		208
Salaries Payable		325
Unearned Commissions Revenue		450
Unearned Subscriptions Revenue		2,800
Bank Loan – Long-Term		47,600
Share Capital		52,100
Retained Earnings		6,967
	\$117,350	\$117,350

#### PROBLEM 3-8

#### 1. a.

	General Journal					
Date	Account/Explanation	PR	Debit	Credit		
Jun 30	Accounts receivable		45,000			
	Service revenue			45,000		

#### b.

General Journal					
Date	Account/Explanation	PR	Debit	Credit	
Jun 30	Advertising expense		500		
	Prepaid advertising expense			500	

General Journal						
Date	Account/Explanation	PR	Debit	Credit		
Jun 30	Shop supplies expense           Shop supplies           (\$1,500 - \$1,200)		300	300		

# d.

	General Journal						
Date	Account/Explanation	PR	Debit	Credit			
Jun 30	Depreciation expense		79				
	Accumulated depreciation, equipment			79			
	$(\$10,000 - \$500) \div 120$ months						

#### e.

General Journal				
Date	Account/Explanation	PR	Debit	Credit
Jun 30	Unearned service revenue		5,000	
	Service revenue			5,000

### f.

General Journal						
Date	Account/Explanation	PR	Debit	Credit		
Jun 30	Salaries expense		5,800			
	Accrued salaries payable			5,800		

### g.

General Journal						
Date	Account/Explanation	PR	Debit	Credit		
Jun 30	Utilities expense		3,500			
	Accounts payable			3,500		

#### h.

General Journal						
Date	Account/Explanation	PR	Debit	Credit		
Jun 30	Cash		7,800			
	Accounts receivable			7,800		

# i.

General Journal							
Date	Account/Explanation	PR	Debit	Credit			
Jun 30	Depreciation expense		107				
	Accumulated depreciation, building			107			
	(\$74,000 - \$10,000) ÷ 600 months						

j.

General Journal					
Date	Account/Explanation	PR	Debit	Credit	
Jun 30	Prepaid rent expense		5,000		
	Rent expense			5,000	

## k.

	General Journal						
Date	Account/Explanation	PR	Debit	Credit			
Jun 30	Interest expense		100				
	Interest payable			100			
	(\$20,000 $ imes$ 6% $ imes$ 1 $\div$ 12)						

## ١.

General Journal					
Date	Account/Explanation	PR	Debit	Credit	
Jun 30	Income tax expense		3,000		
	Income taxes payable			3,000	

### m.

General Journal						
Date	Account/Explanation	PR	Debit	Credit		
Jun 30	Accounts receivable		9,000			
	Service revenue			9,000		

#### n.

General Journal						
Date	Account/Explanation	PR	Debit	Credit		
Jun 30	Insurance expense		75			
	Prepaid insurance			75		
	(\$1,800 $ imes$ 1 $\div$ 24)					

#### о.

	General Journal						
Date	Account/Explanation	PR	Debit	Credit			
Jun 30	Insurance expense		2,400				
	Prepaid insurance			2,400			
	(\$4,500 - \$1,800) = \$2,700 - \$300						

742 Solutions To Problems

		uertin Quick Fix Trial Balance				
		t October 31, 2				
		Trial Balance	,	ments	•	rial Balance
	Debit	Credit	Debit	Credit	Debit	Credit
Cash	\$ 50,400		\$ 7800		\$ 58,200	
Accounts receivable	25,000		45,000 9,000	7,800	71,200	
Shop supplies	1,500			300	1,200	
Prepaid insurance expense	4,500			75	2,025	
				2,400		
Prepaid advertising expense	2,000			500	1,500	
Prepaid rent expense	_		5,000		5,000	
Building	74,000				74,000	
Accumulated depreciation, building		_		107		107
Equipment	10,000				10,000	
Accumulated depreciation, equipment		\$ 2,000		79		2,079
Accounts payable		12,000		3,500		15,500
Accrued salaries payable		-		5,800		5,800
Interest payable		_		100		100
Income taxes payable		_		3,000		3,000
Notes payable		20,000		,		20,000
Unearned service revenue		30,000	5,000			25,000
Share capital		1,000	,			1,000
Retained earnings		40,400				40,400
Service revenue		125,000		45,000		184,000
		,		5,000		,
				9,000		
Salaries expense	22,000		5,800	,	27,800	
Insurance expense	,		, 75		2,475	
			2,400		, -	
Interest expense	_		100		100	
Shop supplies expense	200		300		500	
Advertising expense	2,200		500		2,700	
Depreciation expense	1,400		79		1,586	
	,		107		,	
Maintenance service expenses	5,200		,		5,200	
Rent expense	20,000			5,000	15,000	
Income tax expense			3,000	_,	3,000	
Utilities expense	12,000		3,500		15,500	
	,		_,			
	\$230,400	\$230,400	\$87,661	\$87,661	\$296,986	\$296,986

#### PROBLEM 3–9

## Smith and Smith Co. Income Statement For the Month Ended June 30, 2016

<b>Revenues</b> Service revenue		\$184,000
Expenses		
Salaries expense	\$27,800	
Insurance expense	2,475	
Interest expense	100	
Shop supplies expense	500	
Advertising expense	2,700	
Depreciation expense	1,586	
Maintenance service expense	5,200	
Rent expense	15,000	
Income tax expense	3,000	
Utilities expense	15,500	73,861
Net loss		\$110,139

## Smith and Smith Co. Statement of Changes in Equity For the Month Ended June 30, 2016

	Share	Retained	Total
	Capital	Earnings	Equity
Opening balance, June 1, 2016	\$1,000	\$ 40,400	\$ 41,400
Net income		110,139	110,139
Ending balance	\$1,000	\$150,539	\$151,539

Smith and Smith Co.
Balance Sheet
At June 30, 2016

Assets Cash Accounts receivable Shop supplies Prepaid insurance expense Prepaid advertising expense Repaid rent expense Building Accumulated depreciation, building	74,000 (107)	\$ 58,200 71,200 2,025 1,500 5,000 73,893	Liabilities Accounts payable Accrued salaries Interest payable Income taxes payable Note payable Unearned consulting fees Total liabilities	\$ 15,500 5,800 100 3,000 20,000 25,000	\$ 69,400
Equipment Accumulated depreciation, equipment Total assets	10,000 (2,079)	7,921	Equity Share capital Retained earnings Total equity Total liabilities and equity	\$ 1,000 150,539	151,539 \$220,939

#### PROBLEM 3-10

#### a. 1. Close revenue accounts to income summary account.

	General Journal							
Date	Account/Explanation	PR	Debit	Credit				
Jun 30	Services revenue		184,000					
	Income summary			184,000				

#### 2. Close expense accounts to income summary account.

General Journal				
Date	Account/Explanation	PR	Debit	Credit
Jun 30	Income summary Salaries expense Insurance expense Interest expense Shop supplies expense Advertising expense		73,861	27,800 2,475 100 500 2,700
	Depreciation expense Maintenance service expenses Rent expense Income tax expense Utilities expense			1,586 5,200 15,000 3,000 15,500

3. Close the income summary account to retained earnings.

	General Journal				
Date	Date Account/Explanation PR Debit Credit				
Jun 30	Income summary		110,139		
	Retained earnings			110,139	

4. Close dividends to retained earnings: No entry required.

b.

Smith and Smith Trial Balance At June 30, 201 Post-Closing Trial Ba	.6	
	Debit	Credit
Cach		Creuit
Cash	\$ 58,200	
Accounts receivable	71,200	
Shop supplies	1,200	
Prepaid insurance expense	2,025	
Prepaid advertising expense	1,500	
Prepaid rent expense	5,000	
Building	74,000	
Accumulated depreciation, building		\$ 107
Equipment	10,000	
Accumulated depreciation, equipment		2,079
Accounts payable		15,500
Accrued salaries payable		5,800
Interest payable		100
Income taxes payable		3,000
Notes payable		20,000
Unearned service revenue		25,000
Share capital		1,000
Retained earnings		150,539
	\$223,125	\$223,125

# **Chapter 4 Solutions**

PROBLEM 4-1

## Norman Company Ltd. Balance Sheet At December 31, 2015

#### Assets

,,,,,,,,,,,,,,,,,,,,,,,,,,,,,,,,,,,,,,,		
Current		
Cash	\$250	
Accounts Receivable	138	
Notes Receivable	18	
Prepaid Insurance	12	
Unused Office Supplies	70	
Total Current Assets		\$488
Property, Plant, and Equipment		
Land	115	
Building	400	
Equipment	140	
Net Property, Plant, and Equipment		655
Total Assets		\$1,143
Liabilities		
Current		
Accounts Payable	\$125	
Bank Loan	110	
Salaries Payable	14	
Total Current Liabilities		\$249
Non-current		
Mortgage Payable		280
Total Liabilities		529
Equity		
Share Capital	400	
Retained Earnings	214	
Total Equity		614
Total Liabilities and Equity		\$1,143

### PROBLEM 4-2

1. Calculation of net income:

748 Solutions To Problems

Revenue	\$80,000
Salaries Expense	(39,000)
Depreciation	(1,100)
Interest	(1,300)
Income Taxes	(2,300)
Advertising	(7,200)
Insurance	(1,200)
Utilities	(3,600)
Telephone	(1,100)
Rent	(17,950)
Net Income	\$5,250

2. The statement of changes in equity is as follows:

Dark Edge Sports Inc.					
Statement of Changes in Equity					
For the Year Ende	ed Decembe	er 31, 2015			
	Share	Retained	Total		
	Earnings	Equity			
Opening Balance	\$3,000	\$2,000	\$5,000		
Net Income		5,250	5,250		
Dividends		(600)	(600)		
Ending Balance	\$3,000	\$6,650	\$9 <i>,</i> 650		
Net Income Dividends	<i>Capital</i> \$3,000	Earnings \$2,000 5,250 (600)	Equity \$5,000 5,250 (600		

3. The balance sheet is as follows:

## Dark Edge Sports Inc. Balance Sheet At December 31, 2015

#### Assets

Current		
Cash		\$1,500
Accounts Receivable		18,700
Prepaid Expenses (1,300 $+$ 600)		1,900
Total Current Assets		22,100
Property, Plant, and Equipment Equipment	\$12,500	,
Less: Accumulated Depreciation	2,000	
Net Property, Plant, and Equipment	,	10,500
Total Assets		\$32,600
		+/
Liabilities		
Current		
Bank Loan*	\$10,000	
Accounts Payable	8,350	
Income Taxes Payable	4,600	
Total Current Liabilities	,	\$22,950
		. ,
Equity Share Capital	3,000	
Retained Earnings	6,650	
Total Equity		9,650
Total Liabilities and Equity		\$32,600
iotal Elasintico una Equity		<i>432,000</i>

#### \*Alternately, with appropriate disclosure, "Borrowings"

4. Amount by which total current liabilities exceed total current assets:

Current Assets	\$22,100	
Current Liabilities	22,950	
Difference	\$	850

- 5. After the \$5,000 bank loan is received, both current assets and current liabilities will increase by the same amount (Debit to Cash; credit to Bank Loan). The difference will remain \$850.
- 6. The company appears to have negative working capital (current assets less current liabilities) with or without the loan. More information should be requested, such as why the loan is needed. If it will be used to purchase a non-current asset like more equipment, perhaps the loan repayment terms should be extended by several years in which case the loan would be classified as a long-term liability causing working capital to be positive instead of negative as a result of the loan.

#### PROBLEM 4–3

1. 1. Close revenue accounts to income summary account.

	General Journal				
Date	DateAccount/ExplanationPRDebitCredit				
Jun 30	Revenue		135,000		
	Income summary			135,000	

2. Close expense accounts to income summary account.

	General Journal							
Date	Account/Explanation PR Debit Credit							
Jun 30	Income summary		155,092					
	Advertising expense			5,670				
	Depreciation expense			3,332				
	Income tax expense			6,300				
	Insurance expense			5,180				
	Interest expense			210				
	Rent expense			31,500				
	Salaries expense			58,380				
	Shop supplies expense			1,050				
	Utilities expense			32,550				
	Repairs expense			10,920				

3. Close the income summary account to retained earnings.

	General Journal			
Date	Account/Explanation	PR	Debit	Credit
Jun 30	Retained earnings		20,092	
	Income summary			20,092

4. Close dividends to retained earnings.

General Journal				
Date	Account/Explanation	PR	Debit	Credit
Jun 30	Retained earnings		7,000	
	Cash dividends			7,000

#### MayBee Services Ltd. Balance Sheet At June 30, 2016

Assets				Liabilities		
Cash			\$122,220	Accounts payable		\$ 32,550
Accounts receivable			149,520	Accrued salaries payable		12,180
Office supplies			2,520	Income taxes payable		6,300
Prepaid insurance expense			17,906	Interest payable		210
Total current assets			292,166	Current portion of long-term debt		14,000
				Unearned revenue		52,500
Property, Plant and Equipment				Total current liabilities		117,740
Building	\$145,400					
Accumulated depreciation, building	(280)	\$145,120		Long-term Liabilities		
Equipment	21,000	-		Notes payable		28,000
Accumulated depreciation, equipment	(4,480)	16,520	_ 161,640	Total liabilities		145,740
Intangible assets				Equity		
Trademark			10,000	Share capital	\$ 2,100	
			-	Retained earnings	315,966*	
				Total equity		318,066
Total assets			\$463,806	Total liabilities and equity		\$463,806

\* Retained earnings (343,058 - 7,000 - 20,092) = 315,966

## MayBee Services Ltd. Post-closing Trial Balance At June 30, 2016

	Debit	Credit
Cash	\$122,220	
Accounts receivable	149,520	
Office supplies	2,520	
Prepaid insurance expense	17,906	
Building	145,400	
Accumulated depreciation, building		\$ 280
Equipment	21,000	
Accumulated depreciation, equipment		4,480
Trademark	10,000	
Accounts payable		32,550
Accrued salaries payable		12,180
Income taxes payable		6,300
Interest payable		210
Unearned revenue		52,500
Notes payable*		42,000
Share capital		2,100
Retained earnings		315,966
	\$468,566	\$468,566

\* The notes payable account is not separated into two accounts for current and long-term portions. The disclosure of the current and long-term portions is for reporting purposes only.

#### PROBLEM 4-4

1.

2.

		Jennette Ltd.				
	-	sted Trial Bala				
	At Se	ptember 30, 2	016			
	Unadjusted	Trial Balance	Adjust	tments	Adjusted T	rial Balance
	Debit	Credit	Debit	Credit	Debit	Credit
Accounts payable		\$ 39,983				\$ 39,983
Accounts receivable	\$ 321,468		\$20,000		\$ 341,468	
Accrued salaries payable		21,909		\$ 2,500		24,409
Accumulated depreciation, building		9,632		8,504		18,136
Accumulated depreciation, vehicle		602		3,000		3,602
Advertising expense	12,191				12,191	
Building	312,610				312,610	
Cash	262,773				262,773	
Cash dividends	15,050				15,050	
Copyright	21,500				21,500	
Depreciation expense	7,164		8,504		18,668	
			3,000			
Income tax expense	13,545				13,545	
Income taxes payable		13,545				13,545
Insurance expense	11,137		4,249		15,386	
Interest expense	452				452	
Interest payable		4,730				4,730
Mortgage payable, due 2019		90,300				90,300
Office supplies	5,418				5,418	
Prepaid insurance expense	8,498			4,249	4,249	
Prepaid rent expense			5,150		5,150	
Rent expense	67,725			5,150	62,575	
Repairs expense	23,478				23,478	
Retained earnings		737,575				737,575
Revenue		290,250		20,000		360,250
				50,000		
Salaries expense	155,517		2,500		158,017	
Share capital		4,515				4,515
Shop supplies expense	2,259				2,259	
Unearned revenue		112,875	50,000			62,875
Utilities expense	39,981				39,981	
Vehicle	45,150				45,150	
	\$1,325,916	\$1,325,916	\$93,403	\$93,403	\$1,359,920	\$1,359,920

#### Jennette Ltd. Balance Sheet At September 30, 2016

Assets				Liabilities			
Cash			\$262,773	Accounts payable			\$ 39,983
Accounts receivable			341,468	Accrued salaries payable			24,409
Office supplies			5,418	Income taxes payable			13,545
Prepaid insurance expense			4,249	Interest payable			4,730
Prepaid rent expense			5,150	Current portion of long-term debt			30,000
Total current assets			619,058	Unearned revenue			62,875
				Total current liabilities			175,542
Property, Plant and Equipment							
Building	\$312,610			Long-term Liabilities			
Accumulated depreciation, building	(18,136)	\$294,474		Notes payable			60,300
Vehicle	45,150			Total liabilities			235,842
Accumulated depreciation, vehicle	(3,602)	41,548	336,022				
			_	Equity			
Intangible assets				Share capital	\$	4,515	
Copyright			21,500	Retained earnings	73	86,223*	
				Total equity	-		740,738
Total assets			\$976,580	Total liabilities and equity			\$976,580

Net income  $(360,\!250-12,\!191-18,\!668-13,\!545-15,\!386-452-62,\!575-23,\!478-158,\!017-2,\!259-39,\!981)=13,\!698$ 

\* Retained earnings (\$737,575 + 13,698 - 15,050) = 736,223

# **Chapter 5 Solutions**

## PROBLEM 5-1

1. The Salem Corp. general journal is as follows:

	General Journal			
Date	Account/Explanation	PR	Debit	Credit
Jul. 2	Cash		5,000	5,000
2	Merchandise Inventory Accounts Payable To record Purchases on credit 2/10, n/30,		3,500	3,500
2	from Blic Pens, Ltd. Accounts Receivable Sales To record sale to Spellman Chair Rentals,		2,000	2,000
	Inc.; terms 2/10, n/30. Cost of Goods Sold Merchandise Inventory To record the cost of sales.		1,200	1,200
3	Rent Expense		500	500
5	Equipment Cash To record purchase of equipment.		1,000	1,000
8	Cash Sales To record cash sale to Ethan Matthews Furniture Ltd.		200	200
	Cost of Goods Sold Merchandise Inventory To record the cost of sales.		120	120
8	Merchandise Inventory Accounts Payable To record purchase of merchandise inven- tory; terms 2/15, n/30, from Shaw Distrib-		2,000	2,000
9	utors, Inc. Cash		1,960 40	2,000

	General Journal			
Date	Account/Explanation	PR	Debit	Credit
10	Accounts Payable Cash Merchandise Inventory To record payment to Blic Pens Ltd. less the discount.		3,500	3,430 70
10	Merchandise Inventory Accounts Payable To record purchase of merchandise inven- tory from Peel Products, Inc.; terms n/30.		200	200
Jul. 15	Accounts Receivable Sales To record sale to Eagle Products Corp. 2/10, n/30.		2,000	2,000
	Cost of Goods Sold Merchandise Inventory To record the cost of sales.		1,300	1,300
15	Merchandise Inventory Accounts Payable To record purchase of merchandise inven- tory from Bevan Door, Inc.; terms 2/10, n/30.		1,500	1,500
15	Accounts Payable Merchandise Inventory To record credit memo from Shaw Distrib- utors, Inc.		100	100
16	Sales Returns and Allowances Accounts Receivable To record return of defective items sold to Eagle Products Corp.; inventory scrapped.		200	200
20	Accounts Receivable Sales To record sale to Aspen Promotions, Ltd. 2/10, n/30.		3,500	3,500
20	Cost of Goods Sold Merchandise Inventory To record the cost of sales.		2,700	2,700
20	Accounts Payable Cash Merchandise Inventory To record payment of half of the amount due to Shaw Distributors, Inc. less memo and less discount.		950	931 19

General Journal				
Date	Account/Explanation	PR	Debit	Credit
24	Cash		882	
	Sales Discounts		18	
	Accounts Receivable			900
	To record receipt of half of the amount			
	due from Eagle Products Corp.; 2,000 –			
24	200  return = 1,800/2 = 900.		4 500	
24	Accounts Payable		1,500	1 470
	Cash			1,470 30
	To record payment made to Bevan Door,			50
	Inc. less discount.			
26	Accounts Receivable		600	
	Sales			600
	To record sale to Longbeach Sales, Ltd. for			
	terms 2/10, n/30.			
	Cost of Goods Sold		400	
	Merchandise Inventory			400
	To record the cost of sales.			
Jul. 26	Merchandise Inventory		800	
	Accounts Payable			800
	To record purchase from Silverman Co. for			
	terms 2/10, n/30.			
31	Merchandise Inventory		350	250
	Cash			350
	To record payment to Speedy Transport			
	Co. for July transport of inventory to ware-			
	house.			

2. The unadjusted ending balance in merchandise inventory is as follows:

Merchandise Inventory				
2-Jul	3,500	1,200	2-Jul	
8-Jul	2,000	120	8-Jul	
10-Jul	200	70	10-Jul	
15-Jul	1,500	1,300	15-Jul	
26-Jul	800	100	15-Jul	
31-Jul	350	2,700	20-Jul	
		19	20-Jul	
		30	24-Jul	
		400	26-Jul	
Unadj. Bal.	2,411			

3. The general journal entry is as follows:

#### 758 Solutions To Problems

	General Journal			
Date	Account/Explanation	PR	Debit	Credit
July 31	Cost of Goods Sold		11	
	Merchandise Inventory			11
	To record adjustment to merchandise in-			
	ventory calculated as $2,411 - 2,400 =$			
	\$11.			

## PROBLEM 5-2

Sales	\$37,800
Less: Sales Returns and Allowances	690
Sales Discounts	310
Net Sales	\$36,800
Cost of Goods Sold	26,800
Gross Profit	\$10,000

## PROBLEM 5-3

1. The income statement and statement of changes in equity are as follows:

#### Acme Automotive Inc. Income Statement Year Ended December 31, 2015

Sales			\$310,000
Less: Sales returns and allowances		\$2,900	
Sales discounts		1,300	4,200
Net sales			\$305,800
Cost of goods sold			126,000
Gross profit			\$179,800
Operating expenses:			
Selling expenses:			
Advertising expense	\$14,000		
Commissions expense	29,000		
Delivery expense	14,800		
Rent expense	19,440		
Sales salaries expense	26,400		
Total selling expenses		\$103,640	
General and administrative expenses:			
Depreciation expense	\$12,000		
Insurance expense	10,400		
Office supplies expense	3,100		
Rent expense	12,960		
Telephone expense	1,800		
Utilities expense	4,200		
Wages expense – office	14,300		
Total general and administrative expenses		58,760	
Total operating expenses			162,400
Income from operations			\$17,400
Other revenues and expenses:			
Rent revenue		\$19,200	
Interest expense		(840)	18,360
Income before tax			\$35,760
Income tax expense			4,200
Net income			\$31,560

Acme Automotive Inc. Statement of Changes in Equity Year Ended December 31, 2015					
	Share	Retained	Total		
	Capital	Earnings	Equity		
Opening balance	\$50,000	\$12 <i>,</i> 440	\$62 <i>,</i> 440		
Shares issued	20,000		20,000		
Net income		31,560	31,560		
Dividends		(11,000)	(11,000)		
Ending balance	\$70,000	\$33,000	\$103,000		

## 2. Closing entries:

	General Journal			
Date	Account/Explanation	PR	Debit	Credit
Dec. 31	Sales Rent Sales Income Summary (to close credit balance temporary ac- counts)		310,000 19,200	329,200
31	Income Summary Sales Returns and Allowances Sales Discounts Cost of Goods Sold Advertising Expense Commissions Expense Delivery Expense Sales Salaries Expense Depreciation Expense Insurance Expense Office Supplies Expense Telephone Expense Utilities Expense Wages Expense – Office Income Tax Expense (to close debit balance temporary ac- counts)		297,640	2,900 1,300 126,000 14,000 29,000 14,800 32,400 26,400 12,000 10,400 3,100 1,800 4,200 14,300 840 4,200
31	Income Summary Retained Earnings (to close Income Summary to Retained Earnings)		31,560	31,560
31	Retained Earnings		11,000	11,000

Answers for the missing boxes are in the colored cells.

Inventory, opening balance Plus: purchases 250,0	55,000 100
Plus: sales returns to inventory 100	
Plus: purchase shipping costs 500	
Less: Purchase returns and allowances 200	
Less: Purchase discounts3,5003,1	.00
Net purchases	246,900
Total goods available for sale	301,900
Ending inventory, per GL 90,000	
Less shrinkage adjustment (90,000 – 88,500) 1,500	88,500
Cost of goods sold	213,400
Sales 580,0	000
Less: sales discounts 200	
Less: sales returns 200	
Less: sales allowances 600 1,0	000
Net sales	579,000
Gross profit	365,600
Less: operating expenses	250,000
Net income/(loss)	115,600
Gross profit/sales (%) (365,600 ÷ 579,000)	63.14%

## PROBLEM 5-5

## Turret Retail Ltd. Income Statement For the Year Ended December 31, 2016

	\$360,000
\$ 3,600	
9,600	13,200
	346,800
	240,000
	106,800
57,000	
5,000	
1,000	
3,200	
30,240	
2,100	
7,300	
	105,840
	960
6000	
200	5,800
	6,760
	2,028
	\$ 4,732
	9,600 57,000 5,000 1,000 3,200 30,240 2,100 7,300 6000

General Journal								
Date	Account/Explanation	PR	Debit	Credit				
Dec 31	Rental income Sales Income summary To close temporary revenue accounts.		6,000 360,000	366,000				
Dec 31	Income summary Salaries expense Insurance expense Shop supplies expense Depreciation expense Rent expense Travel expense Utilities expense Interest expense Income tax expense accounts.		108,068	57,000 5,000 1,000 3,200 30,240 2,100 7,300 200 2,028				
Dec 31	Income Summary Retained earnings To close income summary to retained earnings.		4,732	4,732				
Dec 31	Retained earnings Cash dividends To close temporary cash dividend ac- count.		10,000	10,000				

3. Gross profit ratio = gross profit/Net sales =  $$106,800 \div 346,800 = 30.8\%$ 

This ratio means that for every \$100 of sales, the company has \$30.8 left to cover operating expenses after deducting cost of goods sold. This ratio can be compared to other companies in the same industry or to historical trends within the same company. A small fluctuation in the ratio can often cause a large increase/decrease in gross profit, if inventory and sales dollar amounts are often the largest amounts reported on the income statement.

**PROBLEM 5–6** 

#### Yuba Yabi Enterprises Ltd. Trial Balance March 31, 2017

	Unadjusted Trial Balance Debit Credit		Adjust Debit	ments: Credit	Adjusted Trial Balance Debit Credit		
Accounts payable		\$ 68,750				\$ 68,750	
Accounts receivable	\$ 308,000				\$ 308,000		
Accrued salaries and							
benefits payable		26,400		\$ 12,000		38,400	
Accumulated depreciation,		-				-	
furniture		9,460				9,460	
Cash	46,200				46,200		
Cash dividends	22,000				22,000		
Cost of goods sold	528,000		\$ 7,800		535,800		
Advertising expense	9,900		. ,		9,900		
Bank loan payable (long-term)		88,704				88,704	
Depreciation expense	7,040	-			7,040		
Copyright	44,000				44,000		
Franchise	66,000				66,000		
Furniture	44,000				44,000		
Income tax expense	, _		149,872*		229,481		
Income taxes payable		17,600	,	149,872*	,	247,081	
Insurance expense	11,000	,	5,000	,	16,000	,	
Interest expense	440		5,600		6,040		
Interest payable		1,210	,	5,600		6,810	
Land	308,000				308,000		
Merchandise inventory	264,000			7,800	256,200		
Prepaid insurance expense	13,200			5,000	8,200		
Prepaid advertising expense	8,800				8,800		
Rent expense	66,528				66,528		
Rental income	,	13,200			,	13,200	
Retained earnings		265,364				265,364	
Salaries expense	125,400		12,000		137,400		
Sales	,	792,000	,		,	792,000	
Sales discounts	7,920	,			7,920	,	
Sales returns and allowances	21,120				21,120		
Service revenue	,	495,000		30,000	,	525,000	
Share capital		44,000				44,000	
Shop supplies	8,360	,			8,360	,	
Shop supplies expense	2,200				2,200		
Travel expense	4,620				4,620		
Unearned service revenue	,	111,100	30,000		<i>,</i>	81,100	
Utilities expense	16,060	,	-,		16,060	,	
• • •	-,				-,		
	\$1,932,788	\$1,932,788	\$ 210,272	\$ 210,272	\$2,179,869	\$2,179,869	

\* Income tax expense calculation:

Cost of goods cold	\$535,800			
Cost of goods sold	. ,			
Advertising expense	9,900			
Depreciation expense	7,040			
Insurance expense	16,000			
Interest expense	6,040			
Rent expense	66,528			
Rental income		\$	13,200	
Salaries expense	137,400			
Sales			792,000	
Sales discounts	7,920			
Sales returns and allowances	21,120			
Service revenue			525,000	
Shop supplies expense	2,200			
Travel expense	4,620			
Utilities expense	16,060			
	\$830,628	\$1	,330,200	
			-	
Net income before taxes			499,572	
Income taxes @ 30%		\$	149,872	adjusting entry

## Turret Retail Ltd. Income Statement For the Year Ended December 31, 2016

Sales		\$792,000
Less: Sales discounts	\$    7,920	
Sales returns and allowances	21,120	29,040
Net sales		762,960
Cost of goods sold		535,800
Gross profit from sales		227,160
Service revenue		525,000
		752,160
Operating expenses		
Salaries expense	137,400	
Insurance expense	16,000	
Advertising expense	9,900	
Shop supplies expense	2,200	
Depreciation expense	7,040	
Rent expense	66,528	
Travel expense	4,620	
Utilities expense	16,060	
Total operating expenses		259,748
Income from operations		492,412
Other revenue and expenses		
Rental income	13,200	
Interest expense	6,040	7,160
Income before tax		499,572
Income tax expense		149,872
Net income		\$349,700

## **Chapter 6 Solutions**

#### PROBLEM 6-1

1. Weighted Average Cost Flow Assumption:

	Product A										
			Purchased (Sold)					Balance			
				Unit				Unit	Total		
Date		Units		Cost	COGS		Units	Cost	Cost		
Jan. 1	<b>Opening Inventory</b>						4,000 ×	\$11.90	= \$47,600		
Jan. 7	Purchase #1	8,000	Х	\$12.00			12,000 ×	11.97 <sup>1</sup>	= 143,600		
Mar. 30	Sale #1	(9,000)	Х	11.97	= (\$107,73	0)	3,000 ×		= 35,870		
May 10	Purchase #2	12,000	Х	12.10			15,000 ×	12.07 <sup>2</sup>	= 181,070		
Jul. 4	Sale #2	(14,000)	$\times$	12.07	= (168,98	0)	1,000 ×		= \$12,090		

 $1[$47,600 + (8,000 \times $12)]/(4,000 + 8,000) = $11.97/unit (rounded)$ 

 $^{2}$ [\$35,870 + (12,000 × \$12.10)]/(3,000 + 12,000) = \$12.07/unit (rounded)

Product B								
	Ρι	ırchased	(Sold)		Balance			
		Unit			Unit	Total		
Date	Units	Cost	COGS	Units	Cost	Cost		
Jan. 1 Opening Inventory				<b>2,000</b> ×	\$13.26	= \$26,520		
Jan. 13 Purchase #1	5,000 ×	\$13.81		7,000 ×	13.65 <sup>3</sup> :	= 95,570		
Jul. 15 Sale #1	(1,000) ×	13.65	= (\$13,650)	6,000 ×	:	= 81,920		
May 10 Purchase #2	7,000 ×	14.21		13,000 $ imes$	13.95 <sup>4</sup> =	= 181,390		
Dec. 14 Sale #2	(8,000) ×	13.95	= (111,600)	5,000 ×	:	= \$69,790		

$$\label{eq:starses} \begin{split} ^3[\$26,520+(5,000\times\$13.81)]/(2,000+5,000) = \$13.65/\text{unit} \text{ (rounded)} \\ ^4[\$81,920+(7,000\times\$14.21)]/(6,000+7,000) = \$13.95/\text{unit} \text{ (rounded)} \end{split}$$

2. Total ending inventory at December 31, 2020:

\$12,090
69,790
\$81,880

3. Gross profit percentage earned:

	Product A		Product B
Mar. 30 Sale	144,000	Jul. 15 Sale	20,000
Jul. 04 Sale	238,000	Dec. 14 Sale	168,000
Total Sales	382,000	Total Sales	188,000
COGS	276,710	COGS	125,250
Gross Profit	105,290	Gross Profit	62,750
Gross Profit %	27.56	Gross Profit %	33.38

#### PROBLEM 6-2

## 1. Inventory Record – FIFO

		Purchases/Shipping costs/									
		Purchase returns, discounts			Cost of Goods Sold/			Balance in Inventory			
		á	and allowance	es	Ret	Returns to Inventory					
Date	Description	Units	Cost/Unit	Total	Units	Cost/Unit	Total	Units	Cost/Unit	Total	
Jan 1	Inventory, opening							500	\$ 10	5 <i>,</i> 000	
4	Sale of 100 units @ \$20				100	\$ 10	1,000	400	\$ 10	4,000	
								400	\$ 10	4,000	
6	Purchase	200	\$ 11	2,200				200	\$ 11	2,200	
								400	\$ 10	4,000	
8	Purchase return (from Jan 6 purchase)	(10)	\$ 11	(110)				190	\$ 11	2,090	
9	Sale of 200 unit @ \$22				200	\$ 10	2,000	200	\$ 10	2,000	
								190	\$ 11	2,090	
10	Sales return from customer from Jan 4 sale				(15)	\$10	(150)	215	\$ 10	2,150	
	(returned to inventory)							190	\$ 11	2,090	
15	Sale of 150 units @ \$23				150	\$ 10	1,500	65	\$ 10	650	
								190	\$ 11	2,090	
								65	\$ 10	650	
								190	\$ 11	2,090	
17	Purchase	300	\$ 9	2,700				300	\$ 9	2,700	
19	Sales return from customer from Jan 15 sale					no entry		65	\$ 10	650	
	(beyond repair, disposed)					disposed		190	\$ 11	2,090	
								300	\$ 9	2,700	
20	Sale of 400 units @ \$21				65	\$ 10	650	0	\$ 10	-	
					190	\$ 11	2,090	0	\$ 11	-	
					145	\$ 9	1,305	155	\$ 9	1,395	
	Total				835		8 <i>,</i> 395	155	\$ 9	1,395	

## 2. Sales:

Sale of 100 units @ \$20	\$ 2,000.00
Sale of 200 unit @ \$22	\$ 4,400.00
Sales return of 15 units @ \$20	\$ (300.00)
Sale of 150 units @ \$23	\$ 3,450.00
Sales return of 2 units @ \$20	\$ (40.00)
Sale of 400 units @ \$21	\$ 8,400.00
Total sales	\$ 17,910.00
Cost of goods sold	\$ 8,395.00
Gross profit	\$ 9,515.00
Gross profit %	53.13%

3. Ending inventory balance, Jan 20, 2016: \$1,395.00

#### PROBLEM 6-3

1. Wei	ghted Avera	ge Cost
--------	-------------	---------

		Purch	ases/Shippin	g costs/						
		Purcha	se returns, d	iscounts	Cost of Goods Sold/		Bala	Balance in Inventory		
		á	and allowanc	es	Retu	irns to Invent	tory			
Date	Description	Units	Cost/Unit	Total	Units	Cost/Unit	Total	Units	Cost/Unit	Total
Feb 1	Opening inventory							75	\$ 12.00	900
5	Sale				70	\$12.00	840	5	\$ 12.00	60
7	Purchase	300	\$ 11.00	3,300				305	\$ 11.02	3,360
12	Sale				180	\$11.02	1,984	125	\$ 11.01	1,376
14	Purchase return	(10)	\$ 11.00	(110)				115	\$ 11.01	1,266
	from Feb 7									
17	Sale				100	\$11.01	1,101	15	\$ 11.00	165
19	Purchase	400	\$ 9.00	3,600				415	\$ 9.07	3,765
23	Sale				80	\$ 9.07	726	335	\$ 9.07	3,039
	Total				430		4,651	335	\$ 9.07	3,039

## 2. Sales:

430 units $ imes$ \$24	\$ 10,320
Cost of goods sold	\$ 4,651
Gross profit	\$ 5,669
Gross profit %	54.93%

3. Ending inventory balance, Jan 20, 2016: \$1,395

#### **PROBLEM 6-4**

#### 2015

If ending inventory was overstated by \$45,000, then COGS is understated causing net income to be overstated. This will cause equity to also be overstated.

	COGS	Net Income	Total Assets	Equity
Unadjusted balance	\$ 500,000	\$ 250,000	\$ 1,500,000	\$ 1,400,000
Correction	45,000	(45,000)	(45,000)	(45,000)
Corrected balance	\$ 545,000	\$ 205 <i>,</i> 000	\$ 1,455,000	\$ 1,355,000

#### 2016

If ending inventory was overstated by \$45,000 in 2015, then opening inventory will also be overstated in 2016. This will cause COGS to be overstated in 2016 causing net income to be understated. Since equity was overstated in 2015, this overstatement for 2016 will cancel out the previous year's error and equity will no longer contain any errors.

	COGS	Net Income	Total Assets	Equity
Unadjusted balance	\$ 660,000	\$ 350,000	\$ 1,400,000	\$ 1,300,000
Correction	(45 <i>,</i> 000)	45,000	0	0
Corrected balance	\$ 615,000	\$ 395,000	\$ 1,400,000	\$ 1,300,000

#### **PROBLEM 6–5**

#### 2015

If ending inventory was understated by \$30,000, then COGS is overstated causing net income to be understated. This will cause equity and total assets to also be understated.

	COGS	Net Income	Total Assets	Equity
Unadjusted balance	\$ 500,000	\$ 250 <i>,</i> 000	\$ 1,500,000	\$ 1,400,000
Correction	(30,000)	30,000	30,000	30,000
Corrected balance	\$ 470,000	\$ 280 <i>,</i> 000	\$ 1,530,000	\$ 1,430,000

#### 2016

If ending inventory was understated by \$30,000 in 2015, then opening inventory will also be understated in 2016. This will cause COGS to be understated in 2016 causing net income to be overstated. Since equity was overstated in 2015, this understatement for 2016 will cancel out the

previous year's error and equity will no longer contain any errors. There are no errors in the ending inventory for 2016, so there are no mis-statements for assets.

Unadjusted balance	COGS \$ 660,000		Total Assets \$ 1,400,000	Equity \$ 1,300,000
Correction	30,000	(30,000)	0	0
Corrected balance	\$ 690,000	\$ 320,000	\$ 1,400,000	\$ 1,300,000

#### PROBLEM 6-6

1	
т	•

2.

						LCNRV	LCNRV
Ceramic Wall Tiles:	# of Units	Cost/Unit	NRV/Unit	Total Cost	Total NRV	by Group	by Product
White	1,025	\$ 5.00	\$ 6.00	\$ 5,125.00	\$ 6,150.00		5,125
Black	875	4.50	4.25	3,937.50	3,718.75		3,719
Slate	645	7.00	7.11	4,515.00	4,585.95		4,515
Beige	325	2.00	2.25	650.00	731.25		650
				14,227.50	15,185.95	\$ 14,228	
Marble Flooring:							
Cordoba	10,000	9.25	9.35	92,500.00	93,500.00		92,500
Carrerra	12,000	10.50	10.50	126,000.00	126,000.00		126,000
Maricha	8,000	11.50	11.45	92,000.00	91,600.00		91,600
				310,500.00	311,100.00	310,500	
Shower Waterproofi	ing:						
Novo	10,035	9.85	9.50	98,844.75	95,332.50		95,333
Deetra	15,000	6.75	7.15	101,250.00	107,250.00		101,250
				200,094.75	202,582.50	200,095	
Totals				\$ 524,822.25		\$ 524,822	\$ 520,692

#### 3. No entry required by group.

By individual product:

General Journal						
Date	Account/Explanation	PR	Debit	Credit		
	Cost of goods sold		4,130			
	Merchandise inventory			4,130		
	(\$524,822 — 520,692)					

Goods available for sale:		
Inventory, opening balance		\$ 420,364
Purchases	1,323,280	
Purchase returns	(18,270)	
Transportation-in	9,660	1,314,670
Goods available for sale:		\$1,735,034
Sales	1,667,610	
Sales returns	(13,230)	
Net sales	1,654,380	-
Estimated COGS		
(\$1,654,380 $ imes$ (1 $-$ 34%))		(1,091,891)
Estimated March 31, 2017 inventory		\$ 643,143

2.

## Varane Ltd. Income Statement for the First Quarter ending March 31, 2017

Sales Less: Sales returns and allowances Net sales	\$ 1,667,610 13,230 1,654,380	-
Cost of goods sold Gross profit from sales	1,091,891 562,489	34%
Operating expenses Total operating expenses	130,500	
Income before tax	431,989	•
Income tax expense	129,597	
Net income	\$ 302,392	

## PROBLEM 6-8

		At Cost	At Retail
Goods available for sale:			
Inventory, opening balance		\$ 659,890	\$ 1,298,010
Purchases		4,660,362	8,958,180
Purchase returns		(73,920)	(167,090)
Goods available for sale:		\$ 5,246,332	\$ 10,089,100
Sales	\$ 7,693,980		
Sales returns	(62 <i>,</i> 440)		\$ 7,631,540
Ending inventory at retail			\$ 2,457,560
Ratio of Cost to retail (\$5,24	52.00%		
Ending inventory at cost			\$ 1,277,931

2.

#### Ceabane Ltd. Income Statement for the Six Months ending June 30, 2017

Sales	\$ 7,693,980
Less: Sales returns and allowances	62,440
Net sales	7,631,540
Cost of goods sold*	3,968,401
Gross profit from sales	3,663,139
Operating expenses	
Total operating expenses	1,500,000
Income before tax	2,163,139
Income tax expense	648,942
Net income	\$ 1,514,197

\* \$5,246,332 - 1,277,931 = 3,968,401

#### PROBLEM 6-9

- Ending inventory for 2016 was overstated by \$2,000. Thus, cost of goods sold should have been \$2,000 higher, or \$22,000 and gross profit \$2,000 lower, or \$28,000. Because of this mistake, the 2017 opening inventory was also overstated by \$2,000, causing cost of goods sold to be overstated by \$2,000 and gross profit to be understated by \$2,000. Gross profit should have been \$29,000.
- 2. 2016 total and net assets were overstated by \$2,000. 2017 total assets and net assets were correct.

		2017			2018	
			Unit Basis			Unit Basis
	Cost	Market	(LCNRV)	Cost	Market	(LCNRV)
Product X	\$14,000	\$15,000	\$14,000	\$15,000	\$16,000	\$15,000
Product Y	12,500	12,000	12,000	12,000	11,500	11,500
Product Z	11,000	11,500	11,000	10,500	10,000	10,000
Total	\$37,500	\$38,500	\$37,000	\$37,500	\$37,500	\$36,500

### PROBLEM 6-10

# **Chapter 7 Solutions**

#### PROBLEM 7-1

а	The company has received a \$3,000 loan from the bank, that
	was deposited into its bank account but was not recorded in
	the books of the company.
е	A \$250 cheque was not returned with the bank statement
	though it was paid by the bank.
d	Cheques amounting to \$4,290 shown as outstanding on the
	November reconciliation still have not been returned by the
	bank.
а	A collection of a note receivable for \$1,000 made by the bank
	has not been previously reported to Goertzen. This includes
	interest earned of \$50.
C	The bank has erroneously charged Goertzen with an \$1,100
	cheque which should have been charged to Gagetown Ltd.
b	A \$350 cheque made out by Fynn Company and deposited by
	Goertzen has been returned by the bank marked NSF; this is
	the first knowledge Goertzen has of this action.
а	A cheque for \$840 was erroneously recorded as \$730 in the
	company records.
C	A \$600 bank deposit of December 31 does not appear on the
	bank statement.
b	Bank service charges amounting to \$75 were deducted from
	the bank statement but not yet from the company records.

## PROBLEM 7-2

General Journal					
Date	Account/Explanation	PR	Debit	Credit	
Aug 2	Petty cash		500	500	
Aug 15	Merchandise inventory Office supplies expense Delivery expenses Travel expenses Employee recognition expense Postage Postage Postage Petty cash Cash over/short Cash To replenish petty cash and increase it to \$800.		20.00 35.00 32.00 139.60 80.00 145.00 300.00	1.60 750.00	
Aug 31	Travel expenses		75.80 300.00 56.00 345.00 1.80	778.60	

## PROBLEM 7-3

Bank balance, November 30 Bank error on cheque 20		\$30,000 5	Book balance Add: Collection of note	\$35,598 200
Plus: Outstanding deposits		4,500	Less: NSF cheque from customer	1,475
			Less: Service charges	20
			Service charges	25
Less: Outstanding cheques			Service charges	18
Chq 236	\$230			
Chq 240	15	245		
		\$34,260		\$34,260

General Journal				
Date Account/Explanation PR Debit Cred				
Nov 30	Bank service charges expense		63	
	Accounts receivable		1,475	
	Note receivable			200
	Cash			1,338
	To record entries from November 2016			
	bank reconciliation.			

### PROBLEM 7-4

1. (a) Entry to record the write-off of \$25,000:

	General Journal				
Date	Account/Explanation	PR	Debit	Credit	
	Allowance for Doubtful Accounts		25,000		
	Accounts Receivable			25,000	

(b) Entry to record the recovery of \$15,000:

	General Journal					
Date	Date Account/Explanation PR Debit Credi					
	Accounts Receivable		15,000			
	Allowance for Doubtful Accounts			15,000		
	Cash		15,000			
	Accounts Receivable			15,000		

- 2. Allowance for doubtful accounts = (\$15,000 Cr. \$25,000 Dr.) (1a) + \$15,000 Cr. (1b) = \$5,000 Cr. balance
- 3. (a) The entries required for bad debts based on three per cent of credit sales:

Balance required = 3% of credit sales  $= 3\% \times 70\% \times $1,000,000$ = \$21,000

	General Journal					
Date	Account/Explanation	PR	Debit	Credit		
	Bad Debt Expense		21,000			
	Allowance for Doubtful Accounts			21,000		
	To record bad debts using % of sales, the					
	income statement method.					

#### 778 Solutions To Problems

General Journal					
Date	Account/Explanation	PR	Debit	Credit	
	Bad Debt Expense		7,500		
	Allowance for Doubtful Accounts			7,500	
	To record bad debts using simplified bal-				
	ance sheet approach: 5% of receivables				
	(250,000 $ imes$ 5% $=$ 12,500 required balance				
	- 5,000 unadjusted balance = 7,500 re-				
	quired adjustment).				

(b)

(c) Calculation of uncollectible amount at December 31, 2012:

Accounts Receivable	Estimated Loss Percentage	Estimated Uncollectible Amount
\$100,000	2%	\$2,000
50,000	4%	2,000
25,000	5%	1,250
60,000	10%	6,000
15,000	50%	7,500
\$250,000		\$18,750
	Receivable           \$100,000           50,000           25,000           60,000           15,000	ReceivablePercentage\$100,0002%50,0004%25,0005%60,00010%15,00050%

	General Journal					
Date	Account/Explanation	PR	Debit	Credit		
	Bad Debt Expense		13,750			
	Allowance for Doubtful Accounts			13,750		
	To record bad debts using aging analy-					
	sis, a balance sheet approach (18,750 re-					
	quired balance - 5,000 unadjusted bal-					
	ance = 13,750 required adjustment).					

- 4. (a) December 31, 2018 adjusted AFDA balance = \$26,000 (calculated as 5,000 unadjusted balance + 21,000 adjustment)
  - (b) December 31, 2018 adjusted AFDA balance = \$12,500 (calculated as 5,000 unadjusted balance + 7,500 adjustment)
  - (c) December 31, 2018 adjusted AFDA balance = 18,750 (calculated as 5,000 unadjusted balance + 13,750 adjustment)

#### PROBLEM 7–5

General Journal				
Date	Account/Explanation	PR	Debit	Credit
Dec 31, 2017	Bad Debt Expense		5,000	5,000
Apr 15, 2018	Allowance for Doubtful Accounts Accounts Receivable		700	700
Aug 8, 2018	Allowance for Doubtful Accounts Accounts Receivable		3,000	3,000
Dec 31, 2018	Bad Debt Expense		4,000	4,000
Mar 6, 2019	Accounts Receivable Allowance for Doubtful Accounts		200	200
Sep 4, 2019	Allowance for Doubtful Accounts Accounts Receivable		4,000	4,000
Dec 31, 2019	Bad Debt Expense		4,500	4,500

2. Both methods are estimates and attempt to match expenses with revenues. Over time, the allowance for doubtful accounts under either method should be approximately the same. If not, management should review the percentage estimates under each method to ensure that they are reasonable.

#### PROBLEM 7-6

	General Journal				
Date	Account/Explanation	PR	Debit	Credit	
Dec 31	Allowance for doubtful accounts         Accounts receivable         1. To record uncollectible account.		1,000	1,000	
Dec 31	Bad debt expense Allowance for doubtful accounts 2. To record year-end adjusting en- try for estimated uncollectible accounts. $($750,000 - 22,000) \times 2\%$		14,560	14,560	
Dec 31	Bad debt expense Allowance for doubtful accounts 3. To record year-end adjusting en- try for estimated uncollectible accounts. $(\$100,000 - 1,000) \times 4\% = \$3,960$ credit (AFDA \$1,800 debit - \$1,000) + 3,960 = \$5,760		6,760	6,760	

4. For entry from part (2):

Accounts receivable	\$ 99,000	
Allowance for doubtful accounts	(11,760)	\$87,240
(\$1,800 + 1,000 - 14,560)		

Note that no attempt is made to reconcile the AFDA balance to the estimated bad debt amount when using the income statement method.

For entry from part (3):

Accounts receivable	\$99,000	
Allowance for doubtful accounts	(3 <i>,</i> 960)	\$95 <i>,</i> 040
(\$1,800 + 1,000 - 6,760)		

Note that the AFDA balance is adjusted so that its ending balance is equal to the estimated bad debt amount when using the balance sheet method.

## PROBLEM 7-7

### 1.

	General Journal				
Date	Account/Explanation	PR	Debit	Credit	
Dec 12, 2016	Note receivable Accounts receivable To accept a note receivable in exchange for an overdue accounts receivable.		20,500	20,500	
Dec 31, 2016	Interest receivable Interest revenue To record accrued interest on the Dec 12 note receivable. ( $$20,500 \times 5\% \times 19 \div 365$ )		53	53	
Dec 31, 2016	Interest revenue Income summary To record the closing entry for interest revenue to Income Summary.		53	53	
Jan 12, 2017	$\begin{tabular}{lllllllllllllllllllllllllllllllllll$		20,584	20,500 53 31	

General Journal				
Date	Account/Explanation	PR	Debit	Credit
Jan 14, 2017	Note receivable Cost of goods sold Sales Merchandise inventory To record receipt of note receivable for a merchandise inventory sale according to company credit policy.		12,000 7,500	12,000 7,500
Jan 31, 2017	Interest receivable Interest income To record accrued interest on the Jan 14 note receivable. ( $$12,000 \times 6\% \times 17 \div 365$ )		34	34
Feb 10, 2017	Note receivable		6,600	6,600
Feb 28, 2017	Interest receivable Interest income To record accrued interest on the Jan 14 and Feb 10 notes receivable. ( $$12,000 \times 6\% \times 28 \div 365$ )+( $$6,600 \times 9\% \times 18 \div 365$ )		55	55
Mar 15, 2017	$\begin{tabular}{lllllllllllllllllllllllllllllllllll$		12,118	12,000 89 29

To compute the March 15 date:

Jan	31 days
Note date	(14)
Feb	28 days
Mar 15	15 days = 60 days on this date

2. Maturity date of the Feb 10 note receivable:

Feb	28 days
Note date	(10)
Subtotal	18 days in Feb.
Mar	31 days
Apr	30 days
May 11	11 days = 90 days on this date

May 11, 2017 will be the maturity date for the February 10 note receivable.

#### PROBLEM 7-8

#### 1.

	No	ote (a)	Note (b)	No	ote (c)	Note (d)
Total number of days in the month						
when the note was signed	Jan 1	31 days		Jun	30 days	
Less: Note date		(15)			(21)	
Subtotal		16 days			9 days	
Next month total days	Dec	31 days		Jul	31 days	
Next month total days	Jan	31 days		Aug	5 days	
Next month total days	Feb	28 days				
Next month total days	Mar	31 days				
Next month total days	Apr	30 days				
Date in month to equal term in days	May	13 days				
Total number of days of the note term		180 days			45 days	
Total number of months			3 months			4 months
Maturity date	May 13	3, 2017	Apr 6, 2017	Aug 5	, 2017	April 11, 2018

2. Note (a) accrued interest from Jan 1 to Dec 31, 2017:

 $$260,000 \times 4\% \times 180 \div 365 = $5,129$ Note (b) accrued interest from Jan 15 to Dec 31, 2017:  $$180,000 \times 5\% \times 3 \div 12 = $2,250$ Note (c) accrued interest from Jun 21 to Dec 31, 2017:  $$40,000 \times 5.5\% \times 45 \div 365 = $271$ Note (d) accrued interest from Dec 1 to Dec 31, 2017:  $$60,000 \times 6.5\% \times 1 \div 12 = $325$ 

3. Note (a) cash payment amount collected at maturity:

 $260,000 \times 4\% \times 180 \div 365 = 5,129 + 260,000 = 265,129$  principal and interest

Note (b) cash payment amount collected at maturity:

 $180,000 \times 5\% \times 3 \div 12 = 2,250 + 180,000 = 182,250$  principal and interest

Note (c) cash payment amount collected at maturity:

 $40,000 \times 5.5\% \times 45 \div 365 = 271 + 40,000 = 40,271$  principal and interest

Note (d) cash payment amount collected at maturity:

 $60,000 \times 6.5\% \times 4 \div$  12 = \$1,300 + 60,000 = \$61,300 principal and interest

- Net sales: \$250,000 − 52,000 − 5,000 = 193,000
   Average accounts receivable: (\$53,000 + 22,000) ÷ 2 = \$37,500
   Accounts receivable turnover (193,000 ÷ 37,500) = 5.15 times per year
- 2. If the turnover ratio from the previous year was 5.25 times per year, the company is not as efficient at collecting its accounts receivable in 2017 compared to the previous year.

# **Chapter 8 Solutions**

### PROBLEM 8-1

Cost of L	ots:		
Chequ	e to Jones		\$140,000
Bank l	oan assumed by Arrow		100,000
Razing	of barns		6,000
Legal,	accounting, and brokerage Fees		20,000
Clearir	ng and levelling costs		10,000
	Total outlays		\$276,000
Less:	Contra items:		
	Proceeds from crops	\$6 <i>,</i> 000	
	Proceeds from house	1,600	
	Proceeds from lumber	4,400	12,000
Net co	st of 500 lots		\$264,000
Net co	st per lot (\$264,000/500 lots)		\$528

#### PROBLEM 8-2

- 1. (a) Units of Production:  $\frac{(\$30,000-8,000)}{80,000} \times 15,000$  units = \$4,125 Note: The half-year rule does not apply to this method.
  - (b) Straight-line:  $\frac{(\$30,000-8,000)}{6\,years} \times 50\% = \$1,833$
  - (c) Double-declining balance:  $30,000 \times 33\%^* \times 50\% = 4,950$ \* 2/6 = 33% DDB rate
- 2. Carrying amounts at the end of 2017:

Carrying amount = Cost – accumulated depreciation

Units of production:		
Cost		\$30,000
Accumulated depreciation	(4,125)	\$25,075
Straight-line:		
Cost		\$30,000
Accumulated depreciation	(1,833)	\$28,167
Double declining balance:		
Cost		\$30 <i>,</i> 000
Accumulated depreciation	(4,950)	\$25,050

- 3. The double-decline balance method resulted in the highest depreciation expense and lowest net income for 2017.
- 4. Depreciation for 2018:
  - (a) Units of Production:  $\frac{(\$30,000-8,000)}{80,000 \text{ units}} \times 25,000 \text{ units} = \$6,875$
  - (b) Straight-line:  $\frac{(\$30,000-8,000)}{6 \text{ years}} = \$3,667$
  - (c) Double-declining balance:  $(\$30,000 \$4,950) \times 33\% = \$8,267$

Double-declining balance method resulted in the highest depreciation expense and lowest net income for 2018.

## PROBLEM 8-3

1. Depreciation expense for each of 2019 through to 2022 inclusive:

Depreciation/unit	=	Cost – Residual	=	\$95,000 - \$5,000	=	\$10/unit
		Expected Total Production	otal Production 9,000 units			

	Actual Units	Depreciation	
Year	Produced	Expense	Calculations
2019	2,000	\$20,000	2,000 units × \$10/unit = 20,000
2020	3,000	30,000	3,000 units $ imes$ \$10/unit $=$ 30,000
2021	2,800	28,000	2,800 units $ imes$ \$10/unit $=$ 28,000
2022	2,900	12,000	1,200 units $ imes$ \$10/unit $=$ 12,000*
		\$90,000	Total depreciation

\* Maximum allowable total depreciation is Cost-Residual or \$90,000. This is based on a total of 9,000 units. Therefore, the maximum amount of depreciation that can be recorded in 2022 is \$12,000 which is based on 1,200 units.

- 2. Accumulated depreciation at the end of 2022 is \$90,000.
- 3. Carrying amount of the machine at the end of 2022 is 5,000 (95,000 90,000).
- 4. Entry on January 15, 2023 to record the sale of the machinery for \$12,000:

	General Journal						
Date	Account/Explanation	PR	Debit	Credit			
	Cash Accumulated Depreciation Machinery Gain on Disposal To record gain on disposal calculated as: [\$95,000 Cost of Machinery – \$90,000 Ac- cumulated Depreciation = \$5,000 Carry-		12,000 90,000	95,000 7,000			
	ing Amount (or net book value)] $-$ \$12,000 Proceeds of Disposal $=$ \$(7,000)						

#### PROBLEM 8-4

1. Asset cost:

Purchase of machinery	\$35,000
Transportation charges	1,200
Installation charge	5,700
	31,900

Note: Minor repairs are expensed.

2. Straight-line depreciation for each year for 4 years:

	General Journal					
Date	Account/Explanation	PR	Debit	Credit		
	Depreciation Expense		5 <i>,</i> 975			
	Accumulated Depreciation – Machine			5,975		
	$($31,900 - 8,000) \div 4$ years					

Declining balance method:

	General Journal				
Date	Account/Explanation	PR	Debit	Credit	
2017	Depreciation Expense Accumulated Depreciation 2/4 = 25% rate , (\$31,900 × 25%)		7,975	7,975	
2018	Depreciation Expense Accumulated Depreciation $($31,900 - 7,975) \times 25\%$		5,981	5,981	
2019	Depreciation Expense Accumulated Depreciation (\$31,900 - 7,975 - 5,981) × 25%		4,486	4,486	
2020	Depreciation Expense Accumulated Depreciation (\$31,900 - 7,975 - 5,981 - 4,486) × 25%		3,365	3,365	
2021	Depreciation Expense Accumulated Depreciation (\$31,900 - 7,975 - 5,981 - 4,486 - 3,365) × 25% = \$2,523		2,093	2,093	

Note: Only \$2,093 of depreciation can be expensed to ensure that the carrying amount remains equal to the residual value of \$8,000.

3.

Asset cost, 2017	\$ 31,900
Depreciation expense for 3 years (2017, 2018, 2019)	(17,925)
Depreciable amount for remaining four years	\$ 13,975

Revised depreciation =  $(13,975 - 2,000) \div (5 - 3) = $5,988$ Annual depreciation for the remaining two years = \$5,988 per year

## PROBLEM 8-5

1.

2011 depreciation (\$115,000 $-$ 17,250 $\div$ 30 $ imes$ 50%)	\$ 288
2012-2017 deprecation (\$115,000 $-$ 17,250) $\div$ 30 $ imes$ 6 years	19,550
Total depreciation to Dec 31, 2017	\$19,838

Cost	\$115,000
Less: Accumulated depreciation	(19,838)
Carrying amount (Dec 31, 2017)	\$ 95,162

2. Revised depreciation for 2018: (\$95,162 - 18,000)  $\div$  15 years remaining = \$5,144 Entry:

General Journal				
Date	Account/Explanation	PR	Debit	Credit
Dec 31, 2018	Depreciation Expense		5,144	
	Accumulated Depreciation			5,144
	To record depreciation for 2018.			

3.

General Journal				
Date	Account/Explanation	PR	Debit	Credit
July 31, 2019	Depreciation Expense Accumulated Depreciation To record depreciation to date of disposal: ( $$5,144 \times 50\%$ ).		2,572	2,572
July 31, 2019	Cash Accumulated Depreciation – Machine (\$19,838 + 5,144 + 2,572) Loss on Disposal Machine To record sale of asset.		80,000 27,554 7,446	115,000

## PROBLEM 8-6

1.

General Journal				
Date	Account/Explanation	PR	Debit	Credit
Aug 1, 2018	Equipment		250,000	
	Cash			250,000
	To record the purchase of equipment.			

2.

#### 788 Solutions To Problems

	General Journal				
Date	Account/Explanation	PR	Debit	Credit	
2014	Depreciation Expense Accumulated Depreciation $($250,000 - 40,000) \div 200,000 \times 11,000)$		11,550	11,550	
2015	Depreciation Expense Accumulated Depreciation (\$250,000 - 40,000) ÷ 200,000 × 25,000)		26,250	26,250	
2016	Depreciation Expense Accumulated Depreciation (\$250,000 - 40,000) ÷ 200,000 × 35,000)		36,750	36,750	

3.

General Journal				
Date	Account/Explanation	PR	Debit	Credit
Jan 1, 2017	New asset*		170,000	
	Accum depreciation – Old asset		74,550	
	Loss on disposal		35,450	
	Old asset			250,000
	Cash			30,000
	To record the trade-in of the old asset for			
	a new asset.			

\* Trade-in of asset:

Value of new asset = cash paid + fair value of asset traded (given up) = \$30,000 + \$140,000 = \$170,000

### PROBLEM 8-7

1.

General Journal					
Date	Account/Explanation	PR	Debit	Credit	
Jan 1, 2018	Land		150,000		
	Buildings		400,000		
	Patents		200,000		
	Machinery		150,000		
	Goodwill		100,000		
	Cash			1,000,000	
	To record purchase of Zak Company as-				
	sets.				

2. For the impairment loss:

Carrying amount January 1, 2020:

 $(\$200,000 - 0) \div 20 \text{ years} = 10,000 \text{ per year} \div 2 \text{ years} = \$20,000$ 

200,000 - 20,000 = 180,000

Recoverable amount is 165,000, therefore there is an impairment.

Impairment amount: \$15,000

General Journal				
Date	Account/Explanation	PR	Debit	Credit
Jan 1, 2020	Loss on impairment of patents		15,000	
	Patents			15,000

## 3. Amortization:

General Journal				
Date	Account/Explanation	PR	Debit	Credit
	Amortization expense		9,167	
	Accumulated amortization, patents			9,167
	((\$165,000* − 0) ÷ (20 − 2)			

\* Note: When an impairment occurs, the new carrying amount will be the recoverable amount.

4.

# Teldor Ltd. Balance Sheet At December 31, 2020

Intangible assets:		
Patents	\$165,000	
Accumulated amortization	(29,167)	\$135 <i>,</i> 833
Total intangible assets		235,833

## Disclosure:

Patents were purchased on January 1, 2018 for \$200,000. Their useful life is estimated to be 20 years and amortized on a straight-line basis. In 2020, patents were written down to \$165,000 based on their recoverable amount at that date.

Note: Goodwill is not reported as an intangible asset.

# 1.

General Journal					
Date	Account/Explanation	PR	Debit	Credit	
Jan 31, 2018	Computer Cash		3,000	3,000	
Mar 1, 2018	Computer Cash		1,000	1,000	
Apr 1, 2019	Computer Cash		2,000	2,000	

Alternate interpretations are acceptable, with adequate explanation.

# 2.

	General Journal					
Date	Debit	Credit				
Dec 31, 2018	Depreciation Expense Accumulated Depreciation – Equipment To record 2018 depreciation: ( $$3,000 + 1,000$ ) × 1/3 years × 50%).		667	667		
Dec 31, 2019	Depreciation Expense Accumulated Depreciation – Equipment To record 2019 depreciation: (\$3,000 + $1,000 + 2,000 - 667$ ) × 50%)		2,667	2,667		

# **Chapter 9 Solutions**

#### PROBLEM 9-1

1. (a) Entry to record receipt of loan proceeds from the bank:

General Journal						
Date	Account/Explanation	PR	Debit	Credit		
Dec. 31	Cash		100,000	100,000		

(b) Entry to record purchase of the equipment:

	General Journal						
Date	Account/Explanation	PR	Debit	Credit			
Jan. 2	Equipment Cash To record purchase of equipment.		95,000	95,000			

2. The loan repayment schedule is as follows:

	Zinc Corp.								
	Loan Repayment Schedule								
	A	В	С	D	Ε				
			(D – B)		(A – C)				
Year	Beginning	(A × 8%)	Reduction	Total	Ending				
Ended	Loan	Interest	of Loan	Loan	Loan				
Dec. 31	Balance	Expense	Payable	Payment	Balance				
2016	\$100,000	\$8,000	\$22,192	\$30,192	\$77,808				
2017	77,808	6,225	23,967	30,192	53,841				
2018	53,841	4,307	25,885	30,192	27,956				
2019	27,956	2,236	27,956	30,192	-0-				

3. Entry to record the last loan payment:

	General Journal					
Date	Account/Explanation	PR	Debit	Credit		
Dec. 31	Interest Expense		2,236			
	Loan Payable		27,956			
	Cash			30,192		
	To record final loan payment to First Na-					
	tional Bank.					

4. The partial balance sheet is as follows:

# Zinc Corp. Partial Balance Sheet At December 31, 2017

#### Liabilities

Current	
Current Portion of First National Bank Loan	
(Note X)	\$25,885
Non-current	
First National Bank Loan (Note X)	27,956

Note X would disclose pertinent information including details of the loan repayment agreement (for example, interest rate, repayment terms, security) if just the carry amount is shown on the balance sheet as above.

# **Chapter 10 Solutions**

### PROBLEM 10-1

1. The equity section of the balance sheet after the split is as follows:

Before split	After split
Equity	Equity
Common Shares	Common Shares
Authorized – 5,000 Shares	Authorized – 5,000 Shares
Issued and Outstanding – 1,000 Shares \$100,000	Issued and Outstanding – 5,000 Shares \$100,000

2. Memorandum indicating the new number of shares:

	General Journal					
Date	Account/Explanation	PR	Debit	Credit		
	Memorandum					
	The outstanding shares were increased					
	from 1,000 to 5,000 by a 5-for-1 share split.					

3. It can be estimated that the market price per share would approximate \$8 (\$40/5). However, the share split should not have any effect on the overall value of the firm to investors. Therefore, if five times as many shares are now outstanding, each share should be worth 1/5 as much but each shareholder's paid-in capital would be the same before and after the share split.

## PROBLEM 10-2

1. General journal to record 2019 transactions:

	General Journal			General Journal				
Date	Account/Explanation	PR	Debit	Credit				
Feb. 15	Cash Dividends Declared*		112					
	Dividends Payable – Preferred Shares .			12				
	Dividends Payable – Common Shares .			100				
Apr. 1	Dividends Payable – Preferred Shares		12					
	Dividends Payable – Common Shares		100					
	Cash			112				
May 1	Share Dividends Declared*		400					
	Share Dividends to be Distributed			400				
1	(2,000 shares $\times$ 10% = 200 shares $\times$ \$2)		400					
Jun. 15	Share Dividends to be Distributed		400	400				
Aug. 15	Common Shares Cash Dividends Declared*		122	400				
Aug. 15	Dividends Payable – Preferred Shares .		122	12				
	Dividends Payable – Common Shares			110				
	$(2,200 \text{ shares} \times \$0.05) \dots$			110				
Oct. 1	Dividends Payable – Preferred Shares		12					
000.1	Dividends Payable – Common Shares		110					
	Cash			122				
Dec. 15	Share Dividends Declared*		660					
	Share Dividends to be Distributed			660				
	(2,200 shares $ imes$ 10% $ imes$ \$3 $=$ \$660)							
27	Share Dividends to be Distributed		660					
	Common Shares			660				
31	Income Summary		1,400					
	Retained Earnings			1,400				
31	Retained Earnings**		1,294					
	Share Dividends Declared			1,060				
	Cash Dividends Declared			234				

\* Alternatively, Retained Earnings could have been debited.

\*\*If Retained Earnings was debited on the dividend declaration dates, then a closing entry is not required.

2. The statement of changes is as follows:

# TWR Contracting Inc. Statement of Changes in Equity For the Year Ended December 31, 2019

		Retained	Total
Share Capital		Earnings	Equity
Common	Preferred		
\$2,000	\$400	\$ 900	\$ 3 <i>,</i> 300
		1,400	1,400
		(234)	(234)
1,060		(1,060)	
\$3,060	\$400	\$ 1,006	\$ 4,466
	Common \$2,000 1,060	Common         Preferred           \$2,000         \$400           1,060	Share Capital         Earnings           Common         Preferred           \$2,000         \$400           \$900         1,400           1,060         (1,060)

# PROBLEM 10-3

# 1. General journal to record 2019 transactions:

	General Journal			
Date	Account/Explanation	PR	Debit	Credit
Feb. 10	Cash Dividends Declared* Dividends Payable – Preferred Shares . Dividends Payable – Common Shares . To record dividend declaration; \$15,000 in arrears to Preferred + \$15,000 to Pre- ferred for 2019 leaves remainder of \$2,000 for Common.		32,000	30,000 2,000
Mar. 1	Dividends Payable – Preferred Shares Dividends Payable – Common Shares Cash To record payment of dividends declared February 10.		30,000 2,000	32,000
5	Cash Preferred Shares To record issuance of 2,000 preferred shares at \$18 each. Memorandum Entry: Board of Directors declared a 2:1 split on preferred and com- mon shares:		36,000	36,000
	Preferred Shares – (30,000 shares + 2,000 shares) $\times$ 2 = 64,000 Common Shares – 70,000 $\times$ 2 = 140,000			
Jun. 22	Cash Common Shares To record issuance of 20,000 common shares at \$4 each.		80,000	80,000
Nov. 10	Share Dividends Declared* Share Dividends to be Distributed To record share dividend; $[20\% \times (140,000 + 20,000)] \times $3.50.$		112,000	112,000
Dec. 15	Share Dividends to be Distributed Common Shares To record distribution of common share dividend.		112,000	112,000
31	Income Summary Retained Earnings To close the credit balance in the Income Summary account.		290,000	290,000
31	Retained Earnings** Cash Dividends Declared Share Dividends Declared To close the dividend accounts.		144,000	32,000 112,000

\* Alternatively, Retained Earnings could have been debited.

\*\* If Retained Earnings was debited on the dividend declaration dates, then a closing entry is not required.

2. The equity section of the balance sheet is as follows:

Wondra Inc. Partial Balance Sheet	
December 31, 2019	
Contributed Capital	
Preferred Shares; \$0.50 cumulative;	
unlimited shares authorized; 64,000	
shares issued and outstanding	\$516,000
Common Shares; unlimited shares	
authorized; 192,000 shares issued and	
outstanding	752,000
Total contributed capital	\$1,268,000
Retained Earnings	241,000
Total Equity	\$1,509,000

Part 2 Calculations (using T-accounts to track changing account balances):

	Pref	erred Shares	5	
		\$480,000	(30,000 shares)	Dec. 31/18 balance
		36,000	(2,000 shares)	Mar. 5/19
		0	(32,000 shares)	Apr. 15/19
		\$516,000	(64,000 shares)	Dec. 31/19 balance
	Con	nmon Shares	5	
		\$560,000	(70,000 shares)	Dec. 31/18 balance
		0	(70,000 shares)	Apr. 15/19
		80,000	(20,000 shares)	Jun. 22/19
		112,000	(32,000 shares)	Nov. 15/19
		\$752,000	(192,000 shares)	Dec. 31/19 balance
	Reta	ined Earning	jS	
		\$95,000		Dec. 31/18 balance
Dec. 31/19 🥇 Cash Div.	32,000			
	12,000			
		290,000		Dec. 31/19
		241,000		Dec. 31/19 balance

1. The paid-in capital per common share, and book value per common share are:

Paid-in capital per common share	=	Total Paid-in Capital Number of shares outstanding \$3,070/300 = \$10.23 (rounded)
Book value per common share	=	Total equity Number of shares outstanding \$3,570/300 = \$11.90

2. There is little relationship between market price and the book value of a share. Book value provides only a basis on which to compare two or more companies, or to compare a company's market price per share. Market value is affected by investors' perceptions of future earnings expectations of the company. Also some assets recorded at historical cost, such as land, may have appreciated in value. This appreciation would be reflected in the market value of the common shares, but not in the book value.

# **Chapter 11 Solutions**

## PROBLEM 11-1

1. Entry to record the disposal:

	General Journal				
Date	Account/Explanation	PR	Debit	Credit	
	Accumulated Depreciation		16 <sup>1</sup>		
	Cash		12		
	Equipment			20	
	Gain on Sale of Equipment			8	

Cost (given)	20
<sup>1</sup> Acc. Depreciation (derived)	(16)
Book Value or Carrying Amount (given)	4
Cash Proceeds (given)	(12)
Gain on Sale (given)	8

Cash is increased by \$12, the amount of the sale proceeds, but this does not represent cash flow from an operating activity. The sale of property, plant and equipment assets is an investing activity, and so will not be shown in the calculation of cash flow from operating

activities. The \$12 inflow of cash from the sale of the equipment will be shown as a cash inflow in the Investing Activities section of the SCF.

The \$8 gain on sale is included in the calculation of net income. Since it (a) does not represent actual cash inflow (the \$12 is the actual cash inflow) and (b) is not an operating activity, the gain is deducted from net income on the SCF to derive cash flow from operating activities.

2. Cash flow from operating activities calculated as follows:

Net Income	\$33
Items Not Affecting Cash Flow	
Depreciation Expense	10
Gain on Sale of Equipment	(8)
Cash Flow from Operating Activities	\$35

## PROBLEM 11-2

- 1. Beginning retained earnings + net income dividends declared = Ending retained earnings; 156 + 50 - 0 = 206. No dividends were declared so the net change in retained earnings of 50 is entirely an operating activity - net income.
- 2. The cash flow from operating activities is calculating as follows:

	Balance		Change		Cash Effect		Activity
	2019	2018					
	Dr. (Cr.)	Dr. (Cr.)	Dr.	Cr.	Inflow	Outflow	
Cash	100	86	14		To be explained		C&CE
Accounts Receivable	60	40	20			20	Operating
Inventory	36	30	6			6	Operating
Prepaid Rent	10	-0-	10			10	Operating
Retained Earnings	(206)	(156)		50	50		Operating
	-0-	-0-	50	50	50	36	

\$14 net cash inflow

Cash flow from operating activities would be calculated as:		
Net Income		\$ 50
Adjustments to reconcile net income to cash provided by		
operating activities:		
Increase in Accounts Receivable	(20)	
Increase in Inventory	(6)	
Increase in Prepaid Rent	(10)	(36)
Cash Flow from operating activities		\$14

## PROBLEM 11-3

1. Entry to record the depreciation expense for the year:

General Journal					
Date	Account/Explanation	PR	Debit	Credit	
	Depreciation Expense		100		
	Accumulated Depreciation – Machin-			100	
	ery				

There is no cash effect. However, the depreciation expense should be added back to the net loss figure when deriving cash flow from operating activities because it is a non-cash expense.

2. Entry to account for the change in the Machinery balance sheet account:

	General Journal				
Date	Account/Explanation	PR	Debit	Credit	
	Machinery		300		
	Cash			300	

Since (a) the Machinery account increased \$300 (500 - 200) during the year, (b) no disposals occurred, and (c) all purchases of machinery were paid in cash, \$300 of cash must have been spent on machinery purchases. This cash outflow is an investing activity.

3. Cash flow table:

#### Chapter 11 Solutions **799**

Balance		Balance Change		Cash Effect		Activity
2019	2018					
Dr. (Cr.)	Dr. (Cr.)	Dr.	Cr.	Inflow	Outflow	
350	650		300	To be explained		C&CE
500	200	300			300	Investing
(250)	(150)		100	100		Operating
(600)	(700)	100			100	Operating
-0-	-0-	400	400	100	400	
	2019 Dr. (Cr.) 350 500 (250) (600)	2019         2018           Dr. (Cr.)         Dr. (Cr.)           350         650           500         200           (250)         (150)           (600)         (700)	2019         2018           Dr. (Cr.)         Dr. (Cr.)         Dr.           350         650         -           500         200         300           (250)         (150)         -           (600)         (700)         100	$\begin{array}{c ccccccccccccccccccccccccccccccccccc$	2019         2018	2019         2018         Image: constraint of the second s

\$300 net cash outflow

# Statement of Cash Flows For the Year Ended December 31, 2019

#### PROBLEM 11-4

## 1. Cash flow table:

Balc	ince	Change		Cash Effect		Activity
2019	2018					
Dr. (Cr.)	Dr. (Cr.)	Dr.	Cr.	Inflow	Outflow	
1,350	1,800		*450	To be	C&CE	
(800)	(1,300)	500			500	Financing
(550)	(500)		50	90		Operating
					40	Financing
-0-	-0-	500	500	90	540	
	2019 Dr. (Cr.) 1,350 (800) (550)	Dr. (Cr.)         Dr. (Cr.)           1,350         1,800           (800)         (1,300)           (550)         (500)	2019         2018           Dr. (Cr.)         Dr. (Cr.)         Dr.           1,350         1,800           (800)         (1,300)         500           (550)         (500)	2019         2018           Dr. (Cr.)         Dr. (Cr.)         Dr.         Cr.           1,350         1,800         *450           (800)         (1,300)         500           (550)         (500)         50	2019         2018         Cr.         Inflow           Dr. (Cr.)         Dr. (Cr.)         Dr.         Cr.         Inflow           1,350         1,800         *450         To be           (800)         (1,300)         500         50           (550)         (500)         50         90	2019         2018         Image: constraint of the second s

\*\$450 net cash outflow

Cash flow from operating activities equals net income of \$90. All revenue was received in cash and all expenses were paid in cash, and there were no changes to any other balance sheet accounts that affect cash flow from operating activities.

2. Dividends declared must have been \$40, calculated as follows:

Opening Retained Earnings (given)	\$500
Add: Net Income (given)	90
Less: Dividends Paid (derived)	(40)
Ending Retained Earnings (given)	\$550

3. Cash Used by Financing Activities:

Repayment of Borrowings	\$(500)
Payment of Dividends	(40)
	\$(540)

### PROBLEM 11-5

Calculations:

	Change		Cash Effect		Activity
	Dr.	Cr.	Inflow	Outflow	
Cash	*1,175		To b	e explained	C&CE
Accum. Dep'n.		120(b)	120		Operating
Accounts Receivable	(d)40			40	Operating
Merchandise Inventory		50(e)	50		Operating
Accum. Amort – Patents		5(f)	5		Operating
Wages Payable		20(c)	20		Operating
Borrowings	(g)250			250	Financing
Common Shares		500(h)	500		Financing
Retained Earnings		800(a)	800		Operating
	(i)30			30	Financing
	1,495	1,495	1,495	320	
	-	-	-		

\*\$1,175 net cash inflow

# Dunn Corporation Statement of Cash Flows For the Year Ended December 31, 2019

Cash flows from operating activities: Net Income Adjustments to reconcile net income to cash provided by operating activities		\$800
Increase in accounts receivable		(40)
Decrease in merchandise inventory		50
Increase in wages payable		20
Depreciation and Amortization Expense ( $$120 + 5$ )		125
Net cash inflow from operating activities		955
Cash flows from financing activities:		
Repayment of borrowings	\$(250)	
Common shares issued	500	
Payment of dividends	(30)	
Net cash inflow from financing activities		220
Net increase in cash		1,175
Cash at beginning of year**		25
Cash at End of Year		\$1,200
		-

\*\*If the company had \$1,200 cash on hand at the end of the year and cash increased by \$1,175 during the year, cash on hand at the beginning of the year must be \$25.

## PROBLEM 11-6

Calculations:

#### 802 Solutions To Problems

	Cha	Change Cash Effect			Activity
	Dr.	Cr.	Inflow	Outflow	
Cash	37,900 <sup>2</sup>		To be	explained	C&CE
Accounts Receivable	(c) 900			900	Operating
Merchandise Inventory		(d) 1,200	1,200		Operating
Equipment	(h) 10,000 <sup>5</sup>				Investing
		(j) 15,000	(i)6,000 <sup>3</sup>		Investing
			(j)1,500		Operating
Accum. Dep'n. – Equip.	(j) 7,500	(a) 3,000	3,000		Operating
Accum. Amort – Patents		(e) 100	100		Operating
Accounts Payable	(k) 1,000			1,000	Operating
Wages Payable		(b) 500	500		Operating
Dividends Payable		(i) 5,000 <sup>4</sup>			
Borrowings	(f) 5 <i>,</i> 000			5,000	Financing
Common Shares		(g) 12,500	12,500		Financing
		(h) 10,000 <sup>5</sup>			
Retained Earnings		20,000 <sup>1</sup>	20,000		Operating
	(i) 5 <i>,</i> 000 <sup>4</sup>				
	67,300	67,300	44,800	6,900	

\$37,900<sup>2</sup> net cash inflow

<sup>1</sup> Net income = \$95,000 - 70,000 - 5,000 = \$20,000

<sup>2</sup> Given

<sup>3</sup> Cost of machinery	\$15 <i>,</i> 000
Accumulated depreciation (1/2)	(7,500)
Carrying amount	7,500
Cash proceeds	(6,000)
Loss on disposal	\$1,500

The journal entry to record the sale would be:

	General Journal						
Date	Account/Explanation	PR	Debit	Credit			
	Cash		6,000 (i) 7,500				
	Accumulated Dep'n		7,500				
	Loss on Sale		1,500(j)				
	Machinery			15,000			

Items (a) and (b) affect the SCF. The first (i) is a cash inflow from investing activities. The second (j) is added back to net income to arrive at cash flow from operating activities.

<sup>4</sup> Dividends were declared but not paid therefore there is no impact on cash.

<sup>5</sup> \$10,000 of equipment was acquired by issuing common shares which is a non-cash transaction reported in a note but not included on the statement of cash flows.

1. The statement of cash flows is as follows:

# Wheaton Co. Ltd. Statement of Cash Flows For the Year Ended December 31, 2019

Cash flows from operating activities: Net income (\$95,000 — 70,000 — 5,000) Adjustments to reconcile net income to cash provided by operating activities:		\$ 20,000
Depreciation and amortization ( $$3,000 + 100$ )		3,100
Loss on Disposal of Machinery		1,500
Increase in wages payable		500
Increase in accounts receivable		(900)
Decrease in merchandise inventory		1,200
Decrease in accounts payable		(1,000)
Net cash inflow from operating activities		24,400
Cash flows from investing activities:		
Proceeds from sale of machinery	\$ 6,000	
Net cash inflow from investing activities		6,000
Cash flows from financing activities:		
Repayment of borrowings	(5 <i>,</i> 000)	
Common shares issued for cash	12,500	
Net cash inflow from financing activities		7,500
Net Increase in cash (given)		37,900
Cash at beginning of year (given)		1,000
Cash at end of year (derived)		\$ 38,900

 The statement of cash flows shows that the company has financed its activities internally from operations and by issuing common shares. The sale of machinery also generated cash. It has repaid some borrowings and acquired some property, plant and equipment assets. Wheaton Co. Ltd. has generated substantially more cash than it has used in 2019.

# **Chapter 12 Solutions**

Belafonte Corporation						
	Balan	ce She	et			
	At Apri	l 30, 20	011			
Assets			Liabilities and	l Equity		
Cash	\$ 2,000	(c)	Accounts Payable	\$ 8,000	(f)	
Accounts Receivable	8,000	(a)	Bonds Payable	20,000	(b)	
Merchandise Inventories	20,000	(b)	Common Shares	15,000	(g)	
Total Current Assets	30,000	(d)	Retained Earnings	7,000	(i)	
Property, plant and equipment	20,000	(b)				
assets (net)			Total Liabilities and			
Total Assets	\$50,000	(e)	Equity	\$50,000	(h)	

Information:

- (1) Current assets =  $3.75 \times$  Current liabilities (accounts payable)
- (2) Sales for year = \$73,000
- (3) Merchandise inventories = \$20,000 = Property, plant and equipment assets = bonds payable
- (4) Accounts receivable collection period = 40 days

Average accounts receivable × 365 days Net credit sales

- (5) Bonds payable = 10 imes cash
- (6) Total current assets =  $2 \times$  common shares.

Calculations:

(a) Average accounts receivable  $\times$  365 days = 40 days \$73,000

Average accounts receivable = \$8,000

- (b) Merchandise inventory, property, plant and equipment assets (net), and bonds payable each equal \$20,000
- (c) Cash = bonds payable/10 = \$20,000/10 = \$2,000
- (d) Total current assets = \$2,000 + 8,000 + 20,000 = \$30,000
- (e) Total assets = \$20,000 + 30,000 = \$50,000
- (f) Accounts payable = Current assets/3.75 = \$30,000/3.75 = \$8,000

- (g) Common shares = Current assets/2 = 30,000/2 = 15,000
- (h) Total liabilities and equity must equal total assets
- (i) Retained earnings = Total liabilities and equity accounts payable bonds payable common shares = \$50,000 8,000 20,000 \$15,000 = \$7,000

#### PROBLEM 12-2

# Hook Limited Balance Sheet At December 31, 2011

#### Assets

Current				
Cash			\$ 30,000	
Accounts Receivable			150,000	(3)
Merchandise Inventories			90,000	(4)
Total Current Assets			270,000	(2)
Property, Plant, and Equipment	442,500	(10)		
Less: Accumulated Depreciation	100,000		342,500	(9)
Total Assets		-	\$612,500	(8)
Liabilitie	s			
Current				
Accounts Payable	\$ 50,000			
Accrued Liabilities	70,000	(1)		
Total Current Liabilities		-	120,000	
Non-current				
8% Bonds Payable			125,000	(6)
			245,000	
Equity				
Common Shares	80,000	(5)		
Retained Earnings	287,500	(12)	367,500	
Total Liabilities and Equity			\$612,500	(11)

#### Calculations:

- (1) Accrued liabilities = \$120,000 50,000 = \$70,000
   (Total current liabilities accounts payable)
- (2) Total current assets = \$120,000 + 150,000 = \$270,000
   (Total current liabilities + working capital)

- (3) Accounts receivable =  $(\$120,000 \times 1.5) 30,000 = \$150,000$ [(Total current liabilities × acid-test ratio) - cash]
- (4) Inventories = \$270,000 150,000 30,000 = \$90,000
   (Total current assets accounts receivable cash)
- (5) Net income = [\$80,000 (80,000/8)] \$30,000 = \$40,000
  [Income before interest and income taxes (income before interest and income taxes/times interest earned) income taxes
  Therefore, common shares = \$40,000/5 × \$10 = \$80,000
  (Net income/Earnings per share) × issued value
- (6) Bonds payable = \$80,000/8 divided by 0.08% = \$125,000
   [Income before interest and income taxes/Times interest earned)/Interest rate]
- (7) If the ratio of equity to total assets is 0.60 to 1, then the ratio of liabilities to total assets is 0.40 to 1.
- (8) Total assets = (\$120,000 + 125,000)/0.4 = \$612,500
   [(Total current liabilities + total non-current liabilities)/Total debt to total assets ratio]
- (9) Net PPE = \$612,500 270,000 = \$342,500
   (Total assets current assets)
- (10) PPE = \$342,500 + 100,000 = \$442,500
   (Net PPE + accumulated depreciation)
- (11) Total liabilities and equity = Total assets = \$612,500.
- (12) Retained earnings = \$612,500 245,000 80,000 = \$287,500(Total liabilities and equity - total liabilities - common shares)

# **Chapter 13 Solutions**

### PROBLEM 13-1

1. Schedule to allocate the 2015 net income to partners:

Profit to be allocated	Bog	Cog	Fog	<i>Total</i> \$40,000
Interest allocation:				
Bog: \$60,000 $ imes$ 10%	\$ 6,000		)	
Cog: $100,000  imes 10\%$		\$ 10,000	}	(18,000)
Fog: $$20,000 imes10\%$			\$ 2,000 丿	
Balance				22,000
Salary allocation:	24,000	30,000	48,000	(102,000)
Balance (deficit)				(80,000)
Balance allocated in profit and				
loss sharing ratio:				
Bog: (\$80,000) $ imes$ 5/10	(40,000)		)	
Cog: (\$80,000) $ imes$ 3/10		(24,000)	}	80,000
Fog: (\$80,000 $ imes$ 2/10			(16,000) 丿	
Balance				\$ -0-
Total allocated to partners	(\$10,000)	\$16,000	\$34,000	

2. Entry to record the division of the 2015 net income:

General Journal				
Date	Account/Explanation	PR	Debit	Credit
	Income Summary		40,000	
	Bog, Capital		10,000	
	Cog, Capital			16,000
	Fog, Capital			34,000
	To record net income allocation to part-			
	ners.			